

# 2014 PROPOSED CHANGES TO THE INTERNATIONAL GREEN CONSTRUCTION CODE

(GENERAL)



### First Printing

Publication Date: March 2014

Copyright © 2014

Ву

International Code Council, Inc.

ALL RIGHTS RESERVED. This 2012-2014 Code Development Cycle, Group C (2014) Proposed Changes to the 2012 *International Codes* is a copyrighted work owned by the International Code Council, Inc. Without advanced written permission from the copyright owner, no part of this book may be reproduced, distributed, or transmitted in any form or by any means, including, without limitations, electronic, optical or mechanical means (by way of example and not limitation, photocopying, or recording by or in an information storage retrieval system). For information on permission to copy material exceeding fair use, please contact: Publications, 4051 West Flossmoor Road, Country Club Hills, IL 60478 (Phone 1-888-422-7233).

Trademarks: "International Code Council," the "International Code Council" logo are trademarks of the International Code Council, Inc.

PRINTED IN THE U.S.A.

# 2014 PROPOSED CHANGES TO THE INTERNATIONAL GREEN CONSTRUCTION CODE (GENERAL)

# INTERNATIONAL GREEN CONSTRUCTION CODE (GENERAL) COMMITTEE

### Medard Kopczynski, CBO - Chair

Assistant City Manager City of Keene Keene, NH

### Dennis A. Andrejko, FAIA - Vice Chair

Chairman, Master of Architecture Program Rochester Institute of Technology Golisano Institute for Sustainability Rochester, NY

### Becky Baker, CBO, MCP

Director of Building Safety Jefferson County Division of Building Safety Golden, CO

### Nicholas N. Carver

Assistant Building Official/Green Building Manager City of Maplewood Maplewood, MN

### **Carl Chretien**

President Chretian Construction Inc. Saco, MN

### James A. Fania

Construction Official Chester Township Chester, NJ

### Anthony C. Floyd, FAIA, LEED AP

Senior Green Building Consultant City of Scottsdale Scottsdale, AZ

### Gary R. Goodell, CBO

Chief Building Official Boulder County Land Use Dept. Bldg Safety & Inspection Services Boulder, CO

### **Robert James, CFPS**

Program Manager – Regulatory Services Underwriters Laboratories, Inc. Tampa, FL

### **Dennis McCabe**

Chairman- Committee on Green Codes, Standards and Certification NYSBOC Data Visualization & Management Services, LLC. Freeport, NY

### Brent Q. Mecham, CID

Industry Development Director Irrigation Association Falls Church, VA

### Darren S. Port

Northwest Energy Efficiency Partnerships Lexington, MA

### Philip F. Parisi, Jr.

Rep: American Society of Plumbing Engineers Associate Jaros, Baum & Bolles New York, NY

### Bill Whiteford, AICP

Principal Team Plan Inc. North Palm Beach, FL

### Staff Secretariat:

Allan Bilka, RA

Senior Staff Architect International Code Council 4051 West Flossmoor Country Club Hill, IL 60478

Country Club Hill, IL 60478 888-422-7233 ext. 4326; Fax: 708/799-0320

abilka@iccsafe.org

# TENTATIVE ORDER OF DISCUSSION 2014 PROPOSED CHANGES TO THE INTERNATIONAL GREEN CONSTRUCTION CODE (GENERAL)

The following is the tentative order in which the proposed changes to the code will be discussed at the public hearings. Proposed changes which impact the same subject have been grouped to permit consideration in consecutive changes.

Proposed change numbers that are indented are those which are being heard out of numerical order. Indentation does not necessarily indicate that one change is related to another. Proposed changes may be grouped for purposes of discussion at the hearing at the discretion of the chair. Note that some GG code change proposals may not be included on this list, as they are being heard by the Energy/Water committee. Please consult the Cross Index of Proposed Changes. Note also that in this cycle, the hearing order places the code changes affecting hazardous materials first to give them proper attention.

GG3: Number Not Used GG30: Number Not Used GG99: Number Not Used

CHAPTER 1	GG26-14	GG96-14	GG120-14
GG1-14	GG29-14	GG97-14	GG121-14
GG4-14	GG31-14	GG98-14	GG122-14
GG20-14	GG32-14	GG39-14	GG123-14
GG2-14	GG33-14	GG88-14	GG124-14
GG5-14	GG34-14	GG81-14	GG125-14
GG6-14	GG35-14	GG95-14	GG126-14
GG27-14	GG36-14		GG127-14
GG28-14	GG37-14	CHAPTER 4	GG128-14
GG7-14	GG38-14	GG100-14	GG129-14
GG8-14	GG40-14	GG101-14	GG130-14
GG9-14	GG41-14	GG102-14	GG131-14
GG10-14	GG42-14	GG103-14	GG132-14
GG11-14	GG43-14	GG104-14	GG54-14
GG12-14	GG61-14	GG105-14	GG55-14
GG13-14		GG106-14	GG56-14
GG72-14	CHAPTER 3	GG49-14	GG57-14
GG72-14 GG16-14	GG71-14	GG107-14	GG57-14 GG133-14
GG16-14	GG71-14	GG107-14	GG133-14
GG16-14 GG17-14	GG71-14 GG74-14 GG80-14 GG82-14	GG107-14 GG108-14	GG133-14 GG134-14
GG16-14 GG17-14 GG75-14	GG71-14 GG74-14 GG80-14	GG107-14 GG108-14 GG109-14	GG133-14 GG134-14 GG58-14
GG16-14 GG17-14 GG75-14 GG73-14	GG71-14 GG74-14 GG80-14 GG82-14 GG83-14 GG84-14	GG107-14 GG108-14 GG109-14 GG110-14	GG133-14 GG134-14 GG58-14 GG135-14
GG16-14 GG17-14 GG75-14 GG73-14 GG320-14	GG71-14 GG74-14 GG80-14 GG82-14 GG83-14	GG107-14 GG108-14 GG109-14 GG110-14 GG111-14	GG133-14 GG134-14 GG58-14 GG135-14 GG136-14
GG16-14 GG17-14 GG75-14 GG73-14 GG320-14 GG266-14 GG14-14 GG15-14	GG71-14 GG74-14 GG80-14 GG82-14 GG83-14 GG84-14 GG85-14 GG86-14	GG107-14 GG108-14 GG109-14 GG110-14 GG111-14 GG112-14	GG133-14 GG134-14 GG58-14 GG135-14 GG136-14 GG137-14
GG16-14 GG17-14 GG75-14 GG73-14 GG320-14 GG266-14 GG14-14 GG15-14 GG18-14	GG71-14 GG74-14 GG80-14 GG82-14 GG83-14 GG84-14 GG85-14 GG86-14 GG87-14	GG107-14 GG108-14 GG109-14 GG110-14 GG111-14 GG112-14 GG113-14 GG114-14	GG133-14 GG134-14 GG58-14 GG135-14 GG136-14 GG138-14
GG16-14 GG17-14 GG75-14 GG73-14 GG320-14 GG266-14 GG14-14 GG15-14	GG71-14 GG74-14 GG80-14 GG82-14 GG83-14 GG84-14 GG85-14 GG86-14	GG107-14 GG108-14 GG109-14 GG110-14 GG111-14 GG112-14 GG113-14 GG114-14	GG133-14 GG134-14 GG58-14 GG135-14 GG137-14 GG138-14 GG139-14
GG16-14 GG17-14 GG75-14 GG73-14 GG320-14 GG266-14 GG14-14 GG15-14 GG18-14	GG71-14 GG74-14 GG80-14 GG82-14 GG83-14 GG84-14 GG85-14 GG86-14 GG87-14	GG107-14 GG108-14 GG109-14 GG110-14 GG111-14 GG112-14 GG113-14 GG114-14 GG64-14 GG65-14	GG133-14 GG134-14 GG58-14 GG135-14 GG137-14 GG138-14 GG139-14 GG141-14
GG16-14 GG17-14 GG75-14 GG73-14 GG320-14 GG266-14 GG14-14 GG15-14 GG19-14 GG21-14 GG22-14	GG71-14 GG74-14 GG80-14 GG82-14 GG83-14 GG84-14 GG85-14 GG86-14 GG87-14 GG89-14	GG107-14 GG108-14 GG109-14 GG110-14 GG111-14 GG112-14 GG113-14 GG64-14 GG65-14 GG115-14 GG116-14	GG133-14 GG134-14 GG58-14 GG135-14 GG137-14 GG138-14 GG139-14 GG141-14 GG142-14 GG143-14
GG16-14 GG17-14 GG75-14 GG73-14 GG320-14 GG266-14 GG15-14 GG15-14 GG19-14 GG21-14 GG22-14	GG71-14 GG74-14 GG80-14 GG82-14 GG83-14 GG84-14 GG85-14 GG87-14 GG89-14 GG90-14 GG91-14 GG92-14	GG107-14 GG108-14 GG109-14 GG110-14 GG111-14 GG112-14 GG113-14 GG64-14 GG65-14 GG115-14 GG116-14 GG117-14	GG133-14 GG134-14 GG58-14 GG135-14 GG136-14 GG138-14 GG139-14 GG141-14 GG142-14 GG145-14 GG146-14
GG16-14 GG17-14 GG75-14 GG73-14 GG320-14 GG266-14 GG14-14 GG15-14 GG19-14 GG21-14 GG22-14	GG71-14 GG74-14 GG80-14 GG82-14 GG83-14 GG85-14 GG86-14 GG87-14 GG89-14 GG90-14	GG107-14 GG108-14 GG109-14 GG110-14 GG111-14 GG112-14 GG113-14 GG64-14 GG65-14 GG115-14 GG116-14	GG133-14 GG134-14 GG58-14 GG135-14 GG137-14 GG138-14 GG139-14 GG141-14 GG142-14 GG143-14

GG144-14	GG206-14	GG256-14	GG314-14
GG149-14	GG207-14	GG257-14	GG312-14
GG150-14	GG208-14	GG258-14	GG313-14
GG151-14 GG152-14	GG209-14 GG210-14	GG255-14 GG259-14	CHAPTER 11
GG152-14 GG153-14	GG194-14	GG260-14	GG316-14
GG154-14	GG195-14	GG260-14 GG261-14	GG310-14 GG317-14
GG155-14	GG196-14	GG262-14	GG318-14
GG79-14	GG197-14	GG263-14	GG319-14
GG140-14	GG198-14	GG264-14	GG280-14
GG156-14	GG202-14	GG265-14	GG315-14
GG157-14	GG211-14	GG267-14	
GG158-14	GG212-14	GG268-14	APPENDICES
GG52-14	GG192-14	GG269-14	GG321-14
GG159-14	GG213-14	CHARTER O	GG322-14
GG160-14 GG161-14	GG21414 GG215-14	<u>CHAPTER 9</u> GG273-14	GG13-14 GG323-14
GG162-14	GG216-14 GG216-14	GG276-14 GG276-14	GG323-14 GG324-14
GG163-14	GG219-14	GG277-14	GG325-14
GG164-14	GG274-14	GG278-14	GG326-14
GG165-14	GG220-14	GG279-14	GG53-14
GG77-14	GG217-14	GEW142-14	GG333-14
GG166-14	GG218-14	GG271-14	GG334-14
GG167-14	GG221-14	GEW77-14	GG335-14
GG168-14	GG222-14	GG272-14	GG336-14
GG169-14	GG223-14	GG270-14	GG338-14
GG170-14	GG224-14	0114 DTED 40	GG339-14
GG171-14	GG225-14	<u>CHAPTER 10</u>	
GG172-14 GG68-14	CHAPTER 8	GG281-14 GG282-14	
GG06-14 GG173-14	GG226-14	GG283-14 GG283-14	
GG174-14	GG227-14	GG284-14	
GG175-14	GG228-14	GG285-14	
GG176-14	GG229-14	GG286-14	
GG177-14	GG230-14	GG287-14	
GG178-14	GG231-14	GG288-14	
	GG232-14	GG289-14	
CHAPTER 5	GG233-14	GG290-14	
GG180-14	GG234-14	GG291-14	
GG181-14 GG182-14	GG235-14 GG236-14	GG292-14 GG293-14	
GG183-14	GG237-14 GG237-14	GG293-14 GG294-14	
GG184-14	GG238-14	GG295-14	
GG185-14	GG239-14	GG296-14	
GG186-14	GG240-14	GG297-14	
GG187-14	GG241-14	GG298-14	
GG188-14	GG242-14	GG299-14	
GG189-14	GG243-14	GG300-14	
GG190-14	GG244-14	GG301-14	
GG179-14	GG245-14	GG302-14	
GG191-14 GG193-14	GG246-14 GG247-14	GG303-14 GG304-14	
GG193-14 GG199-14	GG248-14	GG305-14	
GG201-14	GG249-14	GG305-14 GG306-14	
GG200-14	GG250-14	GG307-14	
GG203-14	GG251-14	GG308-14	
GG60-14	GG252-14	GG309-14	
GG204-14	GG253-14	GG310-14	
GG205-14	GG254-14	GG311-14	

# **GG1-14** 101.5, 101.2

Proponent: Brenda Thompson, representing SEHPCAC

### Delete without substitution:

**101.5 Intent.** This code is intended to safeguard the environment, public health, safety and general welfare through the establishment of requirements to reduce the negative impacts and increase the positive impacts of the built environment on the natural environment and building occupants. This code is not intended to abridge or supersede safety, health or environmental requirements under other applicable codes or ordinances.

### Revise as follows:

101.2 General Intent. The purpose of this code is to provide a reasonable level of safety for the environment and protection of public health, safety and welfare through the establishment of requirements to reduce the negative impacts and increase the positive impacts of the built environment on the natural environment and building occupants. This code is an overlay document to be used in conjunction with the other codes and standards adopted by the jurisdiction. This code is not intended to be used as a standalone construction regulation document and permits are not to be issued under this code. This code is not intended to abridge or supersede safety, health or environmental requirements under other applicable codes or ordinances.

**Reason:** The topics of these code sections overlap. The last sentence of each is identical. The revised language is consistent with the similar text in other ICC codes and text approved by the membership in the public comment for ADM6-13.

This proposal was submitted by the ICC Sustainability Energy and High Performance Code Action Committee (SEHPCAC). The SEHPCAC was established by the ICC Board of Directors to pursue opportunities to improve and enhance International Codes with regard to sustainability, energy and high performance as it relates to the built environment included, but not limited to, how these criteria relate to the International Green Construction Code (IgCC) and the International Energy Conservation Code (IECC). This includes both the technical aspects of the codes as well as the code content in terms of scope and application of referenced standards. In 2012 and 2013, the SEHPCAC has held six two-day open meetings and 50 workgroup calls, which included members of the SEHPCAC as well as any interested parties, to discuss and debate proposed changes and public comments. Related documentation and reports are posted on the SEHPCAC website at: http://www.iccsafe.org/cs/SEHPCAC/Pages/default.aspx.

Cost Impact: Will not increase the cost of construction.

GG1-14: 101.2-THOMPSON296

### GG2-14 101.2

Proponent: David Collins, representing AIA (dcollins@preview-group.com)

### Revise as follows:

**101.2 General.** This code is an overlay document to be used in conjunction with the other codes and standards adopted by the jurisdiction. This code is not intended to be used as a standalone construction regulation document and permits are not to be issued under this code. This code is not intended to abridge or supersede safety, health or environmental requirements under other applicable codes or ordinances.

**Reason:** The designation as an "overlay" code is misleading as the IgCC regulates variables that are not regulated in other codes, and its goals are different than other codes. The first sentence of this code section can be deleted without confusing the intent of the section as the remaining language clearly describes the intent.

Cost Impact: Will not increase the cost of construction.

GG 2-14 : 101.2-COLLINS603

## **GG3-14**

NUMBER NOT USED

### GG4-14 101.2

**Proponent:** Jack Bailey, representing self (jbailey@oneluxstudio.com)

### Revise as follows:

**101.2 General.** This code is an overlay document to be used in conjunction with the other codes and standards adopted by the jurisdiction. This code is not intended to be used as a standalone construction regulation document and permits are not to be issued under this code. This code is not intended to abridge or supersede safety, health or environmental requirements under other applicable codes or ordinances.

**Reason:** "Intent" is found in Section 101.5 and does not belong in 101.2. The last sentence in this paragraph appears verbatim as the last sentence in 101.5 and does not need to be repeated here.

Cost Impact: Will not increase the cost of construction.

GG 4-14: 101.2-BAILEY590

### GG5-14 101.2

**Proponent:** Anthony Apfelbeck, representing City of Altamonte Springs (ACApfelbeck@altamonte.org)

layout of the application language in code consistent with the layout of the section titles.

### Revise as follows:

**101.2 102.1 General.** This code is an overlay document to be used in conjunction with the other codes and standards adopted by the jurisdiction. This code is not intended to be used as a standalone construction regulation document and permits are not to be issued under this code. This code is not intended to abridge or supersede safety, health or environmental requirements under other applicable codes or ordinances.

Reason: The current Section 101.2 General language addressing that the IgCC is an overlay Document intended to be used with the other codes and standards is really APPLICABILITY language that is more appropriate to Section 102. The proposal relocates that current language in section 101.2 to a new 102.1 and renumbers the remaining sections in both Sections. This creates better readability and logical

Cost Impact: Will not increase the cost of construction.

GG 5-14: 101.2-APFELBECK248

### **GG6-14**

101.2, 101.3, 102.4, 102.4.1 (New), 102.4.1

Proponent: Paul Coats, representing American Wood Council (pcoats@awc.org)

### Delete without substitution:

**101.2 General.** This code is an overlay document to be used in conjunction with the other codes and standards adopted by the jurisdiction. This code is not intended to be used as a standalone construction regulation document and permits are not to be issued under this code. This code is not intended to abridge or supersede safety, health or environmental requirements under other applicable codes or ordinances.

### Revise as follows:

**101.3 Scope.** The provisions of this code shall apply to <u>buildings which undergo</u> the design, construction, addition, alteration, change of occupancy, relocation, <u>replacement</u>, <u>or</u> repair, <u>that is within the scope of the *International Building Code*; and the equipment, building site, maintenance, removal and demolition of every building or structure or any appurtenances connected or attached to such buildings or structures <u>within the scope of the *International Building Code*, and to the site on which the building is located. The following items shall apply to the use of this code and to any <u>optional compliance</u> path referenced in this code:</u></u>

- Occupancy classifications, height and area limitations, engineering properties of materials, and structural design shall be determined in accordance with the *International Building* Code<sup>®</sup> (IBC<sup>®</sup>).
- 2. Means of egress, fire protection systems and fire safety of the building and building site shall be in accordance with the *International Building Code*, *International Fire Code* and the *International Wildland Urban Interface Code*.
- 3. This code is an overlay document to be used in conjunction with the other codes and standards adopted by the jurisdiction.
- 4. This code is not intended to be used as a standalone construction regulation document and permits are not to be issued under this code.
- 5. This code is not intended to abridge or supersede safety, health or environmental requirements under other applicable codes or ordinances.

### **Exceptions:**

- 1. The code shall not apply to items 1.1, 1.2 and 1.3 except where the jurisdiction adopts the jurisdictional requirements of Section 302.1, Item 1, for residential buildings.
  - 1.1 Detached one- and two-family dwellings and multiple single-family dwellings (townhouses) not more than three stories in height above grade plane with a separate means of egress, their accessory structures, and the site or lot upon which these buildings are located.
  - 1.2 Group R-3 residential buildings, their accessory structures, and the site or lot upon which these buildings are located.
  - 1.3 Group R-2 and R-4 residential buildings four stories or less in height above grade plane, their accessory structures, and the site or lot upon which these buildings are located.
- 2. The code shall not apply to equipment or systems that are used primarily for industrial or manufacturing.
- 3. The code shall not apply to temporary structures *approved* under Section 3103 of the *International Building Code*.

4. Where ASHRAE 189.1 is selected in accordance with Section 301.1.1, ASHRAE 189.1 shall not apply to buildings identified in Exceptions 1 through 3.

102.4 Referenced codes and standards. The following codes shall be considered part of the requirements of this code: the *International Building Code*, the *International Code Council Performance Code*<sup>®</sup> (ICCPC<sup>®</sup>), the *International Energy Conservation Code*<sup>®</sup> (IECC<sup>®</sup>), the *International Existing Building Code*<sup>®</sup> (IEBC<sup>®</sup>), the *International Fire Code*<sup>®</sup> (IFC<sup>®</sup>), the *International Fuel Gas Code*<sup>®</sup> (IFCC<sup>®</sup>), the *International Mechanical Code*<sup>®</sup> (IPCC<sup>®</sup>), and the *International Plumbing Code*<sup>®</sup> (IPCC<sup>®</sup>), *International Property Maintenance Code*<sup>®</sup> (IPMCC<sup>®</sup>), and the *International Residential Code*<sup>®</sup> (IRCC<sup>®</sup>). The codes and standards referenced in this code shall be those that are listed in Chapter 12, and such codes and standards shall be considered part of the requirements of this code to the prescribed extent of each such reference and as further regulated in Section 102.4.1 and 102.4.2.

### Add new text as follows:

<u>102.4.1 Conflicts.</u> Where conflicts occur between provisions of this code and referenced standards, the provisions of this code shall apply.

### Revise as follows:

**102.4.1** <u>102.4.2</u> <u>Conflicting provisions Provisions in referenced codes and standards.</u> Where the extent of the reference to a referenced code or standard includes subject matter that is within the scope of this code or the International Codes listed in Section 102.4, the provisions of this code or the International Codes listed in Section 102.4, as applicable, shall take precedence over the provisions in the referenced code or standard.

**Reason:** The main purpose of the proposed change is to make it clear that provisions of the IgCC cannot "override" provisions of the IBC, IFC, and other codes for areas that are within the scope of those codes. Also, current 102.4 makes all the I-codes "part of" the IgCC. This "adoption by reference" is inappropriate for an over-lay code--the IgCC will become of part of those codes which are duly adopted, not the other way around. Section 102.4.1 is modified to refer to conflicts with standards only, since as an overlay code the IgCC cannot conflict with the base codes, but only enhance them. The proposed language in 102.4 and the revisions to 102.4.1 are consistent with language in the IPMC, IPSDC, IMC, IFGC, IEBC, IPC, IRC and IWUIC.

Cost Impact: Will not increase the cost of construction.

**Analysis:** This code change proposal addresses the scope and application of the International Green Construction Code. Therefore, the final action taken on this code change proposal will be limited to an advisory recommendation to the ICC Board of Directors who will determine the final disposition of this code change proposal in accordance with Section 1.3 of CP28, which stipulates that the ICC Board of Directors determines the scope of the I-Codes.

GG6-14: 101.2-COATS729

### **GG7-14**

101.3, 101.3.1

Proponent: Hope Medina, representing Cherry Hills Village (hmedina@coloradocode.net)

### Revise as follows:

**101.3 Scope.** The provisions of this code shall apply to the design, construction, addition, alteration, change of occupancy, relocation, replacement, repair, equipment, building site, maintenance, removal and demolition of every building or structure or any appurtenances connected or attached to such buildings or structures and to the site on which the building is located. Occupancy classifications shall be determined in accordance with the *International Building Code*<sup>®</sup> (IBC<sup>®</sup>).

### **Exceptions:**

- 1. The code shall not apply to items 1.1, 1.2 and 1.3 except where the jurisdiction adopts the jurisdictional requirements of Section 302.1, Item 1, for residential buildings.
  - 1.1. Detached one- and two-family dwellings and multiple single-family dwellings (townhouses) not more than three stories in height above grade plane with a separate means of egress, their accessory structures, and the site or lot upon which these buildings are located.
  - 1.2. Group R-3 residential buildings, their accessory structures, and the site or lot upon which these buildings are located.
  - 1.3. Group R-2 and R-4 residential buildings four three stories or less in height above grade plane, their accessory structures, and the site or lot upon which these buildings are located.
- 2. The code shall not apply to equipment or systems that are used primarily for industrial or manufacturing.
- 3. The code shall not apply to temporary structures *approved* under Section 3103 of the *International Building Code*.
- 4. Where ASHRAE 189.1 is selected in accordance with Section 301.1.1, ASHRAE 189.1 shall not apply to buildings identified in Exceptions 1 through 3.

**101.3.1 Residential construction.** In lieu of the requirements of this code the following shall be deemed-to-comply with this code:

- 1. Group R-2 and R-4 residential buildings five-four stories or more in height above grade plane, their accessory structures, and the site or lot upon which these buildings are located that comply with ICC 700, with a minimum energy efficiency category requirements of the Silver performance level or equivalent.
- Group R-2 and R-4 portions of mixed use buildings that comply with ICC 700, with minimum energy efficiency category requirements of the Silver performance level or equivalent. The remainder of the building and the site upon which the building is located shall comply with the provisions of this code.

**Reason:** The IgCC was created as an overlay code for the sustainable construction of commercial buildings. For the IgCC to truly be an overlay code it must be consistent with how commercial buildings are defined in the International Energy Conservation Code. Group R-2, R-3, and R-4 buildings more than three stories in height above grade plane are considered to be commercial buildings per the IECC. For these occupancies to be compatible with both the IgCC and the IECC the scope will need to be changed.

### Bibliography:

International Energy Conservation Code - Chapter 2 Definitions

Cost Impact: Will increase the cost of construction.

**Analysis:** This code change proposal addresses the scope and application of the *International Green Construction Code*. Therefore, the final action taken on this code change proposal will be limited to an advisory recommendation to the ICC Board of Directors who will determine the final disposition of this code change proposal in accordance with Section 1.3 of CP28, which stipulates that the ICC Board of Directors determines the scope of the I-Codes.

GG7-14: 101.3-MEDINA1002

### **GG8-14**

### 101.3

**Proponent:** David Collins, representing AIA (dcollins@preview-group.com)

### Revise as follows:

**101.3 Scope.** The provisions of this code shall apply to the design, construction, addition, alteration, change of occupancy, relocation, replacement, repair, equipment, building site, maintenance, removal and demolition of every building or structure or any appurtenances connected or attached to such buildings or structures and to the site on which the building is located. Occupancy classifications shall be determined in accordance with the International *Building Code*® (IBC®).

### **Exceptions:**

- 1. The code shall not apply to items 1.1, 1.2 and 1.3 except where the jurisdiction adopts the jurisdictional requirements of Section 302.1, Item 1, for residential buildings.
  - 1.1 Detached one- and two-family dwellings and multiple single-family dwellings (townhouses) not more than three stories in height above grade plane with a separate means of egress, their accessory structures, and the site or lot upon which these buildings are located.
  - 1.2 Group R-3 residential buildings, their accessory structures, and the site or lot upon which these buildings are located.
  - 1.3 Group R-2 and R-4 residential buildings four stories or less in height above grade plane, their accessory structures, and the site or lot upon which these buildings are located.
- 2. The code shall not apply to equipment or systems that are used primarily for industrial or manufacturing <u>purposes</u>.
- 3. The code shall not apply to temporary structures *approved* under Section 3103 of the *International Building Code*.
- 4. Where ASHRAE 189.1 is selected in accordance with Section 301.1.1, ASHRAE 189.1 shall not apply to buildings identified in Exceptions 1 through 3.

Reason: The current language is not grammatically correct.

Cost Impact: Will not increase the cost of construction.

GG 8-14:101.3 #1-COLLINS604

### **GG9-14**

101.3, 301.1.1, 302.1, Table 302.1

**Proponent:** Maureen Guttman, Building Codes Assistance Project, representing Building Codes Assistance Project (mguttman@ase.org)

### Revise as follows:

**101.3 Scope.** The provisions of this code shall apply to the design, construction, addition, alteration, change of occupancy, relocation, replacement, repair, equipment, building site, maintenance, removal and demolition of every building or structure or any appurtenances connected or attached to such buildings or structures and to the site on which the building is located. Occupancy classifications shall be determined in accordance with the *International Building Code*® (IBC®).

### **Exceptions:**

- 1. The code shall not apply to items 1.1, 1.2 and 1.3 except where the jurisdiction adopts the jurisdictional requirements of Section 302.1, Item 1, for residential buildings.
  - 1.1 Detached one- and two-family dwellings and multiple single-family dwellings (townhouses) not more than three stories in height above grade plane with a separate means of egress, their accessory structures, and the site or lot upon which these buildings are located.
  - 1.2 Group R-3 residential buildings, their accessory structures, and the site or lot upon which these buildings are located.
  - 1.3 Group R-2 and R-4 residential buildings four stories or less in height above grade plane, their accessory structures, and the site or lot upon which these buildings are located.
- 2. The code shall not apply to equipment or systems that are used primarily for industrial or manufacturing.
- 3. The code shall not apply to temporary structures *approved* under Section 3103 of the *International Building Code*.
- 4. Where ASHRAE 189.1 is selected in accordance with Section 301.1.1302.1, ASHRAE 189.1 shall not apply to buildings identified in Exceptions 1 through 3.
- **301.1.1 Application.** The requirements contained in this code are applicable to buildings, or portions of buildings. As indicated in Section 101.3, these buildings shall meet either the requirements of ASHRAE 189.1 or the requirements contained in this code.
- **302.1 Requirements determined by the jurisdiction.** The jurisdiction shall indicate the following information in Table 302.1 for inclusion in its code adopting ordinance:
  - 1. The jurisdiction shall indicate whether requirements for residential buildings, as indicated in Exception 1 to Section 101.3, are applicable by selecting "Yes" or "No" in Table 302.1. Where "Yes" is selected, the provisions of ICC 700 shall apply and the remainder of this code shall not apply.
  - 2. The jurisdiction shall indicate whether requirements for buildings, as indicated in Exception 4 to Section 101.3, are applicable by selecting "Yes" or "No" in Table 302.1. Where "Yes" is selected, the provisions of ASHRAE 189.1 shall apply and the remainder of this code shall not apply.
  - 2.3. Where the jurisdiction requires enhanced energy performance for buildings designed on a performance basis, the jurisdiction shall indicate a zEPI of 46 or less in Table 302.1 for each occupancy required to have enhanced energy performance.
  - 3.4. Where "Yes" or "No" boxes are provided, the jurisdiction shall check the box to indicate "Yes" where that section is to be enforced as a mandatory requirement in the jurisdiction, or "No" where that section is not to be enforced as a mandatory requirement in the jurisdiction.

# TABLE 302.1 REQUIREMENTS DETERMINED BY THE JURISDICTION

		Jurisdictional Requirements	
Section	Section Title or Description and Directives		
	CHAPTER 1. SCOPE		
	Detached one- and two-family dwellings and multiple single-		
	family dwellings (townhouses) not more than three stories in		
101.3	height above grade plane with a separate means of egress,		
Exception 1.1	their accessory structures, and the site or lot upon which	⊓Yes	⊓No
Exception 1.1	these buildings are located, shall comply with ICC 700.	□ 1 <b>C</b> S	
	Group R-3 residential buildings, their accessory structures,		
101.3	and the site or lot upon which these buildings are located,	⊓Yes	⊓No
Exception 1.2	shall comply with ICC 700.	⊔ i es	□INO
	Group R-2 and R-4 residential buildings four stories or less		
101.3	in height above grade plane,		
	their accessory structures, and the site or lot upon which	⊓Yes	⊓No
Exception 1.3	these buildings are located, shall comply with ICC 700.	⊔ies	
<u>101.3</u>	Other than buildings identified in Section 101.3, Exceptions		
Exception 4	1 through 3, buildings shall comply with ASHRAE 189.1.	□ <u>Yes</u>	□ <u>No</u>

(Portions of table not shown remain unchanged)

Reason: This proposal changes the use of ASHRAE 189.1 as an alternate to the IgCC from an option selected by the project designer/owner to a jurisdictional requirement. The ability to promote adoption of this code lies in the ability to convince municipalities and code officials that the learning curve is minimal. But when the choice between the IgCC or ASHRAE 189.1 is left to the discretion of the project team, the code enforcement personnel are obligated to know both codes equally well. This proposal will increase the adoptability and usability of this code.

Cost Impact: Will not increase the cost of construction.

**Analysis:** This code change proposal addresses the scope and application of the International Green Construction Code. Therefore, the final action taken on this code change proposal will be limited to an advisory recommendation to the ICC Board of Directors who will determine the final disposition of this code change proposal in accordance with Section 1.3 of CP28, which stipulates that the ICC Board of Directors determines the scope of the I-Codes.

GG 9-14: 101.3-GUTTMAN531

# GG10-14

101.3, 301.1.1

**Proponent:** Kathleen Petrie, representing City of Seattle, Department of Planning and Development (kathleen.petrie@seattle.gov)

### Revise as follows:

**101.3 Scope.** The provisions of this code shall apply to the design, construction, addition, alteration, change of occupancy, relocation, replacement, repair, equipment, building site, maintenance, removal and demolition of every building or structure or any appurtenances connected or attached to such buildings or structures and to the site on which the building is located. Occupancy classifications shall be determined in accordance with the *International Building Code*® (IBC®).

### **Exceptions:**

- 1. The code shall not apply to items 1.1, 1.2 and 1.3 except where the jurisdiction adopts the jurisdictional requirements of Section 302.1, Item 1, for residential buildings.
  - 1.1. Detached one- and two-family dwellings and multiple single-family dwellings (townhouses) not more than three stories in height above grade plane with a separate means of egress, their accessory structures, and the site or lot upon which these buildings are located.
  - 1.2. Group R-3 residential buildings, their accessory structures, and the site or lot upon which these buildings are located.
  - 1.3. Group R-2 and R-4 residential buildings four stories or less in height above grade plane, their accessory structures, and the site or lot upon which these buildings are located.
- 2. The code shall not apply to equipment or systems that are used primarily for industrial or manufacturing.
- 3. The code shall not apply to temporary structures *approved* under Section 3103 of the *International Building Code*.
- 4. Where ASHRAE 189.1 is selected in accordance with Section 301.1.1, ASHRAE 189.1 shall not apply to buildings identified in Exceptions 1 through 3. Projects complying with the requirements of ASHRAE 189.1 shall not be required to comply with the requirements of this code.

### Delete without substitution:

**301.1.1 Application.** The requirements contained in this code are applicable to buildings, or portions of buildings. As indicated in Section 101.3, these buildings shall meet either the requirements of ASHRAE 189.1 or the requirements contained in this code.

**Reason:** Sections 101.3 and 301.1.1 currently reference one another, creating an inaccurate loop. Each indicates that the other will provide clarification as to when ASHRAE 189.1 is allowed to be used. There were several public comments on how to allow the use of ASHRAE 189.1 in the 2012 IGCC code cycle which became difficult to track and probably difficult to edit. As revised, the code now clearly states that 189.1 is an alternate design option to the IGCC.

Cost Impact: Will not increase the cost of construction.

**Analysis:** This code change proposal addresses the scope and application of the International Green Construction Code. Therefore, the final action taken on this code change proposal will be limited to an advisory recommendation to the ICC Board of Directors who will determine the final disposition of this code change proposal in accordance with Section 1.3 of CP28, which stipulates that the ICC Board of Directors determines the scope of the I-Codes.

GG10-14: 101.3-PETRIE983

### **GG11-14**

### 101.3, Chapter 12

**Proponent:** John Williams, CBO, Chair, representing ICC Adhoc Health Care Committee (AHC@iccsafe.org)

### Revise as follows:

**101.3 Scope.** The provisions of this code shall apply to the design, construction, addition, alteration, change of occupancy, relocation, replacement, repair, equipment, building site, maintenance, removal and demolition of every building or structure or any appurtenances connected or attached to such buildings or structures and to the site on which the building is located. Occupancy classifications shall be determined in accordance with the *International Building Code*® (IBC®).

### **Exceptions:**

- 1. The code shall not apply to items 1.1, 1.2 and 1.3 except where the jurisdiction adopts the jurisdictional requirements of Section 302.1, Item 1, for residential buildings.
  - 1.1 Detached one- and two-family dwellings and multiple single-family dwellings (townhouses) not more than three stories in height above grade plane with a separate means of egress, their accessory structures, and the site or lot upon which these buildings are located.
  - 1.2 Group R-3 residential buildings, their accessory structures, and the site or lot upon which these buildings are located.
  - 1.3 Group R-2 and R-4 residential buildings four stories or less in height above grade plane, their accessory structures, and the site or lot upon which these buildings are located.
- 2. The code shall not apply to equipment or systems that are used primarily for industrial or manufacturing.
- 3. The code shall not apply to temporary structures *approved* under Section 3103 of the *International Building Code*.
- 4. Where ASHRAE 189.1 is selected in accordance with Section 301.1.1, ASHRAE 189.1 shall not apply to buildings identified in Exceptions 1 through 3.
- 5. This code shall not apply to Group I-2 facilities that comply with ASHRAE 189.3.

### Add new standard as follows:

### **ASHRAE**

189.3-2014 Design, Construction and Operation of Sustainable High-Performance Healthcare Facilities (formerly SPC 189.2)

**Reason:** ASHRAE 189.3 should be considered alternative means for Group I-2. ASHRAE 189.3 does address efficiency for all systems in a hospital. There needs to be an exception to accommodate financial hardships caused by the application of this code or the alteration of intrinsically historic and landmarked structures when the alterations will impact on the historic or landmark designation of the structure.

Healthcare facilities have a keen interest and, in many cases, the desire to develop in a sustainable manner. These facilities are often the largest and most energy intensive buildings in a community, and their leadership recognizes that saving energy and operating costs are an opportunity to reflect smart decision-making, care and stewardship of the environment and fiscal practicality. In a competitive and regulated market, there are however, limitations in the ability of healthcare facilities to provide the necessary capital for the increasing complex new facilities needed to meet sustainability objectives, especially as they presently experience eroding financial compensation for life-sustaining services. Likewise, the special requirements of the facility's use often dictate needs that are divergent from other facility types, and functions that may compel energy consumption for the sake of patient and worker safety. With the development of ASHRAE 189.3, Standard for the Design, Construction and Operation of Sustainable High-Performance Health Care Facilities, ASHRAE has sought to address not only the sustainability of healthcare facilities but also the specific ventilation requirements of a healthcare facility but also the separately from the general ventilation requirements as outlined in ASHRAE/ASHE Standard 170.

This proposal is submitted by the ICC Ad Hoc Committee for Healthcare (AHC). The AHC was established by the ICC Board of Directors to evaluate and assess contemporary code issues relating to hospitals and ambulatory healthcare facilities. The AHC is composed of building code officials, fire code officials, hospital facility engineers, and state healthcare enforcement

representatives. The goals of the committee are to ensure that the ICC family of codes appropriately addresses the fire and life safety concerns of a highly specialized and rapidly evolving healthcare delivery system. This process is part of a joint effort between ICC and the American Society for Healthcare Engineering (ASHE), a subsidiary of the American Hospital Association, to eliminate duplication and conflicts in healthcare regulation. Since its inception in April, 2011, the AHC has held 11 open meetings and over 162 workgroup calls which included members of the AHC as well as any interested party to discuss and debate the proposed changes. All meeting materials and reports are posted on the AHC website at: <a href="http://www.iccsafe.org/cs/AHC/Pages/default.aspx">http://www.iccsafe.org/cs/AHC/Pages/default.aspx</a>

Cost Impact: Will not increase the cost of construction

**Analysis:** This code change proposal addresses the scope and application of the International Green Construction Code. Therefore, the final action taken on this code change proposal will be limited to an advisory recommendation to the ICC Board of Directors who will determine the final disposition of this code change proposal in accordance with Section 1.3 of CP28, which stipulates that the ICC Board of Directors determines the scope of the I-Codes.

A review of the standard proposed for inclusion in the code, ASHRAE 189.3 with regard to the ICC criteria for referenced standards (Section 3.6 of CP#28) will be posted on the ICC website on or before April 1, 2014.

GG11-14: 101.3-PAARLBERG422

### GG12-14 101.3

Proponent: David Collins, Preview Group, representing AIA (dcollins@preview-group.com)

### Revise as follows:

**101.3 Scope.** The provisions of this code shall apply to the design, construction, addition, alteration, change of occupancy, relocation, replacement, repair, equipment, building site, maintenance, removal and demolition of every building or structure or any appurtenances connected or attached to such buildings or structures and to the site on which the building is located. Occupancy classifications shall be determined in accordance with the *International Building Code*® (IBC®).

### **Exceptions:**

- 1. The code shall not apply to items 1.1, 1.2 and 1.3 except where the jurisdiction adopts the jurisdictional requirements of Section 302.1, Item 1, for residential buildings.
  - 1.1 Detached one- and two-family dwellings and multiple single-family dwellings (townhouses) not more than three stories in height above grade plane with a separate means of egress, their accessory structures, and the site or lot upon which these buildings are located.
  - 1.2 Group R-3 residential buildings, their accessory structures, and the site or lot upon which these buildings are located.
  - 1.3 Group R-2 and R-4 residential buildings four stories or less in height above grade plane, their accessory structures, and the site or lot upon which these buildings are located.
- 2. The code shall not apply to equipment or systems that are used primarily for industrial or manufacturing.
- The code shall not apply to temporary structures approved under Section 3103 of the International Building Code.
- 4. Where ASHRAE 189.1 is selected in accordance with Section 301.1.1, ASHRAE 189.1 shall not apply to buildings identified in Exceptions 1 through 3.
- 5. Where ASHRAE 189.1 is selected in accordance with Section 301.1.1, applying the performance option within ASHRAE 189.1 shall show a zEPI of 50 or less.

**Reason:** To assure that ASHRAE 189.1 provides limitations to energy consumption that equates to the IgCC; this change adds a limitation to meet a zEPI of 50 as is proposed for this code.

Cost Impact: Will not increase the cost of construction.

**Analysis:** This code change proposal addresses the scope and application of the International Green Construction Code. Therefore, the final action taken on this code change proposal will be limited to an advisory recommendation to the ICC Board of Directors who will determine the final disposition of this code change proposal in accordance with Section 1.3 Of CP28, which stipulates that the ICC Board of Directors determines the scope of the I-Codes.

GG12-14: 101.3 #2-COLLINS922

### **GG 13-14**

101.3, 101.3.1, 101.3.2 (New), 302.1, Table 302.1

**Proponent:** Craig Conner, Self, representing self (craig.conner@mac.com)

### Revise as follows:

**101.3 Scope.** The provisions of this code shall apply to the design, construction, addition, alteration, change of occupancy, relocation, replacement, repair, equipment, building site, maintenance, removal and demolition of buildings and structures or any appurtenances connected or attached to such buildings and structures. Occupancy classifications shall be determined in accordance with the International *Building Code*® (IBC®).

### **Exceptions:**

- 1. The code shall not apply to items 1.1, 1.2 and 1.3 except where the jurisdiction adoptsthe jurisdictional requirements of Section 302.1, Item 1, for residential buildings.
  - 1.1. Detached one- and two family dwellings and multiple single family dwellings (townhouses) not more than three stories in height above grade plane with a separate means of egress, their accessory structures, and the site or lot upon which these buildings are located.
  - 1.2. Group R-3 residential buildings, their accessory structures, and the site or lot uponwhich these buildings are located.
  - 1.3. Group R-2 and R-4 residential buildings four stories or less in height above gradeplane, their accessory structures, and the site or lot upon which these buildingsare located.
- The code shall not apply to equipment or systems that are used primarily for industrial or manufacturing.
- 3. The code shall not apply to temporary structures approved under Section 3103 of the *International Building Code*.
- 4. Where ASHRAE 189.1 is selected in accordance with Section 301.1.1, ASHRAE 189.1 shall not apply to buildings identified in Exceptions 1 through 3.
- 1. Construction that complies with ASHRAE 189.1.
- 2. Detached one- and two-family dwellings and multiple single-family dwellings (townhouses) as well as Group R-2, R-3 and R-4 buildings three stories or less in height above grade plane.
- 2. Equipment or systems that are used primarily for industrial or manufacturing purposes.
- 3. Temporary structures approved under Section 3103 of the International *Building Code*® (IBC®).

# **101.3.1 Residential construction.** In lieu of the requirements of this code the following shall bedeemed-to-comply with this code:

- 1. Group R-2, R-3 and R-4 residential buildings five four stories or more in height above grade plane, their accessory structures, and the site or lot upon which these buildings are located that comply with ICC 700, with a minimum energy efficiency category requirements of the rating level of Silver performance level-or equivalent. For
- 2. Group R-2 and R-4 portions of mixed use buildings that comply with ICC 700, with a minimum energy efficiency category requirements of the <u>rating level of Silver</u> performance level or equivalent. The remainder of the building and the <u>building</u> site upon which the <u>building</u> is located shall comply with the provisions of this code.

### Add new text as follows:

101.3.2 Residential requirements. Where specifically adopted as requirements, detached one- and two-family dwellings and multiple single-family dwellings (townhouses) as well as Group R-2, R-3 and R-4 buildings three stories or less in height above grade plane, including the building sites and accessory structures, shall comply with ICC 700.

### Revise as follows:

**302.1 Requirements determined by the jurisdiction.** The jurisdiction shall indicate the following information in Table 302.1 for inclusion in its code adopting ordinance:

- 1. The jurisdiction shall indicate whether requirements for residential buildings, as indicated in Exception 1 to Section 101.3, are applicable by selecting "Yes" or "No" in Table 302.1. Where "Yes" is selected, the provisions of ICC 700 shall apply and the remainder of this codeshall not apply.
- 2. Where the jurisdiction requires enhanced energy performance for buildings designed on a performance basis, the jurisdiction shall indicate a zEPI of 46 or less in Table 302.1 for each occupancy required to have enhanced energy performance.
- 3. Where "Yes" or "No" boxes are provided, the jurisdiction shall check the box to indicate "Yes" where that section is to be enforced as a mandatory requirement in the jurisdiction, or "No" where that section is not to be enforced as a mandatory requirement in the jurisdiction.

# TABLE 302.1 REQUIREMENTS DETERMINED BY THE JURISDICTION

Section	Section Title or Description and Directives		ctional ements	
	CHAPTER 1. SCOPE			
101.3 Exception 1.1	Detached one- and two-family dwellings and multiple single- family dwellings (townhouses) not more than three stories in height above grade plane with a separate means of egress, their accessory structures, and the site or lot upon which these buildings are located, shall comply with ICC 700.	□Yes	□No	
101.3 Exception 1.2	Group R-3 residential buildings, their accessory structures, and the site or lot upon which these buildings are located, shall comply with ICC 700.	□Yes	□No	
101.3 Exception 1.3	Group R-2 and R-4 residential buildings four stories or less in height above- grade plane, their accessory structures, and the site or lot upon which these buildings are located, shall comply with ICC 700.	□Yes	□No	

(Portions of table not shown remain unchanged.)

**Reason:** Spreading the residential option and ASHRAE option into multiple places in two chapters makes the code difficult to understand. This moves both to Chapter 1.

The ASHRAE 189.1 option is a fundamental choice in the IGCC. That option should be upfront and clear.

The residential exceptions are aligned with the residential / commercial split in the IECC based on the definition from the IECC. The I-codes need to be consistent.

Cost Impact: Will not increase the cost of construction.

**Analysis:** This code change proposal addresses the scope and application of the International Green Construction Code. Therefore, the final action taken on this code change proposal will be limited to an advisory recommendation to the ICC Board of Directors who will determine the final disposition of this code change proposal in accordance with Section 1.3 of CP28, which stipulates that the ICC Board of Directors determines the scope of the I-Codes.

GG 13-14 : A101.3 (NEW)-CONNER1211

### GG14-14 101.3.1

Proponent: David Collins, representing AIA (dcollins@preview-group.com)

### Revise as follows:

**101.3.1 Residential construction.** In lieu of the requirements of this code the the following shall be deemed-to-comply with this code:

- 1. Group R-2 and R-4 residential buildings five stories or more in height above grade plane, their accessory structures, and the site or lot upon which these buildings are located that comply with ICC 700, with a minimum energy efficiency category requirements of the Silver performance level or equivalent.
- 2. Group R-2 and R-4 portions of mixed use buildings that comply with ICC 700, with minimum energy efficiency category requirements of the Silver performance level or equivalent. The remainder of the building and the site upon which the building is located shall comply with the provisions of this code.

Reason: The phrase "in lieu of the requirements of this code" is misleading and unnecessary.

Cost Impact: Will not increase the cost of construction.

GG14-14: 101.3.1-COLLINS605

### GG15-14 101.3.1

Proponent: Mark Nowak, representing Steel Framing Alliance

### Revise as follows:

**101.3.1 Residential construction.** In lieu of the requirements of this code the following shall be deemed-to-comply with this code:

- 1. Group R-1, R-2 and R-4 residential buildings, including associated incidental uses and accessory occupancies, five stories or more in height above grade plane, their accessory structures, and the site or lot upon which these buildings are located that comply with ICC 700, with a minimum energy efficiency category requirements of the Silver performance level or equivalent.
- 2. Group R-1, R-2 and R-4 portions of mixed use buildings, including associated incidental uses and accessory occupancies that comply with ICC 700, with a minimum energy efficiency category requirement of the Silver performance level or equivalent. The remainder of the building and the site upon which the building is located shall comply with the provisions of this code.

**Reason:** This proposal expands the allowable list of residential buildings that can use ICC-700 to include R-1. There is no significant difference between R-1 and R-2 structures and both should be recognized in this section of the code.

The proposal also recognizes that most R1 and R2 buildings have some moderate amount of floor area dedicated to secondary uses such as boiler rooms, lobbies, and similar uses with a primary purpose of serving the main occupancy use. These buildings should be able to comply completely with the ICC 700 and not have to follow multiple codes for the incidental and accessory portions. The International Building Code acknowledges that secondary uses are necessary but limits their area to 10% of the total building area on a given story.

Cost Impact: Will not increase the cost of construction.

**Analysis:** This code change proposal addresses the scope and application of the International Green Construction Code. Therefore, the final action taken on this code change proposal will be limited to an advisory recommendation to the ICC Board of Directors who will determine the final disposition of this code change proposal in accordance with Section 1.3 of CP28, which stipulates that the ICC Board of Directors determines the scope of the I-Codes.

GG15-14: 101.3.1-NOWAK341

### **GG16-14**

### 101.3.1

Proponent: Hope Medina, representing Cherry Hills Village (hmedina@coloradocode.net)

### **Delete without substitution:**

101.3.1 Residential construction. In lieu of the requirements of this code the following shall be deemed-to-comply with this code:

- Group R-2 and R-4 residential buildings five stories or more in height above grade plane, their
  accessory structures, and the site or lot upon which these buildings are located that comply with ICC
  700, with a minimum energy efficiency category requirements of the Silver performance level or
  equivalent.
- 2. Group R-2 and R-4 portions of mixed use buildings that comply with ICC 700, with a minimum energy efficiency category requirements of the Silver performance level or equivalent. The remainder of the building and the site upon which the building is located shall comply with the provisions of this code.

Reason: This code is an overlay code for sustainable construction of commercial buildings, so requirements for residential buildings should not be brought into the IgCC. The ICC 700, National Green Building Standard has provisions on how to regulate any residential portions of a mixed use building. The residential standard, National Green Building Standard ICC 700, states the provisions of this Standard shall apply to design and construction of the residential portion(s) of any building, not classified as an institutional use, in all climate zones. This Standard shall apply to subdivisions, building sites, building lots, accessory structures, and the residential portions of alterations, additions, renovations, mixed-use buildings, and historic buildings. The IgCC, which is an overlay code, and ICC 700 (NGBS), which is a standard, should not have intermingling requirements located in the IgCC.

### Bibliography:

National Green Building Standard (ICC 700) - Scope

Cost Impact: Will not increase the cost of construction.

**Analysis:** This code change proposal addresses the scope and application of the International Green Construction Code. Therefore, the final action taken on this code change proposal will be limited to an advisory recommendation to the ICC Board of Directors who will determine the final disposition of this code change proposal in accordance with Section 1.3 of CP28, which stipulates that the ICC Board of Directors determines the scope of the I-Codes.

GG16-14: 101.3.1-MEDINA1010

### **GG17-14**

101.3.2 (New), 302.1, Table 302.1, 304.1 (New), Chapter 12

**Proponent:** Mike Collignon, representing Green Builder Coalition (mcollignon@greenbuildercoalition.org)

### Add new text as follows:

101.3.2 Low-rise Residential Construction. Where selected as a jurisdictional requirement in accordance with Section 302.1, the following buildings, including the building sites and accessory structures, shall comply with ICC 700 or Section 304.

- 1. Detached one- and two-family dwellings and multiple single-family dwellings (townhouses) not more than three stories in height above grade plane with a separate means of egress.
- 2. Group R-3.
- 3. Group R-2 and R-4 residential buildings four stories or less in height above grade plane.

### Revise as follows:

**302.1 Requirements determined by the jurisdiction.** The jurisdiction shall indicate the following information in Table 302.1 for inclusion in its code adopting ordinance:

- 1. The jurisdiction shall indicate whether requirements for residential buildings, as indicated in Exception 1 to Section 101.3, are applicable by selecting "Yes" or "No" in Table 302.1. Where "Yes" is selected, the provisions of ICC 700 with a performance level of silver or above or Section 304 shall apply and the remainder of this code shall not apply.
- 2. Where the jurisdiction requires enhanced energy performance for buildings designed on a performance basis, the jurisdiction shall indicate a zEPI of 46 or less in Table 302.1 for each occupancy required to have enhanced energy performance.
- 3. Where "Yes" or "No" boxes are provided, the jurisdiction shall check the box to indicate "Yes" where that section is to be enforced as a mandatory requirement in the jurisdiction, or "No" where that section is not to be enforced as a mandatory requirement in the jurisdiction.

# TABLE 302.1 REQUIREMENTS DETERMINED BY THE JURISDICTION

		Jurisdiction		
Section	Section Title or Description and Directives	Requiremen	nts	
	CHAPTER 1. SCOPE			
	Detached one- and two-family dwellings and multiple single-			
	family dwellings (townhouses) not more than three stories in			
101.3	height above grade plane with a separate means of egress,			
Exception 1.1	their accessory structures, and the site or lot upon which these	☐ Yes	No	
	buildings are located, shall comply with ICC 700 with a			
	performance level of Silver or above or Section 304.			
	Group R-3 residential buildings, their accessory structures, and			
101.3	the site or lot upon which these buildings are located, shall			
Exception 1.2	comply with ICC 700 with a performance level of Silver or	☐ Yes	No	
·	above or Section 304.			
	Group R-2 and R-4 residential buildings four stories or less in			
	height above grade plane,			
101.3	their accessory structures, and the site or lot upon which these	☐ Yes	No	
Exception 1.3	buildings are located, shall comply with ICC 700 with a			
	performance level of Silver or above or Section 304.			

(Portions of table not shown remain unchanged.)

### Add new text as follows:

304.1 Low Rise Residential Construction. Where projects that include residential buildings not more than 3 stories in height above grade plane are intended to be regulated by this section in accordance with Table 302.1, such projects shall comply with the following:

- 1. Not less than 30 percent of roof run-off shall be collected and diverted to landscape areas utilizing gutters, downspouts, scuppers, grading, swales, micro-basins or rainwater collection and storage system.
- 2. Not less than 75 percent of existing on-site native plants shall be salvaged.
- 3. Improved landscaping shall be native or Xeriscape.
- 4. Automatic irrigation system controllers shall include weather- or soil moisture-based controllers that automatically adjust irrigation rates in response to changes in weather conditions.
- 5. Termite control consisting of non-toxic materials such as borate treatment, physical barriers and pest-resistant building materials shall be provided.
- A construction waste management plan in accordance with Section 503.1 shall be provided.
- 7. Wood used to construct the building or other elements on the building site shall not be tropical wood.
- 8. Dwellings shall comply with the International Energy Conservation Code.
- 9. Exterior lighting shall be provided with daylight sensors with a manual override switch to turn the exterior lighting off.
- 10. Building service water heater systems shall comply with Section 607.
- 11. Hot water lines, such as, but not limited to, trunk lines, branch lines, joints, elbows, and lines installed under floor slabs and within conditioned spaces, throughout the building shall have an insulation value of not less than R-3

**Exception:** Branch lines of a central manifold or parallel-connected distribution system are not required to be insulated.

- 12. Toilets shall have a flush rate of not more than 1.28 gallons.
- 13. Lavatory faucets shall have a flow rate of not more than 1.5 gpm.
- 14. Shower heads shall have a flow rate of not more than 2.0 gpm.
- 15. Air handling equipment or ductwork shall not be located inside a garage unless it is located in an isolated or air sealed mechanical room or space.
- 16. Duct openings shall be protected during construction in accordance with Section 803.1.1 or the ducts, coils and blower fan shall be cleaned before occupancy.
- 17. Emissions from composite wood products, adhesives and sealants, architectural paints and coatings, flooring and insulation shall be limited in accordance with Section 806.
- 18. Central vacuum systems shall be provided with outside exhaust.
- 19. Mechanical kitchen and bathroom exhaust fans shall vent to the outdoors and be installed in accordance with ASHRAE 62.2.
- 20. Combustion appliances shall be vented.
- 21. Space and water heating equipment shall be closed combustion or power-vented or located in a detached building or open-air facility.
- 22. The use of HCFC-free foam insulation shall not be prohibited.23. Buildings in radon zone 1 shall comply with the radon-resistant construction requirements of Appendix F of the International Residential Code.
- 24. Buildings in radon zone 2 shall be tested and where results are determined to exceed safe radon limits, the building shall comply with the radon-resistant construction requirements of Appendix F of the International Residential Code.

### Add new standard as follows:

### **ASHRAE**

62.2-2013 Ventilation and Acceptable Indoor Air Quality in Low-Rise Residential Buildings

**Reason:** There needs to be a "floor" for sustainable low-rise residential construction. Gone are the days where we can stand by or look the other way when it comes to irresponsible building practices. We know better.

ICC-700 is a residential standard, not a code. As of December 2013, the IgCC has been adopted in more than twice as many jurisdictions as ICC-700. Adding this set of provisions as a jurisdictional option will help ensure more communities can easily incorporate a residential component of the IgCC.

It is important to note this proposal does not eliminate ICC-700 (Silver performance level or above) as a compliance path for low-rise residential in the IgCC. But code officials should have a non-points based, non-partisan set of minimum requirements as a compliance option for sustainable low-rise residential construction within the IgCC.

### **Bibliography**

2013 California Green Building Standard <a href="https://law.resource.org/pub/us/code/bsc.ca.gov/gov.ca.bsc.2013.11.pdf">https://law.resource.org/pub/us/code/bsc.ca.gov/gov.ca.bsc.2013.11.pdf</a>
2012 City of Dallas Green Construction Code <a href="http://www.dallascityhall.com/building">http://www.dallascityhall.com/building</a> inspection/greenBuilding.html

Cost Impact: Will increase the cost of construction.

**Analysis:** This code change proposal addresses the scope and application of the International Green Construction Code. Therefore, the final action taken on this code change proposal will be limited to an advisory recommendation to the ICC Board of Directors who will determine the final disposition of this code change proposal in accordance with Section 1.3 of CP28, which stipulates that the ICC Board of Directors determines the scope of the I-Codes.

A review of the standard proposed for inclusion in the code, ASHRAE 62.2 with regard to the ICC criteria for referenced standards (Section 3.6 of CP#28) will be posted on the ICC website on or before April 1, 2014.

GG17-14: 101.3.2 (NEW)-COLLIGNON824

### GG18-14 101.5

Proponent: Carl Baldassarra, representing Rolf Jensen & Associates, Inc. (cbaldassarra@rjagroup.com)

### Revise as follows:

**101.5 Intent.** The purpose of this This code is intended to establish the minimum requirements to safeguard provide a reasonable level of safety for the environment, and protection of public health, and general welfare, through the establishment of requirements to reduce the negative impacts and increase the positive impacts of the built environment on the natural environment and building occupants. This code is not intended to abridge or supersede safety, health or environmental requirements under other applicable codes or ordinances.

**Reason:** This proposed revision is consistent with the changes made to many of the model codes in the Group B hearing process with approved Public Comments to ADM6-13. It is intended to better address the intent of the code by using the term "reasonable level of" safety, protection, etc., rather than the vague and apparently more absolute term "safeguard." The change at the beginning of the first sentence will make IgCC have terminology consistent with other I-Codes.

Cost Impact: Will not increase the cost of construction.

GG18-14: 101.5-BALDASSARRA483

### GG19-14 101.5

Proponent: Marcelo Hirschler, representing North American Flame Resistant Alliance (gbhint@aol.com)

### Revise as follows:

**101.5 Intent.** This code is intended to safeguard the environment, public health, safety and general welfare through the establishment of requirements to reduce the negative impacts and increase the positive impacts of the built environment on the natural environment and building occupants. This code is not intended to abridge or supersede safety, including fire safety, health or environmental requirements under other applicable codes or ordinances.

**Reason:** It is essential that fire safety be one of the considerations to be included when considering the implications of an overlay code. It has been demonstrated repeatedly that increased fire safety will normally result in lower environmental emissions. In particular a series of fire-life cycle analyses (Fire-LCA) of various products (especially TV sets, electrical cables and upholstered furniture) it has been demonstrated that more fire safe products give environmental advantages. This fact should be recognized in the IgCC both as a general concept and in the intent.

Further explanation has been provided in the reason for the code change proposal to section 101.2 (General).

Cost Impact: Will not increase the cost of construction.

GG19-14: 101.5-HIRSCHLER943

### GG20-14 101.5

**Proponent:** David Collins, representing AIA (dcollins@preview-group.com)

### Revise as follows:

**101.5 Intent.** This code is intended to safeguard the environment, public health, safety and general welfare through the establishment of requirements to reduce the negative impacts and increase the positive impacts of the built environment on the natural environment and building occupants. This code is not intended to abridge or supersede safety, health or environmental requirements under other applicable codes or ordinances.

**Reason:** The deleted language is redundant as it is identical to a statement in 101.2, General. Also, it is appropriate for an "Intent" section to state the intent of the code, but unnecessary to include a description of what the code is not intended for.

Cost Impact: Will not increase the cost of construction.

GG20-14: 101.5-COLLINS606

### GG21-14 101.5

**Proponent:** Gregory Johnson, representing Outdoor Power Equipment Institute (gjohnsonconsulting@gmail.com)

### Revise as follows:

**101.5 Intent.** This code is intended to safeguard the environment, public health, safety and general welfare through the establishment of requirements to reduce the negative impacts and increase the positive impacts of the built environment on the natural environment and building occupants. The purpose of this code is to establish the minimum requirements to protect the public welfare and future availability of resources by regulating the construction, operations, and maintenance of buildings and building sites. This code is not intended to abridge or supersede safety, health or environmental requirements under other applicable codes or ordinances.

**Reason:** The current intent section is cumbersome and needs clarity; the proposed section speaks directly to the intent and is informed by the classic definition of sustainable development, "Sustainable development is development that meets the needs of the present without compromising the ability of future generations to meet their own needs." It also states what should be automatic for every code – that it is a minimum standard.

The word "supersede" is stricken from the second sentence because as a layover code the IgCC does supersede some requirements of other codes such as the wall envelope provisions of the IECC in Section 605.

Cost Impact: Will not increase the cost of construction.

GG21-14: 101.5-JOHNSON315

# **GG22-14** 101.6 (New)

**Proponent:** Anthony Apfelbeck, City of Altamonte Springs, Florida, representing City of Altamonte Springs (ACApfelbeck@altamonte.org)

### Add new text as follows:

**101.6 Severability.** If any section, subsection, sentence, clause or phrase of this code is for any reason held to be unconstitutional, such decision shall not affect the validity of the remaining portions of this code.

Reason: This language is identical to the current language the IPC, IPSCD, IPMC, ISPSC, IFC, IFGC and IMC. Per the IPC Commentary "This is essential to safeguard the application of the code text to situations in which a provision of the code is declared illegal or unconstitutional. This section preserves the legislative action that put the legal provisions in place." Inserting this language into the IgCC to create consistency and protection for the IGCC is appropriate just as it is appropriate for the other ICC documents where this language is currently contained.

Cost Impact: Will not increase the cost of construction.

GG22-14: 101.6 (NEW) #2-APFELBECK259

#### **GG23-14**

#### 101.6 through 101.6.8 (New)

**Proponent:** Anthony Apfelbeck, City of Altamonte Springs, Florida, representing City of Altamonte Springs (ACApfelbeck@altamonte.org)

#### Add new text as follows:

- **101.6 Referenced codes.** The other codes listed in Sections 101.6.1 through 101.6.6 and referenced elsewhere in this code shall be considered part of the requirements of this code to the prescribed extent of each such reference.
- **101.6.1 Gas.** The provisions of the *International Fuel Gas Code* shall apply to the installation of gas piping from the point of delivery, gas appliances and related accessories as covered in this code. These requirements apply to gas piping systems extending from the point of delivery to the inlet connections of appliances and the installation and operation of residential and commercial gas appliances and related accessories.
- 101.6.2 Mechanical. The provisions of the *International Mechanical Code* shall apply to the installation, alterations, repairs and replacement of mechanical systems, including equipment, appliances, fixtures, fittings and/or appurtenances, including ventilating, heating, cooling, air-conditioning and refrigeration systems, incinerators and other energy-related systems.
- **101.6.3 Plumbing.** The provisions of the *International Plumbing Code* shall apply to the installation, *alteration*, repair and replacement of plumbing systems, including equipment, appliances, fixtures, fittings and appurtenances, and where connected to a water or sewage system and all aspects of a medical gas system. The provisions of the *International Private Sewage Disposal Code* shall apply to private sewage disposal systems.
- 101.6.4 Property maintenance. The provisions of the *International Property Maintenance Code* shall apply to existing structures and premises; equipment and facilities; light, ventilation, space heating, sanitation, life and fire safety hazards; responsibilities of owners, operators and occupants; and occupancy of existing premises and structure.
- 101.6.5 Fire prevention. The provisions of the of the International Fire Code shall apply to matters affecting or relating to structures, processes and premises from the hazard of fire and explosion arising from the storage, handling or use of structures, materials or devices; from conditions hazardous to life, property or public welfare in the occupancy of structures or premises; and from the construction, extension, repair, alteration or removal of fire suppression, automatic sprinkler systems and alarm systems or fire hazards in the structure or on the premises from occupancy or operation.
- **101.6.6 Energy.** The provisions of the International *Energy Conservation Code* shall apply to all matters governing the design and construction of buildings for energy efficiency.
- 101.6.7 Existing buildings. The provisions of the *International Existing Building Code* shall apply to all matters governing the repair, alteration, change of occupancy, addition to and relocation of existing buildings.
- <u>101.6.8 Wildland-urban interface.</u> The provisions of the International Wildland-Urban Interface Code shall apply to matters governing the design and construction of buildings within wildland-urban interface areas.

**Reason:** This proposal inserts the language from 101.4 and subsections in the IBC into a new 101.6 in the IgCC. This provides consistency in the layout of the administrative chapters across the ICC documents. Direct references in Section 101 are appropriate to guide the user as to application of the other ICC codes.

## GG24-14 102.1

**Proponent:** Craig Conner, representing self (craig.conner@mac.com)

#### Revise as follows:

**102.1 Code conflicts.** Where there is a conflict between a general requirement and a specific requirement of this code, the specific requirement shall be applicable. Where, in any specific case, different sections of the code specify different materials, methods of construction or other requirements, the most practical requirement to meet the intent of the code restrictive shall govern.

**Reason:** In the existing language "most practical" is not clear or enforceable. What does "practical" mean? If a requirement is not easy, can I just ignore it because it does not seem "practical" to me? What if I've never done it before? What if it will cause me to miss my schedule?

This matches the IBC, where "most restrictive" is same as IBC Section 102.1. Impractical items are to be dealt with on a case-by-case basis. IBC Section 104.10 states that "Wherever there are practical difficulties involved in carrying out the provisions of this code, the *building official* shall have the authority to grant modifications for individual cases ..."

Cost Impact: Will not increase the cost of construction.

GG24-14: 102.1-CONNER539

# GG25-14

Proponent: Marcelo Hirschler, representing North American Flame Resistant Alliance (gbhint@aol.com)

#### Revise as follows:

**102.1 Code conflicts.** Where there is a conflict between a general requirement and a specific requirement of this code, the specific requirement shall be applicable. Where, in any specific case, different sections of the code specify different materials, methods of construction or other requirements, the most practical requirement that does not abridge or supersede any safety, health or environmental requirements under the applicable International Codes listed in Section 102.4 to meet the intent of the code shall govern.

**Reason:** The proposed change to this section will clarify further that if there are code conflicts, all safety, health and environmental requirements of the applicable International Codes shall govern. The proposed change is intended to emphasize the intent that the IgCC is an overlay code and that all safety requirements from the other International Codes shall apply.

Cost Impact: Will not increase the cost of construction

GG25-14: 102.1-HIRSCHLER945

## GG26-14 102.4

**Proponent:** David Collins, representing AIA (dcollins@preview-group.com)

**102.4 Referenced codes and standards.** Where adopted by the jurisdiction, the The-following codes shall be considered part of the requirements of this code: the *International Building Code*, the *International Code Council Performance Code*® (ICCPC®), the *International Energy Conservation Code*® (IECC®), the *International Existing Building Code*® (IEBC®), the *International Fire Code*® (IFC®), the *International Fuel Gas Code*® (IFGC®), the *International Mechanical Code*® (IMC®), the *International Plumbing Code*® (IPC®), *International Property Maintenance Code*® (IPMC®), and the *International Residential Code*® (IRC®).

**Reason:** The provisions of the other International Codes can only be enforced if adopted by the appropriate jurisdiction. Without this qualifying statement the language of this section is misleading and could result in regulatory confusion.

Cost Impact: Will not increase the cost of construction.

GG26-14: 102.4-COLLINS607

# GG27-14

**Proponent:** Garrett Stone, Brickfield, Burchette, Ritts & Stone, representing Brickfield, Burchette, Ritts & Stone (gas@bbrslaw.com); Brian Dean (Brian.Dean@icfi.com); William Prindle (william.prindle@icfi.com); Maureen Guttman (mguttman@ase.org); Harry Misuriello (misuriello@verizon.net)

#### Revise as follows:

**102.4 Referenced codes and standards.** The following codes shall be considered part of the requirements of this code: the *International Building Code*® (IBC®), the *International Code* Council Performance Code® (ICCPC®), the *International Energy Conservation Code*® (IECC®), the *International Existing Building Code*® (IEBC®), the *International Fire Code*® (IFC®), the *International Fuel Gas Code*® (IFGC®), the *International Mechanical Code*® (IMC®), the *International Plumbing Code*® (IPC®), the *International Property Maintenance Code*® (IPMC®), and the *International Residential Code*® (IRC®). Buildings within the scope of this code, regardless of the method of compliance, shall be required to demonstrate compliance with the applicable codes listed in this section.

**Reason:** This proposal clarifies that the IgCC is a complement to, and not a replacement for, the foundational building codes developed by the International Code Council (the proposal also makes two small editorial revisions to clean up the section). Section 101.2 of the 2012 IgCC refers to the code as "an overlay document to be used in conjunction with the other codes and standards adopted by the jurisdiction." Consistent with this overlay concept, this simple clarification to Section 102.4 improves the code in two distinct ways:

- It sends a clear signal to design professionals that green buildings must not only have sustainable and energy efficient
  qualities, but must also meet fundamental building code requirements that have been developed over many years.
  This will help promote safer and more durable construction and will reinforce the role of the code official in enforcing
  all of the building codes.
- It recognizes that the IgCC is not designed to be a standalone code, and that it should not be used as a loophole to
  avoid compliance with the building codes. The new language clarifies that no matter how projects demonstrate
  compliance with the IgCC, they must also demonstrate compliance with the requirements of the underlying building
  codes.

For jurisdictions that have been properly applying the IgCC as a component of the complete International Codes family, this proposal will not change anything. As the IgCC is adopted on a more widespread basis, it is crucial that all the International Codes are properly integrated and applied along with the IgCC.

Cost Impact: Will not increase the cost of construction.

GG27-14: 102.4-STONE900

# **GG28-14** 102.4.1

**Proponent:** Anthony Apfelbeck, City of Altamonte Springs, Florida, representing City of Altamonte Springs (ACApfelbeck@altamonte.org)

#### Revise as follows:

102.4 Referenced codes and standards. The following codes shall be considered part of the requirements of this code: the *International Building Code*, the *International Code Council Performance Code*® (ICCPC®), the *International Energy Conservation Code*® (IECC®), the *International Existing Building Code*® (IEBC®), the *International Fire Code*® (IFC®), the *International Fuel Gas Code*® (IFGC®), the *International Mechanical Code*® (IMC®), the *International Plumbing Code*® (IPC®), *International Property Maintenance Code*® (IPMC®), and the *International Residential Code*® (IRC®). The codes and standards referenced in this code shall be those that are listed in Chapter 12, and such codes and standards shall be considered part of the requirements of this code to the prescribed extent of each such reference and as further regulated in Sections 102.4.1 and 102.4.2.

#### Add new text as follows:

**102.4.1 Conflicts.** Where conflicts occur between provisions of this code and referenced codes and standards, the provisions of this code shall apply.

#### Revise as follows:

**102.4.1** <u>102.4.2</u> <u>Conflicting provisions Provisions in referenced codes and standards.</u> Where the extent of the reference to a referenced code or standard includes subject matter that is within the scope of this code or the International Codes listed in Section 102.4, the provisions of this code or the International Codes listed in Section 102.4, as applicable, shall take precedence over the provisions in the referenced code or standard.

Reason: This section has been revised to be consistent with the following codes: IPMC Section 102.7, IPSDC Section 102.10, IMC Section 102.8, IFGC Section 102.8, IEBC Section 102.4, IPC Section 102.8, IRC R102.4, IWUIC Section 102.4.

Cost Impact: Will not increase the cost of construction

GG28-14: 102.4-APFELBECK253

# **GG29-14** 102.4.1

**Proponent:** Marcelo Hirschler, representing North American Flame Resistant Alliance (gbhint@aol.com)

#### Revise as follows:

**102.4.1 Conflicting provisions.** Where the extent of the reference to a referenced code or standard, other than the International Codes listed in Section 102.4, includes subject matter that is within the scope of this code or the International Codes listed in Section 102.4, the provisions of this code or the International Codes listed in Section 102.4, as applicable, shall take precedence over the provisions in the referenced code or standard.

**Reason:** This section is potentially confusing because a reader may get the impression from reading it that the IgCC requirements can supersede requirements of any other ICC code. The proposed changes clarify the language and the fact that the IgCC is an overlay code so that other International Codes (but not any other references codes or standards) shall take precedence.

Cost Impact: Will not increase the cost of construction.

GG29-14: 102.4.1-HIRSCHLER947

# GG30-14

NUMBER NOT USED

## GG31-14 102.7

Proponent: David Collins, representing AIA (dcollins@preview-group.com)

#### **Delete without substitution:**

**102.7 Mixed occupancy buildings.** In mixed occupancy buildings, each portion of a building shall comply with the specific requirements of this code applicable to each specific occupancy.

**Reason:** The intent of this section is unclear and the wording is misleading. There are no Use Group specific requirements in the IgCC. Where use groups are called out, there can be no doubt what the intent is that requirement applies to that use and all other uses.

Cost Impact: Will not increase the cost of construction

GG31-14: 102.7-COLLINS608

### **GG32-14**

105.3, 106.1, 405.1.1, 602.1.3, 807.5, 807.6, 1007.3.3.1, 1007.3.3.2, 1007.3.3.3, 1101.2, A102.2, D102.2, D105.1

**Proponent:** Maureen Traxler, representing Washington Association of Building Officials Technical Code Development Committee (maureen.traxler@seattle.gov)

#### Revise as follows:

**105.3 Modifications.** Wherever there are practical difficulties involved in carrying out the provisions of this code, the *code official* shall have the authority to grant modifications for individual cases, upon application of the owner or <u>the</u> owner's <u>representative authorized agent</u>, provided the *code official* shall first find that special individual reason makes the strict letter of this code impractical and that the modification is in compliance with the intent and purpose of this code and that such modification does not lessen the minimum requirements of this code. The details of granting modifications shall be recorded and entered in the files of the department.

**106.1 Required.** Any owner or <u>owner's</u> authorized agent who intends to construct, enlarge, alter, repair, move, demolish, or change the occupancy of a building or structure, or to erect, install, enlarge, alter, repair, remove, convert or replace any energy, electrical, gas, mechanical or plumbing system, the installation of which is regulated by this code, or to cause any such work to be done, shall first make application to the *code official* and obtain the required permit under the applicable code or regulation relevant to the intended work. Separate permits shall not be issued under this code. Exemptions from permit requirements shall not be deemed to grant authorization for any work to be done in any manner in violation of the provisions of this code or any other applicable laws, codes or ordinances of this jurisdiction.

**405.1.1 Soil and water quality protection plan.** A soil and water quality protection plan shall be submitted by the owner <u>the owner's authorized agent</u> and *approved* prior to construction. The protection plan shall address the following:

- 1. A soils map, site plan, or grading plan that indicates designated soil management areas for all site soils, including, but not limited to:
  - 1.1. Soils that will be retained in place and designated as vegetation and soil protection areas (VSPAs).
  - 1.2. Topsoils that will be stockpiled for future reuse and the locations for the stockpiles.
  - 1.3. Soils that will be disturbed during construction and plans to restore disturbed soils and underlying subsoils to soil reference conditions.
  - 1.4. Soils that will be restored and re-vegetated.
  - 1.5. Soils disturbed by previous development that will be restored in place and re-vegetated.
  - 1.6. Locations for all laydown and storage areas, parking areas, haul roads and construction vehicle access, temporary utilities and construction trailer locations.
  - 1.7. Treatment details for each zone of soil that will be restored, including the type, source and expected volume of materials, including compost amendments, mulch and topsoil.
  - 1.8. A narrative of the measures to be taken to ensure that areas not to be disturbed and areas of restored soils are protected from compaction by vehicle traffic or storage, erosion, and contamination until project completion.
- A written erosion, sedimentation and pollutant control program for construction activities
  associated with the project. The program shall describe the best management practices (BMPs)
  to be employed including how the BMPs accomplish the following objectives:
  - 2.1. Prevent loss of soil during construction due to stormwater runoff or wind erosion, including the protection of topsoil by stockpiling for reuse.
  - 2.2. Prevent sedimentation of stormwater conveyances or *receiving waters* or other public infrastructure.

- 2.3. Prevent polluting the air with dust and particulate matter.
- 2.4. Prevent runoff and infiltration of other pollutants from construction site, including, but not limited to thermal pollution, concrete wash, fuels, solvents, and hazardous chemical runoff, pH and pavement sealants. Ensure proper disposal of pollutants.
- 2.5. Protect from construction activities the designated vegetation and soil protection areas, flood hazard areas and other areas of vegetation that will remain on site.
- 3. A written periodic maintenance protocol for landscaping and stormwater management systems, including, but not limited to:
  - 3.1. A schedule for periodic watering of new planting that reflects different water needs during the establishment phase of new plantings as well as after establishment. Where development of the building site changed the amount of water reaching the preserved natural resource areas, include appropriate measures for maintaining the natural areas.
  - 3.2. A schedule for the use of fertilizers appropriate to the plants species, local climate and the preestablishment and post-establishment needs of the installed landscaping. Nonorganic fertilizers shall be discontinued following plant establishment.
  - 3.3. A requirement for a visual inspection of the site after major precipitation events to evaluate systems performance and site impacts.
  - 3.4. A schedule of maintenance activities of the stormwater management system including, but not limited to, cleaning of gutters, downspouts, inlets and outlets, removal of sediments from pretreatment sedimentation pits and wet detention ponds, vacuum sweeping followed by high- pressure hosing at porous pavement and removal of litter and debris.
  - 3.5. A schedule of maintenance activities for landscaped areas including, but not limited to, the removal of dead or unhealthy vegetation; reseeding of turf areas; mowing of grass to a height which optimizes lawn health and retention of precipitation.
- **602.1.3** Registered design professional in responsible charge of building energy simulation. For purposes of this section, and where it is required that documents be prepared by a *registered design professional*, the *code official* is authorized to require the owner <u>or the owner's authorized agent</u> to engage and designate on the building permit application a *registered design professional* who shall act as the registered design professional in responsible charge of building energy simulation. Modelers engaged by the registered design professional in responsible charge of building energy simulation shall be certified by an *approved* accrediting entity. Where the circumstances require, the owner <u>or the owner's authorized agent</u> shall designate a substitute registered design professional in responsible charge of building energy simulation who shall perform the duties required of the original registered design professional in responsible charge of building energy simulation. The *code official* shall be notified in writing by the owner <u>or the owner's authorized agent</u> whenever the registered design professional in responsible charge of building energy simulation is changed or is unable to continue to perform the duties.
- **807.5 Special inspections for sound levels.** An approved agency, funded by the <u>building</u> owner or <u>the owner's authorized agent</u> shall furnish report(s) of test findings indicating that the sound level results are in compliance with this section, applicable laws and ordinances, and the construction documents. Discrepancies shall be brought to the attention of the design professional and *code official* prior to the completion of that work. A final testing report documenting required testing and corrections of any discrepancies noted in prior tests shall be submitted at a point in time agreed upon by the <u>building</u> owner, or <u>building</u> owner's <u>authorized</u> agent, design professional, and the *code official* for purposes of demonstrating compliance.
- **807.6 Special inspections for sound transmission.** An approved agency, employed by the building owner or the owner's authorized agent, shall furnish report(s) of test findings indicating that the results are in compliance with this section and the construction documents. Discrepancies shall be brought to the attention of the design professional and *code official* prior to the completion of that work. A final testing report documenting required testing and corrections of any discrepancies noted in prior tests shall be submitted at a point in time agreed upon by the building owner, or building owner's authorized agent, design professional, and the *code official* for purposes of demonstrating compliance.

**Exception:** Test reports are not required for *approved* assemblies with an established sound transmission class (STC) rating.

**1007.3.3.1 Annual net energy use.** The zEPI associated with the operation of the building and the buildings on the site, as determined in accordance with Section 602.1, shall be reported by the building owner or the owner's <u>registered authorized</u> agent to the [INSERT NAME OF APPROPRIATE STATE OR LOCAL GOVERNMENT AGENCY RESPONSIBLE FOR COLLECTING REPORTED INFORMATION].

Where there are multiple buildings on a building site, each building shall have its zEPI reported separately. Where there is energy uses associated with the building site other than the buildings on the site, the zEPI for the building site shall be reported separately.

Energy use for the previous year shall cover the complete calendar year and be reported on, or before, March 1<sup>st</sup> of the following year.

**1007.3.3.2 Peak monthly energy demand reporting.** The peak demand of all energy forms serving each building and the building site shall be reported by the building owner or the owner's registered authorized agent to the [INSERT NAME OF APPROPRIATE STATE OR LOCAL GOVERNMENT AGENCY RESPONSIBLE FOR COLLECTING REPORTED INFORMATION].

Where there are multiple buildings on a building site, each building shall have its energy demand reported separately. Where there are energy uses associated with the building site other than the buildings on the site, the energy demand for the building site shall be reported separately.

Monthly energy demand data for the previous year shall cover the complete calendar year and be reported on, or before, March 1<sup>st</sup> of the following year.

**1007.3.3.3 Annual CO₂e emissions reporting.** The annual emissions associated with the operation of the building and its systems, as determined in accordance with Section 602.2, shall be reported by the building owner or the owner's <u>registered authorized</u> agent to the [INSERT NAME OF APPROPRIATE STATE OR LOCAL GOVERNMENT AGENCY RESPONSIBLE FOR COLLECTING REPORTED INFORMATION].

Where there are multiple buildings on a building site, each building shall have its annual emissions reported separately. Where there are energy uses associated with the building site other than the buildings on the site, the annual CO2e emissions for the building site shall be reported separately.

Emissions reported for the previous year shall cover the complete calendar year and be reported on, or before, March 1<sup>st</sup> of the following year.

- **1101.2 Operation and maintenance.** Building sites shall be operated and maintained in conformance to the code edition under which the site improvements were installed. The owner or the owner's <u>designated authorized</u> agent shall be responsible for the operation and maintenance of building sites. To determine compliance with this section, the *code official* shall have the authority to require a building site to be reinspected. The requirements of this chapter shall not provide the basis for removal or abrogation of protections or systems from existing building sites.
- **A102.2 Required number of and selection of project electives.** The jurisdiction shall indicate the number of project electives required in the blank provided in the row that references Section A102.2 in Tables A104, A105, A106, A107 and A108. Each project constructed in the jurisdiction shall be required to comply with this number of project electives. A total of not less than this number of project electives shall be selected by the owner <u>or owner's authorized agent from each table</u>. Selected project electives shall be applied as mandatory requirements for the project. Selected project electives shall be communicated to the *code official* by means of checking the appropriate boxes in the tables and providing a copy of the tables, or by inclusion of a list of selected project electives, with the construction documents.
- **D102.2 Owner responsibility.** Except as otherwise specified in this code, the *owner* or the *owner*'s designated authorized agent shall be responsible for the maintenance of buildings, structures and building site. No *owner*, <u>owner's authorized agent</u>, *operator*, or occupant shall cause any service, facility, equipment or utility that is required under this code to be removed or shut off from or discontinued.

**D105.1 Unlawful acts.** It shall be unlawful for an owner or an owner's designated authorized agent to be in conflict with, or violation of, any of the provisions of this code.

**Reason:** The purpose for the proposal is to coordinate the IGCC with ADM22-13 which standardized the references to "agent" throughout the other International codes. The term used is as "authorized agent." ADM 22 also added agents in some sections where it was warranted. ADM22-13 consisted of 5 parts; all were approved as submitted in Group B. This proposal makes similar changes in the IGCC.

Changes are not proposed for all instances where "applicant" and "owner" appear. In general, we propose changes where similar changes were made in ADM22-13, and where the term "agent" is already used.

We tried to minimize the number of technical changes in this proposal. The main purpose of the proposal is to standardize the terms used to refer to agents—not to give more authority to agents.

For example, we are not proposing to add agents to provisions requiring that owners be provided with documentation of building operations or building performance—that information is appropriately provided to the owner of the building. We also do not propose adding agents to sections that specify to whom legal notices are delivered.

Cost Impact: Will not increase the cost of construction.

GG32-14: 105.3-TRAXLER465

## GG33-14 105.4

**Proponent:** Larry Wainright, representing Structural Building Components Association (lwainright@qualtim.com)

#### Revise as follows:

**105.4** Innovative approaches and alternative materials, design, and methods of construction and **equipment.** The provisions of this code are not intended to prevent the installation of any material or to prohibit any design, innovative approach, or method of construction not specifically prescribed by this code, provided that any such alternative has been *approved*. An alternative material, design, innovative approach or method of construction shall be reviewed and *approved* where the *code official* finds that the proposed design is satisfactory and complies with the intent of the provisions of this code, and that the material, design, method or work offered is, for the purpose intended, at least the equivalent of that prescribed in this code The details of granting the use of alternative materials, designs, innovative approach and methods of construction shall be recorded and entered in the files of the department. Where the alternative material, design or method of construction is not approved, the building *official* shall respond in writing, stating the reasons the alternative was not approved.

**Reason:** This proposal contains the same language approved in ADM23-13. The intent of this proposal is to bring the same language into the corresponding section in the IgCC. The language added is similar to that included at IBC Section 105.3.1 when a permit application is rejected. This proposed change assumes that the non-approval of an alternative method is not the same as the non-approval of a permit, i.e., the permit application may have been approved but an alternative method might not be approved until a later date. However, the reasons for responding to the applicant in writing are the same, as noted in the Commentary to section 105.3.1: 'In order to ensure effective communication and due process of law, the reasons for denial of an application for a permit are required to be in writing.'

Cost Impact: Will not increase the cost of construction

GG33-14: 105.4-WAINRIGHT727

## GG34-14 105.6.1

**Proponent:** David Collins, representing AIA (dcollins@preview-group.com)

#### Revise as follows:

**105.6.1 Specific approval.** The *code official* or authority having jurisdiction shall be permitted to approve programs or compliance tools for a specified application, limited scope or specific locale <u>where the applicant demonstrates</u> that the alternative means of compliance meets the intent and is the equivalent in <u>sustainability of the prescriptive requirement</u>. For example, a specific approval shall be permitted to apply to a specific section or chapter of this code.

Reason: The standard for approval of an alternative means of design in any other code should be the same as this code.

Cost Impact: Will not increase the cost of construction.

GG34-14: 105.6.1-COLLINS609

### **GG35-14**

106.1, 106.2 (New)

Proponent: Anthony Apfelbeck, representing City of Altamonte Springs (ACApfelbeck@altamonte.org)

#### Revise as follows:

**106.1 Required.** Any owner or authorized agent who intends to construct, enlarge, alter, repair, move, demolish, or change the occupancy of a building or structure, or to erect, install, enlarge, alter, repair, remove, convert or replace any energy, electrical, gas, mechanical or plumbing system, the installation of which is regulated by this code, or to cause any such work to be performed, shall first make application to the *code official* and obtain the required permit under the applicable code or regulation relevant to the intended work. Separate permits shall not be issued under this code.

**106.2 Work exempt from permit.** Exemptions from permit requirements shall not be deemed to grant authorization for any work to be done in any manner in violation of the provisions of this code or any other applicable laws, codes or ordinances of this jurisdiction.

**Reason:** This proposal reformats the last line of section 106.1 and moves it to a new 106.2. This is consistent with the format of the IBC section 105 and provides for better clarity/readability in the IgCC.

Cost Impact: Will not increase the cost of construction

GG35-14: 106.1 -APFELBECK234

## GG36-14 107.1

**Proponent:** Gregory Johnson, representing self (gjohnsonconsulting@gmail.com)

#### **Delete without substitution:**

**107.1 Fees.** Fees for permits shall be paid as required, in accordance with the schedule as established by the applicable governing authority for the intended work prescribed in an application.

**Reason:** Both Section 101.2, General, and Section 106, Permits, explicitly state that permits are not to be issued under the IGCC. This means that Section 107 is unneeded unless local government intends to charge fees for not issuing permits.

Cost Impact: Will not increase the cost of construction

GG36-14: 107.1-JOHNSON1041

## GG37-14 108.1

**Proponent:** David Collins, representing AIA (dcollins@preview-group.com)

#### Revise as follows:

**108.1 General.** Appeals of orders, decisions or determinations made by the *code official* relative to the application and interpretation of this code shall be made to the <u>a</u> Board of Appeals <del>created under the applicable International Code</del>® as determined by the jurisdiction.

**Reason:** The authors of this code cannot second guess the method of enforcement and appeal as established by the local jurisdiction.

Cost Impact: Will not increase the cost of construction

GG37-14: 108.1-COLLINS610

**GG38-14** 

108 (New), 108.1 (New)

Proponent: Anthony Apfelbeck, representing City of Altamonte Springs (ACApfelbeck@altamonte.org)

Add new text as follows:

# SECTION 108 INSPECTIONS

108.1 General. Construction or work for which a permit is required shall be subject to inspection by the code official and such construction or work shall remain accessible and exposed for inspection purposes until approved. Approval as a result of an inspection shall not be construed to be an approval of a violation of the provisions of this code or of other ordinances of the jurisdiction. Inspections presuming to give authority to violate or cancel the provisions of this code or of other ordinances of the jurisdiction shall not be valid. It shall be the duty of the owner or the owner's authorized agent to cause the work to remain accessible and exposed for inspection purposes. Neither the code official nor the jurisdiction shall be liable for the expense entailed in the removal or replacement of any material required to allow inspection.

Reason: The IgCC currently has a Section 106 PERMITS but does not contain an "INSPECTIONS" section. The section 106 PERMITS language in the IgCC is based on Section 105 of the IBC. Therefore, the proposed text for a new section 108 INSPECTIONS is based on the general SECTION 110 language from the IBC. Just as basic "PERMITS" language is necessary in the IgCC, a basic set of "INSPECTION" language is also necessary in the IgCC to ensure that inspections are carried out to ensure compliance with the IgCC.

Cost Impact: Will not increase the cost of construction.

GG38-14: 110 (NEW)-APFELBECK233

# GG39-14 202 (New)

Proponent: Hope Medina, representing Colorado Chapter of ICC (hmedina@coloradocode.net)

Add new definition as follows:

# **SECTION 202 DEFINITIONS**

Acidification potential. The dissolved acid from fossil fuel combustion used in electricity production, heating and transportation and deposited by rain into ecosystems.

<u>Eutrophication potential</u>. The process by which a body of water acquires a high concentration of nutrients, especially phosphates and nitrates.

Ozone depletion potential. Destruction of the ozone gas in the upper atmospheric layer, caused by substances formed from breakdown of ozone depleting substances.

**Smog potential.** Emissions from industry and fossil-fueled transportation trapped at ground level reacting with sunlight producing photochemical smog.

**Reason:** The code asks for a reduction in global warming potential and lists these words without a definition of what they mean. The average end user is not going to know how to define these terms, and there is a difficulty in finding these definitions on the internet.

Cost Impact: Will not increase the cost of construction.

GG39-14: 202-ACIDIFICATION POTENTIAL (NEW)-MEDINA1027

# GG40-14

Proponent: Hope Medina, representing Colorado Chapter of ICC (hmedina@coloradocode.net)

Revise as follows:

# **SECTION 202 DEFINITIONS**

ALTERATION. Any construction or renovation to an existing structure other than repair or addition. Any construction, retrofit or renovation to an existing structure other than repair or addition that requires a permit. Also, a change in a building, electrical, gas, mechanical or plumbing system that involves an extension, addition or change to the arrangement, type or purpose of the original installation that requires a permit.

**Reason:** The codes should have consistency with their definition for words throughout all of the I- code family. This is the approved definition that will be in the 2015 IECC, and for the IgCC to be consistent with the other I-codes this definition would need to be in place of what is currently in place for alteration. This concept is an especially important with how often the codes reference each other. The end user should be able to pick up any I code book, and not have any confusion on what the correct definition is.

Cost Impact: Will not increase the cost of construction.

GG40-14: 202-ALTERATION-MEDINA1025

## GG 41-14 202

**Proponent:** Maureen Traxler, representing WABO Technical Code Development Committee (maureen.traxler@seattle.gov)

Revise as follows:

#### SECTION 202 DEFINITIONS

APPROVED. Acceptable to the code official or authority having jurisdiction.

**PERMIT.** An official document or certificate issued by the <u>code official that</u> <del>jurisdiction which</del> authorizes performance of a specified activity.

**Reason:** This proposal correlates the IGCC with ADMSS-13. The same change proposed here was approved in ADMSS-13 for 7 of the International codes-Building, Fire, Mechanical, Plumbing, Fuel Gas, Property Maintenance, and Wildland Urban Interface codes.

The IGCC and all the International codes give the building official or code official sole authority to enforce the codes. Even though the IGCC in some instances designates an "authority having jurisdiction" the code official retains responsibility for approving permits and inspecting for compliance with the IGCC.

IGCC Section 103.1states "The code official ... is hereby authorized and directed to enforce the provisions of this code."

Section 103.2 states "The code official shall enforce compliance with the provisions of this code as part of the enforcement of other applicable codes ..."

In Section 103.4, the code official is authorized to inspect for code compliance, accept reports of inspections by others, and to engage expert opinion.

There are some cases in the IGCC where it is appropriate to recognize another authority. In those cases, the code section specifically designates an authority having jurisdiction. The definition of "potable water" is an example-it references the "public health authority having jurisdiction" as the appropriate authority to determine water quality standards. Section

703.4 requires condensate to be discharged to the sanitary sewer unless prohibited by the authority having jurisdiction. Those are both areas that code officials typically don't regulate or have authority over.

Cost Impact: Will not increase the cost of construction.

GG 41-14: 202-APPROVED-TRAXLER470

### **GG42-14**

202

**Proponent:** Lisa Reiheld, representing CSA Group (lisa.reiheld@csagroup.org)

Revise as follows:

#### SECTION 202 DEFINITIONS

**APPROVED AGENCY.** An established and recognized <u>third-party testing</u> agency regularly engaged in conducting tests or furnishing inspection services or commissioning services, where such agency has been approved.

**LABELED**. Equipment, materials or products to which has been affixed a label, seal, symbol or other identifying mark of a nationally recognized testing laboratory, inspection agency or other organization approved agency concerned with product evaluation that maintains periodic inspection of the production of the above-labeled items and whose labeling indicates either that the equipment, material or product meets identified standards or has been tested and found suitable for a specified purpose.

**LISTED.** Equipment, materials, products or services included in a list published by an <del>organization acceptable to the code official approved agency</del> and concerned with evaluation of products or services that maintains periodic inspection of production of listed equipment or materials or periodic evaluation of services and whose listing states either that the equipment, material, product or service meets identified standards or has been tested and found suitable for a specified purpose.

#### Reason:

APPROVED AGENCY: Addition of "third-party testing" clarifies the type of organization that is being referred to.

LABELED: By replacing current content with "approved agency" the definition is simplified by using a previously defined term that is equivalent to terminology being removed.

LISTED: By replacing current content with "approved agency" the definition is simplified by using a previously defined term that is equivalent to terminology being removed.

Cost Impact: Will not increase the cost of construction

GG42-14: 202-APPROVED AGENCY-REIHELD1190

# GG 43-14

Proponent: John Williams, CBO, Chair, representing ICC Adhoc Health Care Committee (AHC@iccsafe.org)

#### SECTION 202 DEFINITIONS

#### Add new definition as follows:

ASBESTOS-CONTAINING MATERIALS. Building materials containing one or more of the following mineral fibers in any detectable amounts greater than one percent that have been intentionally added or are present as a contaminant: chrysotile, amosite, crocidolite, tremolite, actinolite, anthophyllite and any fibrous amphibole.

Reason: The defined term should be revised to match the term used in the text. IgCC Section 805.1uses the term 'Asbestos-containing materials'. The term 'asbestos-containing products' is not used in the text in the IgCC. Since a product could be made up of multiple materials, using 'materials' is more appropriate. The current text would prohibit materials with even a microscopic amount of asbestos. The change to the definition would match the EPA standards.

# SECTION 805 PROHIBITED MATERIALS

805.1 Scope. The use of the following materials shall be prohibited:

- 1. Asbestos-containing materials.
- 2. Urea-formaldehyde foam insulation.

The intent of adding a 1% minimum is to coordination with Occupational Safety and Health Administration Standard Code of Federal Regulation (CFR) 29.1910, EPA Standard CFR 40 and ASTM E2356 -10 Standard Practice for Comprehensive Building Asbestos Surveys, Asbestos, Comprehensive building asbestos survey. OSHA Standard 1910, Occupational Safety and Health Standards, Subpart Z, Toxic and Hazardous Substances, Section (b) Definitions, defines Asbestos Containing Materials (ACM) as Hany material containing more than 1% asbestos." EPA Standard Title 40,Protection of Environment, Part 61, National Emission Standards for Hazardous Air Pollutants, Subpart M, National Emission Standard for Asbestos Section §61.141, Definitions defines nonfriable asbestos-containing materials as "any material containing more than 1 percent asbestos as determined using the method specified in appendix E. Subpart E. 40 CFR part 763, section 1, Polarized Light Microscopy, that, when dry, cannot be crumbled, pulverized, or reduced to powder by hand pressure. ASTM E2356 definitions for asbestos and asbestos-containing materials also specify 1%. The current IgCC definition is in direct conflict with these governing documents and would pick up even microscopic amounts of natural occurring asbestos. The change to asbestos-containing material and addition of greater than 1% will properly align the IgCC definition with the OSHA, EPA and ASTM standards.

This proposal is cosponsored by the ICC Ad Hoc Committee for Healthcare (AHC) and the ICC Sustainability Energy and High Performance Code Action Committee (SEHPCAC).

The AHC was established by the ICC Board of Directors to evaluate and assess contemporary code issues relating to hospitals and ambulatory healthcare facilities. The AHC is composed of building code officials, fire code officials, hospital facility engineers, and state healthcare enforcement representatives. The goals of the committee are to ensure that the ICC family of codes appropriately addresses the fire and life safety concerns of a highly specialized and rapidly evolving healthcare delivery system. This process is part of a joint effort between ICC and the American Society for Healthcare Engineering (ASHE), a subsidiary of the American Hospital Association, to eliminate duplication and conflicts in healthcare regulation. Since its inception in April, 2011, the AHC has held 11open meetings and over 162 workgroup calls which included members of the AHC as well as any interested party to discuss and debate the proposed changes. All meeting materials and reports are posted on the AHC website at:http://www.iccsafe.orgks/AHC/PagesIdefault,aspx.

The SEHPCAC was established by the ICC Board of Directors to pursue opportunities to improve and enhance International Codes with regard to sustainability, energy and high performance as it relates to the built environment included, but not limited to, how these criteria relate to the International Green Construction Code (IgCC) and the International Energy Conservation Code (IECC). This includes both the technical aspects of the codes as well as the code content in terms of scope and application of referenced standards. In 2012 and 2013, the SEHPCAC has held six two-day open meetings and 50 workgroup calls, which included members of the SEHPCAC as well as any interested parties, to discuss and debate proposed changes and public comments. Related documentation and reports are posted on the SEHPCAC website at: http://www.iccsafe.org/cs/SEHPCAC/PagesIdefault.aspx.

Cost Impact: Will not increase the cost of construction

GG 43-14 :202-ASBESTOS-CONTAINING PRODUCTS-PAARLBERG424

## **GG 44-14**

1003.2.2, 202

THIS CODE CHANGE PROPOSAL IS ON THE AGENDA OF THE IgCC ENERGY/WATER CODE DEVELOPMENT COMMITTEE. SEE THE HEARING ORDER FOR THE IgCC ENERGY/WATER CODE DEVELOMPENT COMMITTEE.

**Proponent:** Glenn Heinmiller, representing International Association of Lighting Designers (glenn@lampartners.com)

#### Delete and substitute as follows:

# **SECTION 202 DEFINITIONS**

**TIME SWITCH CONTROL.** A device or system that automatically controls lighting or other loads, including switching ON or OFF, based on time schedules.

**TIME SWITCH CONTROL.** An automatic control device or system that controls lighting or other loads, including switching off, based on time schedules.

#### Revise as follows:

**1003.2.2 Heating, ventilating and air-conditioning.** Heating, ventilating and air-conditioning systems and equipment shall be in accordance with the following:

Heating, ventilating and air-conditioning systems and equipment shall be in accordance with the following:

1. Time clock and automatic time switch controls that can turn systems off and on according to building occupancy requirements shall be provided and connected to the following HVAC equipment: chillers and other space-cooling equipment, chilled water pumps, boilers and other space-heating devices, hot water pumps, heat exchanger circulation pumps, supply fans, return fans, and exhaust fans. Where occupant override is provided, it shall be designed with a timer to automatically revert to time clock and automatic time switch controls in not longer than 12 hours.

**Exception:** A time clock or automatic Time switch controls shall not be required for spaces where any of the following conditions exist:

- 1. A time clock is not required by Section C403.2.4.3 of the *International Energy Conservation Code*.
- 2. There is 24-hour occupancy materials with special atmospheric requirements dependent on 24-hour space conditioning.
- 3. A majority of the areas of the building served by the system are under setback thermostat control.

(No changes to remaining Items 2-8)

**Reason:** For conformance with the definitions approved in CE287 AMPC1/2 so that definitions for these lighting control devices will be identical in IGCC 2015 and IECC 2015.

Cost Impact: Will not increase the cost of construction.

GG 44-14 : 202-AUTOMATIC TIME SWITCH CONTROL-HEINMILLER597

### **GG45-14**

202

THIS CODE CHANGE PROPOSAL IS ON THE AGENDA OF THE IgCC ENERGY/WATER CODE DEVELOPMENT COMMITTEE. SEE THE HEARING ORDER FOR THE IgCC ENERGY/WATER CODE DEVELOMPENT COMMITTEE.

**Proponent:** John Woestman, Kellen Company, representing Kellen Company, representing Extruded Polystyrene Foam Association (XPSA) (jwoestman@kellencompany.com)

Revise as follows:

# **SECTION 202 DEFINITIONS**

**BUILDING THERMAL ENVELOPE.** The basement walls, exterior walls, floor, roof, and any other building elements that enclose conditioned space <u>including</u>, but <u>not limited to</u>, above <u>grade and below grade walls</u>, ceiling, roof, and floor. This boundary also includes the boundary between conditioned space and any exempt or unconditioned space.

**Reason:** Rearranging / revising to add emphasis that it is the building elements enclosing conditioned space which are the building thermal elements; and then including the common list of building elements.

Cost Impact: Will not increase the cost of construction

GG 45-14 : 202-BUILDING THERMAL ENVELOPE-WOESTMAN899

### **GG46-14**

202 (New)

THIS CODE CHANGE PROPOSAL IS ON THE AGENDA OF THE IgCC ENERGY/WATER CODE DEVELOPMENT COMMITTEE. SEE THE HEARING ORDER FOR THE IgCC ENERGY/WATER CODE DEVELOMPENT COMMITTEE.

**Proponent:** Brenda Thompson, Chair, representing Sustainability, Energy, High Performance Code Action Committee (SEHPCAC@iccsafe.org)

Add new definition as follows:

# SECTION 202 DEFINITIONS

<u>CLIMATE ZONE.</u> A geographical region based on climate criteria as specified in the *International Energy* <u>Conservation Code</u>,

Reason: This proposal was submitted by the ICC Sustainability Energy and High Performance Code Action Committee (SEHPCAC). The SEHPCAC was established by the ICC Board of Directors to pursue opportunities to improve and enhance International Codes with regard to sustainability, energy and high performance as it relates to the built environment included, but not limited to, how these criteria relate to the International Green Construction Code {IgCC) and the International Energy Conservation Code {IECC). This includes both the technical aspects of the codes as well as the code content in terms of scope and application of referenced standards. In 2012 and 2013, the SEHPCAC has held six two-day open meetings and 50 workgroup calls, which included members of the SEHPCAC as well as any interested parties, to discuss and debate proposed changes and public comments. Related documentation and reports are posted on the SEHPCAC website at: http://www.iccsafe.org/cs/SEHPCAC/PagesJdefault.aspx.

The term 'climate zone' has been used in the codes without a definition. The 'definition' was provided by the climate zone maps and listings in the IECC. To formalize the relationship the SEHPCAC has successfully gotten climate zone defined in the IBC during the Group A hearings, and via CE50 got the term defined in the IECC and the IRC. This proposal a definition for the IgCC consistent with the other approved definitions.

This is the original CE50 proposal. It was approved as modified with the language shown in this proposal above.

#### CE50 -13

C202 (NEW), R202 (NEW) (IRC NII01.9 (NEW)), IRC 202 (NEW)

Proponent: Brenda A. Thompson, Clark County Development Services, Clark County, Nevada, representing Sustainable/Energy/High Performance Code Action Committee (bat@clarkcounty.gov) PART I - IECC - COMMERICAL PROVISIONS

Add new definition as follows:

#### **SECTION C202 - GENERAL DEFINITIONS**

CLIMATE ZONE. A geographical region that has been assigned climatic criteria as specified in this code. PART II - IECC - RESIDENTIAL PROVISIONS

Add new definition as follows:

**SECTION R202 (NII01.9) GENERAL DEFINITIONS** 

CLIMATE ZONE. A geographical region that has been assigned climatic criteria as specified in this code

PART III - IRC

Add new definition as follows:

**SECTION 202 - GENERAL DEFINITIONS** 

CLIMATE ZONE. A geographical region that has been assigned climatic criteria as specified in this code

**Reason:** There are increasing numbers of proposals in which the term 'climate zone' is used in the proposed code text. This has primarily occurred in the *International Building Code* and the *International Green Construction Code*. In 2012 at least 8 proposals heard in Dallas included the term. The Code Development Committees generally tried to make sure that each approved action included that it was Climate Zones as established in the IECC.

The SEHPCAC submitted public comments to G147·12 and G149-12 to remove individual references in the text of the IBC stating

that Climate Zones 'as established in the IECC' and proposed the inclusion in Chapter 2 of the IBC the following definition of Climate Zone

CLIMATE ZONE. A geographic region that have been assigned climatic criteria as specified in Chapters 3CE and 3RE of the *International Energy Conservation Code*.

The public comments were approved by the membership and the definition is established in the IBC.

The proposed definition for the IECC is a further simplification of the version in the IBC as the extended reference isn't needed. The SEHPCAC reviewed the other codes which are part of Group B. Only the International Residential Code uses the term Climate Zone. This is addressed in Part III of this proposal. The intent of the public comments to the IBC was to simplify the reference each time Climate Zone is used to those zones 'defined' in the IECC. The issue is that 'Climate Zones' are established in the IECC, but there is no definition.

Cost Impact: Will not increase the cost of construction. The definition provides clarity without adding new regulations.

GG 46-14: 202-CLIMATE ZONE (NEW)-THOMPSON57

#### **GG47-14**

202, 604.4, 608.1.3, 608.5, 611.3.1, 611.3.3.2

THIS CODE CHANGE PROPOSAL IS ON THE AGENDA OF THE IgCC ENERGY/WATER CODE DEVELOPMENT COMMITTEE. SEE THE HEARING ORDER FOR THE IgCC ENERGY/WATER CODE DEVELOMPENT COMMITTEE.

**Proponent:** Glenn Heinmiller, Lam Partners, Inc., representing International Association of lighting Designers (glenn@lampartners.com)

#### Revise as follows:

#### SECTION 202 DEFINITIONS

**DAYLIGHT RESPONSIVE CONTROL.** A device or system that provides automatic control of electric light levels based on the amount of daylight in a space.

#### Revise as follows:

**608.1.3** Automatic Daylight <u>responsive</u> controls. Automatic Daylight <u>responsive</u> controls shall comply with Section C405.2 of the *International Energy Conservation Code*.

**604.4 Lighting.** In Group B office spaces, the Auto-DR system shall be capable of reducing total connected power of lighting as determined in accordance with Section C405.5 of the *International Energy Conservation Code* by not less than 15 percent.

**Exception:** The following buildings and lighting systems need not be addressed by the Auto-DR system:

- 1. Buildings or portions associated with lifeline services.
- 2. Luminaires on emergency circuits.
- 3. Luminaires located in emergency and life safety areas of a building.
- 4. Lighting in buildings that are less than 5,000 square feet (465 m 2) in total area.
- 5. Luminaires located within a daylight zone that are dimmable and connected to automatic daylight <u>responsive</u> controls complying with Section C405.2.2.3.2 of the *International Energy Conservation Code*.
- 6. Signage used for emergency, life safety or traffic control purposes.

**608.5** Automatic Daylight responsive controls. Automatic Daylight responsive controls shall be provided in daylit areas complying with Section 808.3.1 or Section 808.3.2 to control the lights serving those areas. General lighting in a sidelighting daylit area that is within one window head height shall be separately controlled by automatic daylight responsive controls.

**Exception:** Automatic Daylight responsive controls are not required for the following spaces and equipment:

- 1. Toplighting daylit areas where the skylight is located in a portion of the roof that is shaded during the peak sun angle on the summer solstice by permanent features of the building or by permanent features of adjacent buildings.
- 2. Sidelighting daylit areas where the fenestration is located in an obstructed exterior wall that does not face a public way or a yard or court complying with Section 1206 of the *International Building Code* or where the distance to any buildings, structures, or geological formations in front of the wall is less than two times the height of the buildings, structures, or geological formations.
- 3. Daylit areas served by less than 90 watts of lighting.
- 4. Spaces where medical care is directly provided.
- 5. Spaces within dwelling units or sleeping units.

6. Lighting required complying with Section C405.2.3 of the *International Energy Conservation Code*.

**611.3.1 Preconstruction documentation, lighting.** Construction and owner education documents shall include floor plans, diagrams and notations of sufficient clarity describing the types of, location and operational requirements of all lighting controls including a sequence of operation and preliminary intended setpoints for all dimming systems and a Automatic daylight <u>responsive</u> controls, demonstrating conformance to the provisions of this code, relevant laws, ordinances, rules and regulations, as approved by the code official.

**611.3.3.2 Automatic Daylight responsive controls. Automatic Daylight responsive** controls shall be commissioned in accordance with all of the following:

- 1. It shall be verified that the placement and orientation of each sensor is consistent with the manufacturer's instructions. If not, the sensor shall be relocated or replaced.
- 2. Control systems shall be initially calibrated to meet settings and design intent established in the construction documents.
- 3. Prior to calibration of systems controlling dimmable luminaires, all lamps shall be seasoned in accordance with the recommendations of the lamp manufacturer.
- 4. Where located inside buildings, calibration of open-loop daylight <u>responsive</u> controls, which receive illumination from natural light only, shall not occur until fenestration shading devices such as blinds or shades have been installed and commissioned.
- 5. Calibration of closed-loop daylight <u>responsive</u> controls, that receive illumination from both natural and artificial light, shall not occur until furniture systems and interior finishes have been installed, and any fenestration shading devices such as blinds or shades have been installed and commissioned.
- 6. Calibration procedures shall be in accordance with the manufacturer's instructions.

Reason: For conformance with the definitions approved in CE287 AMPC1/2 so that definitions for these lighting control devices will be identical in IGCC 2015 and IECC 2015.

Cost Impact: Will not increase the cost of construction.

**Analysis:** The International Energy Conservation Code sections C405.5 and C405.2.2.3.2 referenced in the text of this proposal are section numbers for the 2012 Edition. Due to significant changes approved for the 2015 IECC, the section numbers for the 2015 Editions will be C405.4 and C405.2.3, respectively.

GG 47-14: 202-DAYLIGHT CONTROL-HEINMILLER598

## **GG 48-14**

202

THIS CODE CHANGE PROPOSAL IS ON THE AGENDA OF THE IgCC ENERGY/WATER CODE DEVELOPMENT COMMITTEE. SEE THE HEARING ORDER FOR THE IgCC ENERGY/WATER CODE DEVELOMPENT COMMITTEE.

**Proponent:** Julie Ruth, JRuth Code Consulting, representing American Architectural Manufacturers Association (julruth@aol.com)

Add new definition as follows:

# **SECTION 202 DEFINITIONS**

<u>VERTICAL FENESTRATION.</u> Windows (fixed or moveable), opaque doors, glazed doors, glazed block, and combination opaque/glazed doors composed of glass or other transparent or translucent glazing materials and installed at a slope of at least 60 degrees (1.05 rad) from horizontal.

#### Revise as follows:

**SKYLIGHTS AND SLOPED GLAZING.** Glass or other transparent or translucent glazing material installed at a slope of less than 60 degrees (1.05 rad) from horizontal. Glazing material in skylights, including unit-skylights, tubular daylighting devices, solariums, sunrooms, roofs and sloped walls, are included in this-definition.

#### Delete and substitute as follows:

**FENESTRATION.** Skylights, roof windows, vertical windows (fixed or moveable), opaque doors, glazed doors, glazed block, and combination opaque/glazed doors. Fenestration includes products with glass and nonglass-glazing materials.

#### **FENESTRATION.** Products classified as either vertical fenestration or skylights.

**Reason:** The intent of this proposal is to improve the consistency between the 2015 IECC and the 2015 IgCC. During the ICC Group B hearings the definition of fenestration and skylights and sloped glazing were revised to distinguish between vertical and sloped glazing, while retaining both within the overall definition of fenestration. The intent of this proposal is to bring the revised definition from the 2015 IECC into the 2015 IgCC.

The end result of this proposal is intended to have Chapter 2 read as follows:

**FENESTRATION:** Products classified as either vertical fenestration or skylights.

**Vertical Fenestration.** Windows (fixed or moveable), opaque doors, glazed doors, glazed block and combination opaque/glazed doors composed of glass or other transparent or translucent glazing materials and installed at a slope of at least 60 degrees (1.05 rad) from horizontal.

**Skylight.** Glass or other transparent or translucent glazing material installed at a slope of less than 60 degrees (1.05 rad) from horizontal.

The separate definition for "skylights and sloped glazing" will be deleted.

Cost Impact: Will not increase the cost of construction.

GG 48-14 : 202-FENESTRATION #2-RUTH937

# GG49-14

Proponent: Karen Hobbs, representing Natural Resources Defense Council (khobbs@nrdc.org)

#### SECTION 202 DEFINITIONS

#### Revise as follows:

**FLOOD OR FLOODING.** A general and temporary condition of partial or complete inundation of normally dry land from:

- 1. The overflow of inland or tidal waters.
- 2. The unusual and rapid accumulation of runoff of surface waters from any source.
- 3. The collapse or subsidence of a streambank bluff. or other land along a body of water. as a result of erosion caused by currents of water exceeding anticipated cyclical levels that result in a flood as defined by Item 1 or 2.

Reason: This additional phrase about erosion to define flooding is needed because flood damage is as much associated with inundation-related losses as with unstable channels and riverbank collapse. This change would align the definition in the IGCC with FEMA's definition (see http://www.fema.gov/national-flood-insurance-program/definitions#F).

Cost Impact: Will not increase the cost of construction.

GG 49-14:202-FLOOD OR FLOODING-HOBBS883

### **GG50-14**

202

THIS CODE CHANGE PROPOSAL IS ON THE AGENDA OF THE IgCC ENERGY/WATER CODE DEVELOPMENT COMMITTEE. SEE THE HEARING ORDER FOR THE IgCC ENERGY/WATER CODE DEVELOMPENT COMMITTEE.

**Proponent:** Brenda Thompson, Chair, representing Sustainability, Energy, High Performance Code Action Committee (SEHPCAC@iccsafe.org)

Revise as follows:

#### SECTION 202 DEFINITIONS

**GRAY WATER.** Untreated waste water that has not come into contact with waste water from water closets, urinals, kitchen sinks, or dishwashers. Gray water includes, but is not limited to, Waste water from bathtubs, showers, lavatories, clothes washers, and laundry trays.

Reason: Consistency between the codes. The definition in IgCC Chapter 2 isn't the same as in the IPC. This proposal revises the IgCC definition to align with the IPC definition. Note that Chapter 7 of the IgCC relies on many requirements of the IPC.

This proposal was submitted by the ICC Sustainability Energy and High Performance Code Action Committee (SEHPCAC). The SEHPCAC was established by the ICC Board of Directors to pursue opportunities to improve and enhance International Codes with regard to sustainability, energy and high performance as it relates to the built environment included, but not limited to, how these criteria relate to the International Green Construction Code (IgCC) and the International Energy Conservation Code (IECC). This includes both the technical aspects of the codes as well as the code content in terms of scope and application of referenced standards. In 2012 and 2013, the SEHPCAC has held six two-day open meetings and 50 workgroup calls, which included members of the SEHPCAC as well as any interested parties, to discuss and debate proposed changes and public comments. Related documentation and reports are posted on the SEHPCAC website at: http://www.iccsafe.org/cs/SEHPCAC/Pages/default.aspx.

**Cost Impact:** Will not increase the cost of construction.

GG50-14: 202-GRAY WATER-THOMPSON297

## **GG51-14**

202, 202 (New)

THIS CODE CHANGE PROPOSAL IS ON THE AGENDA OF THE IgCC ENERGY/WATER CODE DEVELOPMENT COMMITTEE. SEE THE HEARING ORDER FOR THE IgCC ENERGY/WATER CODE DEVELOMPENT COMMITTEE.

Proponent: Jack Bailey, One Lux Studio, representing self (jbailey@oneluxstudio.com)

Delete and substitute as follows:

## SECTION 202 DEFINITIONS

GROUND SOURCE OR GEOEXCHANGE. Where the earth is used as a heat sink in air conditioning or heat pump island systems. This also applies to systems utilizing subsurface water. Ground source heating and cooling uses the relatively constant temperature of the earth below the frost line. This steady temperature profile allows the earth to be used as a heat source in the winter and as a heat sink in the summer.

**GEOEXCHANGE.** Systems that utilize the earth as a heat source or heat sink, including systems utilizing subsurface water or subsurface steam.

Add new definition as follows:

**GROUND SOURCE.** See "Geoexchange".

Reason: The current definition contains a great deal of extraneous information.

Cost Impact: Will not increase the cost of construction.

GG51-14:202-GROUND SOURCE OR GEOEXCHANGE-BAILEY586

# GG52-14

**Proponent:** John Woestman, Kellen Company representing Composite Lumber Manufacturers Association (CLMA), representing Kellen Company representing Composite Lumber Manufacturers Association (CLMA) (jwoestman@kellencompany.com)

## Revise as follows:

# **SECTION 202 DEFINITIONS**

HARDSCAPE. Paved areas of on a building site-covered by manmade materials.

**Reason:** The current definition of hardscape could be interpreted broadly to include many manmade items covering a building site that are commonly not considered hardscape, including solar panels, solar thermal collectors, gazebos, swimming pools, parking ramps, and buildings and structures.

The Commentary for 2012 IGCC Section 408.2, describes hardscape as paved surfaces: "Hardscapes" are defined in Chapter 2 as areas of the building site covered by man-made materials. Generally this means paving of some kind. The primary uses will be paving for parking lots, bicycle parking, plazas and patios as well as sidewalks, bicycle paths and other pathways. Under this section

The proposed revision to the IGCC definition of hardscape is consistent with the use and requirements for hardscapes in the IGCC and is consistent with the ASHRAE 189.1-2011 definition for hardscape:

hardscape: site paved areas including roads, driveways, parking lots, walkways, courtyards, and plazas.

Cost Impact: Will not increase the cost of construction.

GG52-14: 202-HARDSCAPE-WOESTMAN907

## GG53-14

A103.1 (New), A105, A105.8 (New),

Proponent: John Cross, representing American Institute of Steel Construction (cross@aisc.org)

Revise as follows:

# TABLE A105 MATERIAL RESOURCE CONSERVATION AND EFFICIENCY

SECTION	DESCRIPTION	MINIMUM NUMBER OF ELECTIVES REQUIRED AND ELECTIVES SELECTED	
A102.2	The jurisdiction shall indicate a number between and including 0 and up to and including 4 to establish the minimum total number of project electives that must be satisfied.	_	
A105.1	Waste management	□Yes	□No
A105.2	Construction waste landfill maximum	□Yes	□No
A105.3(1)	Reused, recycled content, recyclable, bio-based and indigenous materials (70%)	□Yes	□No
A105.3(2)	Reused, recycled content, recyclable, bio-based and indigenous materials (85%)	□Yes	□No
A105.4	Service life plan	□Yes	□No
A105.5	Design for deconstruction and building reuse	□Yes	□No
A105.6	Existing building reuse	□Yes	□No
A105.7	Historic building reuse	□Yes	□No
<u>A105.8</u>	Integrated design	<u>□Yes</u>	<u>□No</u>

### Add new text as follows:

A105.8 Integrated design project elective. The use of an integrated design process by the design team shall be considered a project elective.

#### Add new definition as follows:

## SECTION A103.1 DEFINITIONS

Integrated design process. A design process utilizing early, multi-disciplinary collaboration among the representatives of each stakeholder and participating consultant on the project. The focus of the process is on the building as an interdependent system as opposed to an accumulation of its separate components.

### Reason:

- Integrated, collaborative design and construction can enhance project productivity (cost, speed, quality, and safety) by as much
  as 20% while minimizing the life cycle impacts of the project from construction through operation and ultimate demolition. The
  20% productivity enhancement and 25% reduction of environmental impacts has been documented on numerous structural
  steel projects where a combination of a design- build approach and Building Information Modeling has been utilized.
- Effective knowledge of construction practices that minimize waste, optimize transportation requirements, improve project safety, minimize construction processes, improve project quality and accelerate project schedules rest not with designers but with the specialty contractors that serve the project. Please see the best practices guidelines of the Design-Build Institute of America, Selecting Specialty Contractors.
- 3. Recent advances in integrated design using Building Information Modeling (BIM) as a collaborative tool allow projects to be "built twice" once virtually and once in the field. This process allows construction questions to be answered during the virtual

phase rather than in the field. Physical interferences are identified and eliminated reducing the need for duplicate field work for installation, de-installation, and re-installation of conflicting systems. NIST has quantified the cost savings related to just a portion of this improvement in excess of \$6 per square foot. While cost is not the primary driver for high-performance green buildings, the cost savings directly reduce site activity. Additional long-term savings are gained through the facility management advantages of the Building Information Model further reducing the Life Cycle Cost of the structure.

4. No other single action that could be taken under the banner of sustainable construction could be more significant than to mandate collaborative design. Integrated design in its broadest sense allows every member of the design and construction team to optimize their activities to minimize energy and environmental impacts.

While it may be premature from a practical standpoint to require projects to use an integrated design approach, projects that opt to use such an approach should be recognized for that approach. For that reason this proposal is submitted as a project elective rather than a project requirement.

Cost Impact: Will not increase the cost of construction. Evidence shows a decrease in the cost of construction.

GG53-14: 202-INTEGRATED DESIGN PROCESS-CROSS703

## GG54-14 202

**Proponent:** Doug Johnson, representing California Invasive Plant Council (dwjohnson@cal-ipc.org); Read Porter (porter@eli.org)

## SECTION 202 DEFINITIONS

#### Revise as follows:

**INVASIVE PLANT SPECIES.** Species that are not native to the ecosystem under consideration and that cause, or are likely to cause, economic or environmental harm or harm to human, animal or plant health, defined by using the best scientific knowledge of that region. Consideration for inclusion as an Invasive species shall include, but shall not be limited to, those species identified on:

- 1. Approved city, county or regional lists.
- 2. State noxious weeds laws.
- 3. Federal noxious weeds laws.

**Reason:** The current wording, "Consideration for inclusion..." is vague and leaves the determination of invasive plants entirely up to the builder. It does not require that any plant on the following lists actually be included on the site list. This revision removes that loophole.

Cost Impact: Will not increase the cost of construction. None.

GG54-14: 202-INVASIVE PLANT SPECIES #1-JOHNSON1051

## GG55-14 202

**Proponent:** Doug Johnson, representing California Invasive Plant Council (dwjohnson@cal-ipc.org); Read Porter (porter@eli.org)

Revise as follows:

## SECTION 202 DEFINITIONS

**INVASIVE PLANT SPECIES.** Species that are not native to the ecosystem under consideration and that cause, or are likely to cause, economic or environmental harm or harm to human, animal or plant health, defined by using the best scientific knowledge of that region. Consideration for inclusion as an invasive species shall include, but shall not be limited to, those non-native species identified on:

- 1. Approved city, county or regional lists.
- 2. State noxious weeds laws,
- 3. Federal noxious weeds laws.

**Reason:** The definition for invasive plant species specifically refers to non-native species, but the reference to state and federal noxious weed laws has the potential to cause confusion since noxious weed laws sometimes include native plant species (which can be agricultural pests in cultivated settings). The term "non-native" is added to clarify that native plants included in noxious weed laws are not considered invasive plants for the purposes of this definition.

Cost Impact: Will not increase the cost of construction.

GG55-14: 202-INVASIVE PLANT SPECIES #2-JOHNSON1058

## **GG56-14**

202

**Proponent:** Doug Johnson, representing California Invasive Plant Council (dwjohnson@cal-ipc.org); Read Porter (porter@eli.org)

Revise as follows:

## SECTION 202 DEFINITIONS

**INVASIVE PLANT SPECIES.** Species that are not native to the ecosystem under consideration and that cause, or are likely to cause, economic or environmental harm or harm to human, animal or plant health, defined by using the best scientific knowledge of that region. Consideration for inclusion as an invasive species shall include, but shall not be limited to, those species identified on:

- 1. Approved city, county or regional lists.
- 2. State noxious weeds laws, state invasive plant laws, and state invasive species laws,
- 3. Federal noxious weeds laws.

Reason: Noxious weed laws are not the only state laws pertinent to this definition. The proposed change adds other relevant laws that are found in some states.

Cost Impact: Will not increase the cost of construction

GG56-14: 202-INVASIVE PLANT SPECIES #3-JOHNSON1062

## **GG57-14**

## 202, Chapter 12

**Proponent:** Doug Johnson, representing California Invasive Plant Council (dwjohnson@cal-ipc.org); Read Porter (porter@eli.org)

#### Revise as follows:

## SECTION 202 DEFINITIONS

**INVASIVE PLANT SPECIES.** Species that are not native to the ecosystem under consideration and that cause, or are likely to cause, economic or environmental harm or harm to human, animal or plant health, defined by using the best scientific knowledge of that region. Consideration for inclusion as an invasive species shall include, but shall not be limited to, those species identified on:

- 1. Approved city, county or regional lists.
- 2. <u>Lists developed in accordance with ASTM WK40773 for the region where the building site</u> is located.
- 3. State noxious weeds laws,
- 4. Federal noxious weeds laws.

## Add new standard(s) as follows:

## **ASTM**

WK40773 New Practice for Invasive Plant Listing

**Reason:** The WK40773 work item is an invasive plant listing standard underway at ASTM which is expected to be published in 2014. The work item can be supplied if necessary.

Cost Impact: Will not increase the cost of construction.

**Analysis:** A review of the standard proposed for inclusion in the code, ASTM WK40773-XXXX with regard to the ICC criteria for referenced standards (Section 3.6 of CP#28) will be posted on the ICC website on or before April 1, 2014.

GG57-14: 202-INVASIVE PLANT SPECIES #4-JOHNSON1065

## GG58-14

## 202, Chapter 12

Proponent: Gregory Johnson, representing self (gjohnsonconsulting@gmail.com)

Delete and substitute as follows:

## SECTION 202 DEFINITIONS

NATIVE PLANT SPECIES. Species that are native to the ecosystem under consideration, defined by using the best scientific knowledge of that region. Consideration for inclusion as a native species shall include, but is not limited to, those species identified in any of the following:

- 1. Approved city, county and regional lists.
- 2. State laws.
- Federal laws.

NATIVE PLANT SPECIES. Plant species that are identified as native in the PLANTs Database of the United States Department of Agriculture, Natural Resources Conservation Service or identified as native by city, county, state, or regional governmental bodies.

## Add new standard(s) as follows:

US Department of Agriculture, Natural Resources Conservation Service PLANTs Database

**Reason:** The current definition of native plant species is unenforceable. "Native to the ecosystem under consideration" requires the code official to make a subjective evaluation of what exactly the ecosystem is. Similarly, "defined by using the best scientific knowledge of that region" is completely subjective. Who provides the best scientific knowledge of the region? USDA? EPA? The state's Department of Natural Resources? The Parks Department? "Consideration for inclusion" also requires the code official to make a subjective decision that could very well violate Federal or state preemptions – a code official only has to consideratate and Federal laws rather than follow them.

The reference to the PLANTS database removes all subjectivity from the definition; a plant species is either identified as native by PLANTS or not; a code official merely needs to verify the plant's status in the database to know if it complies. Similarly, if the local jurisdiction has already specified or listed local native plants a simple reference to those specifications or lists is friendliest to code users.

The US Department of Agriculture Natural Resources Conservation Service PLANTs Database can be found at hp/plants.usda.gov/java/

#### Bibliography:

Don't Judge Species on Their Origins; Nature 474,153–154 (09 June 2011): http://www.icevolution.org/ dbase upl/NatureInvasives2011.pdf

Cost Impact: Will not increase the cost of construction

GG58-14: 202-NATIVE PLANT SPECIES-JOHNSON150

## **GG59-14**

202

THIS CODE CHANGE PROPOSAL IS ON THE AGENDA OF THE IgCC ENERGY/WATER CODE DEVELOPMENT COMMITTEE. SEE THE HEARING ORDER FOR THE IgCC ENERGY/WATER CODE DEVELOMPENT COMMITTEE.

**Proponent:** Glenn Heinmiller, Lam Partners, Inc., representing International Association of Lighting Designers (glenn@lampartners.com)

Revise as follows:

# **SECTION 202 DEFINITIONS**

**OCCUPANT SENSOR CONTROL.** A <u>An automatic</u> device or system that detects the presence or absence of people within an area and causes lighting, equipment, or appliances to be regulated accordingly.

Reason: For conformance with the definitions approved in CE287 AMPC1/2 so that definitions for these lighting control devices will be identical in IGCC 2015 and IECC 2015.

Cost Impact: Will not increase the cost of construction.

GG59-14: 202-OCCUPANT SENSOR CONTROL-HEINMILLER599

# GG60-14

Proponent: Richard Krock, representing The Vinyl Institute (rkrock@vinylinfo.org)

Add new definition as follows:

# **SECTION 202 DEFINITIONS**

PLASTIC. See "Polymeric material".

POLYMERIC MATERIAL. A material or product that is composed of, in-whole or in-part, polymers that are created by the process of polymerization or the joining together of organic chemical structures (monomers), derived from natural or synthetic raw materials, to form large molecules containing many repeating organic chemical units. Polymeric materials are generally categorized as thermoplastic or thermosetting, and can be formulated to contain additives including inorganic or organic chemical fillers, fibers, reinforcements, pigments, and non-polymeric ingredients depending on the end use application of the product.

**Reason:** The term "plastic" (as a material type) is used in the 2012 IgCC in Sections 707.11.1, 708.12.6.2, 803.1.1. Within the plastics industry, the more specific term of "polymeric material" is used to better understand the make-up and configurations of plastic for the purposes of understanding the recycle-ability requirements in the code.

Although the term "polymeric materials" *could* be used in all locations where the term "plastic" is currently used in the code, the term could be too confusing to many code users. This is the reason for keeping the simple term "plastic" but having the term point to the industry specific term (polymeric materials) in order to describe the characteristics of the material.

Another proposal for revising Section 505.2.2 will present the same definition.

Cost Impact: Will not increase the cost of construction

GG60-14: 202-POLYMERIC MATERIAL (NEW)-KROCK927

# GG61-14

**Proponent:** Maureen Traxler, representing City of Seattle Dept. of Planning & Development (maureen.traxler@seattle.gov)

Revise as follows:

## SECTION 202 DEFINITIONS

**REPAIR.** The reconstruction or renewal of any part of an existing building or building site for the purpose of its maintenance or to correct damage.

**Reason:** This proposal correlates the IGCC with the IBC, IEBC, IECC-C, IECC-R, IRC and ISPSC. Correction of damage was added to the definition of repair in those codes by ADM60-13 and CE4-13. The definition does not appear in any of the other International codes.

Limiting repairs to maintenance is not consistent with the common use of the word. If a tree falls on your house, you repair the damage to the roof. Limiting repairs to maintenance is also inconsistent with the use of the term in the IGCC and other codes. Two definitions in the IGCC assume that correction of damage is repair work. Roof replacement includes "repairing any damaged substrate". The definition of substantial improvement states "If the structure has sustained substantial damage, any repairs are considered substantial improvement..." IBC Section 3405.1 (2012 IBC) and IEBC Section 404.1, "Repairs", specifically state that repair includes correction of damage. "Work on nondamaged components that is necessary for the required *repair* of damaged components shall be considered part of the repair and shall not be subject to the requirements for *alterations* in this chapter." IEBC Section 606.2 deals with repairs to damaged buildings—explicitly including correction of damage, which in many cases would be more than "maintenance".

Cost Impact: Will not increase the cost of construction.

GG61-14: 202-REPAIR-TRAXLER481

## **GG62-14**

202

THIS CODE CHANGE PROPOSAL IS ON THE AGENDA OF THE IgCC ENERGY/WATER CODE DEVELOPMENT COMMITTEE. SEE THE HEARING ORDER FOR THE IgCC ENERGY/WATER CODE DEVELOMPENT COMMITTEE.

**Proponent:** John Woestman, Kellen Company, representing Kellen Company representing Extruded Polystyrene Foam Association (XPSA) (jwoestman@kellencompany.com)

Revise as follows:

## SECTION 202 DEFINITIONS

**R-VALUE (THERMAL RESISTANCE).** The inverse of the time rate of heat flow through a <u>body building material</u> from one of its bounding surfaces to the other surface for a unit temperature difference between the two surfaces, under steady state conditions, per unit area ( $h \times ft^2 \times {}^{\circ}F/Btu$ ) [( $m^2 \times K)/W$ ].

**Reason:** Very slight revision to definition to be consistent with the existing IgCC definition of *U*-FACTOR (THERMAL TRANSMITTANCE). The coefficient of heat transmission (air to air) through a building component or assembly.

Cost Impact: Will not increase the cost of construction.

GG62-14: 202-R-VALUE (THERMAL RESISTANCE)-WOESTMAN905

## **GG63-14**

202

THIS CODE CHANGE PROPOSAL IS ON THE AGENDA OF THE IgCC ENERGY/WATER CODE DEVELOPMENT COMMITTEE. SEE THE HEARING ORDER FOR THE IgCC ENERGY/WATER CODE DEVELOMPENT COMMITTEE.

**Proponent:** Glenn Heinmiller, Lam Partners, Inc., representing International Association of Lighting Designers (glenn@lampartners.com)

Revise as follows:

## SECTION 202 DEFINITIONS

**SEQUENCE OF OPERATIONS (HVAC).** A fully descriptive detailed account of the intended operation of HVAC energy using systems covering the operation of systems in narrative terms, accounting for all of the equipment that makes up the systems, how the systems are designed to operate, and how they are to be controlled.

**Reason:** Sequence of operations are not limited to HVAC systems. They are also used to describe the detailed functioning of lighting control systems.

Cost Impact: Will not increase the cost of construction.

GG63-14: 202-SEQUENCE OF OPERATIONS(HVAC)-HEINMILLER595

## GG64-14 202

**Proponent:** Susan Gitlin, representing US Environmental Protection Agency (gitlin.susan@epa.gov)

Revise as follows:

## SECTION 202 DEFINITIONS

**SITE DISTURBANCE.** Site preparation or construction which negatively affects the native soils or, native vegetation, or native animal life of the site.

#### Reason

- 1. The definition for "site disturbance" currently in IGCC is inconsistent with how the term is used in the code. For example, Section 402.8 creates a jurisdiction requirement that limits "site disturbance or development ...on greenfield sites." Greenfield sites, however, by definition, may have a history of agricultural use. In that case, the soil would not be native, per se. Yet, it is the intent of Section 402.8 to when selected by the jurisdiction that adopts the code to protect greenfield sites, whether or not they retain pre-Columbian era soils, plants, or animals. If the section were limited to such sites, it would have little to no applicability to the US east of the Mississippi.
- 2. This definition would not protect soils that had been restored to a level that was functionally equivalent to that of native soils, but were not, in fact, native. For example, sections 402.5 and 402.6 limit site disturbance in conservation areas and on park land. It is often the case that a private or public organization has invested heavily in restoring the soil conditions of such areas in order to better support the local ecosystem or to create a recreational area. Such soil might be akin to native conditions in some ways, but could not truly be considered "native." The intent of the code would seem to be to protect such restored areas or other areas with healthy soils but the definition of "site disturbance" would not require such protection.
- 3. The code does not define "native soils" or "native animals," leaving a great deal of ambiguity in this definition.
- 4. It could be impossible for construction to take place without disturbing animal life. For example, how might a contractor, in an attempt to comply with section 402.8.1, avoid disturbing a mockingbird that has nested in a shrub within 50 feet of the perimeter of a building? It is unavoidable that the presence of humans and the noise of the equipment will disturb the birds. In this case, it is more important that the soils and vegetation be retained so that animal life does not lose its habitat. It is too much to ask that the animal life not be "negatively affected."

One approach to handling the problems with this definition would be to delete it in its entirety, as "site disturbance" is a fairly clear term on its own. The other approach is, as proposed here, to delete the word "native" in the three places it occurs in the definition and delete the reference to animals.

Cost Impact: Will not increase the cost of construction.

GG64-14: 202-SITEDISTURBANCE-GITLIN834

# GG65-14

**Proponent:** Jonathan Siu, representing City of Seattle Dept of Planning & Development (jon.siu@seattle.gov)

Revise as follows:

## SECTION 202 DEFINITIONS

**SITE DISTURBANCE.** Site preparation or construction which negatively affects the native soils, native vegetation, or native animal life of the site. Normal maintenance of soils or vegetation shall not be construed as site preparation or construction.

**Reason:** The intent of this proposal is to broaden the application of "site disturbance" to any effect on the native soils, native plants, or native animals, whether positive or negative.

"Site disturbance" appears in Sections 402.2.1 and 402.2.2 (flood hazard areas), 402.5 (conservation areas), 402.6 (park land), 402.8 and 402.8.1 (greenfields), and Table 903.1 (commissioning). In all of the sections except Table 903.1, the context and the IgCC Commentary indicate the intent is to prohibit any disturbance of native soils, plants, or animals. See especially the commentary to Section 402.2.1, where "negatively" is omitted in the fifth sentence of the first paragraph, which is restating the definition of "site disturbance."

It is also to be noted that whether a particular change that impacts soil, plants, or animals is "positive" or "negative" can be very subjective, and subject to debate.

The proposed change aligns the definition with the apparent intent of the code, and removes some of the subjectivity in the definition.

The added text is intended to allow normal maintenance activities such as gardening to occur, without triggering the restrictions.

**Cost Impact:** Will increase the cost of construction. If the intent of the code as explained in the Commentary is followed, there will be no impact on the cost of construction. However, if the text of the definition is followed exactly, then this proposal expands the areas where development will be prohibited. Note that prohibiting construction in more areas does not necessarily directly result in higher construction costs.

GG65-14: 202-SITE DISTURBANCE-SIU582

## **GG66-14**

202

THIS CODE CHANGE PROPOSAL IS ON THE AGENDA OF THE IgCC ENERGY/WATER CODE DEVELOPMENT COMMITTEE. SEE THE HEARING ORDER FOR THE IgCC ENERGY/WATER CODE DEVELOMPENT COMMITTEE.

**Proponent:** Jim Huggins, representing Solar Rating & Certification Corp. (jhuggins@solar-rating.org)

Revise as follows:

## SECTION 202 DEFINITIONS

**SOLAR THERMAL EQUIPMENT.** A device that uses solar radiation to heat <u>water</u>, <u>water or</u> air <u>or a heat transfer fluid for use</u> within the facility <u>for to provide heat for</u> service water heating, process heating, space heating or space cooling <u>within a facility</u>.

**Reason:** The definition for Solar Thermal Equipment could be misinterpreted to mean that solar systems must use only water or air. The majority of solar water heating systems use an antifreeze fluid in the collector loop. This proposal simply clarifies that other heat transfer fluids can be used.

Cost Impact: Will not increase the cost of construction. This is just a clarification in a definition.

GG66-14: 202-SOLAR THERMAL EQUIPMENT-HUGGINS1077

## **GG67-14**

203

THIS CODE CHANGE PROPOSAL IS ON THE AGENDA OF THE IgCC ENERGY/WATER CODE DEVELOPMENT COMMITTEE. SEE THE HEARING ORDER FOR THE IgCC ENERGY/WATER CODE DEVELOMPENT COMMITTEE.

**Proponent:** Brenda Thompson, Chair, representing Sustainability, Energy, High Performance Code Action Committee (SEHPCAC@iccsafe.org)

Revise as follows:

## **SECTION 202 DEFINITIONS**

**SOLAR THERMAL EQUIPMENT.** A device that uses solar radiation to heat water or air for use within the facility for service water heating, process heat, space heating or space cooling, using a heat transfer fluid.

**Reason:** The definition for Solar Thermal Equipment currently excludes the majority of solar water heating systems since most use an antifreeze fluid in the collector loop. This proposal simply expands the coverage from 'water or air' to include all heat transfer fluids.

This proposal was submitted by the ICC Sustainability Energy and High Performance Code Action Committee (SEHPCAC). The SEHPCAC was established by the ICC Board of Directors to pursue opportunities to improve and enhance International Codes with regard to sustainability, energy and high performance as it relates to the built environment included, but not limited to, how these criteria relate to the International Green Construction Code (IgCC) and the International Energy Conservation Code (IECC). This includes both the technical aspects of the codes as well as the code content in terms of scope and application of referenced standards. In 2012 and 2013, the SEHPCAC has held six two-day open meetings and 50 workgroup calls, which included members of the SEHPCAC as well as any interested parties, to discuss and debate proposed changes and public comments. Related documentation and reports are posted on the SEHPCAC website at: <a href="http://www.iccsafe.org/cs/SEHPCAC/Pages/default.aspx">http://www.iccsafe.org/cs/SEHPCAC/Pages/default.aspx</a>.

Cost Impact: Will not increase the cost of construction.

GG67-14: 202-SOLAR THERMAL EQUIPMENT-THOMPSON735

# GG68-14

Proponent: Brenda Thompson, representing SEHPCAC

Revise as follows:

## SECTION 202 DEFINITIONS

**VEGETATIVE ROOF.** An assembly of Interacting components on or integral to the roof designed to waterproof and normally insulate a building's top surface that includes, by design, vegetation, gardens or and related landscaping elements.

**Reason:** The use of vegetative roofs in the IgCC is about addressing heat island impact. The standards for vegetative roofs address neither insulation nor waterproofing and, therefore, the definition goes too far.

This proposal was submitted by the ICC Sustainability Energy and High Performance Code Action Committee (SEHPCAC). The SEHPCAC was established by the ICC Board of Directors to pursue opportunities to improve and enhance International Codes with regard to sustainability, energy and high performance as it relates to the built environment included, but not limited to, how these criteria relate to the International Green Construction Code (IgCC) and the International Energy Conservation Code (IECC). This includes both the technical aspects of the codes as well as the code content in terms of scope and application of referenced standards. In 2012 and 2013, the SEHPCAC has held six two-day open meetings and 50 workgroup calls, which included members of the SEHPCAC as well as any interested parties, to discuss and debate proposed changes and public comments. Related documentation and reports are posted on the SEHPCAC website at: <a href="http://www.iccsafe.org/cs/SEHPCAC/Pages/default.aspx">http://www.iccsafe.org/cs/SEHPCAC/Pages/default.aspx</a>.

Cost Impact: Will not increase the cost of construction

GG68-14: 202-VEGETATIVE ROOF-THOMPSON299

# GG69-14

THIS CODE CHANGE PROPOSAL IS ON THE AGENDA OF THE IgCC ENERGY/WATER CODE DEVELOPMENT COMMITTEE. SEE THE HEARING ORDER FOR THE IgCC ENERGY/WATER CODE DEVELOMPENT COMMITTEE.

**Proponent:** David Collins, Preview Group, representing AIA (dcollins@preview-group.com)

Revise as follows:

# **SECTION 202 DEFINITIONS**

**ZERO ENERGY PERFORMANCE INDEX (zEPI).** A scalar representing value that is representative of the ratio of energy performance of based on the proposed design compared to the average energy performance of buildings relative to a benchmark year a comparative baseline building and its site.

**Reason:** The current definition of zEPI is confusing and unclear. zEPI simply describes the relationship between what is being designed and what is allowed by the baseline energy design and establishes a simple method of comparison. By revisiong the definition and modifying how zEPI is used in the code all users of the IgCC will better understand what is intended.

Cost Impact: Will not increase the cost of construction.

GG69-14: 202-ZEPI-COLLINS619

## **GG70-14**

202, Chapter 12

THIS CODE CHANGE PROPOSAL IS ON THE AGENDA OF THE IgCC ENERGY/WATER CODE DEVELOPMENT COMMITTEE. SEE THE HEARING ORDER FOR THE IgCC ENERGY/WATER CODE DEVELOMPENT COMMITTEE.

Proponent: Jim Edelson, New Buildings Institute, representing NBI (edelson8@gmail.com)

Revise as follows:

## SECTION 202 DEFINITIONS

**ZERO ENERGY PERFORMANCE INDEX (zEPI).** A scalar representing the ratio of <u>the</u> energy performance of <u>the</u> a proposed design <u>or an existing building</u> compared to the <u>average mean energy</u> performance of <u>the buildings stock relative to a from the</u> benchmark year <u>of 2000 as represented by the data in the Commercial Building Energy Consumption Survey by the United States Department of Energy.</u>

#### Add new standard as follows:

#### DOE

<u>Commercial Building Energy Consumption Survey by the United States Department of Energy http://www.eia.gov/consumption/commercial/</u>

**Reason:** The concept of a zEPI-type scale was originally outlined by Charles Eley in *Rethinking Percent Savings*, 2009. In describing the zEPI concept, Eley concluded:

The interesting thing is that after 30 years of energy codes, it may be possible to come full circle and once again embrace a form of fixed energy targets, at first for energy labels and green building ratings but eventually for code compliance. This would be made possible through the use of the recommended scale for specifying the target and the goals for zero net-energy buildings within a reasonable timeframe.

The proponents of this proposal, with others, successfully proposed the zEPI concept into the 2012 IgCC. However, the zEPI proposal for a modeled path was approved, while the additional zEPI proposal for the outcome-based path was not approved. The published zEPI definition did not account for each of the uses for which zEPI is intended and may be used in the IgCC. In addition, the definition overgeneralizes zEPI by omitting its peg to the 2000 CBECS survey. This proposal corrects both of those features in the current definition.

The Commercial Building Energy Consumption Survey by the United States Department of Energy can be found at http://www.eia.gov/consumption/commercial/

Cost Impact: Will not increase the cost of construction.

GG70-14: 202-ZEPI-EDELSON784

**GG71-14** 301, 301.1, 301.2, 302, 302.1, 302.1.1

**Proponent:** Craig Conner, representing self (craig.conner@mac.com)

**Delete without substitution:** 

## SECTION 301 GENERAL

# SECTION 302 JURISDICTIONAL REQUIREMENTS

**Reason:** Jurisdictional requirements are confusing. For example the residential option is spread across two chapters. Likewise with the ASHRAE requirements. Most of the jurisdictional option are attached to sections that should be themselves deleted.

**Cost Impact:** Will not increase the cost of construction.

GG 71-14 : 301-CONNER1210

## GG72-14 301.1.1

**Proponent:** Garrett Stone, Brickfield, Burchette, Ritts & Stone, representing Brickfield, Burchette, Ritts & Stone (gas@bbrslaw.com); Brian Dean (Brian.Dean@icfi.com); William Prindle (william.prindle@icfi.com); Maureen Guttman (mguttman@ase.org); Harry Misuriello (misuriello@verizon.net)

### Revise as follows:

**301.1.1 Application.** The requirements contained in this code are applicable to buildings, or portions of buildings. As indicated in Section 101.3, these buildings shall—meet either the requirements of ASHRAE 189.1 or the requirements contained in either demonstrate compliance with this code or demonstrate compliance with ASHRAE 189.1. Buildings complying under ASHRAE 189.1 shall also demonstrate compliance with the applicable codes listed in Section 102.4.

Reason: This proposal clarifies two key aspects of the ASHRAE 189.1 alternative and maintains internal consistency throughout the IgCC:

Whether a code user selects the IgCC or ASHRAE 189.1 as the method of compliance, all the requirements of the selected code must be met. We do not believe the drafters intended to allow code users to cherry-pick requirements from both codes. As written, the current language could possibly be misinterpreted to permit users to game the system.

Although IgCC Section 102.4, if properly interpreted, requires projects (regardless of compliance path selected) to comply with all applicable International Codes, that requirement should also be clearly stated in Chapter 3 with regard to the ASHRAE 189.1 compliance path, to avoid any confusion. This will clarify the requirements for those users who only focus on section 301 and choose the ASHRAE alternative. While compliance with ASHRAE 189.1 is permitted as an alternative to the requirements of the IgCC, selecting that option should not release a code user from building a safe, durable, resilient building per the requirements of the other International Codes. Permitting users to avoid the requirements of the underlying codes simply by choosing the ASHRAE compliance path would provide the wrong incentive to use ASHRAE in lieu of the IgCC.

This proposal properly reorders the compliance options under the IgCC – since this is the IgCC, instead of listing ASHRAE 189.1 first, compliance with the IgCC should be the primary compliance option and ASHRAE 189.1 should be the alternative.

The changes above do not add any new requirements to the current Section 301.1.1; rather, they clarify the proper interpretation of the Application section across all compliance options.

Cost Impact: Will not increase the cost of construction.

GG72-14: 301.1.1-STONE901

## **GG73-14**

101.3, 101.3.1, 302.1

Proponent: Hope Medina, representing Cherry Hills Village (hmedina@coloradocode.net)

## Revise as follows:

**101.3 Scope.** The provisions of this code shall apply to the design, construction, addition, alteration, change of occupancy, relocation, replacement, repair, equipment, building site, maintenance, removal and demolition of every building or structure or any appurtenances connected or attached to such buildings or structures and to the site on which the building is located. Occupancy classifications shall be determined in accordance with the *International Building Code*<sup>® (IBC®)</sup>.

## **Exceptions:**

- 1. The code shall not apply to items 1.1, 1.2 and 1.3 except where the jurisdiction adopts the jurisdictional requirements of Section 302.1, Item 1, for residential buildings.
  - 1.1. Detached one- and two-family dwellings and multiple single-family dwellings (townhouses) not more than three stories in height above grade plane with a separate means of egress, their accessory structures, and the site or lot upon which these buildings are located.
  - 1.2. Group R-3 residential buildings, their accessory structures, and the site or lot upon which these buildings are located.
  - 1.3. Group R-2 and R-4 residential buildings four stories or less in height above grade plane, their accessory structures, and the site or lot upon which these buildings are located.
- 12. The code shall not apply to equipment or systems that are used primarily for industrial or manufacturing.
- <u>2</u> 3. The code shall not apply to temporary structures *approved* under Section 3103 of the *International Building Code*.
- <u>3</u> 4. Where ASHRAE 189.1 is selected in accordance with Section 301.1.1, ASHRAE 189.1 shall not apply to buildings identified in Exceptions 1 through 3.

### **Delete without substitution:**

101.3.1 Residential construction. In lieu of the requirements of this code the following shall be deemed to-comply with this code:

- Group R-2 and R-4 residential buildings five stories or more in height above grade plane, their accessory structures, and the site or lot upon which these buildings are located that comply with ICC 700, with a minimum energy efficiency category requirements of the Silver performance level or equivalent.
- 2. Group R-2 and R-4 portions of mixed use buildings that comply with ICC 700, with a minimum energy efficiency category requirements of the Silver performance level or equivalent. The remainder of the building and the site upon which the building is located shall comply with the provisions of this code.

#### Revise as follows:

**302.1 Requirements determined by the jurisdiction.** The jurisdiction shall indicate the following information in Table 302.1 for inclusion in its code adopting ordinance:

1. The jurisdiction shall indicate whether requirements for residential buildings, as indicated in Exception 1 to Section 101.3, are applicable by selecting "Yes" or "No" in Table 302.1.

- Where "Yes" is selected, the provisions of ICC 700 shall apply and the remainder of this code shall not apply.
- 2. Where the jurisdiction requires enhanced energy performance for buildings designed on a performance basis, the jurisdiction shall indicate a zEPI of 46 or less in Table 302.1 for each occupancy required to have enhanced energy performance.
- 3. Where "Yes" or "No" boxes are provided, the jurisdiction shall check the box to indicate "Yes" where that section is to be enforced as a mandatory requirement in the jurisdiction, or "No" where that section is not to be enforced as a mandatory requirement in the jurisdiction.

TABLE 302.1
REQUIREMENTS DETERMINED BY THE JURISDICTION

Section	Section Title or Description and Directives	Jurisdictional Requirements		
	CHAPTER 1. SCOPE			
101.3 Exception 1.1	Detached one and two-family dwellings and multiple single-family dwellings (townhouses) not more than three stories in height above grade plane with a separate means of egress, their accessory structures, and the site or lot upon which these buildings are located, shall comply with ICC 700.	<del>□Yes</del>	<del>□No</del>	
101.3 Exception 1.2	Group R-3 residential buildings, their accessory structures, and the site or lot upon which these buildings are located, shall comply with ICC 700.	<del>□Yes</del>	⊟No	
101.3 Exception 1.3	Group R-2 and R-4 residential buildings four stories or less in height above grade plane, their accessory structures, and the site or lot upon which these buildings are located, shall comply with ICC 700.	⊕Yes	<del>⊒No</del>	

(Portions of table not shown remain unchanged.)

Reason: This code is an overlay code for sustainable construction of commercial buildings, so requirements for residential construction should not be brought into the IgCC. The residential standard, National Green Building Standard ICC 700, states the provisions of this Standard shall apply to design and construction of the residential portion(s) of any building, not classified as an institutional use, in all climate zones. This Standard shall apply to subdivisions, building sites, building lots, accessory structures, and the residential portions of alterations, additions, renovations, mixed-use buildings, and historic buildings. The IgCC, which is an overlay code, and ICC 700 (NGBS), which is a standard, should not have intermingling requirements in the IgCC.

Cost Impact: Will not increase the cost of construction.

**Analysis:** This code change proposal addresses the scope and application of the International Green Construction Code. Therefore, the final action taken on this code change proposal will be limited to an advisory recommendation to the ICC Board of Directors who will determine the final disposition of this code change proposal in accordance with Section 1.3 of CP28, which stipulates that the ICC Board of Directors determines the scope of the I-Codes.

GG73-14: 302.1-MEDINA1028

## **GG74-14**

301.2, 302.1, Table 302.1, 302.1.1, 303.1, 401.1, 401.2, 402.1, 402.2, 402.2.1, 402.2.2, 402.2.3, 402.3, 402.4, 402.5, 402.6, 402.7, 402.8, 406.2, 407.4, 409.1, 501.1, 503.1, 601.3, 601.3.1, 601.3.2, 601.4, 603.1, 604.1, 701.1, 702.7, 801.1, 804.2, 807.1, 1001.3, 1002.1, 1003.1, 1007.1, 1007.2.1, 1007.2.2, 1101.3, 1102.1, 1103.1, 1104.1

**Proponent:** Kathleen Petrie, City of Seattle Department of Planning and Development, representing City of Seattle (kathleen.petrie@seattle.gov)

#### Revise as follows:

**301.2 Jurisdictional requirements.** This chapter requires that the <u>The</u> jurisdiction <u>shall</u> indicate in Table 302.1 whether specific provisions are mandatory for all buildings regulated by this code and, where applicable, the level of compliance required. <del>All other provisions of this code shall be mandatory as applicable.</del>

**302.1 Requirements determined by the jurisdiction.** The jurisdiction shall indicate the following information in Table 302.1 for inclusion in its code adopting ordinance:

- 1. The jurisdiction shall indicate whether requirements for residential buildings, as indicated in Exception 1 to Section 101.3, are applicable by selecting "Yes" or "No" in Table 302.1. Where "Yes" is selected, the provisions of ICC 700 shall apply and the remainder of this code shall not apply.
- 2. Where the jurisdiction requires enhanced energy performance for buildings designed on a performance basis, the jurisdiction shall indicate a zEPI of 46 or less in Table 302.1 for each occupancy required to have enhanced energy performance.
- 23. Where "Yes" or "No" boxes are provided, the jurisdiction shall check the box to indicate "Yes" where that section is to be enforced as a mandatory requirement in the jurisdiction, or "No" where that section is not to be enforced as a mandatory requirement in the jurisdiction.

TABLE 302.1
REQUIREMENTS DETERMINED BY THE JURISDICTION

Section	Section Title or Description and Directives	Jurisdictional Requirements		
	CHAPTER 1. SCOPE			
101.3 Exception 1.1	Detached one- and two-family dwellings and multiple single-family dwellings (townhouses) not more than three stories in height above grade plane with a separate means of egress, their accessory structures, and the site or lot upon which these buildings are located, shall comply with ICC 700.	□Yes	□No	
101.3 Exception 1.2	Group R-3 residential buildings, their accessory structures, and the site or lot upon which these buildings are located, shall comply with ICC 700.	□Yes	□No	
101.3 Exception 1.3	Group R-2 and R-4 residential buildings four stories or less in height above grade plane, their accessory structures, and the site or lot upon which these buildings are located, shall comply with ICC 700.	□Yes	□No	
	CHAPTER 3. LIFE CYCLE ASSESSMENT			
<u>303.1</u>	Whole building life cycle assessment	□Yes	□No	
	CHAPTER 4. SITE DEVELOPMENT AND LAND USE			
<u>401</u>				
<u>401.1</u>	Predesign site inventory and assessment	□Yes	□No	

Section	Section Title or Description and Directives	Jurisdictional Requirements	
1	<u>402</u>	· ·	
402.1 402.2.1	Flood hazard area preservation, general	□Yes	□No
402.2 4 <del>02.2.2</del>	Flood hazard area preservation, specific	□Yes	□No
<u>402.3</u>	Development in flood hazard areas	□Yes	□No
<u>402.4</u> 4 <del>02.3</del>	Surface water protection	□Yes	□No
<u>402.5</u>	Wetland protection	□Yes	□No
<u>402.5</u> 4 <del>02.6</del>	Conservation area	□Yes	□No
<u>402.7</u>	Park land	□Yes	□No
<u>402.8</u> <del>402.7</del>	Agricultural land	□Yes	□No
402.9 4 <del>02.8</del>	Greenfield sites	□Yes	□No
	<u>403</u>	•	
403	Stormwater management	□Yes	□No
·	<u>404</u>		
404.1	Landscape irrigation systems	□Yes	□No
404.2	Outdoor fountains	□Yes	□No
	<u>405</u>	•	•
<u>405.1</u>	Soil and water quality protection	□Yes	□No
405.2	Vegetation and soil protection	□Yes	□No
405.3	Native plant landscaping	□Yes	□No
1	406	<u>'</u>	
<u>406</u>	Building site waste management	□Yes	□No
	<u>407</u>	•	
<u>407.1</u>	Walkways and bicycle paths	□Yes	□No
407.2	Changing and shower facilities	□Yes	□No
407.3	Bicycle parking and storage	□Yes	□No
<u>407.4;</u> 407.4.1	High-occupancy vehicle parking	□Yes	□No
<u>407.4;</u> 407.4.2	Low-emission, hybrid and electric vehicle parking	□Yes	□No
	<u>408</u>		
<u>408</u>	Heat island mitigation	□Yes	□No
	<u>409</u>		
409 <del>.1</del>	Light pollution control Site lighting	□Yes	□No
	CHAPTER 5. MATERIAL RESOURCE CONSERVATION AND EFFIC	CIENCY	
	<u>501</u>		
<u>501</u>	Construction material management	□Yes	□No
	<u>502</u>		
<u>502.1</u> <del>503.1</del>	Minimum percentage of waste material diverted from landfills	□50% □65% □75%	
	<u>503</u>		

Section	Section Title or Description and Directives	Jurisdictional Requirements	
<u>503</u>	Waste management and recycling	□Yes	□No
	<u>504</u>		
<u>504</u>	Material selection	□Yes	□No
	<u>505</u>		
<u>505</u>	<u>Lamps</u>	□Yes	□No
	<u>506</u>		
<u>506</u>	Building Envelope moisture control	□Yes	□No
СНАРТ	ER 6. ENERGY CONSERVATION, EFFICIENCY AND CO₂e EMISSION I	REDUCTION	ON
	<u>601</u>		
601.3	Performance-based compliance	□Yes	□No
601.4	Prescriptive-based compliance	□Yes	□No
	<u>602</u>		
202.1	TDI of Jurisdictional Chains. The jurisdiction shall indicate a TDI of 46	Occupa	ancy:
302.1, 302.1.1,	zEPI of Jurisdictional Choice – The jurisdiction shall indicate a zEPI of 46 or less in each occupancy for which it intends to require enhanced		
602.1	energy performance.	zEF	PI:
	603		
603	Energy metering, monitoring and reporting	□Yes	□No
000	604	□1 <b>C</b> 3	
604.1	Automated demand response infrastructure	□Yes	□No
	IAPTER 7. WATER RESOURCE CONSERVATION, QUALITY AND EFFI		
	tion 702 is selected by the jurisdiction, compliance with Section 701.7 is no specifically selected by the jurisdiction.	-	1
701	General; fixtures, fittings, equipment and appliances	□Yes	□No
701.7 <del>702.7</del>	Municipal reclaimed water	□Yes	□No
700	<u>702</u>		
<u>702</u>	HVAC systems and equipment	□Yes	□No
700	<u>703</u>		
<u>703</u>	Water treatment devices and equipment	□Yes	□No
70.4	<u>704</u>	\\	NI-
<u>704</u>	<u>Metering</u>	□Yes	□No
705	<u>705</u>		
<u>705</u>	Nonpotable water requirements	□Yes	□No
700	<u>706</u>		
<u>706</u>	rainwater collection and distribution systems	□Yes	□No
70-	<u>707</u>		
<u>707</u>	Graywater systems	□Yes	□No
700	<u>708</u>		
<u>708</u>	Reclaimed water systems	□Yes	□No
700	<u>709</u>		
<u>709</u>	Alternate onsite nonpotable water sources	□Yes	□No
	CHAPTER 8. INDOOR ENVIRONMENTAL QUALITY AND COMFOR	T	

Section	Section Title or Description and Directives	Jurisdictional Requirements	
	<u>801</u>		
<u>801.1</u>	Indoor air quality management plan required	□Yes	□No
	<u>802</u>		
802	Building construction features, operations and maintenance facilitation	□Yes	□No
	803		l
803	HVAC systems	□Yes	□No
	804		•
804.1	Fireplaces and appliances	□Yes	□No
804.2	Post-construction pre-occupancy baseline IAQ testing	□Yes	□No
	805	l	ı
805	Prohibited materials	□Yes	□No
	806	l	ı
806	Material emissions and pollutant control	□Yes	□No
	807	1	1
807 <del>807.1</del>	Sound transmission and sound levels Acoustics	□Yes	□No
	808		l
808	 Daylighting	□Yes	□No
	CHAPTER 9. COMMISSIONING, OPERATION AND MAINTENANCI		
	selected sections of this code require compliance with Table 903.1 or who	ere the juri	
selects one of	or more requirements from Table 903.1, compliance with sections 902 and	903 shall	also be
	<u>required.</u>		I
Chapter 4 of Table 903.1	Commissioning plan	□Yes	□No
Chapter 5 of Table 903.1	Commissioning plan	□Yes	□No
Chapter 6 of Table 903.1	Commissioning plan	□Yes	□No
Chapter 7 of Table 903.1	Commissioning plan	□Yes	□No
Chapter 8 of Table 903.1	Commissioning plan	□Yes	□No
904	Building operations and maintenance	□Yes	□No
<u></u>	CHAPTER 10. EXISTING BUILDINGS	_ =	
Where one o	r more sections in Chapter 10 are selected as jurisdictional requirements,	projects sl	nall also
	comply with Section 1001, and Section 1005 shall apply.	-	
	<u>1002</u>		
<u>1002</u>	<u>Additions</u>	□Yes	□No
	<u>1003</u>		
<u>1003</u>	Alterations to existing buildings	□Yes	□No
<u>1004</u>			
1004	Change of occupancy	□Yes	□No
	<u>1006</u>		•
<u>1006</u>	<u>Demolition</u>	□Yes	□No
	1007	1	
	<del></del>		

Section	Section Title or Description and Directives	Jurisdictional Requirements		
1007.1 1007.2	Evaluation of existing buildings	□Yes	□No	
1007.2 1007.3	Post Certificate of Occupancy zEPI, energy demand, and CO₂e emissions reporting	□Yes	□No	
<u>Chapter 11,</u> Where one or more sections in Chapter 11 are selected as jurisdictional requirements, projects shall also comply with Section 1101, and Section 1105 shall apply.				
<u>1102</u>				
<u>1102</u>	<u>Additions</u>			
	<u>1103</u>			
<u>1103</u>	Alterations to existing building sites			
<u>1104</u>				
<u>1104</u>	Change of occupancy			

**302.1.1 zEPI of 46 or less.** For occupancies where a zEPI of 46 or less is indicated by the jurisdiction in Table 302.1, buildings shall comply on a performance-basis in accordance with Section 601.3.1.

**Exception:** Buildings less than 25,000 square feet (2323 m<sup>2</sup>) in *total building floor area* pursuing compliance on a prescriptive basis shall be deemed to have a zEPI of 51 and shall not be required to comply with the zEPI of Jurisdictional Choice indicated by the jurisdiction in Table 302.1.

**303.1 Whole building life cycle assessment.** Where a whole building life cycle assessment is performed in accordance with Section 303.1, compliance with Section 505 shall not be required. The requirements for the execution of a Whole building life cycle assessment shall be performed in accordance with the following:

- 1. The assessment shall demonstrate that the building project achieves not less than a 20-percent improvement in environmental performance for global warming potential and at least two of the following impact measures, as compared to a reference design of similar usable floor area, function and configuration that meets the minimum energy requirements of this code and the structural requirements of the *International Building Code*. For relocatable buildings, the reference design shall be comprised of the number of reference buildings equal to the estimated number of uses of the relocatable building.
  - 1.1 Primary energy use.
  - 1.2 Acidification potential.
  - 1.3 Eutrophication potential.
  - 1.4 Ozone depletion potential.
  - 1.5 Smog potential.
- 2. The reference and project buildings shall utilize the same life cycle assessment tool.
- 3. The life cycle assessment tool shall be approved by the code official.
- 4. Building operational energy shall be included. For relocatable buildings, an average building operational energy shall be estimated to reflect potential changes in location, siting, and configuration by adding or subtracting modules, or function.
- 5. Building process loads shall be permitted to be included.
- 6. Maintenance and replacement schedules and actions for components shall be included in the assessment. For relocatable buildings, average transportation energy, material and waste generation associated with reuse of relocatable buildings shall be included in the assessment.

- 7. The full life cycle, from resource extraction to demolition and disposal, including but not limited to, onsite construction, maintenance and replacement, relocation and reconfiguration, and material and product embodied acquisition, process and transportation energy, shall be assessed.
  - **Exception:** Electrical and mechanical equipment and controls, plumbing products, fire detection and alarm systems, elevators and conveying systems shall not be included in the assessment.
- 8. The complete building envelope, structural elements, inclusive of footings and foundations, and interior walls, floors and ceilings, including interior and exterior finishes, shall be assessed to the extent that data are available for the materials being analyzed in the selected life cycle assessment tool.
- 9. The life cycle assessment shall conform to the requirements of ISO14044.

#### Delete without substitution:

**401.1 Scope and intent.** This chapter provides requirements for the development and maintenance of building and building sites to minimize negative environmental impacts and to protect, restore and enhance the natural features and environmental quality of the site.

#### Revise as follows:

<u>401.1</u> <u>401.2</u> Predesign site inventory and assessment. An inventory and assessment of the natural resources and baseline conditions of the building site shall be submitted with the construction documents. The inventory and assessment shall:

- 1. Determine the location of any protection areas identified in Section 402.1 that are located on, or adjacent to, the building site;
- 2. Determine whether, and to the degree to which, the native soils and hydrological conditions of the building site have been disturbed and altered by previous use or development;
- 3. Identify invasive plant species on the site for removal; and
- 4. Identify native plant species on the site.

## **Delete without substitution:**

**402.1 Protection by area.** Where *flood hazard areas*, surface water bodies or wetlands, conservation areas, parklands, agricultural lands or *greenfields* are located on, or adjacent to, a lot, the development of the lot as a building site shall comply with the provisions of Sections 402.2 through 402.8.

**402.2 Flood hazard areas.** For locations within *flood hazard areas*, unless compliance with Section 402.2.1 or Section 402.2.2 is required by Table 302.1, new buildings and structures and *substantial improvements* shall comply with Section 402.2.3.

## Revise as follows:

**402.2.1** <u>402.1</u> Flood hazard area preservation, general. Where this section is indicated to be applicable in Table 302.1, New buildings and structures, site disturbance, and development of land shall be prohibited within flood hazard areas.

**402.2.2 402.2 Flood hazard area preservation, specific**. Where this section is indicated to be applicable in Table 302.1, New buildings and structures, site disturbance, and development of land shall be prohibited within the specific flood hazard areas established pursuant to local land use authority.

**402.2.3 402.3 Development in flood hazard areas.** New buildings, structures and *substantial improvements* constructed in *flood hazard areas* shall be in compliance with Section 1612 of the *International Building Code* provided the lowest floors are elevated or dry floodproofed to not less than 1 foot (25 mm) above the elevation required by Section 1612 of the *International Building Code*, or the elevation established by the jurisdiction, whichever is higher.

**402.3 402.4 Surface water protection.** Where this section is indicated to be applicable in Table 302.1, Buildings and building site improvements shall not be located over, or located within a buffer as established by the jurisdiction, around or adjacent to oceans, lakes, rivers, streams and other bodies of water that support or could support fish, recreation or industrial use. The buffer shall be measured from the ordinary high-water mark of the body of water.

## **Exceptions:**

- Buildings and associated site improvements specifically related to the use of the water including, but not limited to, piers, docks, fish hatcheries, and habitat restoration facilities, shall be permitted where the impacts of the construction and location adjacent to or over the water on the habitat is mitigated.
- 2. Buildings and associated site improvements shall be permitted where a wetlands permit has been issued under a national wetlands permitting program or otherwise issued by the authority having jurisdiction.

**402.4 402.5 Wetland protection.** Buildings and building site improvements shall not be located within a wetland or within a buffer as established by the jurisdiction around a wetland.

**Exception:** Buildings and associated site improvements specifically related to the use of the wetland including, but not limited to, piers, docks, fish hatcheries, and habitat restoration facilities, shall be permitted where the impacts of the construction and location adjacent to or over the wetland on the habitat are mitigated.

**402.5** <u>402.6</u> Conservation area. Where this section is indicated to be applicable in Table 302.1, Site disturbance or development of land in or within 50 feet (15 240 mm) of any designated conservation area shall not be permitted.

**Exception:** Buildings and associated site improvements located in or within 50 feet (15 240 mm) of a conservation area shall be permitted where the building and associated site improvements serve a purpose related to the conservation area as determined by the authority that designated the conservation area.

402.6 402.7 Park land. Site disturbance of or development of land located within a public park shall not be permitted.

## **Exceptions:**

- 1. Buildings and site improvements shall be permitted to be located within a park where the building and site improvements serve a park-related purpose.
- 2. Park lands owned and managed by the Federal government shall be exempt from this prohibition.
- 3. Privately held property located within the established boundary of a park shall be exempt from this prohibition.

**402.7 402.8 Agricultural land.** Where this section is indicated to be applicable in Table 302.1, Buildings and associated site improvements shall not be located on land zoned for agricultural purposes.

**Exception:** Buildings and associated site improvements shall be permitted to be located on agriculturally zoned land where the building serves an agriculturally related purpose, including, but not limited to, primary residence, farmhouse, migrant workers housing, farm produce storage, processing and shipping.

**402.8 402.9 Greenfield sites.** Where this section is indicated to be applicable in Table 302.1, Site disturbance or development shall not be permitted on *greenfield* sites.

**Exception.** (No change to text of the exception.)

#### Delete without substitution:

**406.2 Construction waste.** Construction materials and waste and hardscape materials removed during site preparation shall be managed in accordance with Section 503.

#### Revise as follows:

**407.4 Preferred vehicle parking.** Where either Section 407.4.1 or 407.4.2 is indicated to be applicable in Table 302.1, parking is provided at a building site, shall comply with this section. Perferred parking spaces required by this section shall be those in the parking facility that are located on the shortest route of travel from the parking facility to a building entrance, but shall not take precedence over parking spaces that are required to be accessible in accordance with the *International Building Code*. Where buildings have multiple entrances with adjacent parking, parking spaces required by this section shall be dispersed and located near the entrances. Such parking spaces shall be provided with *approved* signage that specifies the permitted usage.

**409.1 Light pollution control**. Where this section is indicated to be applicable in Table 302.1, Uplight, light trespass, and glare shall be limited for all exterior lighting equipment as described in Sections 409.2 and 409.3.

**Exception:** Lighting used for the following exterior applications is exempt where equipped with a control device independent of the control of the nonexempt lighting:

- 1. Specialized signal, directional, and marker lighting associated with transportation.
- 2. Advertising signage or directional signage.
- 3. Lighting integral to equipment or instrumentation and installed by its manufacturer.
- 4. Theatrical purposes, including performance, stage, film production, and video production.
- 5. Athletic playing areas where lighting is equipped with hoods or louvers for glare control.
- 6. Temporary lighting.
- 7. Lighting for industrial production, material handling, transportation sites, and associated storage areas where lighting is equipped with hoods or louvers for glare control.
- 8. Theme elements in theme and amusement parks.
- 9. Roadway lighting required by governmental authorities.
- 10. Lighting used to highlight features of public monuments and registered landmark structures.
- 11. Lighting classified for and used in hazardous areas.
- 12. Lighting for swimming pools and water features.

#### Delete without substitution:

## SECTION 501 GENERAL

**501.1 Scope.** The provisions of this chapter shall govern matters related to building material conservation, resource efficiency and environmental performance.

#### Revise as follows:

## SECTION 501-502 CONSTRUCTION MATERIAL MANAGEMENT

**503.1** <u>502.1</u> Construction material and waste management plan. Not less than 50 percent of Nonhazardous construction waste shall be diverted from disposal except where other in accordance with the percentages are indicated in Table 302.1. A Construction Material and Waste Management Plan shall be developed and implemented to recycle or salvage construction materials and waste. The Construction Material and Waste Management Plan shall comply with all of the following:

- The location for collection, separation and storage of recyclable construction waste shall be indicated.
- 2. Materials to be diverted from disposal by efficient usage, recycling, reuse, manufacturer's reclamation, or salvage for future use, donation or sale shall be specified.
- 3. The percentage of materials to be diverted shall be specified and shall be calculated by weight or volume, but not both.
- 4. Receipts or other documentation related to diversion shall be maintained through the course of construction. Where requested by the *code official*, evidence of diversion shall be provided.

For the purposes of this section, construction materials and waste shall include all materials delivered to the site and intended for installation prior to the issuance of the certificate of occupancy, including related packaging. Construction and waste materials shall not include land-clearing debris, excavated soils and fill and base materials such as, but not limited to, topsoil, sand and gravel. Land-clearing debris shall include trees, stumps, rocks, and vegetation. Excavated soil, fill material and land-clearing debris shall be managed in accordance with Section 406.1.

#### Delete without substitution:

**601.3 Application.** Buildings and their associated building sites shall comply with Section 601.3.1 or Section 601.3.2.

## Revise as follows:

**601.3.1 601.3 Performance-based compliance.** Buildings designed on a performance basis shall comply with Sections 602, 608.6, 609, 610, and 611, and 903.

**601.3.2 601.4 Prescriptive-based compliance.** Buildings designed on a prescriptive basis shall comply with the requirements of Sections 605, 606, 607, 608, 609, 610, and 611 and 903.

## Delete without substitution:

**601.4 Minimum requirements.** Buildings shall be provided with metering complying with Section 603, and commissioning complying with Section 611. Where required in accordance with Section 604.1, building shall be provided with automated-demand response complying with Section 604.

### Revise as follows:

**603.1 Purpose.** Buildings that consume energy shall comply with Section 603. The purpose of this section is to provide requirements that will ensure that buildings are constructed or altered in a way that will provide the capability for their energy use, production and reclamation to be measured, monitored and reported. This includes the design of energy distribution systems so as to isolate load types, the installation of, or ability to install in the future meters, devices and a data acquisition system, and the installation of, or the ability to provide, public displays and other appropriate reporting mechanisms in the future.

All forms of energy delivered to the building and building site, produced on the building site or in the building and reclaimed at the building site or in the building shall be metered and all energy load types measured in accordance with this section.

**604.1 Establishing an open and interoperable automated demand-response (Auto-DR) infrastructure.** Where this section is indicated to be applicable in Table 302.1, bBuildings that contain heating, ventilating, air-conditioning (HVAC) or lighting systems shall comply with Sections 604.1 through 604.4. A building energy management and control system (EMCS) shall be provided and integrated with building HVAC systems controls and lighting systems controls to receive an open and interoperable automated demand response (Auto-DR) relay or Internet signal. Building HVAC and lighting systems and specific building energy-using components shall incorporate preprogrammed demand response strategies that are automated with a demand response automation Internet software client.

**Exception:** Auto-DR infrastructure is not required for the following:

- Buildings located where the electric utility or regional Independent System Operator (ISO) or Regional Transmission Operator (RTO) does not offer a demand response program to buildings regulated by this code.
- 2. Buildings with a peak electric demand not greater than 0.75 times that of the standard reference design.
- 3. Buildings that have incorporated onsite renewable energy generation to provide 20 percent or more of the building's energy demand.

#### Delete without substitution:

# SECTION 701 GENERAL

**701.1Scope.** The provisions of this chapter shall establish the means of conserving water, protecting water quality and providing for safe water consumption.

### Revise as follows:

# SECTION 701-702 FIXTURES. FITTINGS. EQUIPMENT AND APPLIANCES

**702.7 701.7 Municipal reclaimed water.** Where required by Table 302.1 and w Where municipal reclaimed water is accessible and allowed for such use by the laws, rules and ordinances applicable in the jurisdiction, it shall be supplied to water closets, water-supplied urinals, water-supplied trap primers and applicable industrial uses. A municipal reclaimed water supply shall be deemed accessible where the supply is not greater that 150 percent of the distance that the potable water supply is from the lot boundary or the supply is within 100 feet (30.5 m) of a potable water supply that serves the lot.

#### Delete without substitution:

**801.1 Scope and intent.** The provisions of this chapter are intended to provide an interior environment that is conducive to the health of building occupants.

## Revise as follows:

**801.2** <u>801.1</u> <u>Indoor air quality management plan required.</u> An indoor air quality management plan shall be developed. Such plan shall address the methods and procedures to be used during design and construction to obtain compliance with Sections 802 through 805.

**804.2 Post-construction, pre-occupancy baseline IAQ testing.** Where this section is indicated to be applicable in Table 302.1, and After all interior finishes are installed, the building shall be tested for indoor air quality and the testing results shall indicate that the levels of VOCs meet the levels detailed in Table 804.2 using testing protocols in accordance with ASTM D 6196, ASTM D 5466, ASTM D 5197, ASTM D6345, and ISO 7708. Test samples shall be taken in not less than one location in each 25,000 square feet (1860 m2) of floor area or in each contiguous floor area.

## **Exceptions:**

- 1. Group F, H, S and U occupancies shall not be required to comply with this section.
- 2. A building shall not be required to be tested where a similarly designed and constructed building as determined by the *code official*, for the same owner or tenant, has been tested for indoor air quality and the testing results indicate that the level of VOCs meet the levels detailed in Table 804.2.
- 3. Where the building indoor environment does not meet the concentration limits in Table 804.2 and the tenant does not address the air quality issue by mitigation and retesting, the building shall be flushed-out by supplying continuous ventilation with all air-handling units at their maximum outdoor air rate for at least 14 days while maintaining an internal temperature of at least 60°F (15.6°C), and relative humidity not higher than 60 percent. Occupancy shall be permitted to start 7 days after start of the flush-out, provided that the flush-out continues for the full 14 days.
- **807.1 Sound transmission and sound levels.** Where required by Table 302.1, Buildings and tenant spaces shall comply with the minimum sound transmission class and maximum sound level requirements of Sections 807.2 through 807.5.2.

**Exception:** The following buildings and spaces need not comply with this section:

- 1. Building or structures that have the interior environment open to the exterior environment.
- 2. Parking structures.
- 3. Concession stands and toilet facilities in Group A-4 and A-5 occupancies.

#### Revise as follows:

**1001.3 Compliance.** Alterations, repairs, additions and changes of occupancy to existing structures shall comply with <u>the those</u> provisions of this chapter <u>identified by the jurisdiction in</u> Table 302.1.

**Exception:** Where a tenant in a multi-tenant building does not have control within that tenant space of a complete system or item, compliance for that complete system or item shall not be required.

**1002.1 General.** Additions to any site-built building or structure shall comply with the select requirements of this code for new construction, as identified by the jurisdiction in Table 302.1. Any addition to a modular building that is relocated within or into a jurisdiction that is in compliance with requirements or approvals in effect at the time of its construction shall comply with Section 1002 of this code.

**1003.1 General.** Alterations to existing buildings and building systems shall be in accordance with the select provisions of this code, as identified by the jurisdiction in Table 302.1, for those assemblies, systems and components being altered. Unaltered portions, components and systems of the building, including relocated modular buildings, shall be in accordance with the provisions of the code in force at the time of their construction. Alterations shall not be made to an existing building or structure that will cause the existing building or structure to be in violation of any provisions of this code.

## Delete without substitution:

**1007.1General.** Sections 1007.2 and 1007.3 shall be mandatory and enforced only where specifically indicated by the jurisdiction in Table 302.1.

#### Revise as follows:

1007.1-1007.2 Evaluation and certification of existing buildings and building sites.

Where a permit application is accepted by a jurisdiction for the evaluation of an existing building and building site in accordance with the requirements of this code as applicable to a new project, and this code does not otherwise require compliance, evaluation shall be in accordance with the requirements of this section.

<u>1007.1.1</u> <u>1007.2.1</u> Certificate of compliance. Where compliance with the requirements of this code as applicable to a new building is verified by the code official for an existing building and building site, a certificate shall be issued indicating compliance to this code, as modified by the limitations contained in Sections <u>1007.1.2</u> <u>1007.2.2</u> through <u>1007.1.3.2</u> <u>1007.2.3.2</u>.

<u>1007.1.2</u> <u>1007.2.2</u> Specific exclusions. Where evidence of compliance is not available, existing buildings evaluated under Section <u>1007.1</u> <u>1007.2</u> shall not be subject to the requirements of Section 806 <u>where Section 806 has been selected by the jurisdiction in Table 302.1</u>. <u>Where, in Table 302.1</u>, the jurisdiction has required compliance with provisions of this code related to the project's construction phase, including Sections <u>401.1</u> <u>401.2</u>, 406.1, 406.2, <u>501</u> <u>502</u>, <u>502.1</u> <u>503.1</u> and 803.1, those portions of Section 405 related to the construction phase, and other sections as *approved* by the *code official*, shall not be required for buildings evaluated under Section 1007.2. Where buildings do not comply with the aforementioned sections, the certification shall specifically list the sections for which compliance has not been required or verified.

## Revise as follows:

**1101.3 Compliance.** Alterations and repairs to building sites shall comply with those provisions of this code <u>identified by the jurisdiction in Table 302.1</u>, unless provided otherwise in this chapter. Where differences occur between the provisions of this code and the provisions of other locally adopted land use, zoning or site development regulations, the provisions of the most restrictive code or regulation shall apply.

**1102.1 General.** Additions to any building site improvements shall comply with the select requirements of this code for new construction, as identified by the jurisdiction in Table 302.1. Unaltered portions of a building site shall be in accordance with the provisions of the code in force at the time of their construction. Where additions to a building, or additions to building site improvements result in the alteration of existing portions or improvements of the building site, those alterations shall comply with this section and Section 1103.

Additions to an existing building site shall be made to ensure the following:

- 1. Existing building site improvements together with the additional or expanded improvements are not less conforming to the provisions of this code than the existing building site was prior to the addition; and
- 2. Where additions to any building reduces, or requires alteration to, building site improvements, the alterations to the building site together with unaltered site improvements shall not be less conforming to the provisions of this code prior to the addition to the building or structure.

**1103.1 General.** Alterations to existing portions or site improvements on building sites shall be in accordance with <a href="mailto:the-select\_provisions">the-select\_provisions</a> of this code, as identified by the jurisdiction in Table <a href="mailto:302.1">302.1</a>, for those portions or building site improvements being altered. Unaltered portions and site improvements of the building site shall be in accordance with the provisions of the code in

force at the time of their construction. Alterations shall be such that the existing building site is no less conforming to the provisions of this code than the existing building site was prior to the alteration.

Unaltered portions and site improvements of a building site shall be in accordance with the provisions of the code in force at the time of their construction or preservation.

**Exception:** Where, in the opinion of the *code official*, there is no significant compromise of the intent of this code, the *code official* shall have the authority to approve materials and assemblies that perform in a manner that is at least the equivalent of those being replaced.

**1104.1 Conformance.** Where a change in the use or occupancy of a building or tenant space places it in a different division of the same group or occupancy or in a different group of occupancies, as determined in accordance with the provisions of the *International Building Code*, compliance with Section 1104.2 shall be required. Altered portions of, and additions to, existing buildings and existing building sites that are not a result of change of occupancy requirements, shall comply with Chapter 10 and this chapter.

**Exception:** Historic buildings that comply with Section 1105 shall not be required to comply with Section 1104.

**Reason:** The intent of this proposal is to encourage adoption of the IgCC by increasing the jurisdiction's flexibility as to which and how many requirements they may choose to enforce. The basic premise of this proposal is that all code sections (excluding the project electives in the appendix) become jurisdictional requirements that are available to be selected from Table 302.1. This proposal does not modify the technical content of the requirements.

In order for the IgCC to exist, it must be adopted. ICC has provided the following link which demonstrates that only 10 states have jurisdictions who have adopted the IgCC. This suggests that perhaps the IgCC must be modified in its approach in order to become more appealable to a broader array of sustainable goals, infrastructure and capacity. <a href="http://www.iccsafe.org/gr/Pages/adoptions.aspx">http://www.iccsafe.org/gr/Pages/adoptions.aspx</a>

The IgCC is set up in 3 tiers: A base code, jurisdictional requirements that the jurisdiction selects, and project electives to be selected by the applicant (if the appendix is adopted). Each tier adds an increased level of "green". This proposal turns the base code requirements into jurisdictional requirements, thereby increasing the list of options for jurisdictions to select from in Table 302.1. Chapter format and content do not change other than to tweak parts in order to reflect the conversion of all requirements to the table list. Some sections have been deleted; however, you will notice these sections are unnecessary because they are not comprised of requirements or other substantive content

By eliminating a base set of requirements it may appear that the IgCC loses its fervor and purpose, however, this proposal may actually provide an opportunity for many more to be able to adopt small portions of this code where they may not have been able to before.

In closing: greater flexibility may increase broader adoption, which will substantiate the continued development of this tool, and provide us the opportunity to help us to increase the health of people and the communities we live in.

Cost Impact: Will not increase the cost of construction

**Analysis:** This code change proposal addresses the scope and application of the International Green Construction Code. Therefore, the final action taken on this code change proposal will be limited to an advisory recommendation to the ICC Board of Directors who will determine the final disposition of this code change proposal in accordance with Section 1.3 of CP28, which stipulates that the ICC Board of Directors determines the scope of the I-Codes.

GG74-14: 302.1-PETRIE1168

# GG75-14 302.1

**Proponent:** Garrett Stone, Brickfield, Burchette, Ritts & Stone, representing Brickfield, Burchette, Ritts and Stone (gas@bbrslaw.com); Brian Dean (Brian.Dean@icfi.com); William Prindle (william.prindle@icfi.com); Maureen Guttman (mguttman@ase.org); Harry Misuriello (misuriello@verizon.net)

### Revise as follows:

**302.1 Requirements determined by the jurisdiction.** The jurisdiction shall indicate the following information in Table 302.1 for inclusion in its code adopting ordinance:

- 1. The jurisdiction shall indicate whether requirements for residential buildings, as indicated in Exception 1 to Section 101.3, are applicable by selecting "Yes" or "No" in Table 302.1. Where "Yes" is selected, the provisions of ICC 700 shall apply and the remainder of this code shall not apply provided that buildings complying under ICC 700 also demonstrate compliance with the applicable codes listed in Section 102.4.
- 2. Where the jurisdiction requires enhanced energy performance for buildings designed on a performance basis, the jurisdiction shall indicate a zEPI of 46 or less in Table 302.1 for each occupancy required to have enhanced energy performance.
- 3. Where "Yes" or "No" boxes are provided, the jurisdiction shall check the box to indicate "Yes" where that section is to be enforced as a mandatory requirement in the jurisdiction, or "No" where that section is not to be enforced as a mandatory requirement in the jurisdiction.

**Reason.** This proposal provides important clarification and direction to code users who comply via ICC 700 and to the code officials who must determine compliance. The current language of Section 302.1(1) exempts the project from "the remainder of [the IgCC]" when ICC 700 is selected. However, that does not and should not release the project from the requirements of Chapter 1, and specifically, Section 102.4. Section 102.4 requires all projects to comply with the applicable International Codes, irrespective of the compliance path selected. The proposed language makes it clear that the choice of ICC 700 as the compliance path does not exempt buildings from compliance with the rest of the applicable I-codes.

The IgCC should be written to promote utilization of the other I-codes regardless of the compliance path or alternative. To maintain the effectiveness and credibility of the IgCC, great care should be taken not to create loopholes or exceptions that would appear to exempt code users from complying with the fundamental building requirements contained in the International Codes.

Cost Impact: Will not increase the cost of construction

GG75-14: 302.1-STONE906

# **GG76-14**

202, 302.1, Table 302.1, 302.1.1, 601.3, 602.1, 602.1.1, 602.1.2, 602.1.2.1, Table 602.1.2.1, 602.1.2.2, Table 602.1.2.2, 602.1.2.3, 602.1.3, 602.2, 602.2.1, Table 602.2.1, 602.2.2, Table 602.2.2, 602.2.3, Table A106

THIS CODE CHANGE PROPOSAL IS ON THE AGENDA OF THE IgCC ENERGY/WATER CODE DEVELOPMENT COMMITTEE. SEE THE HEARING ORDER FOR THE IgCC ENERGY/WATER CODE DEVELOMPENT COMMITTEE.

**Proponent:** Brenda Thompson, Clark County Development Services, Las Vegas NV, representing ICC Sustainability, Energy & High Performance Code Action Committee

### Revise as follows:

- **601.3 Application.** Buildings and their associated building sites shall comply with Section 601.3.1 or Section 601.3.2. Where indicated in Table 302.1, buildings shall comply with Section 601.3.1.
- **602.1 Performance-based compliance.** Compliance for buildings and their sites to be designed on a performance basis shall be determined by predictive modeling in accordance with this section. Predictive modeling shall use source energy kBtu/sf-y unit measure based on compliance with Section 602.1.1 and CO2*e* emissions in Section 602.3. Where a building has mixed uses, all uses shall be included in the performance-based compliance.
- **602.1.2.2 Electric power.** In calculating the annual energy use index, electric energy used shall be consistent units by converting the electric power use at the utility meter or measured point of delivery to Btus and multiplying by the conversion factor in Table 602.1.2.1 based on the geographical location of the building.

# TABLE 602.1.2.2 602.2.2(2) U.S. AVERAGE BUILDING FUELS ENERGY CONVERSION FACTORS BY FUEL TYPE<sup>a</sup>

(Portions of table not shown remain unchanged.)

- **602.1.2.3** Nonrenewable energy. In calculating—the annual energy use index for fuel other than electrical power, energy use shall be converted to consistent units by multiplying the nonrenewable energy fossil fuel use at the utility meter or measured point of delivery to Btu's and multiplying by the conversion factor in Table 602.1.2.2. The conversion factor for energy sources not included in Table 602.1.2.2 shall be 1.1. Conversion factors for purchased district heating shall be 1.35 for hot water and 1.45 for steam. The conversion factor for district cooling shall be 0.33 times the value in Table 602.1.2.1 based on the EPA eGRID Sub- region in which the building is located.
- 602.1.1 602.2 zEPI-Performance modeling. Performance-based designs shall demonstrate an EUIp that complies with Equation 6-1. Where indicated in Table 302.1, the proposed design shall further reduce annual energy use by not less than the amount indicated in Table 302.1 as compared to the energy used by the standard reference design. a zEPI of not more than 51 as determined in accordance with Equation 6-1 for energy use reduction and shall demonstrate a CO2e emissions reduction in accordance with Section 602.2 and Equation 6-2 for CO2e.

zEPI = 57 × (EUIp/EUI)	EUlp < 90% x EUlb	(Equation 6-1)
` ' '		` .

where:

EUIp = the proposed energy use index in source kBtu/sf-y for the proposed design of the building and its site calculated in accordance with Section 602.1.2 602.2.1.

EUI <u>EUIb</u> = the base annual energy use index in source kBtu/sf-y for a baseline building and its site calculated in accordance with Section 602.1.2 602.2.1.

602.1.2 602.2.1 Base annual Annual energy use index. The proposed energy use index (EUIp) of the building and building site and the base annual energy use index (EUIb) shall be calculated in accordance with Equation 6-1 and Appendix G to ASHRAE 90.1, as modified by Sections 602.1.2.1 through 602.1.2.3 602.2.2. The annual energy use shall include all energy used for building functions and its anticipated occupancy.

**602.1.2.1 Modifications to Appendix G of ASHRAE 90.1. 602.2.2 Source energy.** The performance rating in Section G1.2 of ASHRAE 90.1 shall be based on <u>source</u> energy use converted to consistent units in accordance with <u>this section</u>—Sections—602.1.2.2 and 602.1.2.3, instead of energy cost.

Electric energy shall be converted to kBtus and multiplied by the source energy conversion factor in Table 602.2.2(1) based on the geographical location of the building. The source energy conversion factor for electricity generated by an *on-site renewable energy* system shall be 1.00. Fossil fuel energy shall be converted to kBtus and multiplied by the source energy conversion factors in Table 602.2.2(2). District cooling energy shall be converted to kBtu's, multiplied by 0.33, and then multiplied by the source energy conversion factor in Table 602.2.2(1) based on the geographical location of the building. District heating shall be converted to kBtus and multiplied by 1.35 for hot water and 1.45 for steam. All other energy shall be converted to kBtus and multiplied by 1.1.

# TABLE 602.1.2.1 602.2.2(1) ELECTRICITY GENERATION ENERGY CONVERSION FACTORS BY EPA eGRID SUB-REGION<sup>a</sup>

(Portions of table not shown remain unchanged.)

**602.1.3 602.2.3 Registered design professional in responsible charge of building energy simulation.** For purposes of this section, and where it is required that documents be prepared by a *registered design professional*, the *code official* is authorized to require the owner to engage and designate on the building permit application a *registered design professional* who shall act as the registered design professional in responsible charge of building energy simulation. Modelers engaged by the registered design professional in responsible charge of building energy simulation shall be certified by an *approved* accrediting entity. Where the circumstances require, the owner shall designate a substitute registered design professional in responsible charge of building energy simulation who shall perform the duties required of the original registered design professional in responsible charge of building energy simulation. The *code official* shall be notified in writing by the owner whenever the registered design professional in responsible charge of building energy simulation is changed or is unable to continue to perform the duties.

602.2.3 Annual direct and indirect CO2e emissions associated with onsite use of fossil fuels and purchased district energy. Emissions associated with the use of natural gas, fuel oil and, propane shall be calculated by multiplying the natural gas, fuel oil, and propane delivered to the building at the utility meter by the corresponding emission factors in Table 602.2.2. Emissions associated with fossil fuels not listed shall be calculated by multiplying the fossil fuel delivered to the building at the utility meter by 250. Emissions associated with purchased district—heating shall be calculated by multiplying the heating energy delivered to the building at the utility meter by 150 for hot water and steam, and for district cooling, the factors from Table 602.2.1—based on the EPA eGRID Sub-region in which the building is located.

**602.2 602.3 Annual direct and indirect CO<sub>2</sub>e emissions.** The CO<sub>2</sub>e emissions calculations for the building and building site shall be determined in accordance with Sections 602.2.1 and 602.2.2. The

emissions associated with the proposed design shall be less than or equal to the CO<sub>2</sub>e emissions associated with the standard reference design in accordance with Equation 6-2.

 $CO_2e$  pd  $\geq$  (zEPI ×  $CO_2e$  srbd)/57

(Equation 6-2)

where:

zEPI = the minimum score in accordance with Section 602.1.1.

 $CO_2e$  pd = emissions associated with the proposed design.

 $CO_2esrbd$  = emissions associated with the standard reference budget design in accordance with Section 602.1.2.

602.2.1 602.3.1 Onsite electricity. Emissions associated with use of electric power shall be based on electric power excluding any renewable or recovered waste energy covered under Section 602.2.1. Emissions shall be calculated by converting the electric power used by the building at the electric utility meter or measured point of delivery, to MWHs, and multiplying by the CO₂e conversion factor in Table 602.3.1 602.2.1 based on the EPA eGRID Sub-region in which the building is located.

# TABLE 602.2.1 602.3.1 ELECTRICITY EMISSION RATE BY EPA eGRID SUB-REGION<sup>a</sup>

(Portions of table not shown remain unchanged.)

602.2.2 602.3.2 Onsite nonrenewable energy. Emissions associated with the use of nonrenewable energy sources other than electrical power such as natural gas, fuel oil, and propane shall be calculated by multiplying the nonrenewable energy fossil fuel energy used by the building and its site at the utility meter by the national emission factors in Table 602.2.2 602.3.2 and the conversions required by this section. Emissions associated with fossil fuels not specified in Table 602.2.2 602.3.2 shall be calculated by multiplying the fossil fuel used by the building at the utility meter by 250. Emissions associated with purchased district energy shall be calculated by multiplying the energy used by the building at the utility meter by 150 for hot water and steam., and for district cooling, Emissions associated with purchased district cooling shall be calculated by multiplying the factors from Table 602.2.2 based on the EPA eGRID Sub-region in which the building is located.

# TABLE 602.2.2 602.3.2 FOSSIL FUEL EMISSION FACTORS

(Portions of table not shown remain unchanged.)

**Delete without substitution:** 

# **SECTION 202 DEFINITIONS**

**ZERO ENERGY PERFORMANCE INDEX (zEPI).** A scalar representing the ratio of energy performance of the proposed design compared to the average energy performance of buildings relative to a benchmark year.

## Revise as follows:

**302.1 Requirements determined by the jurisdiction.** The jurisdiction shall indicate the following information in Table 302.1 for inclusion in its code adopting ordinance:

1. The jurisdiction shall indicate whether requirements for residential buildings, as indicated in Exception 1 to Section 101.3, are applicable by selecting "Yes" or "No" in Table 302.1. Where "Yes" is selected, the provisions of ICC 700 shall apply and the remainder of this code shall not apply.

- 2. Where the jurisdiction requires enhanced energy performance for buildings designed on a performance basis, the jurisdiction shall indicate a zEPI of 46 or less-required minimum reduction in annual energy use in Table 302.1 for each occupancy required to have enhanced energy performance.
- 3. Where "Yes" or "No" boxes are provided, the jurisdiction shall check the box to indicate "Yes" where that section is to be enforced as a mandatory requirement in the jurisdiction, or "No" where that section is not to be enforced as a mandatory requirement in the jurisdiction.

TABLE 302.1
REQUIREMENTS DETERMINED BY THE JURISDICTION

Section	Section Title or Description and Directives	Jurisdictional Requirements
CHAPTER 6. EN	ERGY CONSERVATION, EFFICIENCY AND CO2e EMISSION RED	UCTION
302.1, 302.1.1, <u>602.2</u> <del>602.1</del>	zEPI of Jurisdictional Choice — The jurisdiction shall indicate a zEPI of 46 or less in each occupancy for which it intends to require Enhanced energy performance. Where the jurisdiction intends to require enhance energy performance for buildings designed on a performance basis, the jurisdiction shall indicate a required minimum reduction in annual energy use for such buildings of not less than 5 percent, as calculated in accordance with Section 602.2.	Occupancy: zEPI: Minimum reduction in energy use %
604.1	Automated demand response infrastructure	☐ Yes ☐ No

(Portions of table not shown remain unchanged.)

**302.1.1 zEPI of 46 or less Enhanced energy performance.** Where enhanced energy performance a zEPI of 46 or less is indicated by the jurisdiction in Table 302.1, buildings shall comply on a performance basis in accordance with Section601.3.1.

**Exception:** Buildings less than 25,000 square feet (2323 m2) in *total building floor area* pursuing compliance on a prescriptive basis in accordance with Section 601.3.2 shall be deemed to have a zEPI of 51 and shall not be required to comply with the zEPI of Jurisdictional Choice indicated by the jurisdiction in Table 302.1.

## Revise as follows:

TABLE A106
ENERGY CONSERVATION AND EFFICIENCY

SECTION	DESCRIPTION	MINIMUM NUMBER OF ELECTIVES REQUIRED AND ELECTIVES SELECTED	
A102.2	The jurisdiction shall indicate a number between and including 0 and up to and including 10 to establish the minimum total number of project electives that must be satisfied.		
A106.1	zEPI reduction project electives	□ <sub>Yes</sub> □ <sub>No</sub>	
A106.1	Project zEPI is at least 5 points performance is at least 3% lower than required by Table 302.1	1 elective	
A106.1	Project zEPLis at least 10 points performance is at least 6% lower than required by Table 302.1	2 electives	

SECTION	DESCRIPTION	MINIMUM NUMBER OF ELECTIVES REQUIRED AND ELECTIVES SELECTED	
A106.1	Project <del>zEPI is at least 15 points performance is at least 9%</del> lower than required by Table 302.1	3 electives	
A106.1	Project zEPI is at least 20 points performance is at least 12% lower than required by Table 302.1	4 electives	
A106.1	Project zEPI is at least 25 points performance is at least 15% lower than required by Table 302.1	5 electives	
A106.1	Project zEPI is at least 30 points performance is at least 18% lower than required by Table 302.1	6 electives	
A106.1	Project zEPI is at least 35 points performance is at least 21% lower than required by Table 302.1	7 electives	
A106.1	Project zEPI is at least 40 points performance is at least 24% lower than required by Table 302.1	8 electives	
A106.1	Project zEPI is at least 45 points performance is at least 27% lower than required by Table 302.1	9 electives	
A106.1	Project zEPI is at least 51 points performance is at least 31% lower than required by Table 302.1	10 electives	
A106.2	Mechanical systems project elective	□ <sub>Yes</sub> □ <sub>No</sub>	
A106.3	Service water heating	□ <sub>Yes</sub> □ <sub>No</sub>	
A106.4	Lighting systems	□ <sub>Yes</sub> □ <sub>No</sub>	
A106.5	Passive design	□ <sub>Yes</sub> □ <sub>No</sub>	
A106.6	Renewable energy systems—5 percent	□ <sub>Yes</sub> □ <sub>No</sub>	
A106.6	Renewable energy systems—10 percent	□ <sub>Yes</sub> □ <sub>No</sub>	
A106.6	Renewable energy systems—20 percent	☐ Yes ☐ No	

Reason: This proposal was submitted by the ICC Sustainability Energy and High Performance Code Action Committee (SEHPCAC). The SEHPCAC was established by the ICC Board of Directors to pursue opportunities to improve and enhance International Codes with regard to sustainability, energy and high performance as it relates to the built environment included, but not limited to, how these criteria relate to the International Green Construction Code (IgCC) and the International Energy Conservation Code (IECC). This includes both the technical aspects of the codes as well as the code content in terms of scope and application of referenced standards. In 2012 and 2013, the SEHPCAC has held six two-day open meetings and 50 workgroup calls, which included members of the SEHPCAC as well as any interested parties, to discuss and debate proposed changes and public comments. Related documentation and reports are posted on the SEHPCAC website at: http://www.iccsafe.org/cs/SEHPCAC/Pages/default.aspx.

The modeling path for demonstrating compliance with energy provisions in the IgCC provides design flexibility for projects meeting this code. The reference to ASHRAE 90.1 Appendix G was used in the first IgCC, and is the most widely used set of modeling rules for high performance buildings. This proposal considerably shortens Section 602 and simplifies the modeling requirements that were adopted in the 2012 IgCC and it removes the zEPI calculation step and reserves it for a proposed outcome-based compliance path. In addition, the proposal maintains the compromise source calculation that was developed and adopted in the 2012 IgCC code cycle.

Language has been added to give greater clarity as to how Chapter 6, and specifically Section 602, interacts with the jurisdictional electives for Enhanced Energy Performance in Section 302.

Cost Impact: Will not increase the cost of construction.

GG76-14: 302.1-THOMPSON940

# **GG77-14**

302.1, 408.3

**Proponent:** Jay Crandell, ARES Consulting, representing EPDM Roofing Association (jcrandell@aresconsulting.biz)

### Revise as follows:

**302.1 Requirements determined by the jurisdiction.** The jurisdiction shall indicate the following information in Table 302.1 for inclusion in its code adopting ordinance:

- 1. The jurisdiction shall indicate whether requirements for residential buildings, as indicated in Exception 1 to Section 101.3, are applicable by selecting "Yes" or "No" in Table 302.1. Where "Yes" is selected, the provisions of ICC 700 shall apply and the remainder of this code shall not apply.
- 2. Where the jurisdiction requires enhanced energy performance for buildings designed on a performance basis, the jurisdiction shall indicate a zEPI of 46 or less in Table 302.1 for each occupancy required to have enhanced energy performance.
- 3. Where "Yes" or "No" boxes are provided, the jurisdiction shall check the box to indicate "Yes" where that section is to be enforced as a mandatory requirement in the jurisdiction, or "No" where that section is not to be enforced as a mandatory requirement in the jurisdiction.

TABLE 302.1
REQUIREMENTS DETERMINED BY THE JURISDICTION

Section	Section Title or Description and Directives	Jurisdictional Requirements		
CHAPTER 4	CHAPTER 4. SITE DEVELOPMENT AND LAND USE			
402.2.1	Flood hazard area preservation, general	☐ Yes	□ No	
402.2.2	Flood hazard area preservation, specific	☐ Yes	□ No	
402.3	Surface water protection	☐ Yes	□ No	
402.5	Conservation area	☐ Yes	□ No	
402.7	Agricultural land	☐ Yes	□ No	
402.8	Greenfield sites	☐ Yes	☐ No	
407.4.1	High-occupancy vehicle parking	☐ Yes	☐ No	
407.4.2	Low-emission, hybrid and electric vehicle parking	☐ Yes	□ No	
408.3	Roof coverings solar reflectance and thermal emittance	□ <u>Yes</u>	□ <u>No</u>	
409.1	Light pollution control	☐ Yes	□ No	

(Portions of table not shown remain unchanged)

**408.3 Roof surfaces.** Where required by Table 302.1, not less than 75 percent of the roof surfaces of buildings and covered parking located in climate zones 1 through 3, as established in the *International Energy Conservation Code*, shall be a roof complying with Section 408.3.1; shall be covered with a vegetative roof complying with Section 408.3.2; or a combination of these requirements. The provisions of this section shall apply to roofs of structures providing shade to parking in accordance with Section 408.2.2 where located in climate zones 1 through 6.

**Exception:** Portions of roof surfaces occupied by the following shall be permitted to be deducted from the roof surface area required to comply with this section:

- 1. Solar thermal collectors.
- 2. Solar photovoltaic systems.
- 3. Roof penetrations and associated equipment.
- 4. Portions of the roof used to capture heat for building energy technologies.
- 5. Rooftop decks and rooftop walkways.

Reason: The urban heat island effect is an urban or "large metropolitan area" issue. It is not an issue that should categorically affect all cities, towns, counties, etc. within a given climate zone. The heat island effect is more appropriately understood as a matter of building population density. It is also potentially a matter of the mix of types of construction or building occupancy within a given urban setting since some of the building types composing the largest collective roof areas are generally exempted (e.g., most residential buildings). Therefore, there may be cities, townships, zip codes, or whole counties where building and population density is so low and will remain so for such a time that requiring reflective roof surfaces over the life of select buildings will have a negligible effect. Thus, the need for such provisions is best assessed on a city-by-city, town-by-town, and county-by-county basis rather than mandated unilaterally for the entire range of development conditions within a given climate zone or political jurisdiction. This approach will better ensure value decisions are made at the local level and help ensure that the intended value is realized where it's needed.

Cost Impact: Will not increase the cost of construction

**GG77-14: TABLE 302.1-CRANDELL 363** 

# **GG78-14**

302.1, 605.1.1

THIS CODE CHANGE PROPOSAL IS ON THE AGENDA OF THE IgCC ENERGY/WATER CODE DEVELOPMENT COMMITTEE. SEE THE HEARING ORDER FOR THE IgCC ENERGY/WATER CODE DEVELOMPENT COMMITTEE.

**Proponent:** Gregory Johnson, Greg Johnson Consulting, representing Coalition for Fair Energy Codes (gjohnsonconsulting@gmail.com)

### Revise as follows:

**605.1.1 Insulation and fenestration criteria.** Where required by Table 302.1, the building thermal envelope shall exceed the requirements of Tables C402.1.2 and C402.3 of the International Energy Conservation Code by not less than 10 percent. Specifically, for purposes of compliance with this code, each U-factor, C-factor, F-factor and SHGC in the specified tables shall be reduced by 10 percent to determine the prescriptive criteria for this code. In Sky Type "C" locations specified in Section 808.4, the skylights shall not exceed 5 percent of the building roof area.

### Revise as follows:

**302.1 Requirements determined by the jurisdiction.** The jurisdiction shall indicate the following information in Table 302.1 for inclusion in its code adopting ordinance:

- 1. The jurisdiction shall indicate whether requirements for residential buildings, as indicated in Exception 1 to Section 101.3, are applicable by selecting "Yes" or "No" in Table 302.1. Where "Yes" is selected, the provisions of ICC 700 shall apply and the remainder of this code shall not apply.
- 2. Where the jurisdiction requires enhanced energy performance for buildings designed on a performance basis, the jurisdiction shall indicate a zEPI of 46 or less in Table 302.1 for each occupancy required to have enhanced energy performance.
- 3. Where "Yes" or "No" boxes are provided, the jurisdiction shall check the box to indicate "Yes" where that section is to be enforced as a mandatory requirement in the jurisdiction, or "No" where that section is not to be enforced as a mandatory requirement in the jurisdiction.

# TABLE 302.1 REQUIREMENTS DETERMINED BY THE JURISDICTION

Section	Section Title or Description and Directives	Jurisdictional Requirements	
CHAPTER 6. ENERGY CONSERVATION, EFFICIENCY AND CO₂e EMISSION REDUCTION			
302.1, 302.1.1, 602.1	zEPI of Jurisdictional Choice – The jurisdiction shall indicate a zEPI of 46 or less in each occupancy for which it intends to require enhanced energy performance.	Occupancy: zEPI:	
604.1	Automated demand response infrastructure	☐ Yes	No
<u>605.1.1</u>	10% thermal envelope stringency increase	☐ Yes	No

(Portions of Table not shown remain unchanged)

**Reason:** Unlike other International codes, the provisions of the IECC are not scoped as minimum standards. This is verified through a simple check of the Section C101.3 intent provisions of the IECC where no reference to minimum requirements is made. Indeed, each cycle of the development of the IECC since the 2006 edition has sharply increased the stringency of the code.

The increased envelope stringency of the code has not come without policy costs and adoption delays. Other than the administrative provisions, no other requirements of the IECC are so frequently amended than the envelope provisions; very rarely are they made more restrictive.

Lagging adoptions of the 2012 IECC and its envelope provisions provide real world proof that the IECC, in the view of local jurisdictions, exceeds minimum standards. If it was a minimum standard the IECC would more likely be adopted in a timely fashion without the wide-spread amendments to its envelope provisions.

By automatically requiring a 10% increase in stringency over the 2015 IECC's envelope provisions, which are more stringent than those of the 2012 envelope provisions, the IGCC positions itself to be even less likely to be adopted. This does a disservice to the other important energy and environmental issues addressed by the code. It energizes more public resistance to the idea of green building regulation.

This proposal allows the local jurisdiction to assess the local public will for the increased inputs associated with sharply increased envelope provisions.

Where a jurisdiction is comfortable proposing the 10% increase in envelope stringency and its associated impacts it merely has to check the appropriate box. Where that increase jeopardizes the adoption and use of the IgCC the jurisdiction can select the other box.

Cost Impact: Will not increase the cost of construction

**GG78-14: TABLE 302.1-JOHNSON 107** 

## **GG79-14**

202 (New), 302.1, 407.4.3 (New)

**Proponent:** Steven Rosenstock, Edison Electric Institute, representing Edison Electric Institute (srosenstock@eei.org)

Add new definition as follows:

## SECTION 202 DEFINITIONS

ALTERNATIVE FUEL VEHICLE. A dedicated, flexible fuel, or dual-fuel vehicle designed to operate on at least one alternative fuel, such as biodiesel (B100), natural gas and liquid fuels domestically produced from natural gas, propane (liquefied petroleum gas), electricity, hydrogen, blends of 85 percent or more of methanol, denatured ethanol, other alcohols with gasoline or other fuels, coal-derived and domestically produced liquid fuels, fuels (other than alcohol) derived from biological materials, and P-Series fuels.

### Revise as follows:

**302.1 Requirements determined by the jurisdiction.** The jurisdiction shall indicate the following information in Table 302.1 for inclusion in its code adopting ordinance:

- 1. The jurisdiction shall indicate whether requirements for residential buildings, as indicated in Exception 1 to Section 101.3, are applicable by selecting "Yes" or "No" in Table 302.1. Where "Yes" is selected, the provisions of ICC 700 shall apply and the remainder of this code shall not apply.
- 2. Where the jurisdiction requires enhanced energy performance for buildings designed on a performance basis, the jurisdiction shall indicate a zEPI of 46 or less in Table 302.1 for each occupancy required to have enhanced energy performance.
- 3. Where "Yes" or "No" boxes are provided, the jurisdiction shall check the box to indicate "Yes" where that section is to be enforced as a mandatory requirement in the jurisdiction, or "No" where that section is not to be enforced as a mandatory requirement in the jurisdiction.

# TABLE 302.1 REQUIREMENTS DETERMINED BY THE JURISDICTION

Section	Section Title or Description and Directives	Jurisdictional Requirements	
	CHAPTER 4. SITE DEVELOPMENT AND LAND	USE	
402.2.1	Flood hazard area preservation, general	□Yes	□No
402.2.2	Flood hazard area preservation, specific	□Yes	□No
402.3	Surface water protection	□Yes	□No
402.5	Conservation	□Yes	□No
	area		
402.7	Agricultural	□Yes	□No
	land		
402.8	Greenfield	□Yes	□No
	sites		
407.4.1	High-occupancy vehicle parking	□Yes	□No
407.4.2	Low-emission, hybrid and electric vehicle	□Yes	□No
	parking		

407.4.3	Recharging / Refueling Station(s) for Alternative Fuel Vehicles	<u>□Yes</u>	□No
409.1	Light pollution control	□Yes	□No

(Portions of table not shown remain unchanged)

### Add new text as follows:

407.4.3 Alternative fuel vehicle refueling or recharging station. Where required by Table 302.1 and parking is provided for a building that has a total building floor area of more than 10,000 square feet (929 m) and that has an building occupant load greater than 100, at least one refueling or recharging station that can provide alternative fuel to not less than two alternative fuel vehicles shall be installed.

**Reason:** By adding a new option 407.4.3 for refueling / recharging stations to be provided for alternatively fueled vehicles, there will be more flexibility for building owners and more options for building occupants and/or guests that drive alternatively fueled vehicles.

Many buildings are already providing recharging or refueling stations to occupants as a "green" benefit. As shown in other parts of the code text, it is up to the authority having jurisdiction as to whether this would be a requirement, in addition to HOV parking or low emission hybrid, and electric vehicle parking.

The new definition ALTERNATIVEFUEL VEHICLE, along with these proposed changes, will improve the standard and allow for more options by the building owners and designers.

The definition was created by the US government as part of the Energy Policy Act of 1992 (EPACT 1992). It can be located at the following US Department of Energy web site: <a href="http://www.afdc.energy.gov/glossary.html">http://www.afdc.energy.gov/glossary.html</a>

The use of alternative fueled vehicles has been increasing dramatically over the past several years, as indicated by the fact that there are now over 150,000 plug-in electric vehicles (plug-in hybrids or all-electric) being driven on US roads today.

In addition, as shown in the *Wall Street Journal* article of November 5, 2013 entitled "More Commuters Go It Alone", the percentage of American workers age 16 and over who drive alone to work has <u>increased</u> from 64.4% in 1980 to 76.3% in 2012. Provisions in this code that encourage the use of such vehicles will have significant national benefits.

Cost Impact: Will increase the cost of construction

GG79-14: TABLE 302.1-ROSENSTOCK 492

# **GG80-14**

303, 303.1, 505.1, 505.1.1(NEW)

**Proponent:** David Collins, Preview Group, representing The American Institute of Architects (dcollins@preview-group.com)

### Delete without substitution:

# SECTION 303 WHOLE BUILDING LIFE CYCLE ASSESSMENT

### Revise as follows:

505.1 Material selection and properties. Building materials shall conform to Section 505.2.

## **Exceptions:**

- 1. Electrical, mechanical, plumbing, security and fire detection, and alarm equipment and controls, automatic fire sprinkler systems, elevators and conveying systems shall not be required to comply with Section 505.2.
- 2. Where a whole building life cycle assessment is performed in accordance with Section 303.1–505.1.1, compliance with Section 505.2 shall not be required.

### Revise as follows:

**303.1** <u>505.1.1</u> Whole building life cycle assessment. Where a whole building life cycle assessment is performed in accordance with Section 303.1, compliance with Section 505 shall not be required. The requirements for the execution of a whole building life cycle assessment shall be performed in accordance with the following:

- 1. The assessment shall demonstrate that the building project achieves not less than a 20-percent improvement in environmental performance for global warming potential and at least two of the following impact measures, as compared to a reference design of similar usable floor area, function and configuration that meets the minimum energy requirements of this code and the structural requirements of the *International Building Code*. For relocatable buildings, the reference design shall be comprised of the number of reference buildings equal to the estimated number of uses of the relocatable building.
  - 1.1. Primary energy use.
  - 1.2. Acidification potential.
  - 1.3. Eutrophication potential.
  - 1.4. Ozone depletion potential.
  - 1.5. Smog potential.
- 2. The reference and project buildings shall utilize the same life cycle assessment tool.
- 3. The life cycle assessment tool shall be approved by the code official.
- 4. Building operational energy shall be included. For relocatable buildings, an average building operational energy shall be estimated to reflect potential changes in location, siting, and configuration by adding or subtracting modules, or function.
- 5. Building process loads shall be permitted to be included.
- Maintenance and replacement schedules and actions for components shall be included in the
  assessment. For relocatable buildings, average transportation energy, material and waste
  generation associated with reuse of relocatable buildings shall be included in the
  assessment.
- 7. The full life cycle, from resource extraction to demolition and disposal, including but not limited to, onsite construction, maintenance and replacement, relocation and reconfiguration,

and material and product embodied acquisition, process and transportation energy, shall be assessed.

**Exception:** Electrical and mechanical equipment and controls, plumbing products, fire detection and alarm systems, elevators and conveying systems shall not be included in the assessment.

- 8. The complete building envelope, structural elements, inclusive of footings and foundations, and interior walls, floors and ceilings, including interior and exterior finishes, shall be assessed to the extent that data are available for the materials being analyzed in the selected life cycle assessment tool.
- 9. The life cycle assessment shall conform to the requirements of ISO 14044.

**Reason:** This change adds new section "505.1.1 Whole building life cycle assessment". Currently the LCA requirement is in section 303 and for clarity should be moved to the Chapter 5.

Cost Impact: Will not increase the cost of construction.

Analysis: The intent of the proposal is to move Section 303 to Section 505.1.

GG80-14:505.1.1 (NEW)-COLLINS394

# GG81-14 303, 303.1

**Proponent:** Hope Medina, representing Cherry Hills Village (hmedina@coloradocode.net); Craig Conner (craig.conner@mac.com)

Delete without substitution:

# SECTION 303 WHOLE BUILDING LIFE CYCLE ASSESSMENT

**Reason:** This section is vaguely defined, and lacks a minimum or a base case to compare the report to. The requirements or consequences do not go beyond preparing a complex report that has nothing to compare to. A whole building life cycle assessment is impractical. How is the end user going to demonstrate that the project has a 20% improvement in environmental performance for global warming potential?

environmental performance for global warming potential? The standard that has been referenced, ISO 14044 states in its Section 1 (Scope) "This International Standard is not intended for contractual or regulatory purposes or registration and certification." A building code is a regulation.

Cost Impact: Will not increase the cost of construction

GG81-14: 303-MEDINA1146

## **GG82-14**

## 303.1

**Proponent:** Paul Coats, American Wood Council, representing American Wood Council (pcoats@awc.org)

### Revise as follows:

**303.1 Whole building life cycle assessment.** Where a whole building life cycle assessment is performed in accordance with Section 303.1, compliance with Section 505 shall not be required. The requirements for the execution of a whole building life cycle assessment shall be performed in accordance with the following:

- 1. The assessment shall demonstrate that the building project achieves not less than a 20-percent improvement in environmental performance for global warming potential and at least two of the following impact measures, as compared to a reference design of similar usable floor area, function and configuration that meets the minimum energy requirements of this code and the structural requirements of the *International Building Code*. For relocatable buildings, the reference design shall be comprised of the number of reference buildings equal to the estimated number of uses of the relocatable building.
  - 1.1. Primary energy use.
  - 1.2. Acidification potential.
  - 1.3. Eutrophication potential.
  - 1.4. Ozone depletion potential.
  - 1.5. Smog potential.
- 2. The reference and project buildings shall utilize the same life cycle assessment tool.
- 32. The life cycle assessment tool shall be approved by the code official.
- 4<u>3. Building operational energy shall be included.</u> For relocatable buildings, an average building operational energy shall be estimated to reflect potential changes in location, siting, and configuration by adding or subtracting modules, or function.
- 5. Building process loads shall be permitted to be included.
- 64. Maintenance and replacement schedules and actions for components shall be included in the assessment. For relocatable buildings, average transportation energy, material and waste generation associated with reuse of relocatable buildings shall be included in the assessment.
- 7. The full life cycle, from resource extraction to demolition and disposal, including but not limited to, onsite construction, maintenance and replacement, relocation and reconfiguration, and material and product embodied acquisition, process and transportation energy, shall be assessed.

**Exception:** Electrical and mechanical equipment and controls, plumbing products, fire detection and alarm systems, elevators and conveying systems shall not be included in the assessment.

- 8. The complete building envelope, structural elements, inclusive of footings and foundations, and interior walls, floors and ceilings, including interior and exterior finishes, shall be assessed to the extent that data are available for the materials being analyzed in the selected life cycle assessment tool.
- 95. The life cycle assessment shall conform to the requirements of ISO 14044ASTM E2921.

## Add new standard(s) as follows:

### **ASTM**

ASTM E2921-13 Standard Practice for Minimum Criteria for Comparing Whole Building Life Cycle Assessments for Use with Building Codes and Rating Systems

**Reason:** Life Cycle Assessment, or LCA, involves assessing the various potential environmental impacts associated with using particular products or materials. This practice provides criteria to be applied irrespective of the assessment

(LCA) tool that is used when LCA is undertaken at the whole building level to compare a final whole building design to a reference building design.

The purpose of the new ASTM standard is to support the use of whole building Life Cycle Assessment (LCA) in this code by ensuring that comparative assessments of final whole building designs, relative to reference building designs, take account of the relevant building features, life cycle stages, and related activities in similar fashion for both the reference and final building designs of the same building.

The criteria do not deal with building occupant behavior, possible future changes in building function, building rehabilitation or retrofit, or other matters that cannot be foreseen or reasonably estimated at the design and/or permitting stage where this standard applies.

It is intended to provide an adequate framework which will ensure, as stated above, that any LCA is done in similar fashion and the output of the process is comparative, giving relative meaning to the results.

Whole building life cycle assessment is an alternative compliance path to the prescriptive material requirements in Chapter 5. Used in this manner, building operational energy should not be varied to achieve compliance. For this purpose, operational energy should be held constant as regulated by Chapter 6.

Cost Impact: Will not increase the cost of construction

**Analysis:** A review of the standards proposed for inclusion in the code, ASTM D2921-13 with regard to the ICC criteria for referenced standards (Section 3.6 of CP#28), will be posted on the ICC website on or before April 1, 2014.

GG82-14: 303.1-COATS732

# **GG83-14**

303.1, 505.1, 505.3(New)

**Proponent:** Matthew Dobson, Vinyl Siding Institute, representing Vinyl Siding Institute (mdobson@vinylsiding.org)

**505.1 Material selection and properties.** Building materials shall conform to Section 505.2  $\underline{\text{or}}$  Section 505.3

## Exceptions:

- 1. Electrical, mechanical, plumbing, security and fire detection, and alarm equipment and controls, automatic fire sprinkler systems, elevators and conveying systems shall not be required to comply with Section 505.2.
- Where a whole building life cycle assessment is performed in accordance with Section 303.1, compliance with Section 505.2 shall not be required.

#### Revise as follows:

**303.1** <u>505.3</u> Whole building life cycle assessment. Where a whole building life cycle assessment is performed in accordance with Section 303.1, compliance with Section 505 shall not be required. The requirements for the execution of a whole building life cycle assessment shall be performed in accordance with the following:

- 1. The assessment shall demonstrate that the building project achieves not less than a 20-percent improvement in environmental performance for global warming potential and at least two of the following impact measures, as compared to a reference design of similar usable floor area, function and configuration that meets the minimum energy requirements of this code and the structural requirements of the *International Building Code*. For relocatable buildings, the reference design shall be comprised of the number of reference buildings equal to the estimated number of uses of the relocatable building.
  - 1.1. Primary energy use.
  - 1.2. Acidification potential.
  - 1.3. Eutrophication potential.
  - 1.4. Ozone depletion potential.
  - 1.5. Smog potential.
- 2. The reference and project buildings shall utilize the same life cycle assessment tool.
- 3. The life cycle assessment tool shall be approved by the code official.
- 4. Building operational energy shall be included. For relocatable buildings, an average building operational energy shall be estimated to reflect potential changes in location, siting, and configuration by adding or subtracting modules, or function.
- 5. Building process loads shall be permitted to be included.
- 6. Maintenance and replacement schedules and actions for components shall be included in the assessment. For relocatable buildings, average transportation energy, material and waste generation associated with reuse of relocatable buildings shall be included in the assessment.
- 7. The full life cycle, from resource extraction to demolition and disposal, including but not limited to, onsite construction, maintenance and replacement, relocation and reconfiguration, and material and product embodied acquisition, process and transportation energy, shall be assessed.

**Exception:** Electrical and mechanical equipment and controls, plumbing products, fire detection and alarm systems, elevators and conveying systems shall not be included in the assessment.

8. The complete building envelope, structural elements, inclusive of footings and foundations, and interior walls, floors and ceilings, including interior and exterior finishes, shall be

assessed to the extent that data are available for the materials being analyzed in the selected life cycle assessment tool.

9. The life cycle assessment shall conform to the requirements of ISO 14044.

**Reason:** This change simply moves a material evaluation/requirement to the appropriate section of the code, Section 505 Material Selection. This change will offer options that already exist but makes the code flow more efficiently.

Cost Impact: Will not increase the cost of construction

GG83-14: 303.1-DOBSON891

## **GG84-14**

## 303.1

**Proponent:** Brenda Thompson, Clark County Development Services, Las Vegas, NV, representing SEHPCAC

### Revise as follows:

**303.1 Whole building life cycle assessment.** Where a whole building life cycle assessment is performed in accordance with Section 303.1, compliance with Section 505 shall not be required. The life cycle assessment shall conform to the requirements of ASTM E2921 and ISO 14044. The requirements for the execution of a whole building life cycle assessment shall be performed in accordance with the following:

- 1. The assessment shall demonstrate that the building project achieves not less than a 20-percent improvement in environmental performance for global warming potential and at least two of the following impact measures, as compared to a reference design of similar usable floor area, function and configuration that meets the minimum energy requirements of this code and the structural requirements of the *International Building Code*. For relocatable buildings, the reference design shall be comprised of the number of reference buildings equal to the estimated number of uses of the relocatable building.
  - 1.1. Primary energy use.
  - 1.2. Acidification potential.
  - 1.3. Eutrophication potential.
  - 1.4. Ozone depletion potential.
  - 1.5. Smog potential.
- 2. The reference and project buildings shall utilize the same life cycle assessment tool.
- 3. The life cycle assessment tool shall be approved by the code official.
- 4. Building operational energy shall be included. For relocatable buildings, an average building operational energy shall be estimated to reflect potential changes in location, siting, and configuration by adding or subtracting modules, or function.
- 5. Building process loads shall be permitted to be included.
- Maintenance and replacement schedules and actions for components shall be included in the
  assessment. For relocatable buildings, average transportation energy, material and waste
  generation associated with reuse of relocatable buildings shall be included in the
  assessment.
- 7. The full life cycle, from resource extraction to demolition and disposal, including but not limited to, onsite construction, maintenance and replacement, relocation and reconfiguration, and material and product embodied acquisition, process and transportation energy, shall be assessed.

**Exception:** Electrical and mechanical equipment and controls, plumbing products, fire detection and alarm systems, elevators and conveying systems shall not be included in the assessment.

- 8. The complete building envelope, structural elements, inclusive of footings and foundations, and interior walls, floors and ceilings, including interior and exterior finishes, shall be assessed to the extent that data are available for the materials being analyzed in the selected life cycle assessment tool.
- 9. The life cycle assessment shall conform to the requirements of ISO 14044.

## Add new standard(s) as follows:

#### **ASTM**

E2921-13 Standard Practice for Minimum Criteria for Comparing Whole Building Life Cycle
Assessments for Use with Building Codes and Ratings Systems

Reason: This proposal was submitted by the ICC Sustainability Energy and High Performance Code Action Committee (SEHPCAC). The SEHPCAC was established by the ICC Board of Directors to pursue opportunities to improve and enhance International Codes with regard to sustainability, energy and high performance as it relates to the built environment included, but not limited to, how these criteria relate to the International Green Construction Code (IgCC) and the International Energy Conservation Code (IECC). This includes both the technical aspects of the codes as well as the code content in terms of scope and application of referenced standards. In 2012 and 2013, the SEHPCAC has held six two-day open meetings and 50 workgroup calls, which included members of the SEHPCAC as well as any interested parties, to discuss and debate proposed changes and public comments. Related documentation and reports are posted on the SEHPCAC website at: http://www.iccsafe.org/cs/SEHPCAC/Pages/default.aspx.

Life Cycle Assessment, or LCA, involves assessing the various environmental impacts associated with using particular products or materials. ASTM E2921 was created with the specific intent that it be referenced in building codes. This standard provides criteria to be applied irrespective of the assessment (LCA) tool that is used when LCA is undertaken at the whole building level to compare a final whole building design to a reference building design.

The purpose ASTM E2921 is to support the use of whole building Life Cycle Assessment (LCA) in this code by ensuring that comparative assessments of final whole building designs relative to reference building designs take account of the relevant building features, life cycle stages, and related aspects in similar fashion for both the reference and final building designs of the same building.

The criteria do not deal with building occupant behavior, possible future changes in building function, building rehabilitation or retrofit, or other matters that cannot be foreseen or reasonably estimated at the design and/or permitting stage where this Practice applies.

The proposal is intended to provide an adequate framework that will ensure, as stated above, that any LCA is done in similar fashion and the output of the process is comparative, giving relative meaning to the results.

Cost Impact: Will not increase the cost of construction

Analysis: A review of the standard proposed for inclusion in the code, ASTM E2921-13, with regard to the ICC criteria for referenced standards (Section 3.6 of CP#28) will be posted on the ICC website on or before April 1, 2014.

GG84-14:303.1 #1-THOMPSON361

## **GG85-14**

## 303.1

**Proponent:** Brenda Thompson, Clark County Development Services, Las Vegas, NV, representing Chair, Sustainability, Energy & High Performance Building Code Action Committee (SEHPCAC)

### Revise as follows:

**303.1 Whole building life cycle assessment.** Where a whole building life cycle assessment is performed in accordance with Section 303.1, compliance with Section 505 shall not be required. The life cycle assessment shall conform to the requirements of ASTM E2921. The requirements for the execution of a whole building life cycle assessment shall be performed in accordance with the following:

- 1. The assessment shall demonstrate that the building project achieves not less than a 20-percent improvement in environmental performance for global warming potential and at least two of the following impact measures, as compared to a reference design of similar usable floor area, function and configuration that meets the minimum energy requirements of this code and the structural requirements of the *International Building Code*. For relocatable buildings, the reference design shall be comprised of the number of reference buildings equal to the estimated number of uses of the relocatable building.
  - 1.1. Primary energy use.
  - 1.2. Acidification potential.
  - 1.3. Eutrophication potential.
  - 1.4. Ozone depletion potential.
  - 1.5. Smog potential.
- The reference and project buildings shall utilize the same life cycle assessment tool.
- 23. The life cycle assessment tool shall be approved by the code official.
- <u>34.</u> Building operational energy shall be included. For relocatable buildings, an average building operational energy shall be estimated to reflect potential changes in location, siting, and configuration by adding or subtracting modules, or function.
- 5. Building process loads shall be permitted to be included.
- <u>46. Maintenance and replacement schedules and actions for components shall be included in the assessment.</u> For relocatable buildings, average transportation energy, material and waste generation associated with reuse of relocatable buildings shall be included in the assessment.
- 7. The full life cycle, from resource extraction to demolition and disposal, including but not limited to, onsite construction, maintenance and replacement, relocation and reconfiguration, and material and product embodied acquisition, process and transportation energy, shall be assessed. The complete building envelope, structural elements, inclusive of footings and foundations, and interior walls, floors and ceilings, including interior and exterior finishes, shall be assessed to the extent that data are available for the materials being analyzed in the selected life cycle assessment tool.

**Exception:** Electrical and mechanical equipment and controls, plumbing products, fire detection and alarm systems, elevators and conveying systems shall not be included in the assessment.

- 8. The complete building envelope, structural elements, inclusive of footings and foundations, and interior walls, floors and ceilings, including interior and exterior finishes, shall be assessed to the extent that data are available for the materials being analyzed in the selected life cycle assessment tool.
- 9. The life cycle assessment shall conform to the requirements of ISO 14044.

## Add new standard(s) as follows:

### **ASTM**

E2921-13 Standard Practice for Minimum Criteria for Comparing Whole Building Life Cycle Assessments for Use with Building Codes and Rating Systems.

Reason: The ASTM practice regarding whole building Life Cycle Assessment (LCA) provides criteria to be applied irrespective of the LCA tool that is used to compare a final whole building design to a reference building design. The criteria cover many of the 303.1 sub-clauses and those clauses could therefore be deleted from 303.1 if the ASTM practice is included as previously proposed. The affected clauses are identified above with strike through, followed in each case by identification of the relevant clause in the ASTM E2921.

The proposal as shown below contains references to the ASTM section numbers which contain the information that is being deleted from Section 303.1:

**303.1 Whole Building life cycle assessment**. Where a whole building life cycle assessment is performed in accordance with Section 303.1, compliance with Section 505 shall not be required. The requirements for the execution of a whole building life cycle assessment shall be performed in accordance with the following:

- 1. (No change)
- 2. The reference and project buildings shall utilize the same life cycle assessment tool. Required by ASTM Practice clause 6.4.2
- 3.2. The life cycle assessment tool shall be approved by the code official.
- 4.3. Building operational energy shall be included. For relocatable buildings, an average building operational energy shall be estimated to reflect potential changes in location, siting, and configuration by adding or subtracting modules, or function
- 5. Building process loads shall be permitted to be included. ASTM 6.2.3
- 6 4 Maintenance and replacement schedules and actions for components shall be included in the assessment. ASTM
   6.2.1 For relocatable buildings, average transportation energy, material and waste generation associated with reuse of relocatable buildings shall be included in the assessment.
- 7. The full life cycle, from resource extraction to demolition and disposal, including but not limited to, onsite construction maintenance and replacement, relocation and reconfiguration, and material and product embodied acquisition, process and transportation energy, shall be assessed. ASTM 6.2.1

**EXCEPTION:** Electrical and mechanical equipment and controls, plumbing products, fire detection and alarm systems, elevators and conveying systems shall not be included in the assessment. *ASTM 6.3.3* 

- 8. The complete building envelope, structural elements, inclusive of footings and foundations, and interior walls, floors and ceilings, including interior and exterior finishes, shall be assessed to the extent that data are available for the materials being analyzed in the selected life cycle assessment tool. ASTM 6.3.1 and 6.3.4
- 9. The life cycle assessment shall conform to the requirements of ISO 14044 .ASTM 4.1

Cost Impact: Will not increase the cost of construction.

**Analysis:** A review of the standard proposed for inclusion in the code, ASTM E2921-13with regard to the ICC criteria for referenced standards (Section 3.6 of CP#28), will be posted on the ICC website on or before April 1, 2014.

GG85-14:303.1 #2-THOMPSON362

# GG86-14

## 303.1

**Proponent:** Brenda Thompson, Clark County Development Services, Las Vegas, NV, representing SEHPCAC

#### Revise as follows:

**303.1 Whole building life cycle assessment.** Where a whole building life cycle assessment is performed in accordance with Section 303.1, compliance with Section 505 shall not be required. The requirements for the execution of a whole building life cycle assessment shall be performed in accordance with the following:

- 1. The assessment shall demonstrate that the building project achieves not less than a 20-percent improvement in environmental performance for global warming potential and at least two of the following impact measures, as compared to a reference design of similar usable floor area, function and configuration that meets the minimum energy requirements of this code and the structural requirements of the *International Building Code*. For relocatable buildings, the reference design shall be comprised of the number of reference buildings equal to the estimated number of uses of the relocatable building.
  - 1.1. Primary energy use.
  - 1.2. Acidification potential.
  - 1.3. Eutrophication potential.
  - 1.4. Ozone depletion potential.
  - 1.5. Smog potential.
- 2. The reference and project buildings shall utilize the same life cycle assessment tool.
- 3. The life cycle assessment tool shall be approved by the code official.
- 4. Building operational energy shall be included. For relocatable buildings, an average building operational energy shall be estimated to reflect potential changes in location, siting, and configuration by adding or subtracting modules, or function.
- 5. Building process loads shall be permitted to be included.
- Maintenance and replacement schedules and actions for components shall be included in the assessment. For relocatable buildings, average transportation energy, material and waste generation associated with reuse of relocatable buildings shall be included in the assessment.
- 7. The full life cycle, from resource extraction to demolition and disposal, including but not limited to, onsite construction, maintenance and replacement, relocation and reconfiguration, and material and product embodied acquisition, process and transportation energy, shall be assessed.

**Exception:** Electrical and mechanical equipment and controls, plumbing products, fire detection and alarm systems, elevators and conveying systems shall not be included in the assessment.

- 8. The complete building envelope, structural elements, inclusive of footings and foundations, and interior walls, floors and ceilings, including interior and exterior finishes, shall be assessed to the extent that data are available for the materials being analyzed in the selected life cycle assessment tool.
- 9. The life cycle assessment shall conform to the requirements of ISO 14044.
- 10. The reference service life of the reference building shall be not less than 60 years.

Reason: When the service life provisions were deleted from the body of the IgCC for the 2012 edition, it left the life cycle assessment provisions of Section 303.1 subject to major gaming. This proposal closes that gap by adding Item 10, which requires a design service life of not less than 60 years be used in the assessment. 60 years is generally accepted as a minimum for whole building life cycle assessment purposes. The proposed language was modified from the language that appeared in IgCC Public Version 2.0. Public Version 2.0 required that building service life be in

accordance with the service life provisions of former Section 505. That section required a minimum service life of 60 years, except where a building service life of 25 years was justified by community development plans and was approved by the code official. The minimum 60 year service life is also used in ASTM WK28938 (E2921), a new standard that is intended to be referenced in green and sustainable building codes and standards. Note that a minimum 60 year service life does not prohibit the use of a 75 year service life, which is used in ASHRAE 189.1.

This proposal was submitted by the ICC Sustainability Energy and High Performance Code Action Committee (SEHPCAC). The SEHPCAC was established by the ICC Board of Directors to pursue opportunities to improve and enhance International Codes with regard to sustainability, energy and high performance as it relates to the built environment included, but not limited to, how these criteria relate to the International Green Construction Code (IgCC) and the International Energy Conservation Code (IECC). This includes both the technical aspects of the codes as well as the code content in terms of scope and application of referenced standards. In 2012 and 2013, the SEHPCAC has held six two-day open meetings and 50 workgroup calls, which included members of the SEHPCAC as well as any interested parties, to discuss and debate proposed changes and public comments. Related documentation and reports are posted on the SEHPCAC website at: http://www.iccsafe.org/cs/SEHPCAC/Pages/default.aspx.

Cost Impact: Will not increase the cost of construction

GG86-14:303.1 #3-THOMPSON301

## **GG87-14**

## 303.1

**Proponent:** Mike Fischer, Kellen Company, representing Center for the Polyurethanes Industry (mfischer@kellencompany.com)

### Revise as follows:

**303.1 Whole building life cycle assessment.** Where a whole building life cycle assessment is performed in accordance with Section 303.1, compliance with Section 505 shall not be required. The requirements for the execution of a whole building life cycle assessment shall be performed in accordance with the following:

- 1. The assessment shall demonstrate that the building project achieves not less than a 20-percent improvement in environmental performance for global warming potential and at least two of the following impact measures, as compared to a reference design of similar usable floor area, function and configuration that meets the minimum energy requirements of this code and the structural requirements of the *International Building Code*. For relocatable buildings, the reference design shall be comprised of the number of reference buildings equal to the estimated number of uses of the relocatable building.
  - 1.1. Primary energy use.
  - 1.2. Acidification potential.
  - 1.3. Eutrophication potential.
  - 1.4. Ozone depletion potential.
  - 1.5. Smog potential.
- 2. The reference and project buildings shall utilize the same life cycle assessment tool.
- 3. The life cycle assessment tool shall be approved by the code official.
- 4. Building operational energy shall be included. The life cycle assessment shall include all regulated loads throughout the building operations life cycle stage. Building energy performance shall be determined in accordance with Appendix G of ASHRAE 90.1.

  Primary energy use savings and emissions avoidance for the project and reference designs shall be determined in accordance with ASHRAE 105. For relocatable buildings, an average building operational energy shall be estimated to reflect potential changes in location, siting, and configuration by adding or subtracting modules, or function.
- 5. Building process loads shall be permitted to be included.
- 6. Maintenance and replacement schedules and actions for components shall be included in the assessment. For relocatable buildings, average transportation energy, material and waste generation associated with reuse of relocatable buildings shall be included in the assessment.
- 7. The full life cycle, from resource extraction to demolition and disposal, including but not limited to, onsite construction, maintenance and replacement, relocation and reconfiguration, and material and product embodied acquisition, process and transportation energy, shall be assessed.

**Exception:** Electrical and mechanical equipment and controls, plumbing products, fire detection and alarm systems, elevators and conveying systems shall not be included in the assessment.

- 8. The complete building envelope, structural elements, inclusive of footings and foundations, and interior walls, floors and ceilings, including interior and exterior finishes, shall be assessed to the extent that data are available for the materials being analyzed in the selected life cycle assessment tool.
- 9. The life cycle assessment shall conform to the requirements of ISO 14044.

## Add new standard(s) as follows:

#### **ASHRAE**

# 105-2014 Standard Methods of Determining, Expressing and Comparing Buildings Energy Performance and Greenhouse Gas Emissions

Reason: The IgCC contains reference for building energy use and primary energy use savings without clear direction on how to determine the project versus reference designs. By linking the required valuation to the appropriate ASHRAE standards the IgCC will be able to provide a clear and consistent path to a proper evaluation of energy performance. Energy efficiency is one of most critical paths to sustainability; it is important that this component of sustainable construction be properly captured and appropriately evaluated. Appendix G of ASHRAE 90.1 is referenced in Chapter 6 for the determination of building energy use; including the standard in Chapter 3 ensures a consistent method. ASHRAE 105 is an appropriate means by which to determine primary energy savings and emissions reductions, via conversion factors from site energy to primary energy, and provides guidance on how to determine global warming potential.

Cost Impact: Will not increase the cost of construction

**Analysis:** A review of the standard proposed for inclusion in the code, ASHRAE 105, with regard to the ICC criteria for referenced standards (Section 3.6 of CP#28) will be posted on the ICC website on or before April 1, 2014.

GG87-14:303.1 #1-FISCHER714

## **GG88-14**

303.1, 303.1.1 (New), 303.1.1.1 (New), 303.1.2 (New), 303.1.2.1 (New)

**Proponent:** Mike Fischer, The Kellen Company, representing The Asphalt Roofing Manufacturers Association (mfischer@kellencompany.com)

#### Delete and substitute as follows:

**303.1 Whole building life cycle assessment.** Where a whole building life cycle assessment is performed in accordance with Section 303.1, compliance with Section 505 shall not be required. The requirements for the execution of a whole building life cycle assessment shall be performed in accordance with the following: Compliance with Section 505 shall not be required where a whole building life cycle assessment is performed in accordance with this Section, using an approved life cycle assessment tool.

- 1. The assessment shall demonstrate that the building project achieves not less than a 20percent improvement in environmental performance for global warming potential and at least
  two of the following impact measures, as compared to a reference design of similar usable
  floor area, function and configuration that meets the minimum energy requirements of this
  code and the structural requirements of the *International Building Code*. For relocatable
  buildings, the reference design shall be comprised of the number of reference buildings equal
  to the estimated number of uses of the relocatable building. The reference and project
  buildings shall utilize the same life cycle assessment tool.
  - 1.1. Primary energy use.
  - 1.2. Acidification potential.
  - 1.3. Eutrophication potential.
  - 1.4. Ozone depletion potential.
  - 1.5. Smog potential.
- 2. The reference and project buildings shall utilize the same life cycle assessment tool.
- 3. The life cycle assessment tool shall be approved by the code official.
- 4. Building operational energy shall be included. For relocatable buildings, an average building operational energy shall be estimated to reflect potential changes in location, siting, and configuration by adding or subtracting modules, or function.
- 5. Building process loads shall be permitted to be included.
- 6. Maintenance and replacement schedules and actions for components shall be included in the assessment. For relocatable buildings, average transportation energy, material and waste generation associated with reuse of relocatable buildings shall be included in the assessment.
- 7. The full life cycle, from resource extraction to demolition and disposal, including but not limited to, onsite construction, maintenance and replacement, relocation and reconfiguration, and material and product embodied acquisition, process and transportation energy, shall be assessed.
  - **Exception:** Electrical and mechanical equipment and controls, plumbing products, fire detection and alarm systems, elevators and conveying systems shall not be included in the assessment.
- 8. The complete building envelope, structural elements, inclusive of footings and foundations, and interior walls, floors and ceilings, including interior and exterior finishes, shall be assessed to the extent that data are available for the materials being analyzed in the selected life cycle assessment tool.
- 9. The life cycle assessment shall conform to the requirements of ISO 14044.

### Add new text as follows:

<u>303.1.1 Environmental performance.</u> The assessment shall demonstrate that the building project achieves not less than a 20-percent improvement in environmental performance for

global warming potential and at least two of the impact measures listed in Section 303.1.1.1, as compared to a reference design of similar usable floor area, function and configuration that meets the minimum energy requirements of this code and the structural requirements of the International Building Code.

<u>**303.1.1.1 Environmental impact measures.**</u> Environmental impact measures utilized in the assessment in Section 303.1.1 shall be selected <u>from the following:</u>

- 1. Primary energy use
- Acidification potential.
  - 3. Eutrophication potential.
- 4. Ozone depletion potential.
- Smog potential.

303.1.2 Life cycle assessment tool. The life cycle assessment shall conform to the requirements of ISO 14044. The reference and project buildings shall utilize the same life cycle assessment tool. The assessment shall be permitted to consider building process loads, and shall include the following elements:

- 1. Building operational energy.
- 2. Maintenance and replacement schedules and actions for components.
- 3. A full life cycle, from resource extraction to demolition and disposal, including but not limited to, onsite construction, maintenance and replacement, relocation and reconfiguration, and material and product embodied acquisition, process and transportation energy, shall be assessed.

**Exception:** Electrical and mechanical equipment and controls, plumbing products, fire detection and alarm systems, elevators and conveying systems shall not be included in the assessment.

- 4. The complete building envelope, structural elements, inclusive of footings and foundations, and interior walls, floors and ceilings, including interior and exterior finishes, shall be assessed to the extent that data are available for the materials being analyzed in the selected life cycle assessment tool
- 303.1.2.1 Relocatable buildings. For relocatable buildings, the reference design shall be comprised of the number of reference buildings equal to the estimated number of uses of the relocatable building. The assessment shall include average transportation energy, material and waste generation associated with reuse of relocatable buildings. The average building operational energy shall be estimated to reflect potential changes in location, siting, and configuration by adding or subtracting modules, or function.

**Reason:** The current requirements for a whole building assessment are not clearly organized. While recognizing there will be other proposals to modify the technical requirements in this section, this proposal is intended to improve the clarity of the requirements and simplify the interpretation of the code, without making any technical changes. The proposal reorganizes the provisions for the LCA tool, better outlines what elements are to be included, and combines the requirements for relocatable buildings into a separate section to improve code compliance.

Cost Impact: Will not increase the cost of construction

GG88-14:303.1 #2-FISCHER1117

# **GG89-14**

## 303.1

**Proponent:** Jonathan Humble, AIA, NCARB, LEED AP-BD&C American Iron and Steel Institute, representing the American Iron and Steel Institute (jhumble@steel.org)

### Revise as follows:

**303.1 Whole building life cycle assessment.** Where a whole building life cycle assessment is performed in accordance with Section 303.1, compliance with Section 505 shall not be required. The requirements for the execution of a whole building life cycle assessment shall be performed in accordance with the following:

- 1. The assessment shall demonstrate that the building project achieves not less than a 20-percent improvement in environmental performance for global warming potential and at least two of the following impact measures, as compared to a reference design of similar usable floor area, function and configuration that meets the minimum energy requirements of this code and the structural requirements of the *International Building Code*. For relocatable buildings, the reference design shall be comprised of the number of reference buildings equal to the estimated number of uses of the relocatable building.
  - 1.1 Primary energy use.
  - 1.2 Acidification potential.
  - 1.3 Eutrophication potential.
  - 1.4 Ozone depletion potential.
  - 1.5 Smog potential.
  - 1.6 Resource use, elements and fossil.
  - 1.7 Land use, including habitat alteration.
- 2. The reference and project buildings shall utilize the same life cycle assessment tool.
- 3. The life cycle assessment tool shall be approved by the code official.
- 4. Building operational energy shall be included. For relocatable buildings, an average building operational energy shall be estimated to reflect potential changes in location, siting, and configuration by adding or subtracting modules, or function.
- 5. Building process loads shall be permitted to be included.
- 6. Maintenance and replacement schedules and actions for components shall be included in the assessment. For relocatable buildings, average transportation energy, material and waste generation associated with reuse of relocatable buildings shall be included in the assessment.
- 7. The full life cycle, from resource extraction to demolition and disposal, including but not limited to, onsite construction, maintenance and replacement, relocation and reconfiguration, and material and product embodied acquisition, process and transportation energy, shall be assessed.

**Exception:** Electrical and mechanical equipment and controls, plumbing products, fire detection and alarm systems, elevators and conveying systems shall not be included in the assessment.

- 8. The complete building envelope, structural elements, inclusive of footings and foundations, and interior walls, floors and ceilings, including interior and exterior finishes, shall be assessed to the extent that data are available for the materials being analyzed in the selected life cycle assessment tool.
- 9. The life cycle assessment shall conform to the requirements of ISO 14044.

**Reason:** The current LCA provisions lack the basic categories for a complete assessment in order for these provisions to be called "whole building life cycle assessment". In this case, we are proposing that two additional categories be added in order for the LCA provisions to be more complete and consistent with the ISO 14040-series standards and the whole building LCA components of ASHRAE 189.1.

According to ISO 14044, Section 4.4.2.2, "The selection of impact categories shall reflect a comprehensive set of environmental issues related to the product system being studied, taking the goal and scope into consideration." Omitting land use, a main driver of biodiversity loss, and resource depletion, an important indicator of scarcity, does not fulfill the intent of the ISO standards for LCA. Further, ISO 14044, Section 4.4.2.2.1 references land use and the definition of impact categories as needed to conduct a complete environmental assessment:

"...LCI results other than mass and energy flow data included in an LCA (e.g. land use) shall be identified and their relationship to corresponding category indicators shall be determined. For most LCA studies, existing impact categories, category indicators or characterization models will be selected. However, in some cases existing impact categories, category indicators or characterization models are not sufficient to fulfill the defined goal and scope of the LCA, and new ones have to be defined..."

In view of the above we recommend that the two new categories be added in order to be consistent with the intent of LCA assessments.

#### Bibliography:

ISO, "14044 - Environmental management — Life cycle assessment — Requirements and guidelines, The International Organization for Standardization", Switzerland, 2006.

Cost Impact: Will increase the cost of construction

GG89-14: 303.1 #1-HUMBLE717

# **GG90-14**

## 303.1

**Proponent:** Jonathan Humble, AIA, NCARB, LEED AP-BD&C American Iron and Steel Institute, representing the American Iron and Steel Institute (jhumble@steel.org); Larry Williams, representing the Steel Framing Industry Association (Williams@steelframingassociation.org)

**303.1 Whole building life cycle assessment.** Where a whole building life cycle assessment is performed in accordance with Section 303.1, compliance with Section 505 shall not be required. The requirements for the execution of a whole building life cycle assessment shall be performed in accordance with the following:

- 1. The assessment shall demonstrate that the building project achieves not less than a 20-percent improvement in environmental performance for global warming potential and at least two of the following impact measures, as compared to a reference design of similar usable floor area, function and configuration that meets the minimum energy requirements of this code and the structural requirements of the *International Building Code*. For relocatable buildings, the reference design shall be comprised of the number of reference buildings equal to the estimated number of uses of the relocatable building.
  - 1.1 Primary energy use.
  - 1.2 Acidification potential.
  - 1.3 Eutrophication potential.
  - 1.4 Ozone depletion potential.
  - 1.5 Smog potential.
- 2. The reference and project buildings shall utilize the same life cycle assessment tool.
- 3. The life cycle assessment tool shall be approved by the code official.
- <u>2</u>4. Building operational energy shall be included. For relocatable buildings, an average building operational energy shall be estimated to reflect potential changes in location, siting, and configuration by adding or subtracting modules, or function.
- 35. Building process loads shall be permitted to be included.
- <u>46</u>. Maintenance and replacement schedules and actions for components shall be included in the assessment. For relocatable buildings, average transportation energy, material and waste generation associated with reuse of relocatable buildings shall be included in the assessment.
- <u>57</u>. The full life cycle, from resource extraction to demolition and disposal, including but not limited to, onsite construction, maintenance and replacement, relocation and reconfiguration, and material and product embodied acquisition, process and transportation energy, shall be assessed.

**Exception:** Electrical and mechanical equipment and controls, plumbing products, fire detection and alarm systems, elevators and conveying systems shall not be included in the assessment.

- 68. The complete building envelope, structural elements, inclusive of footings and foundations, and interior walls, floors and ceilings, including interior and exterior finishes, shall be assessed to the extent that data are available for the materials being analyzed in the selected life cycle assessment tool.
- 79. The life cycle assessment shall conform to the requirements of ISO 14044.

#### Reason

(Humble) The inclusion of undefined "tools" where no criteria is included is vague and will result in inconsistent enforcement. The building official will be faced with deciding between conflicting LCA results depending on which tool is selected, and without any guidance as to how to evaluate the tools. In addition, it is doubtful that any "tool" by itself can meet the requirements of ISO standards that require critical review and an iterative process to assess the data.

Only a full LCA in compliance with the ISO standards is sufficient. There are software tools that can assist an LCA practitioner, but none that are appropriate to be included in a building code to demonstrate full compliance with ISO standards. The language in the code already requires compliance with ISO14044.

Deleting items 2 and 3 of this section will clarify what is required and reduce or eliminate the potential for conflicting results. Further, Section 105 "Approvals" remains an option for the building official to enforce at any time and for any subsequent section, therefore we question the need to duplicate what is already clearly defined in Section 105.

(Williams) The inclusion of undefined "tools" for which no criteria is included is vague and will result in inconsistent enforcement. The building official will be faced with deciding between conflicting LCA results depending on which tool is selected, and without any guidance as to how to evaluate the tools.

In addition, it is doubtful that any "tool" by itself can meet the requirements of ISO standards that require critical review and an iterative process to assess the data. Only a full LCA in compliance with the ISO standards is sufficient. There are software tools that can assist an LCA practitioner, but none that are appropriate by themselves to demonstrate full compliance with ISO standards.

The language in the code already requires compliance with ISO14044. Deleting items 2 and 3 of this section will clarify what is required and reduce or eliminate the potential for conflicting results.

Cost Impact: Will not increase the cost of construction

GG90-14:303.1 #2-HUMBLE718

# GG91-14 303.1

**Proponent:** Jonathan Humble, AIA, NCARB, LEED AP-BD&C American Iron and Steel Institute, representing the American Iron and Steel Institute (jhumble@steel.org)

**303.1 Whole building life cycle assessment.** Where a whole building life cycle assessment is performed in accordance with Section 303.1, compliance with Section 505 shall not be required. The requirements for the execution of a whole building life cycle assessment shall be performed in accordance with the following:

- 1. The assessment shall demonstrate that the building project achieves not less than a 20-percent improvement in environmental performance for global warming potential and at least two of the following impact measures, as compared to a reference design of similar usable floor area, function and configuration that meets the minimum energy requirements of this code and the structural requirements of the *International Building Code*. For relocatable buildings, the reference design shall be comprised of the number of reference buildings equal to the estimated number of uses of the relocatable building.
  - 1.1 Primary energy use.
  - 1.2 Acidification potential.
  - 1.3 Eutrophication potential.
  - 1.4 Ozone depletion potential.
  - 1.5 Smog potential.
- 2. The reference and project buildings shall utilize the same life cycle assessment tool.
- 3. The life cycle assessment tool shall be approved by the code official.
- 4. Building operational energy shall be included. For relocatable buildings, an average building operational energy shall be estimated to reflect potential changes in location, siting, and configuration by adding or subtracting modules, or function.
- 5. Building process loads shall be permitted to be included.
- Maintenance and replacement schedules and actions for components shall be included in the assessment. For relocatable buildings, average transportation energy, material and waste generation associated with reuse of relocatable buildings shall be included in the assessment.
- 7. The full life cycle, from resource extraction to demolition and disposal, including but not limited to, onsite construction, maintenance and replacement, relocation and reconfiguration, and material and product embodied acquisition, process and transportation energy, shall be assessed.

**Exception:** Electrical and mechanical equipment and controls, plumbing products, fire detection and alarm systems, elevators and conveying systems shall not be included in the assessment.

- 8. The complete building envelope, structural elements, inclusive of footings and foundations, and interior walls, floors and ceilings, including interior and exterior finishes, shall be assessed to the extent that data are available for the materials being analyzed in the selected life cycle assessment tool.
- 9. The life cycle assessment shall conform to the requirements of ISO 14044.

**Reason:** This broad exception includes items that may have a substantive impact on the LCA results. We feel that it is time for those materials to make their debut into the LCA analysis as a result of progress with green and sustainable programs and standards in the market today which include all building components.

According to ISO 14044, Section 4.2.3.3.1, "The deletion of life cycle stages, processes, inputs or outputs are only permitted if it does not significantly change the overall conclusions of the study. Any decisions to omit life cycle stages, processes, inputs or outputs shall be clearly stated, and the reasons and implications for their omission shall be explained."

Decisions regarding cut-off criteria must be made in accordance with the requirements of ISO 14044, Section 4.2.3.3.3.

For a comparison of two different buildings, which may have significantly different operational energy impacts, the exclusion of energy-consuming systems from the study boundary should only be made if the systems are identical or are demonstrated to not significantly change the study conclusions if omitted. In view of the above we propose that the exception be deleted without substitution.

Cost Impact: Will not increase the cost of construction

GG91-14 : 303.1 #3-HUMBLE720

## **GG92-14**

## 303.1

**Proponent:** Jonathan Humble, AIA, NCARB, LEED AP-BD&C American Iron and Steel Institute, representing the American Iron and Steel Institute (jhumble@steel.org)

**303.1 Whole building life cycle assessment.** Where a whole building life cycle assessment is performed in accordance with Section 303.1, compliance with Section 505 shall not be required. The requirements for the execution of a whole building life cycle assessment shall be performed in accordance with the following:

- 1. The assessment shall demonstrate that the building project achieves not less than a 20-percent improvement in environmental performance for global warming potential and at least two of the following impact measures, as compared to a reference design of similar usable floor area, function and configuration that meets the minimum energy requirements of this code and the structural requirements of the *International Building Code*. For relocatable buildings, the reference design shall be comprised of the number of reference buildings equal to the estimated number of uses of the relocatable building.
  - 1.1 Primary energy use.
  - 1.2 Acidification potential.
  - 1.3 Eutrophication potential.
  - 1.4 Ozone depletion potential.
  - 1.5 Smog potential.
- 2. The reference and project buildings shall utilize the same life cycle assessment tool.
- 3. The life cycle assessment tool shall be approved by the code official.
- 4. Building operational energy shall be included. For relocatable buildings, an average building operational energy shall be estimated to reflect potential changes in location, siting, and configuration by adding or subtracting modules, or function.
- 5. Building process loads shall be permitted to be included.
- Maintenance and replacement schedules and actions for components shall be included in the assessment. For relocatable buildings, average transportation energy, material and waste generation associated with reuse of relocatable buildings shall be included in the assessment.
- 7. The full life cycle, from resource extraction to demolition and disposal, including but not limited to, onsite construction, maintenance and replacement, relocation and reconfiguration, and material and product embodied acquisition, process and transportation energy, shall be assessed.

**Exception:** Electrical and mechanical equipment and controls, plumbing products, fire detection and alarm systems, elevators and conveying systems shall not be included in the assessment.

- 8. The complete building envelope, structural elements, inclusive of footings and foundations, and interior walls, floors and ceilings, including interior and exterior finishes, shall be assessed to the extent that data are available for the materials being analyzed in the selected life cycle assessment tool.
- 9. The life cycle assessment shall conform to the requirements of ISO 14044.

**Reason:** Any exclusions of building components or materials must be made in accordance with ISO 14044. According to ISO 14044, Section 4.2.3.3.1, "The deletion of life cycle stages, processes, inputs or outputs are only permitted if it does not significantly change the overall conclusions of the study." Decisions regarding cut-off criteria must be made in accordance with the requirements of ISO 14044, Section 4.2.3.3.3.

To allow exclusions of materials from the LCA scope for the sole reason that they are not included in a particular LCA tool is not justifiable and could result in an incomplete LCA that does not comply with the ISO 14040-series standards

In view of the above we propose that Subsection#8 be modified as shown.

Cost Impact: Will not increase the cost of construction

GG92-14: 303.1 #4-HUMBLE721

## **GG93-14**

303.1, 303.2 (New), Table 303.2 (New)

**Proponent:** Proponent: Jonathan Humble, AIA, NCARB, LEED AP-BD&C American Iron and Steel Institute, representing the American Iron and Steel Institute (jhumble@steel.org)

## Revise as follows:

**303.1 Whole building life cycle assessment.** Where a whole building life cycle assessment is performed in accordance with Section 303.1, compliance with Section 505 shall not be required. The requirements for the execution of a whole building life cycle assessment shall be performed in accordance with the following:

- 1. The assessment shall demonstrate that the building project achieves not less than a 20-percent improvement in environmental performance for global warming potential and at least two of the following impact measures, as compared to a reference design of similar usable floor area, function and configuration that meets the minimum energy requirements of this code and the structural requirements of the *International Building Code*. For relocatable buildings, the reference design shall be in accordance with Section 303.2.shall be comprised of the number of reference buildings equal to the estimated number of uses of the relocatable building.
  - 1.1 Primary energy use.
  - 1.2 Acidification potential.
  - 1.3 Eutrophication potential.
  - 1.4 Ozone depletion potential.
  - 1.5 Smog potential.
- 2. The reference and project buildings shall utilize the same life cycle assessment tool.
- 3. The life cycle assessment tool shall be approved by the code official.
- 4. Building operational energy shall be included. For relocatable buildings, an average building operational energy shall be estimated to reflect potential changes in location, siting, and configuration by adding or subtracting modules, or function.
- 5. Building process loads shall be permitted to be included.
- 6. Maintenance and replacement schedules and actions for components shall be included in the assessment. For relocatable buildings, average transportation energy, material and waste generation associated with reuse of relocatable buildings shall be included in the assessment.
- 7. The full life cycle, from resource extraction to demolition and disposal, including but not limited to, onsite construction, maintenance and replacement, relocation and reconfiguration, and material and product embodied acquisition, process and transportation energy, shall be assessed.
  - **Exception:** Electrical and mechanical equipment and controls, plumbing products, fire detection and alarm systems, elevators and conveying systems shall not be included in the assessment.
- 8. The complete building envelope, structural elements, inclusive of footings and foundations, and interior walls, floors and ceilings, including interior and exterior finishes, shall be assessed to the extent that data are available for the materials being analyzed in the selected life cycle assessment tool.
- The life cycle assessment shall conform to the requirements of ISO 14044.

### Add new text as follows:

<u>303.2 Reference Building Design.</u> The reference building design shall be determined in accordance with this section and the specifications in Table 303.2. The reference building shall be similar usable floor area, function and configuration that meets the minimum energy requirements of this code and the structural requirements of the *International Building Code*. For relocatable

<u>buildings</u>, the reference <u>design shall</u> be comprised of the number of reference <u>buildings</u> equal to the estimated number of uses of the relocatable <u>building</u>.

TABLE 303.2
SPECIFICATIONS FOR THE PROPOSED AND REFERECE BUILDING DESIGNS

	ONS FOR THE PROPOSED AND REFER	
BUILDING	REFERENCE BUILDING DESIGN	PROPOSED DESIGN
COMPONENT		
<u>CHARACTERISTICS</u>		
Floor Areas	As required to provide the same usable	As proposed
	floor area as the proposed design.	
Story Heights	As required to provide the same clear	As proposed
	height between stories as the	
	proposed design.	
Building Envelope and	The reference building design shall	As proposed
Structural Systems	assume baseline materials and	
	constructions designed to meet the	
	structural requirements of the same	
	edition of the International Building	
	Code used for the proposed design.	
	The assembly areas and mass of the	
	reference building materials required to	
	meet these structural requirements	
	shall match those entered in the Life	
	Cycle Assessment tool.	
Use Phase Energy	Use Phase energy shall be determined	As determined by the predictive
Consumption	by one of the following methods:	modeling used to show compliance
Consumption	Predictive modeling of the	with Section 602.1.1 when
	reference building in accordance with	performance-based compliance is
	the International Energy Conservation	used or by a methodology
	Code assuming the reference building	approved by the code official when
	just meets the prescriptive	prescriptive-based compliance is
	requirements of that code.	used.
	Using the energy use per square	Exception: An assumed 10%
	foot of buildings of the same principal	reduction in energy use from the
	activity from a nationally recognized	reference building design shall be
	building energy consumption survey	permitted if prescriptive-based
	database such as the Commercial	compliance is used.
	Buildings Energy Consumption	oomphanoo le acca.
	Database (CBECS)	
	3. Using the energy use per square	
	foot determined by predictive modeling	
	of a similar building chosen from a set	
	of buildings intended to be	
	representative of existing building	
	stock as maintained by a nationally	
	recognized program such as the US	
	DOE Commercial Reference Building	
	Models of the National Building Stock.	

**Reason:** The purpose of Life Cycle Assessment is to accurately evaluate the impacts of alternate construction approaches relative to those of a baseline construction so that a level of confidence that impacts have been minimized is achieved for a given building. Theoretically, the baseline construction should represent a building that was likely to have been built had environmental impacts not been a primary concern beyond normal statutory considerations. This is the intent of the IgCC's implementation of LCA. However, the current provisions do not provide sufficient direction to ensure that this intent is fulfilled. It is the purpose of this proposal to provide that direction in a fashion consistent with other parts of the code.

This proposal utilizes the same approach at the IECC to evaluate energy performance relative to a baseline. The main difference being that instead of energy use, the impact categories of 303.1 provide the metrics being optimized. It provides a dedicated new section, 303.2, to contain the existing reference building design requirements.

Once the baseline construction is chosen, a pseudo-design using the materials of that construction can be performed in the context of the modern applicable code and the results of this design used for the baseline LCA. Table 302.2 provides guidelines used to conduct this pseudo-design. This table also allows for the designer to take advantage of strategies used to reduce the building size, and thus the environmental impact, by optimizing floor area and story height. Innovative structural designs which optimize usable area and story height are more favorably represented by comparing against a slightly larger reference building design. This is accomplished when the larger assembly areas of the reference building design are entered into in the LCA tool as required by the table.

Table 303.2 also provides an appropriate methodology to determine the operational energy effects over the building life cycle in the LCA results. No guidance at all is provided in the current IgCC in this respect. This represents a large potential inaccuracy since research has shown that the operational energy effects for most buildings are far greater than the one-time impacts experienced due to construction. There has been much research done on energy use of the existing building stock by the US government and the methodology presented in the table allows the designer to utilize that research to determine the operational energy use of the reference building design as opposed to having to guess it. This will result in far more accurate LCA results. In general, using the predictive modeling used to determine energy efficiency compliance is the best way to estimate the operational energy of the proposed building but the table also allows for a default 15% reduction in energy use when prescriptive-path compliance is used. This reduction is a conservative value but the proposal allows for other methods approved by the code official as well.

Cost Impact: Will not increase the cost of construction

GG93-14:303.1 #5-HUMBLE722

## **GG94-14**

202 (New), 303.1, 303.2 (New), Table 303.2 (New), 303.2.1 (New)

**Proponent:** Jay Johnson, Thomas Associates, Inc. / Metal Building Manufacturers Association, representing Thomas Associates, Inc., representing the Metal Building Manufacturers Association (jjohnson@thomasamc.com)

#### Revise as follows:

**303.1 Whole building life cycle assessment.** Where a whole building life cycle assessment is performed in accordance with Section 303.1, compliance with Section 505 shall not be required. The requirements for the execution of a whole building life cycle assessment shall be performed in accordance with the following:

- 1. The assessment shall demonstrate that the building project achieves not less than a 20-percent improvement in environmental performance for global warming potential and at least two of the following impact measures, as compared to a reference design <u>as specified in Section 303.2.</u> of similar usable floor area, function and configuration that meets the minimum energy requirements of this code and the structural requirements of the *International Building Code*. For relocatable buildings, the reference design shall be comprised of the number of reference buildings equal to the estimated number of uses of the relocatable building.
  - 1.1. Primary energy use.
  - 1.2. Acidification potential.
  - 1.3. Eutrophication potential.
  - 1.4. Ozone depletion potential.
  - 1.5. Smog potential.
- 2. The reference and project buildings shall utilize the same life cycle assessment tool.
- 3. The life cycle assessment tool shall be approved by the code official.
- 4. Building operational energy shall be included. For relocatable buildings, an average building operational energy shall be estimated to reflect potential changes in location, siting, and configuration by adding or subtracting modules, or function.
- 5. Building process loads shall be permitted to be included.
- 6. Maintenance and replacement schedules and actions for components shall be included in the assessment. For relocatable buildings, average transportation energy, material and waste generation associated with reuse of relocatable buildings shall be included in the assessment.
- 7. The full life cycle, from resource extraction to demolition and disposal, including but not limited to, onsite construction, maintenance and replacement, relocation and reconfiguration, and material and product embodied acquisition, process and transportation energy, shall be assessed.

**Exception:** Electrical and mechanical equipment and controls, plumbing products, fire detection and alarm systems, elevators and conveying systems shall not be included in the assessment.

- 8. The complete building envelope, structural elements, inclusive of footings and foundations, and interior walls, floors and ceilings, including interior and exterior finishes, shall be assessed to the extent that data are available for the materials being analyzed in the selected life cycle assessment tool.
- 9. The life cycle assessment shall conform to the requirements of ISO 14044.

### Add text as follows:

303.2 Reference Building Design. The reference building design shall be determined in accordance with this section and the specifications in Table 303.2. The reference building shall meet

the minimum energy requirements of this code and the structural requirements of the *International Building Code*. For relocatable buildings, the reference design shall be comprised of the number of reference buildings equal to the estimated number of uses of the relocatable building.

TABLE 303.2
SPECIFICATIONS FOR THE PROPOSED AND REFERENCE BUILDING DESIGNS

SPECIFICATIONS FOR THE PROPOSED AND REFERENCE BUILDING DESIGNS			
<u>BUILDING</u>			
COMPONENT	REFERENCE BUILDING DESIGN	PROPOSED DESIGN	
<u>CHARACTERISTICS</u>			
Floor Areas	As proposed  Exceptions:  1. If measures are taken to reduce the size of the proposed building by combining areas that the study building(s) typically separated, then the reference building floor area may be determined assuming separate spaces for those areas  2. If the structural and envelope systems chosen for the reference building design on the basis of the study building(s) significantly reduce the usable floor area from the proposed design, the footprint of the reference building design may be increased such that the usable floor areas are the same as the proposed design.	<u>As proposed</u>	
Story Heights	As proposed  Exception: If the structural and envelope systems chosen for the reference building design on the basis of the study building(s) significantly reduce the clear height between stories, the story height of the reference building design may be increased such that the clear height is the same as the proposed design.	As proposed	
Building Envelope and Structural Systems	The reference building design shall assume the materials and constructions used in the study building(s) but as designed to meet the structural requirements of the same edition of the International Building Code used for the proposed design. The assembly areas and mass of the reference building materials required to meet these structural requirements shall match those entered in the Life Cycle Assessment tool.	As proposed	
Operational Energy	As determined by one of the following methods:  1. Predictive modeling of the reference building in accordance with the International Energy Conservation Code assuming the reference building just meets the prescriptive requirements of that code.  2. Using the energy use per square foot of buildings of the same principal activity from a nationally recognized building energy	As determined by the predictive modeling used to show compliance with Section 602.1.1 when performance-based compliance is used or by a methodology approved by the code official when prescriptive-based compliance is used.	

BUILDING COMPONENT CHARACTERISTICS	REFERENCE BUILDING DESIGN	PROPOSED DESIGN
	consumption survey database such as the Commercial Buildings Energy Consumption Database (CBECS)  3. Using the energy use per square foot determined by predictive modeling of a similar building chosen from a set of buildings intended to be representative of existing building stock as maintained by a nationally recognized program such as the US DOE Commercial Reference Building Models of the National Building Stock.	Exception: An assumed 10% reduction in energy use from the reference building design shall be permitted if prescriptive- based compliance is used.

303.2.1 Reference Building Construction. A study of existing buildings within the same jurisdiction shall be conducted to determine the materials and constructions assumed for the reference building design. This study shall identify at least one and no more than three study building(s) built within the previous 50 years of similar size, occupancy and function as the proposed building. If no such buildings exist, then the geographical scope shall be increased in radius from the project site until at least one building can be identified.

### Add new definition as follows:

## **SECTION 202 DEFINITIONS**

STUDY BUILDING. A building identified in the study conducted in accordance with Section 303.2.1 that is used to establish the construction of the reference building design for Life Cycle Assessment purposes.

Reason: The purpose of Life Cycle Assessment is to accurately evaluate the impacts of alternate construction approaches relative to those of a baseline construction so that a level of confidence that impacts have been minimized is achieved for a given building. Theoretically, the baseline construction should represent a building that was likely to have been built had environmental impacts not been a primary concern beyond normal statutory considerations. This is the intent of the IgCC's implementation of LCA. However, the current provisions do not provide sufficient direction to ensure that this intent is fulfilled. It is the purpose of this proposal to provide that direction in a fashion consistent with other parts of the code. This proposal utilizes the same approach at the IECC to evaluate energy performance relative to a baseline. The main difference being that instead of energy use, the impact categories of 303.1 provide the metrics being minimized. It provides a dedicated new section, 303.2, to contain the existing reference building design requirements along with a subsection, 303.2.1, to give a methodology by which appropriate materials and constructions are selected for the reference building design. The latter set of requirements is completely missing from the current version of the IgCC.

The methodology of proposed Section 303.2.1 is straightforward: In order to provide an appropriate baseline construction, it must first be determined what types of materials would have been used if minimization of environmental impact was not a primary project goal. The existing building stock in a given region will provide an accurate record of this. Therefore, by conducting a survey of this building stock, either by visual inspection or by examining permit documentation, a building of similar size and function as the proposed building can be easily identified. Termed the "study building", the constructions used on this building will provide an appropriate baseline construction against which the proposed construction can be evaluated.

A definition for 'study building' has been proposed.

Once the baseline construction is determined, a pseudo-design using the materials of that construction can be performed in the context of the modern applicable code and the results of this design used for the baseline LCA. Table 302.2 provides guidelines used to conduct this pseudo-design. This table also allows for the designer to take advantage of strategies used to reduce the building size, and thus the environmental impact, by optimizing floor area and story height. Innovative structural designs which optimize usable area and story height are more favorably represented by comparing against a slightly larger reference building design. This is accomplished when the larger assembly areas of the reference building design are entered into in the LCA tool as required by the table.

Table 303.2 also provides an appropriate methodology to determine the operational energy effects over the building life cycle in the LCA results. No guidance at all is provided in the current IgCC in this respect. This represents a large potential inaccuracy since research has shown that the operational energy effects for most buildings are far greater than the one-time

impacts experienced due to construction. There has been much research done on energy use of the existing building stock by the US government and the methodology presented in the table allows the designer to utilize that research to determine the operational energy use of the reference building design as opposed to having to guess it. This will result in far more accurate LCA results. In general, using the predictive modeling used to determine energy efficiency compliance is the best way to estimate the operational energy of the proposed building but the table also allows for a default 10% reduction in energy use when prescriptive-path compliance is used. This reduction is a conservative value but the proposal allows for other methods approved by the code official as well.

Cost Impact: Will not increase the cost of construction

GG94-14: 303.1-JOHNSON684

## **GG95-14**

303, 303.1, 505.1

Proponent: Mark Nowak, representing Steel Framing Alliance

Delete without substitution:

## **SECTION 303**

## WHOLE BUILDING LIFE CYCLE ASSESSMENT

**303.1 Whole building life cycle assessment.** Where a whole building life cycle assessment is performed in accordance with Section 303.1, compliance with Section 505 shall not be required. The requirements for the execution of a whole building life cycle assessment shall be performed in accordance with the following:

- 1. The assessment shall demonstrate that the building project achieves not less than a 20percent improvement in environmental performance for global warming potential and at least
  two of the following impact measures, as compared to a reference design of similar usable
  floor area, function and configuration that meets the minimum energy requirements of this
  code and the structural requirements of the *International Building Code*. For relocatable
  buildings, the reference design shall be comprised of the number of reference buildings equal
  to the estimated number of uses of the relocatable building. The reference and project
  buildings shall utilize the same life cycle assessment tool.
  - 1.1. Primary energy use.
  - 1.2. Acidification potential.
  - 1.3. Eutrophication potential.
  - 1.4. Ozone depletion potential.
  - 1.5. Smog potential.
- 2. The reference and project buildings shall utilize the same life cycle assessment tool.
- 3. The life cycle assessment tool shall be approved by the code official.
- 4. Building operational energy shall be included. For relocatable buildings, an average building operational energy shall be estimated to reflect potential changes in location, siting, and configuration by adding or subtracting modules, or function.
- 5. Building process loads shall be permitted to be included.
- 6. Maintenance and replacement schedules and actions for components shall be included in the assessment. For relocatable buildings, average transportation energy, material and waste generation associated with reuse of relocatable buildings shall be included in the assessment.
- 7. The full life cycle, from resource extraction to demolition and disposal, including but not limited to, onsite construction, maintenance and replacement, relocation and reconfiguration, and material and product embodied acquisition, process and transportation energy, shall be assessed. The complete building envelope, structural elements, inclusive of footings and foundations, and interior walls, floors and ceilings, including interior and exterior finishes, shall be assessed to the extent that data are available for the materials being analyzed in the selected life cycle assessment tool.

**Exception:** Electrical and mechanical equipment and controls, plumbing products, fire detection and alarm systems, elevators and conveying systems shall not be included in the assessment.

- 8. The complete building envelope, structural elements, inclusive of footings and foundations, and interior walls, floors and ceilings, including interior and exterior finishes, shall be assessed to the extent that data are available for the materials being analyzed in the selected life cycle assessment tool.
- 9. The life cycle assessment shall conform to the requirements of ISO 14044.

## Revise as follows:

**505.1 Material selection and properties.** Building materials shall conform to Section 505.2.

## Exceptions:

- Electrical, mechanical, plumbing, security and fire detection, and alarm equipment and controls, automatic fire sprinkler systems, elevators and conveying systems shall not be required to comply with Section 505.2.
- 2. Where a whole building life cycle assessment is performed in accordance with Section 303.1, compliance with Section 505.2 shall not be required.

Reason: LCA is not an appropriate method for the IgCC or any building code for the following reasons:

- Buildings that use energy are very different in their impacts compared to individual products or other uses of materials because the energy use during the building's life is the dominant variable and it is already addressed in the code. The ability to differentiate between different materials in a building that uses energy throughout its life is insignificant and falls outside normal ranges of statistical acceptability.
- 2. LCA has significant technical limitations that make it inappropriate for use in assessing a building design.
- The use of LCA as included in the IgCC leaves open the opportunity to conduct LCA studies that are not in compliance with the ISO standards.
- 4. LCA is not an equivalent "trade-off" to the prescriptive path requirements in the IgCC.

Specific comments related to each of these points are as follows:

Buildings that use energy are very different in their impacts compared to individual products and other uses of materials.

Unlike many consumer products that use little or no energy after their transportation stage, the operational e n e r g y i n a conditioned building represents 95 to 97% of the emissions over the life of a building. This overwhelms the impact of any other decision. The remaining 3 to 5% leaves little ability to differentiate between products. The potential improvement from selecting differing materials or products would only be a fraction of that 3% to 5%. Conducting an LCA study and requiring its enforcement by code officials is an expensive process to go through for little to no possible improvement.

Precision and other uncertainty associated with an LCA is rarely reported but is generally greater than the percentage that can be changed by substituting different products. Studies suggest the error related to just the LCI phase is greater than 10% (see for example Athena Institute study at

http://www.cement.ca/images/stories/athena%20report%20Feb.%202%202007.pdf . Total error would be much greater. The outcomes are in the range of statistical noise when applied to building materials.

LCA has some significant technical limitations that make it inappropriate for use in assessing a building design.

- 1. A comprehensive LCA, which is the only acceptable form of an LCA, is not feasible for buildings due to a lack of data. The current section 303.1 of the code attests to this fact in items number 7 and 8 that arbitrarily exclude systems and components for which data does not exist. Buildings have thousands of different materials and components. Without assessing every one of them in a comprehensive manner, there is no way to determine if the excluded items will have a significant impact.
- LCA relies on subjective scope, boundary decisions and value judgments. The results of an LCA are neither reproducible nor comparable to other LCAs.
- 3. An LCA does not demonstrate environmental impacts but only provides a relative outcome. There are no thresholds established to determine whether a specific outcome is good or bad. There is no way to distinguish good versus bad products or buildings through an LCA.
- LCA as currently practiced, does not account for time-dependent or spatial (point versus nonpoint) releases, or existing conditions of the local and regional areas impacted.

Unless the impact on a specific building location and the originating location of all materials in the building is considered, a building official could be approving buildings that are contributing to significant degradation of the environment.

The use of LCA as included in the IgCC leaves open the opportunity to conduct LCA studies that are not in compliance with the ISO standards

- 1. The ISO standards for LCA require the data to be representative for the materials or products being used. This data does not exist and instead, is being substituted with industry average data. By definition, average data rewards the lower performing materials and penalizes the better performing ones. It can result in the code official approving materials that may very well be seriously degrading the local environment.
- 2. The impact measures listed in the IgCC were selected for convenience. The requirements omit key impact measures of biodiversity, human health, land clearing, and others that are as or more important than the measures listed. A study done in accordance with the IgCC fails to meet the ISO requirements to be comprehensive given that all materials and activities degrade bio-diversity and other land use issues to some extent. Without these impact measures, code officials could approve buildings with materials that degrade the environment significantly.

- 3. The IgCC as currently written would allow selection of a building that performs lower on some impacts, as long as it improves in at least two others plus global warming potential. The lower performance could be devastating to a local habitat or sensitive area but could be ignored by selecting other impacts for improvement. Yet the building official would approve this without even being informed of the potential negative impact of the decision.
- 4. It is not possible to use a life-cycle assessment "tool" as permitted in the code and comply with the ISO standard that is referenced. Although there are some tools that can be used in the conduct of an LCA, there is no tool that can be used by itself to conduct a full ISO 14044-compliant LCA. Tools are aids much like a designer might use a spreadsheet but can't be used exclusively to conduct an LCA in accordance with the ISO standards.

#### LCA is not an equivalent trade-off for the prescriptive requirements in the IgCC.

The prescriptive requirements in the IgCC and the base codes upon which the IgCC builds typically address measurable improvements to the performance of a building. LCA, on the other hand, is a vague and subjective replacement that only serves as a relative point of comparison on selective and subjective environmental impacts. The uncertainty associated with an LCA study is unacceptable for a building code of any kind. Building officials would need to be trained to interpret the results of an LCA. This is an extra burden that is not necessary to ensure a high performing building. The LCA option should be deleted entirely from the code.

<sup>1</sup>A LIFE CYCLE PERSPECTIVE ON CONCRETE AND ASPHALT ROADWAYS: EMBODIED PRIMARY ENERGY AND GLOBAL WARMING POTENTIAL, Athena institute, Ottawa, Ontario, Canada, S e p t e m b e r 2006.

Cost Impact: Will not increase the cost of construction.

GG95-14: 303.1-NOWAK414

## **GG96-14**

## 303.1

**Proponent:** Wayne Trusty, Wayne B. Trusty & Associates Limited, representing Wayne B. Trusty & Associates Limited (wtrusty@sympatico.ca)

#### Revise as follows:

## 303.1 Whole building life cycle assessment.

Where a whole building life cycle assessment is performed in accordance with Section 303.1, compliance with Section 505 shall not be required. The requirements for the execution of a whole building life cycle assessment shall conform to the requirements of ASTM E2921 and ISO 14044 and be performed in accordance with the following:

- 1. The assessment shall demonstrate that the building project achieves not less than a 20-percent improvement in environmental performance for global warming potential and at least two of the following impact measures, as compared to a reference design of similar usable floor area, function and configuration that meets the minimum energy requirements of this code and the structural requirements of the *International Building Code*. For relocatable buildings, the reference design shall be comprised of the number of reference buildings equal to the estimated number of uses of the relocatable building.
  - 1.1. Primary energy use.
  - 1.2. Acidification potential.
  - 1.3. Eutrophication potential.
  - 1.4. Ozone depletion potential.
  - 1.5. Smog potential.
- 2. The reference and project buildings shall utilize the same life cycle assessment tool.
- 3. The life cycle assessment tool shall be approved by the code official.
- 4. Building operational energy shall be included. For relocatable buildings, an average building operational energy shall be estimated to reflect potential changes in location, siting, and configuration by adding or subtracting modules, or function.
  - 5. Building process loads shall be permitted to be included.
- 6. Maintenance and replacement schedules and actions for components shall be included in the assessment. For relocatable buildings, average transportation energy, material and waste generation associated with reuse of relocatable buildings shall be included in the assessment.
- 7. The full life cycle, from resource extraction to demolition and disposal, including but not limited to, onsite construction, maintenance and replacement, relocation and reconfiguration, and material and product embodied acquisition, process and transportation energy, shall be assessed.
  - **Exception:** Electrical and mechanical equipment and controls, plumbing products, fire detection and alarm systems, elevators and conveying systems shall not be included in the assessment.
- 8. The complete building envelope, structural elements, inclusive of footings and foundations, and interior walls, floors and ceilings, including interior and exterior finishes, shall be assessed to the extent that data are available for the materials being analyzed in the selected life cycle assessment tool.
- 9. The life cycle assessment shall conform to the requirements of ISO 14044.

## Add new standard(s) as follows:

#### **ASTM**

E2921-13 Standard Practice for Minimum Criteria for Comparing Whole Building Life Cycle Assessments for Use with Building Codes and Rating Systems

**Reason:** Life Cycle Assessment, or LCA, involves assessing the various environmental impacts associated with using particular products or materials. This practice provides criteria to be applied irrespective of the assessment (LCA) tool that is used when LCA is undertaken at the whole building level to compare a final whole building design to a reference building design.

The purpose of this Practice is to support the use of whole building Life Cycle Assessment (LCA) in this code by ensuring that comparative assessments of final whole building designs relative to reference building designs take account of the relevant building features, life cycle stages, and related aspects in similar fashion for both the reference and final building designs of the same building.

The criteria do not deal with building occupant behavior, possible future changes in building function, building rehabilitation or retrofit, or other matters that cannot be foreseen or reasonably estimated at the design and/or permitting stage where this Practice applies. It is intended to provide an adequate framework that will ensure, as stated above, that any LCA is done in similar fashion and the output of the process is comparative, giving relative meaning to the results.

Cost Impact: Will not increase the cost of construction.

**Analysis:** A review of the standard proposed for inclusion in the code, ASTM E2921 with regard to the ICC criteria for referenced standards (Section 3.6 of CP#28) will be posted on the ICC website on or before April 1, 2014.

GG96-14:303.1 #1-TRUSTY653

## **GG97-14**

## 303.1

**Proponent:** Wayne Trusty, representing Wayne B. Trusty & Associates Limited (wtrusty@sympatico.ca)

#### Revise as follows:

**303.1 Whole building life cycle assessment.** Where a whole building life cycle assessment is performed in accordance with Section 303.1, compliance with Section 505 shall not be required. The requirements for the execution of a whole building life cycle assessment shall <u>conform to the requirements of ASTM E2921 and ISO 14044 and be performed in accordance with the following:</u>

- 1. The assessment shall demonstrate that the building project achieves not less than a 20-percent improvement in environmental performance for global warming potential and at least two of the following impact measures, as compared to a reference design of similar usable floor area, function and configuration that meets the minimum energy requirements of this code and the structural requirements of the *International Building Code*. For relocatable buildings, the reference design shall be comprised of the number of reference buildings equal to the estimated number of uses of the relocatable building.
  - 1.1 Primary energy use.
  - 1.2 Acidification potential.
  - 1.3 Eutrophication potential.
  - 1.4 Ozone depletion potential.
  - 1.5 Smog potential.
- 2. The reference and project buildings shall utilize the same life cycle assessment tool.
- 32. The life cycle assessment tool shall be approved by the code official.
- 4.3. Building operational energy shall be included. For relocatable buildings, an average building operational energy shall be estimated to reflect potential changes in location, siting, and configuration by adding or subtracting modules, or function.
- 5. Building process loads shall be permitted to be included.
- 64. Maintenance and replacement schedules and actions for components shall be included in the assessment. For relocatable buildings, average transportation energy, material and waste generation associated with reuse of relocatable buildings shall be included in the assessment.
- 7. The full life cycle, from resource extraction to demolition and disposal, including but not limited to, onsite construction, maintenance and replacement, relocation and reconfiguration, and material and product embodied acquisition, process and transportation energy, shall be assessed.
  - **Exception:** Electrical and mechanical equipment and controls, plumbing products, fire detection and alarm systems, elevators and conveying systems shall not be included in the assessment.
- 8. The complete building envelope, structural elements, inclusive of footings and foundations, and interior walls, floors and ceilings, including interior and exterior finishes, shall be assessed to the extent that data are available for the materials being analyzed in the selected life cycle assessment tool.
- 9. The life cycle assessment shall conform to the requirements of ISO 14044.

## Add new standard as follows:

## **ASTM**

E2921-13 Standard Practice for Minimum Criteria for Comparing Whole Building Life Cycle
Assessments for Use with Building Codes and Rating Systems

**Reason:** The ASTM practice regarding whole building Life Cycle Assessment (LCA) provides criteria to be applied irrespective of the LCA tool that is used to compare a final whole building design to a reference building design. The criteria cover many of the 303.1 sub-clauses and those clauses could therefore be deleted from 303.1 if the ASTM practice is included as previously proposed. The affected clauses are identified below with strike through, followed in each case by identification of the relevant clause in the ASTM **practice** (ASTM E2921-13).

- 1. (No change)
- 2. The reference and project buildings shall utilize the same life cycle assessment tool. Required by ASTM Practice clause 6.4.2
- 3.2. The life cycle assessment tool shall be approved by the code official.
- 4.3. Building operational energy shall be included. For relocatable buildings, an average building operational energy shall be estimated to reflect potential changes in location, siting, and configuration by adding or subtracting modules, or function.
- 5. Building process loads shall be permitted to be included. ASTM 6.2.3
- 6.4. Maintenance and replacement schedules and actions for components shall be included in the assessment.

  ASTM 6.2.1 For relocatable buildings, average transportation energy, material and waste generation associated with reuse of relocatable buildings shall be included in the assessment.
- The full life cycle, from resource extraction to demolition and disposal, including but not limited to, onsite
  construction maintenance and replacement, relocation and reconfiguration, and material and product
  embodied acquisition, process and transportation energy, shall be assessed. ASTM 6.2.1
  - **EXCEPTION:** Electrical and mechanical equipment and controls, plumbing products, fire detection and alarm systems, elevators and conveying systems shall not be included in the assessment. **ASTM 6.3.3**
- 8. The complete building envelope, structural elements, inclusive of footings and foundations, and interior walls, floors and ceilings, including interior and exterior finishes, shall be assessed to the extent that data are available for the materials being analyzed in the selected life cycle assessment tool. ASTM 6.3.1 and 6.3.4
- 9. The life cycle assessment shall conform to the requirements of ISO 14044 ASTM 4.1

Cost Impact: Will not increase the cost of construction.

**Analysis:** A review of the standard proposed for inclusion in the code, ASTM E2921 with regard to the ICC criteria for referenced standards (Section 3.6 of CP#28) will be posted on the ICC website on or before April 1, 2014.

GG97-14:303.1 #2-TRUSTY677

## **GG98-14**

## 303.1

Proponent: Martha VanGeem, representing self

#### Revise as follows:

**303.1 Whole building life cycle assessment.** Where a whole building life cycle assessment is performed in accordance with Section 303.1, compliance with Section 505 shall not be required. The requirements for the execution of a whole building life cycle assessment shall be performed in accordance with the following:

- 1. The assessment shall demonstrate that the building project achieves not less than a 20-percent improvement in environmental performance for global warming potential and at least three two of the following impact measures, as compared to a reference design of similar usable floor area, function and configuration that meets the minimum energy requirements of this code and the structural requirements of the *International Building Code*. For relocatable buildings, the reference design shall be comprised of the number of reference buildings equal to the estimated number of uses of the relocatable building.
  - 1.1 Primary energy use.
  - 1.2 Acidification potential.
  - 1.3 Eutrophication potential.
  - 1.4 Ozone depletion potential.
  - 1.5 Smog potential.
  - 1.6 Ecotoxicity
- 2. The reference and project buildings shall utilize the same life cycle assessment tool.
- 3. The life cycle assessment tool shall be approved by the code official.
- 4. Building operational energy shall be included. For relocatable buildings, an average building operational energy shall be estimated to reflect potential changes in location, siting, and configuration by adding or subtracting modules, or function.
- 5. Building process loads shall be permitted to be included.
- 6. Maintenance and replacement schedules and actions for components shall be included in the assessment. For relocatable buildings, average transportation energy, material and waste generation associated with reuse of relocatable buildings shall be included in the
- 7. The full life cycle, from resource extraction to demolition and disposal, including but not limited to, onsite construction, maintenance and replacement, relocation and reconfiguration, and material and product embodied acquisition, process and transportation energy, shall be assessed.

**Exception:** Electrical and mechanical equipment and controls, plumbing products, fire detection and alarm systems, elevators and conveying systems shall not be included in the assessment.

- 8. The complete building envelope, structural elements, inclusive of footings and foundations, and interior walls, floors and ceilings, including interior and exterior finishes, shall be assessed to the extent that data are available for the materials being analyzed in the selected life cycle assessment tool.
- 9. The life cycle assessment shall conform to the requirements of ISO 14044.

Reason: Life-cycle assessment allows the evaluation of the environmental impact of a building. Although there are many environmental impact categories, only five are included in the first edition of the IgCC (global warming potential, acidification potential, eutrophication potential, ozone depletion potential, and smog potential). These five environmental impact categories were included because, at the time of development of the first edition of the IgCC, each had an internationally established method to back its characterization factors. In the last three years, the eco-toxicity model (USEtox) has been significantly revised and refined its characterization factors for eco-toxicity, and they have been incorporated into the LCA tools. Thus we propose including eco-toxicity as an environmental impact category in the IgCC. Also, we propose to increase the required number of impacts for compliance to three plus global warming potential.

#### What is eco-toxicity

Although the original five environmental impact categories cover a wide-range of potential environmental effects, none of them fully address ecological toxicity. The impact factor, eco-toxicity potential, is a measure of the potential of chemicals released into the environment to harm terrestrial and aquatic ecosystems.

#### What is USEtox

USEtox is a model based on scientific consensus for characterizing human and eco-toxicological impacts of chemicals in life-cycle impact assessments. The USEtox model was developed by a team of international researchers from the Task Force on Toxic Impacts under the United Nations Environment Program (UNEP) and the Society for Environmental Toxicology and Chemistry (SETAC) Life-Cycle Initiative (www.usetox.org).

#### **USEtox developers**

The United Nations Environment Program (UNEP) and the Society for Environmental Toxicology and Chemistry (SETAC) launched a global Life Cycle Initiative to enable users around the world to put life cycle thinking into effective practice. Task Force on Toxic Impacts aims at establishing recommended practice and guidance for use for the ecotoxicity, human toxicity and related categories with direct effects on human health, i.e. Ecotoxicity, human toxicity, ionizing radiation, accidents and noise. The task force addresses midpoint categories and their relation to damage categories human health and biotic natural environment.

#### Bibliography:

Rosenbaum, R.K., Bachmann, T.M., Gold, L.S., Huijbregts, M.A.J., Jolliet, O., Juraske, R., Koehler, A., Larsen, H.F., MacLeod, M., Margni, M.D., McKone, T.E., Payet, J., Schuhmacher, M., van de Meent, D., Hauschild, M.Z., 2008. USEtox - The UNEP-SETAC toxicity model: Recommended characterization factors for human toxicity and freshwater ecotoxicity in life cycle impact assessment. The International Journal of Life Cycle Assessment 13, 532-546.

Hauschild, M.Z., Huijbregts, M.A.J., Jolliet, O., Macleod, M., Margni, M.D., van de Meent, D., Rosenbaum, R.K., McKone, T.E., 2008. Building a Model Based on Scientific Consensus for Life Cycle Impact Assessment of Chemicals: The Search for Harmony and Parsimony. Environmental Science and Technology 42, 7032-7037.

Rosenbaum, R.K., Huijbregts, M.A.J., Henderson, A.D., Margni, M., McKone, T.E., van de Meent, D., Hauschild, M.Z., Shaked, S., Li, D.S., Gold, L.S., Jolliet, O., 2011. USEtox human exposure and toxicity factors for comparative assessment of toxic emissions in life cycle analysis: sensitivity to key chemical properties. The International Journal of Life Cycle Assessment 16, 710-727.

Cost Impact: Will not increase the cost of construction

GG98-14: 303.1-VANGEEM1107

## GG99-14

NUMBER NOT USED

## GG100-14 401.2

**Proponent:** Gregory Johnson, representing Outdoor Power Equipment Institute (gjohnsonconsulting@gmail.com)

#### Revise as follows:

**401.2 Predesign site inventory and assessment.** An inventory and assessment of the natural resources and baseline conditions of the building site shall be submitted with the construction documents. The inventory and assessment shall:

- 1. Determine the location of any protection areas identified in Section 402.1 that are located on, or adjacent to, the building site;
- 2. Determine whether, and to the degree to which, the native soils and hydrological conditions of the building site have been disturbed and altered by previous use or development;
- 3. Identify invasive plant species on the site for removal; and
- 4. Identify native plant species on the site.
- 5. Identify site features to be preserved.

**Reason:** The pre-design inventory and assessment should include any site features to be preserved. This would include features unaddressed by Sec. 402 like rock formations or certain mature trees that may be protected by regulation or by the choice of the owner.

Cost Impact: Will not increase the cost of construction.

GG100-14: 401.2-JOHNSON546

## GG101-14

401.2, 402.1 (New)

Proponent: Craig Conner, Self, representing self (craig.conner@mac.com)

### Delete without substitution:

### 401.2 Predesign site inventory and assessment.

An inventory and assessment of the natural resources and baseline conditions of the buildingsite shall be submitted with the construction documents.

The inventory and assessment shall:

- 1. Determine the location of any protection areas identified in Section 402.1 that are located on, or adjacent to, the building site;
- 2. Determine whether, and to the degree to which, the native soils and hydrological conditions of the building site have been disturbed and altered by previous use or development;
- 3. Identify invasive plant species on the site for removal; and
- 4. Identify native plant species on the site.

## Add new text as follows:

<u>402.1 Protected areas.</u> Construction shall comply with jurisdictional, state and Federal regulations concerning park lands, agricultural lands, flood hazard areas, conservation areas, greenfields, brownfields, sites adjacent to surface water bodies and wetlands. The construction documents shall indicate the location of the protected areas on, or adjacent to the building site. The construction documents shall indicate the required buffer zones around protected areas.

**Reason:** Many of these are zoning functions. Many are non-code laws or Federal functions. This existing section will usually need to be heavily amend (or deleted) to be used. Noting the protected areas on the construction documents is helpful.

Cost Impact: Will not increase the cost of construction

GG 101-14: 401.2-CONNER1198

## GG102-14

401.2, 405.1.1

**Proponent:** Brenda Thompson, Clark County Development Services, Las Vegas, NV, representing Chair, Sustainability, Energy & High Performance Building Code Action Committee (SEHPCAC)

#### Revise as follows:

**401.2 Predesign site inventory and assessment.** An inventory and assessment of the natural resources and baseline conditions of the building site shall be submitted with the construction documents.

The inventory and assessment shall:

- 1. Determine the location of any protection areas identified in Section 402.1 that are located on, or adjacent to, the building site;
- 2. Determine whether, and to the degree to which, the native soils and hydrological conditions of the building site have been disturbed and altered by previous use or development:
- 3. Identify invasive plant species on the site for removal; and
- 4. Identify native plant species on the site.

**405.1.1 Soil** and water quality protection plan. A soil and water quality protection plan shall be submitted by the owner and *approved* prior to construction. The protection plan shall address the following:

- 1. A soils map, site plan, or grading plan that indicates designated soil management areas for all site soils, including, but not limited to:
  - 1. Soils that will be retained in place and designated as vegetation and soil protection areas (VSPAs).
  - 2. Topsoils that will be stockpiled for future reuse and the locations for the stockpiles.
  - 3. Soils that will be disturbed during construction and plans to restore disturbed soils and underlying subsoils to soil reference conditions.
  - 4. Soils that will be restored and re-vegetated.
  - 5. Soils disturbed by previous development that will be restored in place and re-vegetated.
  - 6. Locations for all laydown and storage areas, parking areas, haul roads and construction vehicle access, temporary utilities and construction trailer locations.
  - 7. Treatment details for each zone of soil that will be restored, including the type, source and expected volume of materials, including compost amendments, mulch and topsoil.
  - 8. A narrative of the measures to be taken to ensure that areas not to be disturbed and areas of restored soils are protected from compaction by vehicle traffic or storage, erosion, and contamination until project completion.
- 2. A written erosion, sedimentation and pollutant control program for construction activities associated with the project. The program shall describe the best management practices (BMPs) to be employed including how the BMPs accomplish the following objectives:
  - 1. Prevent loss of soil during construction due to stormwater runoff or wind erosion, including the protection of topsoil by stockpiling for reuse.
  - 2. Prevent sedimentation of stormwater conveyances or *receiving waters* or other public infrastructure.
  - 3. Prevent polluting the air with dust and particulate matter.
  - 4. Prevent runoff and infiltration of other pollutants from construction site, including, but not limited to thermal pollution, concrete wash, fuels, solvents, hazardous chemical runoff, pH and pavement sealants. Ensure proper disposal of pollutants.
  - 5. Protect from construction activities the designated vegetation and soil protection areas, flood hazard areas and other areas of vegetation that will remain on site.

- 3. A written periodic maintenance protocol for landscaping and stormwater management systems, including, but not limited to:
  - 1. A schedule for periodic watering of new planting that reflects different water needs during the establishment phase of new plantings as well as after establishment. Where development of the building site changed the amount of water reaching the preserved natural resource areas, include appropriate measures for maintaining the natural areas.
  - A schedule for the use of fertilizers appropriate to the plants species, local climate and the preestablishment and post-establishment needs of the installed landscaping. Nonorganic fertilizers shall be discontinued following plant establishment.
  - 3. A requirement for a visual inspection of the site after major precipitation events to evaluate systems performance and site impacts.
  - 4. A schedule of maintenance activities of the stormwater management system including, but not limited to, cleaning of gutters, downspouts, inlets and outlets, removal of sediments from pretreatment sedimentation pits and wet detention ponds, vacuum sweeping followed by high-pressure hosing at porous pavement and removal of litter and debris.
  - 5. A schedule of maintenance activities for landscaped areas including, but not limited to, the removal of dead or unhealthy vegetation; reseeding of turf areas; mowing of grass to a height which optimizes lawn health and retention of precipitation.

**Reason:** If all disturbed soils to be restored and re-vegetated are required to be identified on the soil and water quality protection plan there is no need to identify when (previous development) the soil disturbance took place. The information re: previous development is most and should be stricken.

Other than Section 405.1.1 and the "previous development" language proposed for eletion, there is no place in the code that requires the code official to have or use information about the historical use or alteration of the soil or the site hydrology.

There is no point in the code requiring extensive and expensive analysis of the history of a site when the information will not be used to regulate the site. If the owner or designer wants this information they are free to pursue it on a voluntary basis.

This proposal was submitted by the ICC Sustainability Energy and High Performance Code Action Committee (SEHPCAC). The SEHPCAC was established by the ICC Board of Directors to pursue opportunities to improve and enhance International Codes with regard to sustainability, energy and high performance as it relates to the built environment included, but not limited to, how these criteria relate to the International Green Construction Code (IgCC) and the International Energy Conservation Code (IECC). This includes both the technical aspects of the codes as well as the code content in terms of scope and application of referenced standards. In 2012 and 2013, the SEHPCAC has held six two-day open meetings and 50 workgroup calls, which included members of the SEHPCAC as well as any interested parties, to discuss and debate proposed changes and public comments. Related documentation and reports are posted on the SEHPCAC website at: http://www.iccsafe.org/cs/SEHPCAC/Pages/default.aspx.

Cost Impact: Will not increase the cost of construction.

GG102-14: 401.2-THOMPSON736

## GG103-14

202, 401.2, 405.1.1, 405.2.2

Proponent: Brenda Thompson, representing SEHPCAC

Revise as follows:

## SECTION 202 DEFINITIONS

**SITE DISTURBANCE.** Site preparation or construction which negatively affects the native soils, native vegetation, or native animal life of the site. Areas of the building site that are altered, or have been altered, for site preparation or construction.

#### Revise as follows:

**401.2 Predesign site inventory and assessment.** An inventory and assessment of the natural resources and baseline conditions of the building site shall be submitted with the construction documents.

The inventory and assessment shall:

- 1. Determine the location of any protection areas identified in Section 402.1 that are located on, or adjacent to, the building site;
- 2. Determine whether, and to the degree to which, the native soils and hydrological conditions of the building site have been disturbed and altered by previous use or development;
- 3. Identify invasive plant species on the site for removal or containment; and
- 4. Identify native plant species on the site.

**405.1.1 Soil** and water quality protection plan. A soil and water quality protection plan shall be submitted by the owner and *approved* prior to construction. The protection plan shall address the following:

- 1. A soils map, site plan, or grading plan that indicates designated soil management areas for all site soils, including, but not limited to:
  - 1. Soils that will be retained in place and designated as vegetation and soil protection areas (VSPAs).
  - 2. Topsoils that will be stockpiled for future reuse and the locations for the stockpiles.
  - 3. Soils that will be disturbed during construction and plans to restore disturbed soils and underlying subsoils to soil reference conditions.
  - 4. Soils that will be restored and re-vegetated.
  - 5. Soils disturbed by previous development that will be restored in place and re-vegetated.
  - 6. Locations for all laydown and storage areas, parking areas, haul roads and construction vehicle access, temporary utilities and construction trailer locations.
  - 7. Treatment details for each zone of soil that will be restored, including the type, source and expected volume of materials, including compost amendments, mulch and topsoil.
  - 8. A narrative of the measures to be taken to ensure that areas not to be disturbed and areas of restored soils are protected from compaction by vehicle traffic or storage, erosion, and contamination until project completion.
- 2. A written erosion, sedimentation and pollutant control program for construction activities associated with the project. The program shall describe the best management practices (BMPs) to be employed including how the BMPs accomplish the following objectives:
  - 1. Prevent loss of soil during construction due to stormwater runoff or wind erosion, including the protection of topsoil by stockpiling for reuse.
  - 2. Prevent sedimentation of stormwater conveyances or *receiving waters* or other public infrastructure.

- 3. Prevent polluting the air with dust and particulate matter.
- 4. Prevent runoff and infiltration of other pollutants from construction site, including, but not limited to thermal pollution, concrete wash, fuels, solvents, hazardous chemical runoff, pH and pavement sealants. Ensure proper disposal of pollutants.
- 5. Protect from construction activities the designated vegetation and soil protection areas, flood hazard areas and other areas of vegetation that will remain on site.
- 3. A written periodic maintenance protocol for landscaping and stormwater management systems, including, but not limited to:
  - A schedule for periodic watering of new planting that reflects different water needs during the establishment phase of new plantings as well as after establishment. Where development of
    - the building site changed the amount of water reaching the preserved natural resource areas, include appropriate measures for maintaining the natural areas.
  - A schedule for the use of fertilizers appropriate to the plants species, local climate and the preestablishment and post-establishment needs of the installed landscaping. Nonorganic fertilizers shall be discontinued following plant establishment.
  - 3. A requirement for a visual inspection of the site after major precipitation events to evaluate systems performance and site impacts.
  - 4. A schedule of maintenance activities of the stormwater management system including, but not limited to, cleaning of gutters, downspouts, inlets and outlets, removal of sediments from pretreatment sedimentation pits and wet detention ponds, vacuum sweeping followed by high-pressure hosing at porous pavement and removal of litter and debris.
  - 5. A schedule of maintenance activities for landscaped areas including, but not limited to, the removal of dead or unhealthy vegetation; reseeding of turf areas; mowing of grass to a height which optimizes lawn health and retention of precipitation.
  - 6. A written control program for the containment of invasive plant species on the building site.

**405.2.2 Invasive plant species.** *Invasive plant species* shall not be planted on a building site. <u>Invasive plant species shall be removed from the area of site disturbance or where otherwise required by law. Where not required to be removed, a management plan for the containment of invasive plant species shall be submitted and implemented in accordance with Section 405.1.1.</u>

A management plan for the containment, removal and replacement of any invasive plant species currently on the site shall be generated based on either published recommendation for the referenced invasive plant or guidance prepared by a qualified professional. Existing vegetation that is to be retained on a building site shall be protected as required by Section 405.2.

**Reason:** The definition of *site disturbance* is too subjective; "negatively affects" can be a matter of perspective, one person's improvement is another person's mistake. Additionally, under the current definition a site cannot be defined as disturbed if native soils, plants, or animals are not affected which is problematic for many urban sites and virtually all agricultural lands.

The first stricken sentence of Sec. 405.2.2 is sloppy code; it requires a management plan to be "generated" but never actually submitted. It similarly does not require the actual removal of invasive species; just that a plan be generated.

One option requires the plan to be based upon a published recommendation re: the invasive species but does not give any direction as to what the source should be; where published, when, and by who are not specified. By this language an internet blog could be the basis of the generated plan.

The other option, that the plan be generated based on "guidance prepared by a qualified professional," is similarly flawed. What exactly is a prepared guidance is not specified; meaning it is potentially not in writing or subject to review. How the qualifications of the professional who prepares the guidance are established is also unaddressed. Is the crop farmer who sold the site to the developer a qualified professional? He knows plants and he knows herbicide; is that enough?

The last stricken sentence is superfluous; Section 405.2 speaks for itself. A reference from a subsection, 405.2.1.2, to the related charging section, 405.2, does not add clarity or value. The new language of the proposal clarifies that invasive plant removal requirements apply to only the disturbed areas of the site. The building site could be hundreds of acres or more in size, while the area of actual disturbance a relatively small area. Invasive species, by definition, include noxious weeds. It is important to clarify that the developer is not required to automatically remove invasive species throughout. Imagine if a developer was tasked to eliminate the poison ivy or kudzu from a 1,000 acre wooded site when the disturbed area of the site is less than 87,120<sup>Sf</sup> (2 acres).

The new language also clarifies that those areas of invasive plant species on the building sites that are not required to be removed should still be contained. References to new "containment" language in Sec. 401.2 item 3 and Sec. 405.1.1 item 3.6 further clarify the requirement.

The added reference to "otherwise required by law" ensures that where the applicable authority has determined that retroactive requirements for the removal of certain plant species are warranted that those removals will be addressed as part of site development. There are a handful of jurisdictions that have these requirements.

This proposal was submitted by the ICC Sustainability Energy and High Performance Code Action Committee (SEHPCAC). The SEHPCAC was established by the ICC Board of Directors to pursue opportunities to improve and enhance International Codes with regard to sustainability, energy and high performance as it relates to the built environment included, but not limited to, how these criteria relate to the International Green Construction Code (IgCC) and the International Energy Conservation Code (IECC). This includes both the technical aspects of the codes as well as the code content in terms of scope and application of referenced standards. In 2012 and 2013, the SEHPCAC has held six two-day open meetings and 50 workgroup calls, which included members of the SEHPCAC as well as any interested parties, to discuss and debate proposed changes and public comments. Related documentation and reports are posted on the SEHPCAC website at: <a href="http://www.iccsafe.org/cs/SEHPCAC/Pages/default.aspx">http://www.iccsafe.org/cs/SEHPCAC/Pages/default.aspx</a>.

Cost Impact: Will increase the cost of construction.

GG103-14: 405.1.1-THOMPSON737

## GG104-14

202, 302.1, 402.3 (NEW)

**Proponent:** John McShane, U.S. Environmental Protection Agency, representing USEPA and Alan Luloff, Association of State Flood Plain Managers

#### Add new definition as follows:

## **SECTION 202 DEFINITIONS**

<u>500-YEAR FLOODPLAIN.</u> The area within a *floodplain* subject to a 0.2-percent or greater chance of flooding in any given year.

## Revise as follows:

#### 302.1 Requirements determined by the jurisdiction.

The jurisdiction shall indicate the following information in Table 302.1 for inclusion in its code adopting ordinance:

- The jurisdiction shall indicate whether requirements for residential buildings, as indicated in Exception 1 to Section 101.3, are applicable by selecting "Yes" or "No" in Table 302.1. Where "Yes" is selected, the provisions of ICC 700 shall apply and the remainder of this code shall not apply.
- 2. Where the jurisdiction requires enhanced energy performance for buildings designed on a performance basis, the jurisdiction shall indicate a zEPI of 46 or less in Table 302.1 for each occupancy required to have enhanced energy performance.
- 3. Where "Yes" or "No" boxes are provided, the jurisdiction shall check the box to indicate "Yes" where that section is to be enforced as a mandatory requirement in the jurisdiction, or "No" where that section is not to be enforced as a mandatory requirement in the jurisdiction.

## TABLE 302.1 REQUIREMENTS DETERMINED BY THE JURISDICTION

Section	Section Title or Description and Directives		lictional rements
CHAPTER 1. SCOPE			
101.3 Exception 1.1	Detached one- and two-family dwellings and multiple single- family dwellings (townhouses) not more than three stories in height above grade plane with a separate means of egress, their accessory structures, and the site or lot upon which these buildings are located, shall	☐ Yes	□ <sub>No</sub>
101.3 Exception 1.2	Group R-3 residential buildings, their accessory structures, and the site or lot upon which these buildings are located, shall comply with ICC 700.	☐ Yes	No

101.3	Group R-2 and R-4 residential buildings four stories or less in height above grade plane,		
Exception	their accessory structures, and the site or lot upon which	☐ Yes	■ No
1.3	these buildings are located, shall comply with ICC 700.		
	CHAPTER 4. SITE DEVELOPMENT AND LAN	D USE	
402.2.1	Flood hazard area preservation, general	☐ Yes	☐ No
402.2.2	Flood hazard area preservation, specific	☐ Yes	☐ No
<u>402.3</u>	Protection of high-risk buildings and	□ Yes	□ No
<del>402.3</del> <u>402.4</u>	Surface water protection	☐ Yes	□ No
4 <del>02.5</del> 402.6	Conservation	☐ Yes	☐ No
4 <del>02.7</del> <u>402.8</u>	Agricultural	Yes	☐ No
4 <del>02.8</del> 402.9	Greenfield sites	☐ Yes	□ No
407.4.1	High-occupancy vehicle parking	☐ Yes	☐ No
407.4.2	Low-emission, hybrid and electric vehicle parking	☐ Yes	☐ No
409.1	Light pollution control	☐ Yes	☐ No
CHAPTER 5. MATERIAL RESOURCE CONSERVATION AND EFFICIENCY			
	AT TER 5. MIATERIAL REGOGRACE GORGERVATION	NAIND LI I	ICIEIVCI
503.1	Minimum percentage of waste material diverted from landfills		0% 5% 5%
503.1	Minimum percentage of waste material diverted from		0% 5% 5%
503.1 CHAPTER	Minimum percentage of waste material diverted from landfills  6. ENERGY CONSERVATION, EFFICIENCY AND Conservation and Conserv	O <sup>2e</sup> EMIS	50% 55% 55% SION
503.1 CHAPTER 302.1, 302.1.1,	Minimum percentage of waste material diverted from landfills  6. ENERGY CONSERVATION, EFFICIENCY AND Conservation and Conserv		50% 55% 550 SION
503.1 CHAPTER 302.1,	Minimum percentage of waste material diverted from landfills  6. ENERGY CONSERVATION, EFFICIENCY AND Conservation and Conserv	Occupat	50% 55% 550 SION
503.1 CHAPTER 302.1, 302.1.1,	Minimum percentage of waste material diverted from landfills  6. ENERGY CONSERVATION, EFFICIENCY AND Conservation and Exemple 2 series of Jurisdictional Choice – The jurisdiction shall indicate a zEPI of 46 or less in each occupancy for which it intends to require enhanced energy	Occupat	50% 55% 550 SION
503.1 CHAPTER 302.1, 302.1.1, 602.1 604.1 CHAP	Minimum percentage of waste material diverted from landfills  6. ENERGY CONSERVATION, EFFICIENCY AND Conservation and Example 2 september	Occupal zEPI:	5% 5% 500 SION ncy:
503.1 CHAPTER 302.1, 302.1.1, 602.1 604.1 CHAP	Minimum percentage of waste material diverted from landfills  6. ENERGY CONSERVATION, EFFICIENCY AND Conservation and Exemples of Jurisdictional Choice — The jurisdiction shall indicate a zEPI of 46 or less in each occupancy for which it intends to require enhanced energy performance.  Automated demand response infrastructure	Occupal zEPI:	5% 5% 500 SION ncy:
503.1  CHAPTER  302.1, 302.1.1, 602.1  604.1  CHAP EFFIC  702.7	Minimum percentage of waste material diverted from landfills  6. ENERGY CONSERVATION, EFFICIENCY AND Conservation and Conservation of Servation of S	Occupar zEPI:	5% 5% 5% SION ncy: No
503.1  CHAPTER  302.1, 302.1.1, 602.1  604.1  CHAP EFFIC  702.7	Minimum percentage of waste material diverted from landfills  6. ENERGY CONSERVATION, EFFICIENCY AND CONTROL OF SEPI of Jurisdictional Choice – The jurisdiction shall indicate a zEPI of 46 or less in each occupancy for which it intends to require enhanced energy performance.  Automated demand response infrastructure TER 7. WATER RESOURCE CONSERVATION, QUARIENCY  Municipal reclaimed water	Occupar zEPI:	5% 5% 5% SION ncy: No
503.1  CHAPTER 302.1, 302.1.1, 602.1  604.1  CHAP EFFIC 702.7	Minimum percentage of waste material diverted from landfills  6. ENERGY CONSERVATION, EFFICIENCY AND Conservation and Conserv	Occupar zEPI: Yes LITY AND  Yes  ND COMF	SION
503.1  CHAPTER 302.1, 302.1.1, 602.1  604.1  CHAP EFFIC 702.7  0 804.2 807.1	Minimum percentage of waste material diverted from landfills  6. ENERGY CONSERVATION, EFFICIENCY AND Construction and Constru	Occupar zEPI:	No
503.1  CHAPTER  302.1, 302.1.1, 602.1  604.1  CHAP EFFIC  702.7	Minimum percentage of waste material diverted from landfills  6. ENERGY CONSERVATION, EFFICIENCY AND Construction and content of the process	Occupar zEPI:Yes LITY AND  Yes  ND COMF	No
503.1  CHAPTER 302.1, 302.1.1, 602.1  604.1  CHAP EFFIC 702.7  0 804.2 807.1	Minimum percentage of waste material diverted from landfills  6. ENERGY CONSERVATION, EFFICIENCY AND Conservation and Conservation of Conservation and Conserva	Occupan zEPI:	No

## Add new text as follows:

<u>402.3 Protection of high-risk buildings and structures.</u> Where this section is indicated to be applicable in Table 302.1, *buildings* and *structures* classified as risk categories III or IV in accordance with Section 1604.5 of the *International Building Code* shall not be located within a <u>500-year floodplain.</u>

Reason: The purpose of this proposal is to provide communities with an option to maximize the protection of buildings that offer essential services or that in severe floods present high risk to building occupants or the larger community. Such buildings, often referred to as "critical facilities," include buildings that offer shelter during times of emergency, buildings that house community protection services, water treatment facilities, facilities that house people who are immobile, and so forth. The *International Building Code* categorizes these buildings as Risk Category III and IV.

Increased levels of freeboard is one approach to protecting such facilities, but could be insufficient, particularly in communities that are highly vulnerable to sea level rise. Coastal communities may want to use climate change adaptation strategies that minimize the risk of damage to critical facilities, strategies that take into consideration the reduced predictability of hydrologic and meteorological conditions. The placement of critical facilities outside of the 500 year floodplain is one such approach.

Cost Impact: Will increase the cost of construction.

GG104-14: 402.3 (NEW)-GITLIN810

## GG105-14

302.1, 402.2., 402.2.3 (NEW), 402.2.3

**Proponent:** John McShane, U.S. Environmental Protection Agency, representing USEPA and Alan Luloff, Association of State Flood Plain Managers

#### Revise as follows:

## 302.1 Requirements determined by the jurisdiction.

The jurisdiction shall indicate the following information in Table 302.1 for inclusion in its code adopting ordinance:

- 1. The jurisdiction shall indicate whether requirements for residential buildings, as indicated in Exception 1 to Section 101.3, are applicable by selecting "Yes" or "No" in Table 302.1. Where "Yes" is selected, the provisions of ICC 700 shall apply and the remainder of this code shall not apply.
- 2. Where the jurisdiction requires enhanced energy performance for buildings designed on a performance basis, the jurisdiction shall indicate a zEPI of 46 or less in Table 302.1 for each occupancy required to have enhanced energy performance.
- 3. Where "Yes" or "No" boxes are provided, the jurisdiction shall check the box to indicate "Yes" where that section is to be enforced as a mandatory requirement in the jurisdiction, or "No" where that section is not to be enforced as a mandatory requirement in the jurisdiction.

## TABLE 302.1 REQUIREMENTS DETERMINED BY THE JURISDICTION

Section	Section Title or Description and Directives Requirer			
	CHAPTER 1.			
101.3 Exception 1.1	Detached one- and two-family dwellings and multiple single- family dwellings (townhouses) not more than three stories in height above grade plane with a separate means of egress, their accessory structures, and the site or lot upon which these buildings are located, shall	☐ Yes	□No	
101.3 Exception	Group R-3 residential buildings, their accessory structures, and the site or lot upon which these buildings are located, shall comply with ICC 700.	☐ Yes	No	
101.3 Exception 1.3	Group R-2 and R-4 residential buildings four stories or less in height above grade plane, their accessory structures, and the site or lot upon which these buildings are located, shall comply with ICC 700.	☐ Yes	No	
CHAPTER 4. SITE DEVELOPMENT AND LAND USE				
402.2.1	Flood hazard area preservation, general	☐ Yes	☐ No	
402.2.2	Flood hazard area preservation, specific	☐ Yes	☐ No	

402.2.3	Flood hazard area preservation, limitation	□ Yes	□ <u>No</u>	
402.3	Surface water protection	☐ Yes	☐ No	
402.5	Conservation	☐ Yes	☐ No	
402.7	Agricultural	Yes	☐ No	
402.8	Greenfield	☐ Yes	☐ No	
407.4.1	High-occupancy vehicle parking	☐ Yes	☐ No	
407.4.2	Low-emission, hybrid and electric vehicle parking	☐ Yes	☐ No	
409.1	Light pollution control	☐ Yes	☐ No	
СН	APTER 5. MATERIAL RESOURCE CONSERVATION	NAND EFF	ICIENCY	
503.1	Minimum percentage of waste material diverted from and part of the landfills and part of the lan		5%	
CHAPTER	CHAPTER 6. ENERGY CONSERVATION, EFFICIENCY AND CO2e EMISSION			
302.1, 302.1.1, 602.1	zEPI of Jurisdictional Choice – The jurisdiction shall indicate a zEPI of 46 or less in each occupancy for which it intends to require enhanced energy	Occupancy: zEPI:		
604.1	Automated demand response infrastructure		☐ No	
CHAPTER 7. WATER RESOURCE CONSERVATION, QUALITY AND EFFICIENCY				
702.7	Municipal reclaimed water	☐ Yes	☐ No	
CHAPTER 8. INDOOR ENVIRONMENTAL QUALITY AND COMFORT				
804.2	Post-Construction Pre-Occupancy Baseline IAQ	☐ Yes	☐ No	
807.1	Sound transmission and sound levels	☐ Yes	☐ No	
	CHAPTER 10. EXISTING BUILDINGS			
1007.2	Evaluation of existing buildings	☐ Yes	☐ No	
1007.3	Post Certificate of Occupancy zEPI, energy demand, and CO <sub>2</sub> e	☐ Yes	No	

## Revise as follows:

**402.2. Flood hazard areas.** For locations within *flood hazard areas*, unless compliance with Section 402.2.1, or Section 402.2.3 is required by Table 302.1, new buildings and structures and *substantial improvements* shall comply with Section 402.2.4 402.2.3.

## Add new text as follows:

<u>402.2.3 (New)Flood hazard area preservation, limitation on fill.</u> Where this section is indicated to be applicable in Table 302.1, fill shall not be used to support slab-on-grade foundations for new buildings and structures and substantial improvements.

## Revise as follows:

**402.2.34 Development in flood hazard areas.** New buildings, structures and *substantial improvements* constructed in *flood hazard areas* shall be in compliance with Section 1612 of the *International Building Code* provided the lowest floors are elevated or dry floodproofed to not less than 1 foot (25 mm) above the elevation required by Section 1612 of the *International Building Code*, or the elevation established by the jurisdiction, whichever is higher.

Reason: Fill used to elevate buildings in flood hazard areas can cause adverse environmental impacts. Most communities specify a maximum 2:1 slope or fill, in part to make lawn maintenance safer. That slope requirement can lead to significant areas of ground disturbance, loss of mature trees, and possible wetlands encroachment. Changes in drainage patterns can increase flooding of neighboring properties, creating liability for damage. Fill that is used to elevate buildings on slab foundations may slump when saturated or be eroded by moving flood waters, leading to structural damage when the slab is unsupported. For these reasons, some communities elect to limit the use of fill. This proposal gives communities that option, which has the added benefit of reinforcing other measures to preserve natural resources specified in Section 402. The National Flood Insurance Program's Community Rating System provides credits to communities that limit the use of fill, helping to reduce the cost of flood insurance for all property owners in those communities.

**Cost Impact:** Will not increase the cost of construction. This proposal could lower costs because, on average, elevating buildings on fill costs more than elevating buildings on other types of foundations.

GG105-14: 402.2.3 (New) #2-GITLIN812

GG106-14 202. 402.2.3

**Proponent:** Susan Gitlin, representing USEPA (gitlin.susan@epa.gov)

Add new definitions as follows:

## SECTION 202 DEFINITIONS

FLOOD INSURANCE RATE MAP. An official map of a community on which the Federal Emergency Management Agency has delineated both the special flood hazard areas and the risk premium zones applicable to the community.

<u>SPECIAL FLOOD HAZARD AREA.</u> The land area subject to flood hazards and shown on a <u>Flood Insurance Rate Map or other flood hazard map as Zone A, AE, A1-30, A99, AR, AO, AH, V, VO, VE, or V1-30.</u>

### Revise as follows:

**402.2.3 Development in flood hazard areas.** New buildings, structures and *substantial improvements* constructed in *flood hazard areas* shall be in compliance with Section 1612 of the *International Building Code* provided the lowest floors are elevated or dry floodproofed to not less than 1 foot (25 mm) above the elevation required by Section 1612 of the *International Building Code*, or the elevation established by the jurisdiction, whichever is higher <u>and</u>, if <u>located in riverine flood hazard areas</u>, it has been demonstrated through hydrologic and hydraulic <u>analyses performed by a registered design professional in accordance with standard engineering practice that the proposed buildings and structures, including associated grading or fill, when combined with all other existing and potential future *flood hazard area* encroachments, will not result in any increase in flood levels during the occurrence of the design flood and will not increase the floodwater velocity at the project site.</u>

**Exception:** New buildings, structures and substantial improvements in *flood* <u>hazard</u> areas designated on the Flood Insurance Rate Map as Zone AO or Zone AH.

**Reason:** The costs of recovering from floods are the highest of all natural disasters and even with substantial federal, state and local government risk management efforts damage costs are on a steady upward trend. One of the reasons that the costs associated with flood recovery are increasing is encroachments into the floodplain (Galloway, 2013). Current minimum standards of the National Flood Insurance Program and the International Code Series -- and the current *International green Construction Code* -- allow encroachments into riverine floodplains that can cause up to a foot of increased flooding (see figure 1 below). These encroachments on-average pinch in conveyance areas to half their normal

width, increase flood velocities by one-third and cause the extent of the flood hazard area to increase by 10 percent (Lulloff, 2013).

#### Figure 1- impact of encroachments into riverine flood hazard areas

It is important to note that this section, as written, only applies in riverine flood hazard areas, not in areas subject to coastal flooding where encroachments such as fill do not affect the base flood elevation in the same way they affect riverine floodplains.

The engineering analysis methods required by these revisions are routinely used by civil engineers and the engineering models used are available in the public domain. FEMA provides guidance on the use of these engineering models on their web site. The engineer conducting the analysis basically runs the analysis without the proposed encroachment (pre-development condition), and then uses the model to show the effect of the encroachment. The engineering model output shows the resulting differences in both flood elevations and flow velocities.

Construction that encroaches into the floodplain negatively impacts floodplain ecosystems and infringes upon the property rights of others by increasing flooding for existing development. A basic property legal principle that dates back to ancient Justinian (Roman) law is: "Sic utere tuo ut alienum non laedas", or "so use your own property that you do not injure others". Allowing new development that increases flood elevations and velocities on existing development injures others and therefore violates their property rights.(Kusler and Thomas, 2007; Thomas and Medlock, 2008) In addition,construction that encroaches into the floodplain is a public safety concern. Not only does it risk the health and safety of homeowners and their neighbors it puts at risk emergency response personnel that are called upon to rescue people trapped by flood water. More deaths are caused by flooding than any other natural disaster even though there is better knowledge about where flooding will occur than where tornados will strike, where forest fires will flare up and where the earth will quake.

Allowing new development to encroach into floodplains and increase flood elevations also impacts that long-term viability of the community. Allowing increased flooding increases costs for maintaining infrastructure (roads, bridges, sewer and water, pumping stations) and often results in blighted areas and commercial operations being closed for periods of time.

This revision is consistent with the National Flood Insurance Program which explicitly supports community standards that are higher than the federal minimum. One of the mechanisms FEMA uses to provide financial incentives to communities that adopt higher standards is the Community Rating System (CRS). Communities that adopt this component of the IgCC could be eligible for up to 110 points under the CRS program. Seven States and significant number of communities have restrictions on encroachments that go beyond the federal minimum.

These code revisions will help ensure that this "green" building code serves to prevent building construction that increases flooding on existing development or negatively impacts floodplain ecosystems. It should be noted that while these revisions minimize adverse impacts there are areas of the SFHA in which there is little or no velocity and therefore these revisions will not preclude any and all development in the SFHA.

The proposal in Section 402.2.3 closes an often exploited aspect of hydrologic and hydraulic analyses that allows an engineer to manipulate the roughness coefficient to obtain favorable results. For example, if an analysis shows that a proposed development with encroachment will increase flooding by a 0.3 of a foot trees could be removed to decrease friction to offset the increase. However, in doing so the flood water is sped up - in other words the velocity is increased (which in itself is a hazard because of increased scour, erosion, and hydrodynamic loads). Requiring no increase in flood velocity in addition to no increase in flood elevation closes this loop hole.

## Bibliography:

Galloway, Gerald, 2013. Plenary presentation at Association of State Floodplain Managers Nation Flood Conference, June 13, 2013.

Kusler, Jon, Thomas, Edward, 2007. No Adverse Impact and the Courts: Protecting the Property Rights of All.

Lulloff, Alan, 2013. The Floodway Encroachment Standard: Minimizing Cumulative Adverse Impacts.

Thomas, Edward and Medlock, Samantha, 2008, Mitigating Misery: Land Use and Protection of Property Rights Before the Next Big Flood.

**Cost Impact:** Will increase the cost of construction. In floodplains where the NFIP and the I-Codes already require analysis of the effect of encroachments, there will be no additional cost associated with preparation of the analysis. There is an additional cost in the other areas. Long term cost savings to the homeowner and community could be substantial due to reduced flood damages recognizing that in some instances items damaged are irreplaceable (family heirlooms, photographs, etc.).

GG106-14: 402.2.3 #1-GITLIN811

## GG107-14

## 402.3

**Proponent:** Susan Gitlin, U.S. Environmental Protection Agency, representing US Environmental Protection Agency (gitlin.susan@epa.gov)

#### Revise as follows:

**402.3 Surface water protection**. Where this section is indicated to be applicable in Table 302.1, buildings and building site improvements shall not be located over, or located within, a buffer <u>buffer</u> as established by the jurisdiction, around or adjacent to oceans, lakes, rivers, streams and other bodies of water that support or could support fish, recreation or industrial use. The width of the <u>buffer shall</u> be not less than the minimum <u>buffer width</u> shown in Table 402.3 or otherwise established by the jurisdiction. The <u>buffer buffer</u> shall be measured from the ordinary high-water mark of the body of water.

## **Exceptions:**

- 1. Buildings and associated site improvements specifically related to the use of the water including, but not limited to, piers, docks, fish hatcheries, and habitat restoration facilities, shall be permitted where the impacts of the construction and location adjacent to or over the water on the habitat is mitigated.
- 2. Buildings and associated site improvements shall be permitted where a wetlands permit has been issued under a national wetlands permitting program or otherwise issued by the authority having jurisdiction.

# TABLE 402.3(1) SURFACE WATER BUFFER WIDTHS\*

Surface water area	Stream or river width	Minimum buffer width
(Acres)	(Feet)	(Feet)
<u>&lt; 5</u>	<u>&lt; 15</u>	<u>50</u>
5 to 30	15 to 40	<u>75</u>
> 30	> 40	<u>100</u>

\*For surface waters with surrounding slopes equal to or greater than 10 percent but less than 15 percent, an additional 10 feet of buffer shall be added. For surface waters with surrounding slopes equal to or greater than 15 percent but less than 20 percent, an additional 15 feet shall be added. For areas with surrounding slopes equal to or greater than 20 percent, an additional 30 feet shall be added.

**Reason:** "Buffer" is defined in Chapter 2, but is not italicized in Chapter 4, so we recommend that this editorial correction be made. A comma is added to improve the flow of the first sentence.

Section 402.3 requires that, should this section be required by the jurisdiction, buildings and site improvements stay outside of a buffer area. The width (distance) of the buffer is left to be determined by the jurisdiction, which some jurisdictions might find burdensome. The effective default for the buffer distance is therefore zero, which is at odds with the intent of the section. This proposal presents a set of buffer distances that would serve as the default set of distances should the jurisdiction not be prepared to set the distances, or serves as guidance for a jurisdiction in its decision-making.

The distances provided in this table are based on scientific studies of the contributions of various- sized buffers to the protection of surface water areas and associated wildlife habitat, as well as on studies of the approaches to setting buffer distances adopted in ordinances.

The proposed table calls for increased distances for waterways located next to slopes of 10% as higher, as slopes are prone to increased erosion and runoff, both of which can damage water quality through increased loading of sediment and various pollutants. This reduces the ability of the water body to effectively filter pollutants and hurts its ecological productivity.

#### Bibliography:

DeLuca, W. V., C. E. Studds, and P. P. Marra. 2004. "The Influence of Land Use on the Integrity of Marsh Bird Communities of the Chesapeake Bay." *Wetlands* 24: 837-847.

Dillaha, T.A., R.B. Reneau, S. Mostaghimi, and D. Lee. 1989. "Vegetative Filter Strips for Agricultural Nonpoint Source Pollution Control." *Transactions of the ASAE* 32:513-519.

Dillaha, T. A., J. H. Sherrard, D. Lee, S. Mostaghimi, and V.O. Shanholtz. 1988. Evaluation of Vegetative Filter Strips as a Best Management Practice for Feed Lots." *Journal of the Water Pollution Control Federation* 60(7):1231-1238.

Environmental Law Institute. 2003. Conservation Thresholds for Land Use Planners. Washington DC. Federal

Interagency Floodplain Management Task Force (FIFMTF). 1996. *Protecting Floodplain Resources: A Guidebook for Communities*. Federal Emergency Management Agency (FEMA 2268/June 1996).

Fischer, R. A. 2000. "Width of riparian zones for birds." *Ecosystem Management and Restoration Research Program Technical Notes Collection*, U.S. Army Engineer Research and Development Center, Vicksburg, Mississippi. <a href="www.wes.army.mil/el/emrrp">www.wes.army.mil/el/emrrp</a>.

Houlahan, J.E. and C.S. Findlay. 2003. "The Effects of Adjacent Land Use on Wetland Amphibian Species Richness and Community Composition. " Canadian Journal of Fisheries and Aquatic Sciences 60:1078-1094.

Kuusemets, V. and U. Mander 1999. "Ecotechnological Measures to Control Nutrient Losses from Catchments." Water Science and Technology 40(10): 195-202.

Cost Impact: Will not increase the cost of construction.

GG107-14: 402.3-GITLIN842

## GG108-14 402.3, 402.4

**Proponent:** Brenda Thompson, Clark County Development Services, Las Vegas, NV, Chair, ICC Sustainability, Energy and High Performance Code Action Committee (SEHPCAC)

#### **Delete without substitution:**

**402.4 Wetland protection.** Buildings and building site improvements shall not be located within a wetland or within a buffer as established by the jurisdiction around a wetland.

**Exception:** Buildings and associated site improvements specifically related to the use of the wetland including, but not limited to, piers, docks, fish hatcheries, and habitat restoration facilities, shall be permitted where the impacts of the construction and location adjacent to or over the wetland on the habitat are mitigated.

**402.3 Surface water protection.** Where this section is indicated to be applicable in Table 302.1, buildings and building site improvements shall not be located over, or located within a buffer as established by the jurisdiction, around or adjacent to oceans, lakes, rivers, streams and other bodies of water that support or could support fish, recreation or industrial use. The buffer shall be measured from the ordinary high-water mark of the body of water.

#### **Exceptions:**

- Buildings and associated site improvements specifically related to the use of the water including, but not limited to, piers, docks, fish hatcheries, and habitat restoration facilities, shall be permitted where the impacts of the construction and location adjacent to or over the water on the habitat is mitigated.
- Buildings and associated site improvements shall be permitted where a wetlands permit
  has been issued under a national wetlands permitting program or otherwise issued by the
  authority having jurisdiction.

**Reason:** These sections are unenforceable because no guidance is provided for establishment of the size of the "buffer" referred to in each section.

This proposal was submitted by the ICC Sustainability Energy and High Performance Code Action Committee (SEHPCAC). The SEHPCAC was established by the ICC Board of Directors to pursue opportunities to improve and enhance International Codes with regard to sustainability, energy and high performance as it relates to the built environment included, but not limited to, how these criteria relate to the International Green Construction Code (IgCC) and the International Energy Conservation Code (IECC). This includes both the technical aspects of the codes as well as the code content in terms of scope and application of referenced standards. In 2012 and 2013, the SEHPCAC has held six two-day open meetings and 50 workgroup calls, which included members of the SEHPCAC as well as any interested parties, to discuss and debate proposed changes and public comments. Related documentation and reports are posted on the SEHPCAC website at: http://www.iccsafe.org/cs/SEHPCAC/Pages/default.aspx.

Cost Impact: Will not increase the cost of construction.

GG108-14: 402.3-THOMPSON302

## GG109-14 402.4

**Proponent:** Susan Gitlin, US Environmental Protection Agency, representing US Environmental Protection Agency (gitlin.susan@epa.gov)

#### Revise as follows:

**402.4 Wetland protection.** Building and building site improvements shall not be located within a wetland or within a buffer as established by the jurisdiction around the wetland. The width of the buffer shall be not less than the minimum buffer width shown in Table 402.4 or otherwise established by the jurisdiction.

**Exception:** Buildings and associated site improvements specifically related to the use of the wetland including, but not limited to, piers, docks, fish hatcheries, and habitat restoration facilities, shall be permitted where the impacts of the construction and location adjacent to or over the wetland on the habitat are mitigated.

## TABLE 402.4(1) WETLAND BUFFER WIDTHS\*

Wetland area (Acres)	Minimum buffer width (Feet)
<u>&lt; 5</u>	<u>50</u>
5 to 30	<u>75</u>
<u>&gt; 30</u>	<u>100</u>

\*For wetlands with surrounding slopes equal or greater to 10 percent but less than 15 percent, an additional 10 feet of buffer shall be added. For surface waters with surrounding slopes equal or greater than 15 percent but less than 20 percent, an additional 15 feet shall be added. For areas with surrounding slopes equal to or greater than 20 percent, an additional 30 feet shall be added.

**Reason:** Buffer" is defined in Chapter 2, but is not italicized in Chapter 4, so we recommend that this editorial correction be made. Section 402.4 requires that buildings and site improvements stay outside of a buffer area. The width (distance) of the buffer is left to be determined by the jurisdiction, which many jurisdictions could find burdensome. The default for the buffer distance is therefore effectively zero, which would be at odds with the intent of the section. This proposal presents a set of buffer distances that would serve as the default set of distances should the jurisdiction not be prepared to set the distances, or serve as guidance for a jurisdiction in its decision-making.

The distances provided in this table are based on scientific studies of the contributions of various-sized buffers to the protection of wetlands, as well as on studies of the approaches to setting buffer distances adopted in ordinances.

The proposed table calls for increased distances for wetlands located next to slopes of 10% or greater, as slopes are prone to increased erosion and runoff, both of which can damage water quality through increased loading of sediment and various pollutants. This reduces the ability of the water body to effectively filter pollutants and hurts its ecological productivity.

#### Bibliography:

DeLuca, W. V., C. E. Studds, and P. P. Marra. 2004. "The Influence of Land Use on the Integrity of Marsh Bird Communities of the Chesapeake Bay." *Wetlands* 24: 837-847.

Dillaha, T.A., R.B. Reneau, S. Mostaghimi, and D. Lee. 1989. "Vegetative Filter Strips for Agricultural Nonpoint Source Pollution Control." *Transactions of the ASAE* 32:513-519.

Dillaha, T. A., J. H. Sherrard, D. Lee, S. Mostaghimi, and V.O. Shanholtz. 1988. Evaluation of Vegetative Filter Strips as a Best Management Practice for Feed Lots." *Journal of the Water Pollution Control Federation* 60(7):1231-1238.

Environmental Law Institute. 2003. Conservation Thresholds for Land Use Planners.

Washington DC. Federal Interagency Floodplain Management Task Force (FIFMTF). 1996.

Protecting Floodplain Resources: A Guidebook for Communities. Federal Emergency Management Agency (FEMA 2268/June 1996).

Fischer, R. A. 2000. "Width of riparian zones for birds." *Ecosystem Management and Restoration Research Program Technical Notes Collection*, U.S. Army Engineer Research and Development Center, Vicksburg, Mississippi. <a href="https://www.wes.army.mil/el/emrrp">www.wes.army.mil/el/emrrp</a>.

Houlahan, J.E. and C.S. Findlay. 2003. "The Effects of Adjacent Land Use on Wetland Amphibian Species Richness and Community Composition." *Canadian Journal of Fisheries and Aquatic Sciences* 60:1078-1094.

Kuusemets, V. and U. Mander 1999. "Ecotechnological Measures to Control Nutrient Losses from Catchments." *Water Science and Technology* 40(10): 195-202.

Lowrance, R. and J.M. Sheridan. 2005. "Surface Runoff Water Quality in a Managed Three Zone Riparian Buffer. " *Journal of Environmental Quality* 34:1851-1859.

Mayer, P.M., S.K. Reynolds Jr., and T.J. Canfield. 2005. *Riparian Buffer Width, Vegetative Cover, and Nitrogen Removal Effectiveness: A Review of Current Science and Regulations*. EPA/600/R-05/118. Cincinnati, OH, U.S. Environmental Protection Agency.

McElfish, James M. Jr., Rebecca L. Kihslinger, and Sandra S. Nichols. *Planner's Guide to Wetland Buffers for Local Governments*. Environmental Law Institute, Washington, D.C. 2008.

Parkyn, S. 2004. "Review of Riparian Buffer Zone Effectiveness. MAF Technical Paper No. 2004/05". New Zealand Ministry of Agriculture and Forestry. Wellington, New Zealand. <a href="http://nzfsa.net/mafnet/rural-nz/sustainable-resource-use/resource-management/reviewriparian-buf-fer-zone-effectiveness/techpaper-04-05-riparianeffectiveness.Pdf">http://nzfsa.net/mafnet/rural-nz/sustainable-resource-use/resource-management/reviewriparian-buf-fer-zone-effectiveness/techpaper-04-05-riparianeffectiveness.Pdf</a>

Rubbo, M.J. and J.M. Kiesecker. 2005. "Amphibian Breeding Distribution in an Urbanized Landscape." *Conservation Biology* 19:504-511.

Semlitsch R.D. and J.R. Bodie. 2003. "Biological Criteria for Buffer Zones around Wetlands and Riparian Habitats for Amphibians and Reptiles." *Conservation Biology* 17(5): 1219-1228.

Sheldon, D., T. Hruby, P. Johnson, K. Harper, A. McMillan, S. Stanley, and E. Stockdale. 2005. *Freshwater Wetlands in Washington State - Vol. 1: A Synthesis of the Science*. Washington Department of Ecology, Olympia.

Syversen, N. 2005. "Effect and Design of Buffer Zones in the Nordic Climate: The Influence of Width, Amount of Surface Runoff, Seasonal Variation and Vegetation Type on Retention Efficiency for Nutrient and Particle Runoff." *Ecological Engineering* 24:483-490.

Wenger, S. 1999. A Review of the Scientific Literature on Riparian Buffer Width, Extent, and Vegetation. Available at www.rivercenter.uga.edu/service/tools/buffers/buffer lit review.pdf.

Cost Impact: Will not increase the cost of construction

GG109-14: 402.4-GITLIN845

## GG110-14 402.6

**Proponent:** Brenda Thompson, Clark County Development Services, Las Vegas, NV, Chair, Sustainability, Energy and High Performance Code Action Committee (SEHPCAC)

#### Delete without substitution:

**402.6 Park land.** Site disturbance or development of land located within a public park shall not be permitted.

#### **Exceptions:**

- 1.Buildings and site improvements shall be permitted to be located within a park where the building and site improvements serve a park-related purpose.
- 2.Park lands owned and managed by the Federal government shall be exempt from this prohibition.
- 3.Privately held property located within the established boundary of a park shall be exempt from this prohibition.

**Reason:** Section 402.6 has little value. Cities are not likely to allow people to develop in its parks. States and counties are going to control development in their parks and the Federal Interior Department will control development in its parks. The exception then says – well it's okay if it's for a park purpose.... The section has no impact on limiting the location of development. The second issue: compared to the other provisions of Section 402 – it is not a jurisdictional option –but mandatory for anyone adopting the code.

This proposal was submitted by the ICC Sustainability Energy and High Performance Code Action Committee (SEHPCAC). The SEHPCAC was established by the ICC Board of Directors to pursue opportunities to improve and enhance International Codes with regard to sustainability, energy and high performance as it relates to the built environment included, but not limited to, how these criteria relate to the International Green Construction Code (IgCC) and the International Energy Conservation Code (IECC). This includes both the technical aspects of the codes as well as the code content in terms of scope and application of referenced standards. In 2012 and 2013, the SEHPCAC has held six two-day open meetings and 50 workgroup calls, which included members of the SEHPCAC as well as any interested parties, to discuss and debate proposed changes and public comments. Related documentation and reports are posted on the SEHPCAC website at: http://www.iccsafe.org/cs/SEHPCAC/Pages/default.aspx.

Cost Impact: Will not increase the cost of construction.

GG110-14: 402.6-THOMPSON303

## GG111-14

202, 402.8

**Proponent:** Susan Gitlin, U.S. Environmental Protection Agency, representing US Environmental Protection Agency (gitlin.susan@epa.gov)

#### Delete without substitution:

#### SECTION 202 DEFINITIONS

<u>DIVERSE USE CATEGORIES.</u> Categories of occupancies and land uses which are designated as either community, retail or service facilities.

Community facilities. The community facilities category includes: child care; civic or community center; a building containing a place of worship; police or fire station; post office, public library, public park, school, senior care facility, homeless shelter, and similar social services facilities.

Retail uses. The retail use category includes: convenience store, florist, hardware store, pharmacy, grocery or supermarket and similar retail uses.

Service uses. The service use category includes: bank, coffee shop or restaurant; hair care; health club or fitness center; laundry or dry cleaner, medical or dental office and similar service uses.

#### Revise as follows:

**402.8 Greenfield sites.** Where this section is indicated to be applicable in Table 302.1, site disturbance or development shall not be permitted on *greenfield* sites.

**Exception:** The development of new buildings and associated site improvements shall be permitted on *greenfield* sites where the jurisdiction determines that adequate infrastructure exists, or will be provided, and where the sites comply with not less than one of the following:

- 1. The *greenfield* site is located within ¼ mile (0.4km) of developed residential land with an average density of not less than 8 dwelling units per acre (19.8 dwelling units per hectare).
- 2. The greenfield site is located within walkable proximity of neighborhood assets in accordance with ASTM WK31423. ¼ mile (0.4 km) distance, measured over roads or designated walking surfaces, of not less than 5 diverse uses and with ½ mile (0.8 km) walking distance of not less than 7 diverse uses. The diverse uses shall include not less than one use from each of the following categories of diverse uses; retail, service or community facility.
- 3. The *greenfield* site has access to transit service. The building on the building site shall be located in compliance with one of the following:

- 3.1. Within ¼ mile (0.4 km) distance, measured over designated walking surfaces of existing or planned bus or streetcar stops.
- 3.2. Within ½ mile (0.8 km) distance, measured over designated walking surfaces of existing or planned rapid transit stops, light or heavy passenger rail stations ferry terminals, or tram terminals.
- 4. The greenfield site is located adjacent to areas of existing development that have connectivity of not less than 90 intersections per square mile (35 intersections per square kilometer). Not less than 25 percent of the perimeter of the building site shall adjoin, or be directly across a street, public bikeway or pedestrian pathway from the qualifying area of existing development.
  - 4.1. Intersections included for determination of connectivity shall include the following:
    - 4.1.1. Intersections of public streets with other public streets;
    - 4.1.2. Intersections of public streets with bikeways and pedestrian pathways that are not part of a public street for motor vehicles; and
    - 4.1.3. Intersections of bikeways and pedestrian pathways that are not part of a public street for motor vehicles with other bikeways and pedestrian pathways that are not part of a public street for motor vehicles.
  - 4.2. The following areas need not be included in the determination of connectivity:
    - 4.2.1. Water bodies, including, but not limited to lakes and wetlands.
    - 4.2.2. Parks larger than ½ acre (2023 m²), designated conservation areas and areas preserved from development by the jurisdiction or by the state or federal government.
    - 4.2.3. Large facilities including, but not limited to airports, railroads yards, college and university campuses.

#### Add new standard(s) as follows:

#### **ASTM**

WK31423 New Specification for Standard Specification for Sustainably Siting A Building Relative to the Proximity to Public Transit

**Reason:** The Standard Specification for Demonstrating that a Building's Site is in Proximity to Neighborhood Assets, a product of the Building and Construction Subcommittee of ASTM's Sustainability Committee, provides a set of requirements for determining, measuring, and reporting whether a building is in sufficient proximity of neighborhood assets to allow occupants opportunity to walk to typical destinations. We recommend that the current language under item 2 of the Exception to 402.8 be amended to be based on the new standard, because:

- 1. The current IgCC language depends on the definition of "diverse use categories" in Section 202. That definition is not enforceable, as it leaves much up to the interpretation of the builder and code official. See, especially, the language at the end of each of the categories: "and similar social services facilities," "and similar retail uses," and "similar service uses." No criteria are provided to help define what is "similar," thus creating a vague definition that leaves the builder and code official in a tough spot. The proposal, which is based on the use of NAICS codes, would render the definition unnecessary and allow it to be deleted.
- 2. The ASTM standard requires that assets be within  $\frac{1}{2}$  mile of the building site, while IgCC currently requires that most assets be within  $\frac{1}{4}$  mile to be counted. The longer distance adds flexibility that will increase the applicability to suburban and urban neighborhoods.
- 3. The minimum number of required assets for the ASTM standard is 6, or 4 with a grocery store, whereas IgCC currently requires a minimum of 7 assets. The lower bar will further increase the applicability of the requirement to more types of neighborhoods.
- 4. The ASTM standard adds precision to the measurement of distance between the building site and assets requirements that add precision to the measurement and documentation processes.

The terms "neighborhood assets," "diverse uses," and "community services" are used interchangeably in green building and urban planning writings and initiatives. "Neighborhood assets" is offered here as a replacement for the term currently used in IGCC (i.e., "diverse uses"), both because it is the term used in the ASTM standard and because it may be "neighborhood assets" clearer to a non-urban planning audience.

Cost Impact: Will not increasethe cost of construction.

**Analysis:** A review of the standard proposed for inclusion in the code, ASTM WK31423 with regard to the ICC criteria for referenced standards (Section 3.6 of CP#28), will be posted on the ICC website on or before April 1, 2014.

GG111-14: 402.8 #1-GITLIN823

## GG112-14 202. 402.8

**Proponent:** Susan Gitlin, U.S. Environmental Protection Agency, representing US Environmental Protection Agency (gitlin.susan@epa.gov)

SECTION 202 DEFINITIONS

Delete without substitution:

#### SECTION 202 DEFINITIONS

RANSIT SERVICE. A service that a public transit agency serving the area has committed to provide including, but not limited to, bus, streetcar, light or heavy rail, passenger ferry or tram service.

#### Revise as follows:

**402.8 Greenfield sites.** Where this section is indicated to be applicable in Table 302.1, site disturbance or development shall not be permitted on *greenfield* sites.

**Exception:** The development of new buildings and associated site improvements shall be permitted on *greenfield* sites where the jurisdiction determines that adequate infrastructure exists, or will be provided, and where the sites comply with not less than one of the following:

- 1. The *greenfield* site is located within 1/4 mile (0.4 km) of developed residential land with an average density of not less than 8 dwelling units per acre (19.8 dwelling units per hectare).
- 2. The *greenfield* site is located within 1/4 mile (0.4 km) distance, measured over roads or designated walking surfaces, of not less than 5 diverse uses and within 1/2 mile (0.8 km) walking distance of not less than 7 diverse uses. The diverse uses shall include not less than one use from each of the following categories of diverse uses: retail, service, or community facility.
- 3. The *greenfield* site <u>is located in proximity to public transit in accordance with ASTM WK31430.</u>

  has access to transit service. The building on the building site shall be located in compliance with one of the following:
  - 3.1. Within 1/4 mile (0.4 km) distance, measured over designated walking surfaces, of existing or planned bus or streetcar stops.
  - 3.2. Within 1/2 mile (0.8 km) distance, measured over designated walking surfaces, of existing or planned rapid transit stops, light or heavy passenger rail stations, ferry terminals, or tram terminals.
- 4. The *greenfield* site is located adjacent to areas of existing development that have connectivity of not less than 90 intersections per square mile (35 intersections per square kilometer). Not less than 25 percent of the perimeter of the building site shall adjoin, or be directly across a street, public bikeway or pedestrian pathway from the qualifying area of existing development.
  - 4.1 Intersections included for determination of connectivity shall include the following:
    - 4.1.1. Intersections of public streets with other public streets;
    - 4.1.2. Intersections of public streets with bikeways and pedestrian pathways that are not part of a public street for motor vehicles; and
    - 4.1.3. Intersections of bikeways and pedestrian pathways that are not part of a public street for motor vehicles with other bikeways and pedestrian pathways that are not part of a public street for motor vehicles.
  - 4.2. The following areas need not be included in the determination of connectivity:
    - 4.2.1. Water bodies, including, but not limited to lakes and wetlands.

- 4.2.2. Parks larger than 1/2 acre (2023 m2), designated conservation areas and areas preserved from development by the jurisdiction or by the state or federal government.
- 4.2.3. Large facilities including, but not limited to airports, railroad yards, college and university campuses.

#### Add new standard(s) as follows:

#### **ASTM**

WK31430 New Specification for Standard Specification for Sustainably Siting A Building Relative to the Proximity to Public Transit

**Reason:** The Standard Specification for Demonstrating that a Building's Site Provides Access to Public Transit, a product of the Building and Construction Subcommittee of ASTM's Sustainability Committee, provides a set of requirements for determining, measuring, and reporting that a building is in sufficient proximity of neighborhood assets to provide occupants the opportunity to take public transit to places of employment and to run errands. We recommend that the current language under item 3 of the Exception to 402.8 be amended to be based on the new standard, because:

- 1. The provisions currently in IGCC do not require any consideration of the frequency of transit service. The current provisions call only for the existence or planned existence of a transit stop. Actual availability, as well as the frequency, of service are essential to the use of public transit as a means of transportation. The likelihood that someone will take public transit to get to work is dependent on a number of variables that define the *quality* of the service, including service reliability, frequency of the service, and number of stops on the route. Higher quality also increases the distances that people are willing to walk to get to a stop.
- stops for different types of services (e.g., bus vs. light rail). However, frequency of service is not considered. This is a fatal flaw, as frequency is an essential consideration in people's use of public transit for commuting purposes. In the ASTM standard, frequency of service is an integral component of the assessment of the availability of public transit to building occupants.
- 2. The measurement and documentation requirements in the ASTM standard would add both precision and alternatives to the requirements now in IGCC.
- 3. The ASTM standard allows for a greater range of transportation types than does IgCC. The ASTM standard contains a definition for "public transit" that is similar to, yet more precise, than the definition included in the current IGCC language. We propose that it be deleted in favor of the definition used in the ASTM standard, particularly in consideration of the fact that the term "transit service" is not used to any other IGCC provisions.

Cost Impact: Will not increase the cost of construction.

GG112-14: 402.8 #2-GITLIN825

## GG113-14 402.8

Proponent: Mark Nowak, representing Steel Framing Alliance

#### Revise as follows:

**402.8 Greenfield sites.** Where this section is indicated to be applicable in Table 302.1, site disturbance or development shall not be permitted on *greenfield* sites.

**Exception:** The development of new buildings and associated site improvements shall be permitted on *greenfield* sites where the jurisdiction determines that adequate infrastructure exists, or will be provided, and where the sites comply with not less than one of the following:

- 1. The *greenfield* site is located within 1/4 mile (0.4 km) of developed residential land with an average density of not less than 8 dwelling units per acre (19.8 dwelling units per hectare).
- 2. The *greenfield* site is located within 1/4 mile (0.4 km) distance, measured over roads or designated walking surfaces, of not less than 5 diverse uses and within 1/2 mile (0.8 km) walking distance of not less than 7 diverse uses. The diverse uses shall include not less than one use from each of the following categories of diverse uses: retail, service, or community facility.
- 3. The *greenfield* site has access to transit service. The building on the building site shall be located in compliance with one of the following:
  - 1. Within 1/4 mile (0.4 km) distance, measured over designated walking surfaces, of existing or planned bus or streetcar stops.
  - 2. Within 1/2 mile (0.8 km) distance, measured over designated walking surfaces, of existing or planned rapid transit stops, light or heavy passenger rail stations, ferry terminals, or tram terminals.
- 4. The greenfield site is located adjacent to areas of existing development that have connectivity of not less than 90 intersections per square mile (35 intersections per square kilometer). Not less than 25 percent of the perimeter of the building site shall adjoin, or be directly across a street, public bikeway or pedestrian pathway from the qualifying area of existing development.
  - 1. Intersections included for determination of connectivity shall include the following:
    - 1. Intersections of public streets with other public streets;
    - 2. Intersections of public streets with bikeways and pedestrian pathways that are not part of a public street for motor vehicles; and
    - 3. Intersections of bikeways and pedestrian pathways that are not part of a public street for motor vehicles with other bikeways and pedestrian pathways that are not part of a public street for motor vehicles.
  - 2. The following areas need not be included in the determination of connectivity:
    - 1. Water bodies, including, but not limited to lakes and wetlands.
    - 2. Parks larger than 1/2 acre (2023 m2), designated conservation areas and areas preserved from development by the jurisdiction or by the state or federal government.
    - 3. Large facilities including, but not limited to airports, railroad yards, college and university campuses.
- 5. The *greenfield*site is located within 1/2 mi (800 m) of a major highway interchange and the buildings primary purpose is to provide basic services to travelers including, but not limited to, hotels, motels, and restaurant facilities.
- 6. Educational and other campus settings.

**Reason:** The current text would prohibit construction on sites on large campus settings. Often these types of settings are designed to encourage walking within the campus, but because of their size, would not meet the Greenfield exceptions currently in the code, forcing them to build elsewhere and requiring transportation to another

site that meets the Greenfield exceptions. The current text also would prohibit services along highways that are critical to travelers. This would force travelers to drive even further into the nearest town for gas, food, or lodging. The code should not require practices that will increase the miles traveled as the current text would. This proposal will provide appropriate exceptions to permit more efficient development.

Cost Impact: Will not increase the cost of construction.

GG113-14: 402.8-NOWAK339

## GG114-14

#### 402.8

**Proponent:** Brenda Thompson, Clark County Development Services, Las Vegas, NV, Chair, ICC Sustainability, Energy and High Performance Code Action Committee (SEHPCAC)

#### Revise as follows:

**402.8 Greenfield sites.** Where this section is indicated to be applicable in Table 302.1, site disturbance or development shall not be permitted on greenfield sites.

**Exception:** The development of new buildings and associated site improvements shall be permitted on greenfield sites where the jurisdiction determines that adequate infrastructure exists, or will be provided, and where the sites comply with not less than one of the following:

- 1. The *greenfield* site is located within 1/4 mile (0.4 km) of developed residential land with an average density of not less than 8 dwelling units per acre (19.8 dwelling units per hectare).
- 2. The *greenfield* site is located within 1/4 mile (0.4 km) distance, measured over roads or designated walking surfaces, of not less than 5 diverse uses and within 1/2 mile (0.8 km) walking distance of not less than 7 diverse uses. The diverse uses shall include not less than one use from each of the following categories of diverse uses: retail, service, or community facility.
- 3. The *greenfield* site has access to transit service. The building on the building site shall be located in compliance with one of the following:
  - 3.1. Within 1/4 mile (0.4 km) distance, measured over designated walking surfaces, of existing or planned bus or streetcar stops.
  - 3.2. Within 1/2 mile (0.8 km) distance, measured over designated walking surfaces, of existing or planned rapid transit stops, light or heavy passenger rail stations, ferry terminals, or tram terminals.
- 4. The greenfield site is located adjacent to areas of existing development that have connectivity of not less than 90 intersections per square mile (35 intersections per square kilometer). Not less than 25 percent of the perimeter of the building site shall adjoin, or be directly across a street, public bikeway or pedestrian pathway from the qualifying area of existing development.
  - 4.1. Intersections included for determination of connectivity shall include the following:
    - 4.1.1 Intersections of public streets with other public streets;
    - 4.1.2. Intersections of public streets with bikeways and pedestrian pathways that are not part of a public street for motor vehicles; and
    - 4.1.3. Intersections of bikeways and pedestrian pathways that are not part of a public street for motor vehicles with other bikeways and pedestrian pathways that are not part of a public street for motor vehicles.
  - 4.2. The following areas need not be included in the determination of connectivity:
  - 4.2.1. Water bodies, including, but not limited to lakes and wetlands.

- 4.2.2. Parks larger than 1/2 acre (2023m2), designated conservation areas and areas preserved from development by the jurisdiction or by the state or federal government.
- 4.2.3. Large facilities including, but not limited to airports, railroad yards, college and university campuses.
- 5. Not less than 25 percent of the perimeter of the greenfield site shall adjoin, or be directly across at street, public bikeway or pedestrian pathway from the qualifying area of existing development. The following areas need not be included in the determination of connectivity:
  - 5.1. Water bodies, including, but not limited to lakes and wetlands.
  - 5.2. Parks larger than 1/2 acre (2023m²) designated conservation areas and areas preserved from development by the jurisdiction or by the state or federal government.
  - 5.3. Large facilities including, but not limited to airports, railroad yards, college and university campuses.

Reason: This proposal was submitted by the ICC Sustainability Energy and High Performance Code Action Committee (SEHPCAC). The SEHPCAC was established by the ICC Board of Directors to pursue opportunities to improve and enhance International Codes with regard to sustainability, energy and high performance as it relates to the built environment included, but not limited to, how these criteria relate to the International Green Construction Code (IgCC) and the International Energy Conservation Code (IECC). This includes both the technical aspects of the codes as well as the code content in terms of scope and application of referenced standards. In 2012 and 2013, the SEHPCAC has held six two-day open meetings and 50 workgroup calls, which included members of the SEHPCAC as well as any interested parties, to discuss and debate proposed changes and public comments. Related documentation and reports are posted on the SEHPCAC website at: http://www.iccsafe.org/cs/SEHPCAC/Pages/default.aspx.

The fourth exception to Sec. 402.8 confuses location (distance to intersections) and geometry (common perimeters) such that a site that complies with the distance to intersections requirement can still fail to meet the exception because of site geometry even though it has adequate connectivity.

This proposal separates the location and geometry requirements to create an additional exception. This minor relaxation of stringency of the code is warranted to make the code more flexible.

Cost Impact: Will not increase the cost of construction.

GG114-14: 402.8-THOMPSON936

## GG115-14

## 403.1

**Proponent:** Mike Fischer, Kellen Company, representing self (mfischer@kellencompany.com)

#### Revise as follows:

**403.1 Stormwater management.** Stormwater management systems, including, but not limited to, infiltration, evapo- transpiration; <u>vegetative roofing</u>; rainwater harvest and runoff reuse; shall be provided and maintained on the building site.

**Reason:** Vegetative roofing is a proven stormwater management technique. Including it in the cited mitigation measures is appropriate.

Cost Impact: Will not increase the cost of construction.

GG115-14: 403.1-FISCHER1165

# **GG116-14** 403.1.1, 403.1

**Proponent:** Brenda Thompson, Clark County Development Services, Las Vegas, NV, Chair, ICC Sustainability, Energy and High Performance Code Action Committee (SEHPCAC)

#### Revise as follows:

**403.1 Stormwater management.** Stormwater management systems, including, but not limited to, infiltration, evapo-transpiration; rainwater harvest and runoff reuse; shall be provided and maintained on the building site. Post development runoff rate, volume, and duration shall not exceed predevelopment values. A hydrologic analysis of the building site shall be prepared by a registered design professional or other *approved source*.

#### Delete without substitution:

**403.1.1 Increased runoff.** Stormwater management systems shall address the increase in runoff that would occur resulting from development on the building site and shall either:

- Manage rainfall onsite and size the management system to retain not less than the volume of a single storm which is equal to the 95<sup>th</sup>-percentile rainfall event and all smaller storms and maintain the predevelopment natural runoff; or
- 2. Maintain or restore the predevelopment stable, natural runoff hydrology of the site throughout the development or redevelopment process. Postconstruction runoff rate, volume, and duration shall not exceed predevelopment rates. The stormwater management system design shall be based, in part, on a hydrologic analysis of the building site.

**Reason:** A simple statement of the measurable performance objective is easier for code users. Guidance is given re: who should be providing hydrologic analysis, but the requirement to do so for every site is relaxed in recognition of smaller or simpler sites. This is aligned with the building code's approach to requiring soils investigations and reports before construction.

This proposal was submitted by the ICC Sustainability Energy and High Performance Code Action Committee (SEHPCAC). The SEHPCAC was established by the ICC Board of Directors to pursue opportunities to improve and enhance International Codes with regard to sustainability, energy and high performance as it relates to the built environment included, but not limited to, how these criteria relate to the International Green Construction Code (IgCC) and the International Energy Conservation Code (IECC). This includes both the technical aspects of the codes as well as the code content in terms of scope and application of referenced standards. In 2012 and 2013, the SEHPCAC has held six two-day open meetings and 50 workgroup calls, which included members of the SEHPCAC as well as any interested parties, to discuss and debate proposed changes and public comments. Related documentation and reports are posted on the SEHPCAC website at: http://www.iccsafe.org/cs/SEHPCAC/Pages/default.aspx.

Cost Impact: Will not increase the cost of construction.

GG116-14: 403.1-THOMPSON359

## GG117-14

202 (New), 403.1.1

**Proponent:** Karen Hobbs, Natural Resources Defense Council, representing Natural Resources Defense Council (khobbs@nrdc.org)

Add new definition as follows:

#### SECTION 202 DEFINITIONS

GREEN INFRASTRUCTURE. A soil- and vegetation-based approach to stormwater management that is cost-effective, sustainable and environmentally friendly. Green infrastructure management approaches and technologies infiltrate, evapotranspire, capture or reuse stormwater to maintain or restore natural hydrologies.

#### Revise as follows:

- **403.1.1 Increased runoff.** Stormwater management systems, including the use of green infrastructure, shall address the increase in runoff that would occur resulting from development on the building site. The stormwater system and shall—either: 1. manage rainfall onsite and size the management system to retain not less than the volume of a single storm that is equal to the 95<sup>th</sup>-percentile rainfall event and all smaller storms and ensure that runoff is not more than maintain the predevelopment natural runoff.; or
- 2. Maintain or restore the predevelopment stable, natural runoff hydrology of the site throughout the development or redevelopment process. Postconstruction runoff rate, volume, and duration shall not exceed predevelopment rates. The stormwater management system design shall be based, in part, on a hydrologic analysis of the building site.

**Reason:** The proposed change simplifies the code and clarifies the intent to provide on-site stormwater management. It also aligns the IgCC with LEED v. 4. The second clause is deleted for a number of reasons.

- 1. None of the terms are defined. What is predevelopment runoff refer to -- volume or rate or hydrograph?
- 2. Matching the predevelopment hydrology is not necessarily sufficient to adequately manage stormwater or protect water quality.

Having the same amount of runoff coming from a site post-development can result in more pollution, since there are more pollution sources on the developed site than in predevelopment condition. This is especially true for sites with relatively non-porous soils in predevelopment conditions.

The defined term GREEN INFRASTRUCTURE aligns with the definition of green infrastructure in LEED v. 4. This term must be defined to align with proposed changes to Chapter 4, stormwater management.

#### Bibliography:

U.S. EPA (2007). Reducing Stormwater Costs through Low Impact Development (LID) Strategies and Practices, p. iii, accessed at http://www.epa.gov/owow/NPS/lid/costs07/documents/ reducingstormwatercosts.pdf.

"Advocacy: Stormwater Case Studies," (2011) American Society of Landscape Architects, accessed at http://www.asla.org/ContentDetail. aspx?id=31301.

**Cost Impact:** Will not increase the cost of construction. A 2007 U.S. EPA study found that "in the vast majority of cases [green infrastructure] practices save money for developers, property owners and communities while protecting and restoring water quality." The American Society of Landscape Architects released a survey in October 2011 that found green infrastructure reduced or did not influence costs 75 percent of the time.

GG117-14: 403.1.1-HOBBS1173

## GG118-14

403.1.1

**Proponent:** Barry Greive, representing Target Corporation

(barry.greive@target.com)

#### Revise as follows:

**403.1.1 Increased runoff.** Stormwater management systems shall address the increase in runoff that would occur resulting from development on the building site and shall either:

- Manage rainfall onsite and size the management system to retain not less than the volume of a single storm which is equal to the 95<sup>th</sup>-percentile rainfall event <u>as recorded by the National</u> <u>Climatic Data Center or other approved precipitation records</u> and all smaller storms and maintain the predevelopment natural runoff; or
- 2. Maintain or restore the predevelopment stable, natural runoff hydrology of the site throughout the development or redevelopment process. Postconstruction runoff rate, volume, and duration shall not exceed predevelopment rates. The stormwater management system design shall be based, in part, on a hydrologic analysis of the building site.

**Reason:** The portion that allows use of the 95th percentile rainfall event data is vague and does not give clear direction regarding where the data should come from, this change clarifies this for consistency and allows a designing engineer to have consistent data for their calculations. The NCDC is also recognized by the EPA.

Cost Impact: Will not increase the cost of construction.

GG118-14: 403.1.1-GREIVE1097

GG 119-14

403.1, 403.1.1, 403.1.2, 403.1.3, 403.2, 403, 403.1 (New), 403.1.1 (New), 403.1.2 (New), 403.1.3 (New)

**Proponent:** Craig Conner, Self, representing self (craig.conner@mac.com)

Delete and substitute as follows:

**403.1 Stormwater management.** Stormwater management systems, including, but not limited to, infiltration, evapo-transpiration; rainwater harvest and runoff reuse; shall be provided and maintained on the building site.

**403.1.1 Increased runoff.** Stormwater management systems shall address the increase in runoff that would occur resulting from development on the building site and shall either:

- 1. Manage rainfall onsite and size the management system to retain not less than the volume of a single storm which is equal to the 95th-percentile rainfall event and all smaller storms and maintain the predevelopment natural runoff; or
- 2. Maintain or restore the predevelopment stable, natural runoff hydrology of the site throughout the development or redevelopment process. Postconstruction runoff rate, volume, and duration shall not exceed predevelopment rates. The stormwater management system design shall be based, in part, on a hydrologic analysis of the building site.

**403.1.2** Adjoining lots and property. The stormwater management system shall not redirect or concentrate off-site discharge that would cause increased erosion or other drainage related damage to adjoining lots or public property.

**403.1.3 Brownfields.** Stormwater management systems on areas of *brownfields* where contamination is left in place shall not use infiltration. Stormwater management systems shall not penetrate, damage, or otherwise compromise remediation actions at the building site.

**403.2 Coal tar sealants.** Coal tar sealants shall not be used in any application exposed to stormwater, wash waters, condensates, snowmelt, icemelt or any source of water that could convey coal tar sealants into soils, surface waters or groundwaters.

- <u>403.1 Stormwater management.</u> Stormwater management for the building *site or* complex of building sites *within the development* shall address the potential increase in runoff that would occur resulting from construction and shall either:
  - 1. Manage rainfall on-site to retain, use or infiltrate at a minimum, the volume of a single storm that is equal to the 95th percentile rainfall event; or
  - 2. Improve, maintain or restore the pre-development stable, runoff hydrology of the site in an approved manner. Runoff rate and volume shall not exceed predevelopment rates.

<u>403.1.1 Rainwater catchment.</u> Where allowed by the jurisdiction, rainwater catchment shall be permitted to be used as part of stormwater management.

<u>403.1.2 Site infiltration</u>. Infiltration into the site or development shall be permitted to be used as part of stormwater management. Site infiltration includes drainage of impermeable surfaces onto vegetated areas or permeable hardscapes.

<u>403.1.3 Adjoining lots.</u> The stormwater management system shall not cause increased erosion or other drainage related damage to adjoining *lots* or public property.

Reason: This modifies the storm water section.

Cost Impact: Will not increase the cost of construction

GG 119-14 : 403 (NEW)-CONNER1201

# **GG120-14** 404.1, 404.11

**Proponent:** Karen Hobbs, representing Natural Resources Defense Council (khobbs@nrdc.org)

#### Revise as follows:

**404.1 Landscape irrigation systems.** Landscapes shall be designed to limit or eliminate the use of potable water for irrigation. Irrigation of exterior landscaping shall comply with Sections 404.1.1 and 404.1.2.

**404.1.1 Water for outdoor landscape irrigation.** Outdoor Where provided, outdoor landscape irrigation systems shall be designed and installed to reduce potable water use by <u>not less than</u> 50 percent from a calculated mid-summer baseline in accordance with Section 404.1.2 or, where permitted by State regulation or local ordinances, the system shall be supplied by municipal reclaimed water or with <u>alternate onsite nonpotable water complying with Chapter 7.</u>

**Exceptions:** Potable water is permitted to be used as follows:

- 1. During the establishment phase of newly planted landscaping, not to exceed one year.
- 2. To irrigate food production.
- To supplement nonpotable water irrigation of shade trees provided in accordance with Section 408.2.3.
- 4. Potable water is permitted for landscape irrigation where approved by local ordinance or regulation.

**Reason:** Research has shown that, on average, about half of the water used in a single-family American home during the course of a year will be for landscape irrigation. Irrigation systems should not drive landscape design; rather, landscape design should determine the best form of irrigation and, indeed, whether irrigation is needed. This proposed change aligns the IGCC with LEED v. 4, Land water use reduction.

Cost Impact: Will not increase the cost of construction.

GG120-14: 404.1-HOBBS1043

## GG121-14

404.1.1, 404.1.1.1 (NEW)

**Proponent:** Kent Sovocool, representing Southern Nevada Water Authority (kent.sovocool@snwa.com)

#### Revise as follows:

**404.1.1 Water for outdoor landscape irrigation.** Outdoor landscape irrigation systems shall be designed and installed to reduce potable water use by 50 percent from a calculated mid-summer baseline in accordance with Sections 404.1.1.1 and 404.1.2 or, where permitted by State regulation or local ordinances, the system shall be supplied by municipal reclaimed water or with *alternate onsite nonpotable water* complying with Chapter 7.

**Exceptions:** Potable water is permitted to be used as follows:

- 1. During the establishment phase of newly planted landscaping.
- 2. To irrigate food production.
- 3. To supplement nonpotable water irrigation of shade trees provided in accordance with Section 408.2.3.
- 4. Potable water is permitted for landscape irrigation where approved by local ordinance or regulation.

#### Add new text as follows:

#### 404.1.1.1 Mid-summer baseline calculation.

The mid-summer baseline or theoretical peak water demand of a site shall be calculated as follows:

 $\frac{MSB = (ED - P) \times PFT \times 1.6 \times}{ILA}$ 

**Equation 4-1** 

where:

MSB = The mid-summer baseline in gallons.

<u>ED = The estimated peak demand month's average reference evapotranspirationa demand in inches.</u>

P = The estimated peak demand month's estimated average precipitation in inches.

PFT = The plant factor for turfgrass in accordance with ASABE S623 using cool or warm season turfgrass, whichever is most common to the region. Where the most common turfgrass type is unknown the average of the values for cool and warm season turfgrasses shall be used.

<u>ILA = The installed landscaped area in square feet assuming 100 percent coverage with turfgrass.</u>

#### Add new standard(s) as follows:

#### **ASABE**

#### ANSI/ASABE S623-XXXX Determining Landscape Plant Water Requirements

**Reason:** Section 404.1.1 states that irrigation systems must be designed and installed to reduce potable water use 50 percent from a "calculated mid-summer baseline" but gives no guidance as to how this is to be accomplished. The proposal gives clear directions for calculation of this baseline drawing on plant factors developed from an ANSI standard. This assures the intent and integrity of the code is met and allows the *authority having jurisdiction* to verify the requisite baseline without detailed knowledge of water use for individual plants in their area.

The ANSI ASABE S623 standard is in development and should be available by Dec 1, 2014.

Cost Impact: Will not increase the cost of construction.

**Analysis:** A review of the standard proposed for inclusion in the code, ANSI/ASABE S623-XXXX with regard to the ICC criteria for referenced standards (Section 3.6 of CP#28), will be posted on the ICC website on or before April 1, 2014.

GG121-14: 404.1.1-SOVOCOOL924

## GG122-14

#### 404.1.2

**Proponent:** Timothy Malooly, representing Water in Motion, Inc. (timm@watermotion.com)

#### Revise as follows:

**404.1.2 Irrigation system design and installation.** Where in-ground irrigation systems are provided, the systems shall comply with all of the following:

- The design and installation of outdoor irrigation systems shall be under the supervision of an irrigation professional accredited or certified by an appropriate local or national body.
- 2. Landscape irrigation systems shall not direct water onto building exterior surfaces, foundations or exterior paved surfaces. Systems shall not generate runoff.
- 3. Where an irrigation control system is used, the system shall be one that regulates irrigation based on weather, climatological or soil moisture status data. The controller shall have integrated or separate sensors to suspend irrigation events during rainfall.
- 4. Irrigation zones shall be based on plant water needs with plants of similar need grouped together. Turfgrass shall not be grouped with other plantings on the same zone.
- 5. Microirrigation zones shall be equipped with pressure regulators that ensure zone pressure is not greater than 40 psi (275.8 kPa), filters, and flush end assemblies.
- 6. Landscape sprinklers and emitters shall be listed and labeled to ASABE/ICC 802.
- 7. Sprinklers shall:
  - 1. Have nozzles with matched precipitation rates.
  - 2. Be prohibited on landscape areas less than 4 feet (1230 mm) in any dimension.
  - 3. Be prohibited on slopes greater than 1 unit vertical to 4 units horizontal (25- percent slope). Be permitted for use on turfgrass and crop areas only excepting microsprays of a flow less than 45 gallons (170 liters) per hour.

**Exception:** Where the application rate of the sprinklers is less than or equal to 0.5 inches (12.7 mm) per hour.

- 4. If of the pop-up configuration, pop-up to a height of not less than 4 inches (101 mm).
- 5. Only be installed in zones composed exclusively of sprinklers and shall be designed to achieve a lower quarter distribution uniformity of not less than 0.65.

#### Add new standard(s) as follows:

#### **ASABE**

ASABE/ICC 802-XXXX Landscape Irrigation Sprinkler and Emitter Standard

#### Reason:

I've requested addition of one call out to section 404.1.2. The new callout is numbered 6 and the former number 6 is moved to number 7. The new call out is "Landscape sprinklers and emitters shall be listed and labeled to ASABE/ICC 802".

The primary reason to add this call out is that ASABE in partnership with ICC have completed a standard for landscape sprinklers and emitters (ASABE/ICC 802). This standard should be added to the 2015 IgCC. Adding this call out will:

\* enable easier and improved selection process of landscape irrigation components when designing and specifying landscape irrigation systems

\* result in better compliance by installers of the goals and expectations of the design, specification and overall intent of projects undertaken within the IgCC

\*result in improved design and performance of landscape irrigation systems included in projects undertaken within the IgCC:

- \* furnish inspect-able elements of a project undertaken within the IgCC related to landscape irrigation system installation
  - \* result in enhanced safety and reliability of landscape irrigation system performance
- \* enable guidance of practitioners to include such listed and labeled equipment replacements or additions when undertaking landscape irrigation maintenance or retrofit events following a project undertaken within the IgCC.

The location of the proposed addition is consistent with the topics and text of the existing chapter and seems to be the most appropriate place to add the call out within the current structure and format of the IgCC.

Cost Impact: Will increase the cost of construction. Including the call out requested herein is estimated to increase the cost of construction of a landscape irrigation system on a property between 1% (one percent) and 3% (three percent) depending on several variables.

However, when calculating total cost of ownership and enhanced safety and reliability of system performance, the increased cost is likely to result in a payback period of one to three years.

Analysis: A review of the standard proposed for inclusion in the code, ASABE/ICC 802-XXXX with regard to the ICC criteria for referenced standards (Section 3.6 of CP#28), will be posted on the ICC website on or before April 1, 2014.

GG122-14: 404.1.2-MALOOLY1060

## GG123-14 404.1.2

**Proponent:** Brent Mecham, representing Irrigation Association (brentmecham@irrigation.org)

#### Revise as follows:

**404.1.2 Irrigation system design and installation.** Where in-ground irrigation systems are provided, the systems shall comply with all of the following:

- 1. The design and installation of outdoor irrigation systems shall be under the supervision of an irrigation professional accredited or certified by an appropriate local or national body.
- 2. Landscape irrigation systems shall not direct water onto building exterior surfaces, foundations or exterior paved surfaces. Systems shall not generate runoff.
- 3. Where an irrigation control system is used, the system shall be one that regulates irrigation based on weather, climatological or soil moisture status data. The controller shall have integrated or separate sensors to suspend irrigation events during rainfall.
- 4. Irrigation zones shall be based on plant water needs with plants of similar need grouped together. Turfgrass shall not be grouped with other plantings on the same zone.
- 5. Microirrigation zones shall be equipped with pressure regulators that ensure zone pressure is not greater than 40 psi (275.8 kPa)appropriate for the emission devices, filters, and flush end assemblies.
- 6. Sprinklers shall:
  - 6.1 Comply with ASABE/ICC 802. Have nozzles with matched precipitation rates.
  - 6.2 Be prohibited on landscape areas less than 4 feet (1230 mm) in any dimension.
  - 6.3 Be prohibited on slopes greater than 1 unit vertical to 4 units horizontal (25- percent slope).

**Exception:** Where the application rate of the sprinklers is less than or equal to 0.50.65 inches (42.719.1 mm) per hour.

- 6.4 Be permitted for use on turfgrass, ground cover areas less than 12 inches (300 mm) tall at mature height and crop areas only excepting microsprays of a flow less than 4530 gallons (470113.3 liters) per hour.
- 6.5 If of the pop-up configuration, shall have a pop-up to a height of not less than 4 inches (101 mm).
- 6.6 Only be installed in zones composed exclusively of sprinklers and shall be designed to achieve a lower quarter distribution uniformity of not less than 0.65.shall have matched precipitation rates within each zone.
- 7. Microirrigation emission devices shall:
  - 7.1 Comply with ASABE/ICC 802
  - 7.2 Be pressure compensating where they are drip emitters.

#### Add new standard(s) as follows:

#### **ASABE**

ASABE/ICC 802-201X Landscape Irrigation Sprinkler and Emitter Standard.

**Reason:** Draft 2 of the Landscape Sprinkler and Emitter standard is due for public release soon and hopefully the committee will have a final version by the time of the hearing meetings in late April.

Proposed changes to this section is to reflect provisions and consistency with the proposed Landscape Sprinkler and Emitter standard.

Item 5 is to remove the maximum pressure requirement so that design professionals will not be artificially constrained on the correct pressure needed for proper operation of a drip system. The inclusion in 6.7 that emitters be pressure compensating will help ensure proper delivery of water. This is especially important on very large systems where 40 psi would be limiting to proper hydraulics for efficient operation.

Item 6.1 is changed to reference that sprinklers and emitters comply with proposed standard. The current provision of 6.1 was added to 6.6.

Item 6.3 by increasing the application rate to 0.65 inches per hour allows the designer a wider product selection so that the irrigation can be designed more efficiently and take advantage of many new innovative nozzles and sprinklers. Current provision favors a limited product choice. Additionally, since the irrigation control system has to be one that uses advance technology and inputs to create proper schedules including cycle and soak which helps mitigate runoff as well as the lower precipitation rate.

Item 6.4 is modified so that extensive low-growing ground cover areas could be irrigated with sprinklers instead of drip emitters at the discretion of the irrigation designer. The goal is to deliver

water the most efficiently and also to minimize the amount of piping etc. required to irrigate a space which is a more sustainable approach. The sprinkler pop-up height would need to be sufficient to clear the vegetation for proper delivery and since the maximum popup height of sprinklers is twelve inches, that is why the maximum mature height of the plantings is twelve inches in the provision.

Cost Impact: Will not increase the cost of construction.

Analysis: A review of the standard proposed for inclusion in the code, ASABE/ICC 802-201X with regard to the ICC criteria for referenced standards (Section 3.6 of CP#28), will be posted on the ICC website on or before April 1, 2014.

GG123-14: 404.1.2-MECHAM715

## GG124-14 404.1.2

**Proponent:** Richard Miller, representing FLSS IAFC (rmiller@iafc.org)

#### Revise as follows:

**404.1.2 Irrigation system design and installation.** Where in-ground irrigation systems are provided, the systems shall comply with all of the following:

- 1. The design and installation of outdoor irrigation systems shall be under the supervision of an irrigation professional accredited or certified by an appropriate local or national body.
- 2. Landscape irrigation systems shall not direct water onto building exterior surfaces, foundations or exterior paved surfaces. Systems shall not generate runoff.
- 3. Where an irrigation control system is used, the system shall be one that regulates irrigation based on weather, climatological or soil moisture status data. The controller shall have integrated or separate sensors to suspend irrigation events during rainfall.
- 4. Irrigation zones shall be based on plant water needs with plants of similar need grouped together. Turfgrass shall not be grouped with other plantings on the same zone.
- 5. Microirrigation zones shall be equipped with pressure regulators that ensure zone pressure is not greater than 40 psi (275.8 kPa), filters, and flush end assemblies.
- 6. Irrigation sprinklers shall:
  - 1. Have nozzles with matched precipitation rates.
  - 2. Be prohibited on landscape areas less than 4 feet (1230 mm) in any dimension.
  - 3. Be prohibited on slopes greater than 1 unit vertical to 4 units horizontal (25-percent slope).

**Exception:** Where the application rate of the <u>irrigation</u> sprinklers is less than or equal to 0.5 inches (12.7 mm) per hour.

- 4. Be permitted for use on turfgrass and crop areas only excepting microsprays of a flow less than 45 gallons (170 liters) per hour.
- 5. If of the pop-up configuration, pop-up to a height of not less than 4 inches (101 mm).
- 6. Only be installed in zones composed exclusively of <u>irrigation</u> sprinklers and shall be designed to achieve a lower quarter distribution uniformity of not less than 0.65.

Reason: There are two different sprinklers referenced in the IgCC, irrigation and fire. Fire sprinklers are defined in the IBC, "Irrigation" is correct terminology for sprinklers used in landscaping/lawn irrigation.

"This proposal is approved by the Fire-CAC, but not reviewed by the SEHP-CAC"

Cost Impact: Will not increase the cost of construction.

GG124-14: 404.1.2-MILLER443

## GG125-14 404.1.2

Proponent: Ed Osann, representing Natural Resources Defense Council (eosann@nrdc.org)

#### Revise as follows:

**404.1.2 Irrigation system design and installation.** Where in-ground irrigation systems are provided, the systems shall comply with all of the following:

- 1. The design and installation of outdoor irrigation systems shall be under the supervision of an irrigation professional accredited or certified by an appropriate local or national body.
- Landscape irrigation systems shall not direct water onto building exterior surfaces, foundations, or exterior paved surfaces, or adjoining lots. Systems shall not generate runoff.
- 3. Where an irrigation control system is used, the system shall be one that regulates irrigation based on weather, climatological or soil moisture status data. The controller shall have integrated or separate sensors to suspend irrigation events during rainfall.
- 4. Irrigation zones shall be based on plant water needs with plants of similar need grouped together.
  - Turfgrass shall not be grouped with other plantings on the same zone.
- 5. Microirrigation zones shall be equipped with pressure regulators that ensure zone pressure is not greater than 40 psi (275.8 kPa), filters, and flush end assemblies.
- 6. Sprinklers shall:
  - 1. Have nozzles with matched precipitation rates.
  - 2. Be prohibited on landscape areas less than 4 feet (1230 mm) in any dimension.
  - 3. Be prohibited on slopes greater than 1 unit vertical to 4 units horizontal (25-percent slope).

**Exception:** Where the application rate of the sprinklers is less than or equal to 0.5 inches(12.7 mm) per hour.

- 4. Be permitted for use on turfgrass and crop areas only excepting microsprays of a flow less than 45 gallons (170 liters) per hour.
- 5. If of the pop-up configuration, pop-up to a height of not less than 4 inches (101 mm).
- 6. Only be installed in zones composed exclusively of sprinklers and shall be designed to achieve a lower quarter distribution uniformity of not less than 0.65.

**Reason:** Irrigation systems should be designed and installed to confine the application of water to intentionally targeted areas only. The list of precluded applications in subparagraph 2 of Section 404.1.2 should also include the direction of irrigation water across a lot line onto adjoining properties.

Cost Impact: Will not increase the cost of construction. Compliance can be achieved with good system design without cost impact.

GG125-14: 404.1.2-OSANN34

## GG126-14 404.1.2

**Proponent:** Kathleen Petrie, City of Seattle, Department of Planning and Development, representing Regional Code Collaboration (kathleen.petrie@seattle.gov)

#### Revise as follows:

**404.1.2 Irrigation system design and installation.** Where in-ground irrigation systems are provided, the systems shall comply with all of the following:

- The design and installation of outdoor irrigation systems shall be under the supervision of an irrigation professional accredited or certified by an appropriate local or national body.
- 2. Landscape irrigation systems shall not direct water onto building exterior surfaces, foundations or exterior paved surfaces. Systems shall not generate runoff or overspray.
- 3. Where an irrigation control system is used, the system shall be one that regulates irrigation based on weather, climatological or soil moisture status data. The controller shall have integrated or separate sensors to suspend irrigation events during rainfall.
- 4. Irrigation zones shall be based on plant water needs with plants of similar need grouped together. Turfgrass shall not be grouped with other plantings on the same zone.
- 5. Microirrigation zones shall be equipped with pressure regulators in accordance with manufacturer's specifications that ensure zone pressure is not greater than 40 psi (275.8 kPa), filters, and flush end assemblies.
- 6. <u>All required technologies shall be WaterSense labeled where the WaterSense label is available.</u>

**Exception:** Centrally controlled in-ground irrigation systems using weather or soil moisture to automatically adjust irrigation run-times.

- 7. 6. Automatic in-ground irrigation systems Sprinklers shall include the following:
  - 6.1 <u>Drip</u>, micro-irrigation, and <u>spray heads</u> <u>Have nozzles</u> with matched precipitation rates <u>within each zone</u>.
     6.2 <u>Be prohibited on landscape areas less than 4 feet (1230 mm) in any dimension</u>.
     6.3 <u>Be prohibited on slopes greater than 1 unit vertical to 4 units horizontal (25-percent slope)</u>.

**Exception:** Where the application rate of the sprinklers is less than or equal to 0.5 inches (12.7 mm) per hour. 6.4 Be permitted for use on turfgrass and crop areas only excepting microsprays of a flow less than 45 gallons (170 liters) per hour.

- 2. 6.5 If of the pop-up configuration, pop-up to a height of not less than 4 inches (101mm).
- 3. 6.6 Only be installed in zones composed exclusively of sS prinklers and shall be designed to achieve a lower quarter distribution uniformity of not less than 0.65.
- 4. Low precipitation rate, high distribution uniformity rotary nozzles for spray heads.
- 5. A mainline master valve or a combination of a master valve and pressure regulator.
- 6. Sprinkler heads with internal check valves.

**Reason:** The intent of this proposal is to continue to increase the efficiency of the irrigation system, by specifying the use of watersense where available, eliminating overspray, adding checkvalves, and the such. The proposal also addresses more effective design by matching precipitation rates by zone instead of one rate for all heads. Amidst conservation, we must also be mindful that we do not lose beauty, so the prohibition for use on areas less than 4 feet in any dimension was deleted, because many beautiful landscapes can happen in small places. Item 6.4 was deleted due to that we are hoping the original proponent will revise it this code cycle, however, it can be deleted now if they do not.

Cost Impact: Will not increase the cost of construction.

GG126-14: 404.1.2-PETRIE1151

## GG127-14 404.1.2

**Proponent:** Kent Sovocool, representing Southern Nevada Water Authority (kent.sovocool@snwa.com)

#### Revise as follows:

**404.1.2 Irrigation system design and installation.** Where in-ground irrigation systems are provided, the systems shall comply with all of the following:

- 1. The design and installation of outdoor irrigation systems shall be under the supervision of an irrigation professional accredited or certified by an appropriate local or national body.
- 2. Landscape irrigation systems shall not direct water onto building exterior surfaces, foundations or exterior paved surfaces. Systems shall not generate runoff.
- 3. Where an irrigation control system is used, the system shall be one that regulates irrigation based on weather, climatological or soil moisture status data. The controller shall have integrated or separate sensors to suspend irrigation events during rainfall.
- 4. Irrigation zones shall be based on plant water needs with plants of similar need grouped together.
  - Turfgrass shall not be grouped with other plantings on the same zone.
- 5. Microirrigation zones shall be equipped with pressure regulators that ensure zone pressure is not greater than 40 psi (275.8 kPa), filters, and flush end assemblies.
- 6. Sprinklers shall:
  - 1. Have nozzles with matched precipitation rates.
  - 2. Be prohibited on landscape areas less than 4 feet (1230 mm) in any dimension.
  - 3. Be prohibited on slopes greater than 1 unit vertical to 4 units horizontal (25-percent slope).

**Exception:** Where the application rate of the sprinklers is less than or equal to 0.5 inches (12.7 mm) per hour.

- 4. Be permitted for use on turfgrass and crop areas only excepting microsprays of a flow less than 45 gallons (170 liters) per hour.
- 5. If of the pop-up configuration, pop-up to a height of not less than 4 inches (101 mm).
- 6. Only be installed in zones composed exclusively of sprinklers and shall be designed to achieve a lower quarter distribution uniformity of not less than 0.65.
- 7. Water emission devices and sprinklers shall comply with ASABE/ICC 802 where the components to be installed are of classes of applicable products that are covered by ASABE/ICC 802.

#### Add new standard(s) as follows:

#### **ASABE**

ASABE/ICC 802-201X Landscape Irrigation Sprinkler and Emitter Standard

**Reason:** The ASABE/ICC Landscape Irrigation Sprinkler and Emitter Standard has been developed to assure minimum performance, safety, and marking requirements for landscape irrigation emission devices and sprinklers. It is important and reasonable to incorporate a requirement that these types of products meet this standard.

The Standard is almost complete and should be ready by Dec, 1, 2014. The current draft of the ASABE/ICC 802-201X can be viewed at:

# $\frac{http://www.iccsafe.org/cs/standards/IS-}{IEDC/Documents/DraftDocuments/LandscapeIrrigationSprinkIerEmitterStandard-Draft4.pdf}$

Cost Impact: Will not increase the cost of construction

**Analysis:** A review of the standard proposed for inclusion in the code, ASABE/ICC 802-201X, with regard to the ICC criteria for referenced standards (Section 3.6 of CP#28) will be posted on the ICC website on or before April 1, 2014.

GG127-14: 404.1.2-SOVOCOOL740

## GG128-14 404.2.1

**Proponent:** Maureen Traxler, representing City of Seattle Dept. of Planning & Development (maureen.traxler@seattle.gov)

#### Revise as follows:

**404.2.1 Treatment.** The treatment required to maintain appropriate water quality shall <del>comply with</del> be determined by the authority having jurisdiction.

Reason: This proposal corrects the choice of words in this section. It is possible to "comply with" Codes and rules, not with a person.

Cost Impact: Will not increase the cost of construction.

GG128-14: 404.2.1-TRAXLER480

## GG129-14 202, 405.1.3

**Proponent:** Brenda Thompson, Clark County Development Services, Las Vegas, NV, Chair, ICC Sustainability, Energy and High Performance Code Action Committee (SEHPCAC)

Delete without substitution:

#### SECTION 202 DEFINITIONS

#### FARMLAND.

**Farmlands of statewide significance.** Land, in addition to prime and unique farmlands, that is of statewide importance for the production of food, feed, fiber, forage and oil seed crops. Criteria for delineating this land is determined by the appropriate state agency.

**Prime farmland.** Land that has the best combination of physical and chemical characteristics for producing food, fiber, feed, forage, and oil seed crops and that is also available for these uses, including cropland, pastureland, forest land, range land and similar lands which are not water areas or urban or built-up land areas.

**Unique farmland.** Land other than prime farmland that is used for the production of specific high-value food or fiber crops. The land has the special combination of soil quality, location, growing season and moisture supply needed to economically produce sustained high-quality crops or high yields of a specific crop where the lands are treated and managed according to acceptable farming methods.

#### Revise as follows:

**405.1.3 Imported soils.** Topsoils or soil blends imported to a building site to serve as topsoil shall not be mined from the following locations:

- 1. Sites that are <u>identified as</u> prime farmland, unique farmland, or farmland of statewide importance by the USDA Natural Resources Conservation Service soil survey.
- 2. Greenfield sites where development is prohibited by Section 402.8.

**Exception:** Soils shall be permitted to be imported from the locations in Items 1 and 2 where those soils are a byproduct of a building and building site development process provided that imported soils are reused for functions comparable to their original function.

**Reason:** This proposal is a clarification. Currently the code uses language borrowed from the USDA's Natural Resources Conservation Service soil survey program to define farmlands of statewide significance, prime farmland, or unique farmland. These definitions were not designed to serve a regulatory function and contain subjective language.

Additionally, a user of the code does not really need to know how to define these farmlands, they merely need to know whether the land in question has already been defined under the NRCS soils survey program as any one of the three of the farmlands of interest in order to apply Section 405.1.3.

The proposed change eliminates needless and subjective verbiage while providing superior useability; owners, designers, and code officials merely have to access the applicable soil survey area to verify the status of the soil in question. <a href="http://websoilsurvey.sc.egov.usda.gov/App/HomePage.htm">http://websoilsurvey.sc.egov.usda.gov/App/HomePage.htm</a>

As the term is only used in Section 405.1.3, the SEHPCAC felt that it was best to incorporate the definition directly within that section.

This proposal was submitted by the ICC Sustainability Energy and High Performance Code Action Committee (SEHPCAC). The SEHPCAC was established by the ICC Board of Directors to pursue opportunities to improve and enhance International Codes with regard to sustainability, energy and high performance as it relates to the built environment included, but not limited to, how these criteria relate to the International Green Construction Code (IgCC) and the International Energy Conservation Code (IECC). This includes both the technical aspects of the codes as well as the code content in terms of scope and application of referenced standards. In 2012 and 2013, the

SEHPCAC has held six two-day open meetings and 50 workgroup calls, which included members of the SEHPCAC as well as any interested parties, to discuss and debate proposed changes and public comments. Related documentation and reports are posted on the SEHPCAC website at: <a href="http://www.iccsafe.org/cs/SEHPCAC/Pages/default.aspx">http://www.iccsafe.org/cs/SEHPCAC/Pages/default.aspx</a>.

Cost Impact: Will not increase the cost of construction.

GG129-14: 405.1.3-THOMPSON358

## GG130-14 405.1.4

Proponent: Brenda Thompson, representing SEHPCAC

#### Revise as follows:

**405.1.4 Soil reuse and restoration.** Soils that are being placed or replaced on a building site shall be prepared, amended and placed in a manner that establishes or restores the ability of the soil to support the vegetation that has been protected and that will be planted. Soil reuse and restoration shall be in accordance with Sections 405.1.4.1 and 405.1.4.2.

**Reason:** It does not make a difference if the soil originated on the site or not; use of the word "replace" in this section does not add meaning or trigger a specific requirement. "Amending" the soil is part of preparing it. There is no need to mention it separately. If soils are being placed, it implies there is no vegetation being protected in place. Vegetation protected in place should already have acceptable soil.

This proposal was submitted by the ICC Sustainability Energy and High Performance Code Action Committee (SEHPCAC). The SEHPCAC was established by the ICC Board of Directors to pursue opportunities to improve and enhance International Codes with regard to sustainability, energy and high performance as it relates to the built environment included, but not limited to, how these criteria relate to the International Green Construction Code (IgCC) and the International Energy Conservation Code (IECC). This includes both the technical aspects of the codes as well as the code content in terms of scope and application of referenced standards. In 2012 and 2013, the SEHPCAC has held six two-day open meetings and 50 workgroup calls, which included members of the SEHPCAC as well as any interested parties, to discuss and debate proposed changes and public comments. Related documentation and reports are posted on the SEHPCAC website at: http://www.iccsafe.org/cs/SEHPCAC/Pages/default.aspx.

Cost Impact: Will not increase the cost of construction.

GG130-14: 405.1.4-THOMPSON739

## GG131-14

405.1.4.3 (New)

Proponent: Brenda Thompson, Clark County Development Services, Las Vegas, NV, Chair, ICC Sustainability, Energy and High Performance Code Action Committee (SEHPCAC)

#### Add new text as follows:

405.1.4.3 (New)Reference soil. A soil sample or description shall be used as the reference soil for soil restoration in accordance with Section 405.1.4.2. One or more of the following shall be used as the basis for reference soils for the site:

- Soils characteristic of a site as described in Natural Resources Conservation <u>1.</u> Service soil surveys where mapped.
- Undisturbed soils on the site.
- <u>2.</u> 3. Undisturbed soils within the site's Natural Resources Conservation Service soil survey area that have vegetation, topography, or soil structure similar to the site.
- For sites that have no existing soil, soils within the site's Natural Resources 4. Conservation Service soil survey area that support species of vegetation intended to be used in the building project.

Reason: This proposal was submitted by the ICC Sustainability Energy and High Performance Code Action Committee (SEHPCAC). The SEHPCAC was established by the ICC Board of Directors to pursue opportunities to improve and enhance International Codes with regard to sustainability, energy and high performance as it relates to the built environment included, but not limited to, how these criteria relate to the International Green Construction Code (IgCC) and the International Energy Conservation Code (IECC). This includes both the technical aspects of the codes as well as the code content in terms of scope and application of referenced standards. In 2012 and 2013, the SEHPCAC has held six two-day open meetings and 50 workgroup calls, which included members of the SEHPCAC as well as any interested parties, to discuss and debate proposed changes and public comments. Related documentation and reports are posted on the SEHPCAC website at: http://www.iccsafe.org/cs/SEHPCAC/Pages/default.aspx.

The term "reference soil" is used throughout Section 405.1.4.2, Restoration, to identify the design objective of for soils placed, or restored on site. The section does not work without a definition for reference soil. "Reference soil is also used in the definition of CONSTRUCTION-COMPACTED SUBSOIL. The USDA's Natural Resources Conservation Services Web Soils Survey is an easy to use on-line database of the soils for almost all of the US. According to the NRCS: "Web Soil Survey (WSS) provides soil data and information produced by the National Cooperative Soil Survey. It is operated by the USDA Natural Resources Conservation Service (NRCS) and provides access to the largest natural resource information system in the world. NRCS has soil maps and data available online for more than 95 percent of the nation's counties and anticipates having 100 percent in the near future. The site is updated and maintained online as the single authoritative source of soil survey information.

Cost Impact: Will not increase the cost of construction.

GG131-14: 405.1.4.3 (NEW)-THOMPSON932

# GG132-14 405.2.2

**Proponent:** Denise Calabrese, Association of Professional Landscape Designers (APLD), representing APLD (info@apld.org)

### Revise as follows:

**405.2.2 Invasive plant species.** *Invasive plant species* shall not be planted on a building site. A management plan for the containment, removal and replacement of any *invasive plant species* currently on the site shall be generated based on either published recommendation for the referenced invasive plant or guidance <u>prepared submitted</u> by <u>a qualified professional the owner or owner's authorized agent</u>. Existing vegetation that is to be retained on a building site shall be protected as required by Section 405.2.

Reason: The term 'qualified professional' is undefined and could potentially be determined and decided on in such a way as to limit a person from the possibility of submitting the required information and thus regulate that person out of possible work. We believe it would be better to request specific information to be included on an Invasive Species Management Plan (Section 405.2.2) than to qualify that by using the undefined term 'qualified professional'.

Other sections in the code, for example Section 401.2, states *what* information has to be submitted to comply with that section and we feel that a similar language, requesting information by anyone who can supply that information, is a more effective way to submit an Invasive Species Management Plan.

**Cost Impact:** Will not increase the cost of construction. While there likely would not be any cost implications to the code official or building department, it may be a less expensive option for the consumer, while providing a wider range of professionals the opportunity to create and submit this documentation.

GG132-14: 405.2.2-CALABRESE1176

# GG133-14 SECTION 202 (New), 405.3

**Proponent:** Denise Calabrese, Association of Professional Landscape Designers (APLD) representing APLD (info@apld.org)

## Revise as follows:

405.3 Native plant landscaping Appropriate Plant Species Landscaping. Where new landscaping is installed as part of a site plan or within the building site, not less than 75 percent of the newly landscaped area shall be planted with native plant species. Plants for new landscaping shall be non-invasive and shall be appropriate plant species. Not less than 25 percent of the site vegetated area shall be comprised of plant species that are native to the site or cultivars of such species. The site vegetated area shall be the estimated area that will be covered by the plantings, ten years after installation. Non-invasive plant species chosen for the landscaping shall not be indicated, at the time of the landscape design, as an invasive plant species for the site location according to regional lists, local noxious weeds laws and federal noxious weeds laws. Regional invasive plant species lists, for the purposes of this section, shall be those lists that are developed through a vetted and transparent process resulting in a list that is accepted by regional stakeholders.

<u>Plants shall be nursery grown, legally harvested, or salvaged for reuse from either on or off the site. Nursery-grown plants shall comply with the requirements of the jurisdiction or, where jurisdiction requirements do not exist, ANSI Z60.1</u>

<u>Exception</u>: Vegetative roofs and sites utilized for food production shall not be required to meet the requirement for use of plant species that are native to the site or cultivars of such species.

#### Add new definition as follows:

## SECTION 202 DEFINITIONS

APPROPRIATE PLANT SPECIES. Native plants and non-native plants that are selected for use in a landscape design based on an evaluation by the landscape designer of the plant's cold hardiness, heat tolerance, salt tolerance, soil moisture range, plant water use requirements, soil volume requirements, soil pH requirements, sun and shade requirements, pest susceptibility, maintenance requirements, and ability to support the sustainability goals of the site including, but not limited to, energy conservation, water conservation, carbon sequestration, air and water filtration, erosion and sediment control, food production and biodiversity.

## Add new standard(s) as follows:

ANSI

Z60.1-2004 American Standard for Nursery Stock

**Reason:** The original language of Sec. 405.3 specified installing 75% native plants. APLD strongly supports inclusion of native plants in a design scheme; native plants can provide habitat for native wildlife including important pollinator species such as birds and insects that are necessary for plant reproduction including cultivation of crops. However, mandating such a high percentage of native plants can exclude the choice of other vegetation that also provides substantial ecosystem services. Such services include carbon storage (in the biomass of plants), energy conservation (such as the cooling properties of strategically placed plants), air and water filtration (removing pollutants from air and water), and erosion and sediment control. Plant choices should be based on the design intent, with the aim of improving landscape performance and reducing resource use. In some cases that may dictate primarily native plants; in others, it may lead to different choices. For instance, if an urban commercial site wishes to employ food production as its landscape performance goal, this may mean using fewer native plants.

APLD supports the goals of the Sustainable Sites Initiative (SITES), a coalition of The Ladybird Johnson Wildflower Center at the University of Texas at Austin, the U.S. Botanic Garden, and the American Society of Landscape Architects. SITES convened informed professionals and employed authoritative resources to create guidelines for sustainable

sites. APLD has relied on SITES' *Guidelines and Performance Benchmarks 2009* to inform our code change proposal, believing those Guidelines to be the best expression of sustainable landscape planning. Our proposal is adapted from SITES' Guidelines Prerequisite 4.2, "Use Appropriate, Non-invasive Plants." Note that 4.2 is a prerequisite; it is similar to a code in that, like a code, it is a minimum standard that must be met. In the prerequisite, no percentage of native plants is specified. Instead, "appropriate" plants are defined and specified. Appropriate plants are those that are best qualified to thrive in the site conditions and to meet the design intent; it is the equivalent of "right plant, right place," a time-honored mantra of landscape professionals and seasoned gardeners alike. Appropriate plants, native or non-invasive non-native, should be available as choices for the design professional. We endorse the concept of using appropriate plants, but added the 25% native plant requirement so that jurisdictions have a quantifiable metric for evaluating compliance and in recognition of the importance of the role of native plants in the landscape. We believe the 25% requirement is feasible and will not hinder the inclusion of other, non-native appropriate plants.

ANSI Z60.1-2004 American Standard for Nursery Stock is available for viewing/download free of charge at the following weblink: <a href="http://americanhort.org/documents/nursery">http://americanhort.org/documents/nursery</a> stock standards AmericanHort 2004.pdf

#### Bibliography:

Sustainable Sites Initiative. 2009, *The Sustainable Sites Initiative: Guidelines and Performance Benchmarks 2009*. Available at <a href="http://www.sustainablesites.org/report">http://www.sustainablesites.org/report</a>.

**Cost Impact:** Will not increase the cost of construction. Jurisdictions monitoring conformance to 405.3 may need to hire or contract with trained, knowledgeable personnel to assist in the review. Finding and obtaining specified native plants may raise costs if resources in the project's location are scarce, but in the majority of cases the native plants are not likely to cost more than non-native plants.

GG133-14: 405.3-CALABRESE1006

## GG134-14 405.3

**Proponent:** Brenda Thompson, Clark County Development Services, Las Vegas, NV, Chair, Sustainability, Energy and High Performance Code Action Committee (SEHPCAC)

### Delete without substitution:

**405.3 Native plant landscaping.** Where new landscaping is installed as part of a site plan or within the building site, not less than 75 percent of the newly landscaped area shall be planted with native plant species.

Reason: This proposal was submitted by the ICC Sustainability Energy and High Performance Code Action Committee (SEHPCAC). The SEHPCAC was established by the ICC Board of Directors to pursue opportunities to improve and enhance International Codes with regard to sustainability, energy and high performance as it relates to the built environment included, but not limited to, how these criteria relate to the International Green Construction Code (IgCC) and the International Energy Conservation Code (IECC). This includes both the technical aspects of the codes as well as the code content in terms of scope and application of referenced standards. In 2012 and 2013, the SEHPCAC has held six two-day open meetings and 50 workgroup calls, which included members of the SEHPCAC as well as any interested parties, to discuss and debate proposed changes and public comments. Related documentation and reports are posted on the SEHPCAC website at: <a href="http://www.iccsafe.org/cs/SEHPCAC/Pages/default.aspx">http://www.iccsafe.org/cs/SEHPCAC/Pages/default.aspx</a>.

There is an overwhelming consensus in the scientific and professional communities that biodiversity is the best defense against uncertain futures. The IgCC needs to be about protecting the future of as many species as it can. A limitation on the use of adapted species is a direct limitation on biodiversity.

The rigid advancement of native species plantings focuses on origin rather than function. This approach does not fully accommodate our present or our future.

It is important to remember that a typical definition of native plantings relies upon what vegetation was present at the site, or in the area, when European colonists arrived in America. This definition is thus both geographically and temporally dependent.

America today is not the continent the European colonists found when disembarking from their wooden ships. Today's managed landscapes are not the natural landscapes of 1600 a. d. Hardscapes have changed our hydrology. Public works and power generation projects have changed our watersheds; agricultural and industrial and development activities have altered the structural and chemical composition of our soils. Our atmosphere is different. Our climate and our patterns of precipitation are changing. Our world is warmer now, and will be warmer still. Our coastal shorelines will move inland.

The plants we use today need to perform in ways that are true in this time and place, not some other. Given the dynamism of our environment, and the particular challenges of the urban environment, it would be a mistake for the IGCC to erect barriers to appropriate plantings of vegetative materials simply because they are not deemed native, and to put forward non- appropriate plants for the installation simply because they are native.

## Bibliography:

Don't Judge Species on Their Origins; Nature 474,153–154 (09 June 2011) Mark A. Davis, Matthew K. Chew, Richard J. Hobbs, Ariel E. Lugo, John J. Ewel, Geerat J. Vermeij, James H. Brown, Michael L. Rosenzweig, Mark R. Gardener, Scott P. Carroll, Ken Thompson, Steward T. A. Pickett, Juliet C. Stromberg, Peter Del Tredici, Katharine N. Suding, Joan G. Ehrenfeld, J. Philip Grime, Joseph Mascaro, John C. Briggs. Don't Judge Species on Their Origins; Author affiliations

Moving Beyond the Natives/Exotics Debate; Urban Habitats, Vol. 7, (March 2012) Nina Bassuk and Michelle Sutton

<u>The Restoration Gene Pool Concept: Beyond the Native Versus Non-Native Debate;</u> Restoration Ecology Vol. 11 No. 3, pp. 281–290, T. A. Jones

Mother Nature's Melting Pot, New York Times, April 2, 2011, Hugh Raffles

Interwoven and Integrated: Non-native and Native Species in Life's Web; http://sutroforest.com/ June 23, 2011

<u>Another Kind of Genocide</u> Review of Invasion Biology: Critique of a Pseudoscience, a book by David Theodoropoulos; http://www.patternliteracy.com/ 2005 Toby Hemenway

Cost Impact: Will not increase the cost of construction

GG134-14: 405.3-THOMPSON360

GG135-14

405.1.1, 405.1.2, 405.1.3, 405.1.4, 405.1.4.1, 405.1.4.2, 405.1.5, 405.2.1.1, 405.1.6, 405.2.2, 405.2.1, 406.2, 405.2, 405, 405.1, 405.3, 406.1

Proponent: Craig Conner, Self, representing self (<a href="mailto:craig.conner@mac.com">craig.conner@mac.com</a>)

Delete Section 405 in its entirety and substitute as follows:

**SECTION 405** 

**MANAGEMENT OF VEGETATION, SOILS AND EROSION CONTROL** 

# SECTION 405 VEGETATION AND SOIL-PROTECTION

405.1 Vegetation and soil protection. Construction documents shall identify existing vegetation and soils located on a building site that are to be preserved and protected. Protected areas and plants with undisturbed soils shall be provided with a physical barrier, such as, but not limited to, temporary fencing or other physical barrier. Perimeters around trees shall be identified as a circle with a radius of not less than 1 foot (305 mm) for every inch (25.4 mm) of tree diameter, with a minimum radius of 5 feet (1524 mm). Perimeters around shrubs shall be not less than twice the radius of the shrub.

**Exception:** Approved alternative perimeters appropriate to the location and the species of the trees and shrubs.

405.2 Topsoil protection. *Topsoil* that potentially could be damaged by construction activities or equipment shall be removed from areas to be disturbed and stockpiled for future reuse on the *building* site or other approved location. *Topsoil* stockpiles shall be protected throughout the project with temporary or permanent soil stabilization measures to prevent erosion or compaction.

<u>405.3 Soil reuse and restoration.</u> Soils that are being placed or replaced on a *building site* shall be prepared, amended and placed in a manner that establishes or restores the ability of the soil to support the vegetation that has been protected and that will be planted.

## Delete and substitute as follows:

- **406.1. Building site waste management plan.** A building site waste management plan shall be developed and implemented to divert not less than 75 percent of the land-clearing debris and excavated soils. Land-clearing debris includes rock, trees, stumps and associated vegetation. The plan shall include provisions that address all of the following:
  - 1. Materials to be diverted from disposal by efficient usage, recycling or reuse on the buildingsite shall be specified.
  - 2. Diverted materials shall not be sent to sites that are agricultural land, flood hazard areas or greenfield sites where development is prohibited by Section 402.1 except where approved by the code official.
  - 3. The effective destruction and disposal of invasive plant species.
  - 4. Where contaminated soils are removed, the methods of removal and location where the soils are to be treated and disposed.
  - 5. The amount of materials to be diverted shall be specified and shall be calculated by weight or volume, but not both.
  - 6. Where the site is located in a federal or state designated quarantine zone for invasive insect species, building site vegetation management shall comply with the quarantine rules.
  - 7. Receipts or other documentation related to diversion shall be maintained through the course of construction. When requested by the code official, evidence of diversion shall be provided

Land-clearing debris shall be reused or otherwise diverted from landfill or other disposal. Land-clearing debris includes rock, trees, stumps and associated vegetation. Storage of site waste shall be in compliance with the combustible waste material requirements of Section 304 of the International Fire Code.

**Exception:** Section 402.8 shall not be required where not in compliance with jurisdictional, state or Federal regulation; or deemed impractical by the code official.

Reason: This makes the site waste management more useable.

Cost Impact: Will not increase the cost of construction.

## GG136-14

202 (New), 406.1, 406.2, 503.1

**Proponent:** Steven Ferguson, ASHRAE, representing ASHRAE (sferguson@ashrae.org)

Add new definition as follows:

## SECTION 202 DEFINITIONS

<u>ALTERNATIVE DAILY COVER.</u> Cover material other than earthen material placed on the surface of the active face of a municipal solid waste landfill at the end of each operating day to control vectors, fires, odors, blowing litter and scavenging.

### Revise as follows:

**406.1 Building site waste management plan.** A building site waste management plan shall be developed and implemented to divert not less than 75 percent of the land-clearing debris and excavated soils <u>from disposal at landfills</u>. Land-clearing debris includes rock, trees, stumps and associated vegetation.

The plan shall include provisions that address all of the following:

- 1. Materials to be diverted from disposal by efficient usage, recycling or reuse on the building site shall be specified.
- 2. Diverted materials shall not be sent to sites that are agricultural land, *flood hazard areas* or *greenfield* sites where development is prohibited by Section 402.1 except where approved by the code official.
- 3. The effective destruction and disposal of *invasive plant species*.
- 4. Where contaminated soils are removed, the methods of removal and location where the soils are to be treated and disposed.
- 5. The amount of materials to be diverted shall be specified and shall be calculated by weight or volume, but not both.
- 6. Where the site is located in a federal or state designated quarantine zone for invasive insect species, building site vegetation management shall comply with the quarantine rules.
- 7. Receipts or other documentation related to diversion shall be maintained through the course of construction. When requested by the *code official*, evidence of diversion shall be provided.
- **406.2 Construction waste.** Construction materials and waste and hardscape materials removed during site preparation shall be managed in accordance with Section 503.
- **503.1 Construction material and waste management plan.** Not less than 50 percent of nonhazardous construction waste shall be diverted from disposal <u>at landfills</u>, except where other percentages are indicated in Table 302.1. A Construction Material and Waste Management Plan shall be developed and implemented to recycle or salvage construction materials and waste. The Construction Material and Waste Management Plan shall comply with all of the following:
  - 1. The location for collection, separation and storage of recyclable construction waste shall be indicated.
  - Materials to be diverted from disposal by efficient usage, recycling, reuse, manufacturer's reclamation, or salvage for future use, donation or sale shall be specified.
  - 3. The percentage of materials to be diverted shall be specified and shall be calculated by weight or volume, but not both.

4. Receipts or other documentation related to diversion shall be maintained through the course of construction. Where requested by the *code official*, evidence of diversion shall be provided.

For the purposes of this section, construction materials and waste shall include all materials delivered to the site and intended for installation prior to the issuance of the certificate of occupancy, including related packaging. Materials that are processed for recycling and are used as alternative daily cover at landfills shall not be considered diverted materials. Construction and waste materials shall not include land-clearing debris, excavated soils and fill and base materials such as, but not limited to, topsoil, sand and gravel. Land-clearing debris shall include trees, stumps, rocks, and vegetation. Excavated soil, fill material and land-clearing debris shall be managed in accordance with Section 406.1.

**Reason:** The proposed change clarifies that waste diversion is intended to divert materials from being deposited in landfills. These modifications are consistent with recent changes to ANSI/ASHRAE/USGC/IES Standard 189.1-2011 in section 9.3.1 (addendum aq).

Section 406.1: The first sentence does not specify where the materials are to be diverted from, therefore I have added in the indication that diversion should be from disposal at landfill.

Section 503.1: The first sentence was made more specific by the addition of "at landfills". Furthermore, it will be more consistent with language in table 302.1, and with proposed changes to section 406.1.

New Definition for Section 202: this definition defines alternative daily cover, and is the same definition used in 189.1 9.3.1 addendum ag.

Cost Impact: Will not increase the cost of construction.

GG136-14: 406.1-FERGUSON864

## GG137-14 406.1

**Proponent:** Kathleen Petrie, City of Seattle, Department of Planning and Development, representing Regional Code Collaboration (kathleen.petrie@seattle.gov)

#### Revise as follows:

**406.1 Building site waste management plan.** A building site waste management plan shall be developed submitted with the construction documents and implemented to divert not less than 90 75 percent of the land-clearing debris and excavated clean soils. Land-clearing debris includes rock, trees, stumps and associated vegetation, and does not include invasive plant species. The plan shall include provisions that address all of the following:

- 1. Materials to be diverted from disposal by efficient usage, recycling or reuse on the building site shall be specified.
- Diverted materials shall not be sent to sites that are agricultural land, flood hazard areas or greenfield sites where development is prohibited by Section 402.1 except where approved by the code official.
- 3. The effective destruction and disposal of invasive plant species.
- 4. Where contaminated soils are removed, the methods of removal and location where the soils are to be treated and disposed.
- 5. The amount of materials to be diverted shall be specified and shall be calculated by weight or volume, but not both.
- 6. Where the site is located in a federal or state designated quarantine zone for invasive insect species, building site vegetation management shall comply with the quarantine rules.
- 7. Receipts or other documentation related to diversion the reuse, recycling and disposal of land-clearing debris and excavated clean soils shall be maintained through the course of construction. When requested by the code official, evidence of diversion shall be provided. Invasive plant species and contaminated soils shall be composted only in facilities that are licensed to handle the specific feedstock.

**Reason:** As currently written, it is not clear if 406.1 requires submittal of the building site waste management plan so this proposal helps to clarify.

Composting should be encouraged, and there are legitimate and appropriate composting systems and technologies which can effectively handle landclearing-debris comprised of either invasive plant species or contaminated soil. This proposal helps to encourage provide suitable direction for composting the more challenging feedstock.

This proposal also increases the minimum diversion percentage of clean material from 75% to 90%, because it has been proven in areas such as the City of Portland and City of Seattle that 100% of material can be successfully banned from landfills and incineration.

Cost Impact: Will not increase the cost of construction.

GG137-14: 406.1-PETRIE1189

## GG138-14

406.2, 406.1, 503.1

**Proponent:** Brenda Thompson, Clark County Development Services, representing Sustainability, Energy & High Performance Building Code Action Committee

#### Delete without substitution:

**406.2 Construction waste.** Construction materials and waste and hardscape materials removed during site preparation shall be managed in accordance with Section 503.

### Revise as follows:

406-503.1 Building site Waste management plan for land clearing debris and excavated soils. Not less than 50 percent of nonhazardous construction waste shall be diverted from disposal, except where other percentages are indicated in Table 302.1. A Construction Material and A building site waste management plan shall be developed and implemented to recycle or salvage construction materials and waste. The Construction Material and Waste Management Plan shall comply with divert not less than 75 percent of the land-clearing debris and excavated soils. Land-clearing debris includes rocks, trees and stumps and associated vegetation. The plan shall include provisions that address all of the following:

- 1. The location for collection, separation and storage of recyclable construction waste shall be indicated.
- 2.1. Materials to be diverted from disposal by efficient usage, recycling, reuse, manufacturer's reclamation, or salvage for future use, donation or sale or reuse on the building site shall be specified.
- 2. Diverted materials shall not be sent to sites that are agricultural land, flood hazard areas or greenfield sites where development is prohibited by Section 402.1 except where approved by the code official.
- 3. The percentage of materials to be diverted shall be specified and shall be calculated by weight or volume, but not both. The effective destruction and disposal of invasive plant species.
- 4. Where contaminated soils are removed, the methods of removal and location where the soils are to be treated and disposed.
- 5. The amount of materials to be diverted shall be specified and shall be calculated by weight or volume, but not both.
- 6. Where the site is located in a federal or state designated quarantine zone for invasive insect species.
- 4.7. Receipts or other documentation related to diversion shall be maintained through the course of construction. Where-When requested by the *code official*, evidence of diversion shall be provided.

For the purposes of this section, construction materials and waste shall include all materials delivered to the site and intended for installation prior to the issuance of the certificate of occupancy, including related packaging. Construction and waste materials shall not include land-clearing debris, excavated soils and fill and base materials such as,

but not limited to, topsoil, sand and gravel. Land- clearing debris shall include trees, stumps, rocks, and vegetation. Excavated soil, fill material and land-clearing debris shall be managed in accordance with Section 406.1.

503.42 Construction Building and paving construction material and waste management plan. Not less than 50 percent of nonhazardous building and paving construction waste shall be diverted from disposal, except where other percentages are indicated in Table 302.1. A Construction Material and Waste Management Plan shall be developed and implemented to recycle or salvage construction materials and waste. The Construction Material and Waste Management Plan shall comply with all of the following:

- 1. The location for collection, separation and storage of recyclable construction waste shall be indicated.
- 2. Materials to be diverted from disposal by efficient usage, recycling, reuse, manufacturer's reclamation, or salvage for future use, donation or sale shall be specified.
- 3. The percentage of materials to be diverted shall be specified and shall be calculated by weight or volume, but not both.
- 4. Receipts or other documentation related to diversion shall be maintained through the course of construction. Where requested by the *code official*, evidence of diversion shall be provided.

For the purposes of this section, <u>building and paving</u> construction materials and waste shall include all materials delivered to the site and intended for installation prior to the issuance of the certificate of occupancy, including related packaging. <u>Building and paving</u> construction and waste materials shall not include land-clearing debris, excavated soils and fill and base materials such as, but not limited to, topsoil, sand and gravel. <u>Land-clearing debris shall include trees</u>, <u>stumps</u>, <u>rocks</u>, and <u>vegetation</u>. <u>Excavated soil</u>, fill material and land-clearing debris shall be managed in accordance with Section 406.1.

**Reason:** Building site waste management overlaps in concept and implementation with that of construction waste management, and it therefore makes sense to combine them into a single section. Moreover, as the Sections 406 and 503 now cross-reference each other, this creates an opportunity to remove the (extraneous) cross-referencing language.

This proposal was submitted by the ICC Sustainability Energy and High Performance Code Action Committee (SEHPCAC). The SEHPCAC was established by the ICC Board of Directors to pursue opportunities to improve and enhance International Codes with regard to sustainability, energy and high performance as it relates to the built environment included, but not limited to, how these criteria relate to the International Green Construction Code (IgCC) and the International Energy Conservation Code (IECC). This includes both the technical aspects of the codes as well as the code content in terms of scope and application of referenced standards. In 2012 and 2013, the SEHPCAC has held six two-day open meetings and 50 workgroup calls, which included members of the SEHPCAC as well as any interested parties, to discuss and debate proposed changes and public comments. Related documentation and reports are posted on the SEHPCAC website at: <a href="http://www.iccsafe.org/cs/SEHPCAC/Pages/default.aspx">http://www.iccsafe.org/cs/SEHPCAC/Pages/default.aspx</a>.

Cost Impact: Will not increase the cost of construction.

GG138-14: 406.2-THOMPSON307

## GG139-14

202 (New), 406.3 (New)

**Proponent:** Jonah Cecil Scheib, Urban Green Council, representing Urban Green Council (cs@urbangreencouncil.org)

### Add new text as follows:

406.3 Concrete washout water. Concrete washout water shall be prohibited from entering sewers, catch basins, storm drains, natural and man-made bodies of water, and shall be prohibited from leaching into the ground. Concrete washout water shall be collected and contained in a reservoir on the concrete mixing truck or in a manufactured watertight container that is specifically designed and fabricated for the purpose of collecting and containing concrete washout water created during onsite operations. Collected concrete washout water shall be either transported offsite for treatment and disposal or allowed to remain onsite until the water component is completely evaporated or consumed by chemical reaction. The remaining dry material shall be reused, recycled or deposited in a landfill.

## Add new definition as follows:

## SECTION 202 DEFINITIONS

CONCRETE WASHOUT WATER. Wastewater from the rinsing of equipment used to mix, transport, convey or place concrete. Such equipment shall include, but be not limited to, concrete buckets, concrete hose lines and pumps, boots, shovels, finishing tools, wheelbarrows, motorized concrete carts, concrete pour funnels and chutes of concrete mixing trucks and machines.

Reason: The runoff from water that is used to rinse concrete trucks and related equipment is highly corrosive and should not be discharged onto public streets, as is commonly done. Residue from concrete components gives concrete washout water a pH comparable to Drano® Clog Remover, and contains many toxic metals and metalloids. These pollutants can damage municipal sewer systems, and the rivers into which these systems commonly outflow. Capturing concrete washout water will reduce its environmental effects. A regulation to this effect was established in New York City in 2011.

## Bibliography:

NYC Green Codes Task Force, Proposal HT13: Treat Corrosive Concrete Wastewater (Proposal)

NYC Local Law 70 of 2011 (Law; Legislative Summary)

NYC Building Code Section 3302.1 and 3303.15 (Code Reference)

Cost Impact: Will not increase the cost of construction.

GG139-14: 406.3 (NEW)-SCHEIB1119

GG 140-14

407, 407.1, 407.2, 407.2.1 (New), 407.2.2 (New), 407.2.3 (New), 407.3, 407.3.1, 407.3.2

**Proponent:** Hope Medina, representing Cherry Hills Village (hmedina@coloradocode.net); Craig Conner, representing self (craig.conner@mac.com)

### Revise as follows:

### **SECTION 407**

## TRANSPORTATION IMPACT BICYCLES

**407.1** Walkways and bicycle paths. Not less than one independent, paved walkway or bicycle path suitable for bicycles, strollers, pedestrians, and other forms of nonmotorized locomotion connecting a street or other path to a building entrance shall be provided. Walkways and bicycle paths shall connect to existing paths or sidewalks, and shall be designed to connect to any planned future paths. Paved walkways and bicycle paths shall be designed in accordance with Section 408.2.4. Walkways and bicycle paths shall connect to existing paths or sidewalks, and shall be designed to connect to planned future paths. Walkways and bicycle paths shall be designed to support stormwater management. Walkways and bicycle paths shall not interfere with fire and emergency apparatus, vehicle and personnel access.

**407.2 Changing and shower facilities Bicycle parking.** Buildings with a total building floor area greater than 10,000 square feet (929 m2) and that are required to be provided with long-term bicycle parking and storage in accordance with Section 407.3 shall be provided with onsite changing room and shower facilities. Not less than one shower shall be provided for each 20 long-term bicycle parking spaces, or fraction thereof. Where more than one changing room and shower facility is required, separate facilities shall be provided for each sex. Bicycle parking shall comply with Sections 407.2.1 through 407.2.3.

## Add new text as follows:

407.2.1 Number of spaces. The number of bicycle parking spaces shall be not less than one for each one hundred occupants and not less than four bicycle parking spaces shall be provided The occupant load shall be determined in accordance with Section 1004 of the *International Building Code* Accessory occupancy areas shall be included in the calculation of primary occupancy area

## **Exceptions:**

- 1. Bicycle parking shall not be required where the conditioned space is less than 2 000 square feet  $1232 \text{ m}^2$ )
- 2 Subject to the approval of the code official the number of bicycle parking spaces shall be permitted to be reduced due to building site characteristics including but not limited to isolation from other development
- 3 Bicycle parking shall not be required for Group R occupancies

Bicycle parking spaces for multiple buildings shall be permitted to be combined provided that the spaces are sufficient for the combined occupant load of the buildings

## 407.2.2 Description of spaces. Bicycle parking spaces shall comply with the following:

- 1. Shall have an area of not less than 18 inches 1457 mml by 60 inches 11524 mml for each bicycle-
- 2. Shall be provided with a rack or other facility for locking or securing each bicycle.

407.2.3 Location of spaces. The location of bicycle parking shall be designated on the site plan Vehicle parking spaces other than those required for local zoning requirements and the accessible parking required by the *International Building Code* shall be permitted to be used for the installation of bicycle parking spaces. Bicycle parking shall comply with the following:

- 1. Bicycle parking spaces shall be located within 100 feet of the main entrance of the building and shall be visible from the main entrance.
- 2 Bicycle parking shall be located at the same grade as the sidewalk or at a location reachable by a ramp or accessible route

**Exception:** Where directional signage is provided at the main *building* entrances, *bicycle parking* shall be permitted to be located inside a *building* or at locations not visible from the main entrance, provided that such locations are accessible.

## **Delete without substitution:**

**407.3 Bicycle parking and storage.** Long-term and short-term bicycle parking shall be designated on the site plan by a *registered design professional* and as specified in Table 407.3. The required number of spaces-shall be determined based on the net floor area of each primary use or occupancy of a building except where Table 407.3 specifies otherwise. Accessory occupancy areas shall be included in the calculation of primary occupancy area.

## Exceptions:

- Long-term bicycle parking shall not be required where the total building floor area is less than 2,500 square feet (232 m²).
- Subject to the approval of the code official, the number of bicycle parking spaces shall be permitted
  to be reduced because of building site characteristics including, but not limited to, isolation from
  other development.

# TABLE 407.3 BICYCLE PARKING

407.3.1 Short-term bicycle parking. Short-term bicycle parking shall comply with all of the following:

- 1. It shall be provided with illumination of not less than 1 footcandle (11 lux) at the parking surface;
- 2. It shall be located at the same grade as the sidewalk or at a location reachable by ramp or accessible route:
- 3. It shall have an area of not less than 18 inches (457 mm) by 60 inches (1524 mm) for each bicycle;
- 4. It shall be provided with a rack or other facility for locking or securing each bicycle; and-
- 5. It shall be located within 100 feet (30 480 mm) of, and visible from, the main entrance.

**Exception:** Where directional signage is provided at the main building entrances, short-term bicycle-parking shall be permitted to be provided at locations not visible from the main entrance.

407.3.2 Long-term bicycle parking. Long term bicycle parking shall comply with all of the following:

- 1. It shall be located on the same site and within the building or within 300 feet (91 440 mm) of the main entrances;
- 2. It shall be provided with illumination of not less than 1 footcandle (11 lux) at the parking surface;

- 3. It shall have an area of not less than 18 inches (457 mm) by 60 inches (1524 mm) for each bicycle; and
- 4. It shall be provided with a rack or other facility for locking or securing each bicycle.

Not less than 50 percent of long-term bicycle parking shall be within a building or provided with a permanent cover including, but not limited to, roof overhangs, awnings, or bicycle storage lockers.

Vehicle parking spaces, other than those required by Section 407.4, local zoning requirements and accessible parking required by the *International Building Code*, shall be permitted to be used for the installation of long term bicycle parking spaces.

**Reason:** The existing text for bicycle regulations is too complex. There is no need to distinguish between long term and short term parking. The equipment that will need to be provided are the same whether it's a bicycle parked for 3 hours or for 5, so why make this section more complicated and costly than what it needs to be. It's important to have reasonable requirements for bicycle parking, and should be encouraged to be used.

Showers and changing facilities are a requirement that is excessive. There is an additional cost associated with providing shower facilities for both sexes. Many of the jurisdictions around the country are in or have been in drought conditions where financial penalties are assessed for consuming more water than what is set per the water provider's tier systems. We have a chapter in this code titled Water Resource Conservation, Quality and Efficiency, but we have a needless requirement for shower facilities for what is considered long-term bicycle parking.

**Cost Impact:** Will not increase the cost of construction.

GG140-14: 407-MEDINA1193

# GG141-14

407.3

Proponent: Ed Fendley, USEPA, representing USEPA

## Revise as follows:

**407.3 Bicycle parking and storage.** Long-term and short-term bicycle parking shall be designated on the site plan by a *registered design professional* and as specified in Table 407.3. The required number of spaces shall be determined based on the net floor area of each primary use or occupancy of a building except where Table 407.3 specifies otherwise. Accessory occupancy areas shall be included in the calculation of primary occupancy area.

## **Exceptions:**

- 1. Long-term bicycle parking shall not be required where the *total building floor area* is less than 2,500 square feet (232 m<sup>2</sup>).
- Subject to the approval of the code official, the number of bicycle parking spaces shall
  be permitted to be reduced because of building site characteristics including, but not
  limited to, isolation from other development the building site is inaccessible to
  bicyclists such as, but not limited to, where the building site is accessible only via
  controlled-access highways.

Reason: The proposed language is offered as a substitute for the language currently in the second exception, which is overly broad and vague. In particular, the phrase "isolation from other development" does not present a good example of a reason for reducing bicycle spaces. "Isolation" feasibly could be interpreted as referring to a site just outside of an existing community, which may not be a long ride for bicyclists. Moreover, even if the site is miles away from other development, it could still be reached by bicyclists, as long as a road or path is available. Unless "isolation" is better defined, a lack of road (or path) that could legally be used by bicyclists to reach the building is a better indicator of whether people will bicycle to the building.

The change in wording, however, would not preclude a builder or code official from considering the distance from other development.

Cost Impact: Will not increase the cost of construction

GG141-14: 407.3-GITLIN184

# GG142-14 407.3

**Proponent:** Jonathan Siu, City of Seattle Dept. of Planning & Development, representing City of Seattle Dept. of Planning & Development (jon.siu@seattle.gov)

### Revise as follows:

**407.3 Bicycle parking and storage.** Long-term and short-term bicycle parking shall be designated on the site plan by a *registered design professional* and provided as specified in Table 407.3. The required number of spaces shall be determined based on the net floor area of each primary use or occupancy of a building except where Table 407.3 specifies otherwise. Accessory occupancy areas shall be included in the calculation of primary occupancy area.

## **Exceptions:**

- 1. Long-term bicycle parking shall not be required where the *total building floor area* is less than 2,500 square feet (232 m<sup>2</sup>).
- 2. Subject to the approval of the *code official*, the number of bicycle parking spaces shall be permitted to be reduced because of building site characteristics including, but not limited to, isolation from other development.

**Reason:** The intent of this proposal is to specify bicycle parking spaces are to be provided on the site. As currently written, this section only requires them to be shown on the site plan. The proposed text is also more consistent with the rest of Section 407, which describes what needs to be provided, but does not describe where the information is shown on the plans, nor who is required to provide the information.

Cost Impact: Will not increase the cost of construction. This is an editorial change that does not affect the requirements for bicycle parking.

GG142-14: 407.3-SIU1188

# GG143-14

## 407.3

**Proponent:** Susan Gitlin, US Environmental Protection Agency, representing US Environmental Protection Agency (gitlin.susan@epa.gov)

## Revise as follows:

**407.3 Bicycle parking and storage.** Long-term and short-term bicycle parking shall be designated on the site plan by a *registered design professional* and as specified in Table 407.3. The required number of spaces shall be determined based on the net floor area of each primary use or occupancy of a building except where Table 407.3 specifies otherwise. Accessory occupancy areas shall be included in the calculation of primary occupancy area.

## **Exceptions:**

- 1. Long-term bicycle parking shall not be required where the *total building floor area* is less than 2,500 square feet (232 m<sup>2</sup>).
- 2. Subject to the approval of the *code official*, the number of bicycle parking spaces shall be permitted to be reduced because of building site characteristics including, but not limited to, isolation from other development.

## TABLE 407.3 BICYCLE PARKING<sup>a</sup>

OCCUPANCY	SPECIFIC USE	SHORT-TERM SPACES	LONG-TERM SPACES <sup>b</sup>	
A-1	Movie theaters	1 per 50 seats; not less than 4		
	Concert halls, theaters other than for movies	1 per 500 seats	2 spaces	
A-2	Restaurants	1 per 50 seats; not less than 2		
A-3	Places of worship	1 per 500 seats		
A-3	Assembly spaces other than places of worship	1 per 25,000 square feet; not less than	1 per 50,000 square feet; not less than 2 spaces	
A-4 – A-5	All	1 per 500 seats	2 spaces	
В	All	1 per 50,000 square feet; not less than	1 per 25,000 square feet; not less than 2 spaces	
E	Schools	NoneNot less than 2 spaces	1 per 250 square feet of classroom area	
E, I-4	Day care	NoneNot less than 2	2 spaces	
F, H	All	NoneNot less than 2 spaces	1 per 25,000 square feet; not less than 2 spaces	
I-1	All	NoneNot less than 2	2 spaces	
I-2	All	1 per 25,000 square feet; not less than 2	1 per 50,000 square feet; not less than 2 spaces	

М	All	1 per 25,000 square feet; not less than 2 spaces	1 per 50,000 square feet; not less than 2 spaces
R-1	Hotels, motels, boarding houses	None Not less than 2 spaces	1 per 25,000 square feet; not less than 2 spaces
R-2, R-3, R-4	All	NoneNot less than 2	None
S	Transit park and ride lots	None	1 per 20 vehicle parking spaces
	Commercial parking facilities	1 per 20 vehicle parking spaces	None
	All other	None	2 spaces
Other	Outdoor recreation, parks	1 per 20 vehicle parking spaces; not less than 2 spaces	None

For SI: 1 square foot =  $0.0929 \text{ m}^2$ .

**Reason:** The use of bicycles as a means of transportation is thwarted when bicycle parking facilities are not available to riders. Whenever a building may be a destination for visitors or delivery personnel, it is important to provide short-term bicycle parking spots. This proposal revises Table 407.3 to require a minimum number of short-term bicycle parking spaces to types of buildings that could receive visitors and deliveries, but where no short-term bicycle parking is currently required.

### Bibliography:

Association of Pedestrian and Bicycle Professionals' Bicycle Parking Guidelines, 2<sup>nd</sup> Edition, 2010, www.apbp.org.

Cost Impact: Will increase the cost of construction. The code change proposal will slightly increase the cost of construction for a few types of buildings.

GG143-14: TABLE 407.3-GITLIN135

a. Requirements based on square feet shall be the net floor area of the occupancy or use.

b. When a calculation results in a fraction of space, the requirements shall be rounded to the next higher whole number.

## GG144-14

407.3, 407.3.1, 407.3.2

**Proponent:** Brenda Thompson, Clark County Development Services, Las Vegas, NV, Chair, ICC Sustainability, Energy and High Performance Code Action Committee (SEHPCAC)

## Revise as follows:

**407.3 Bicycle parking and storage.** Long-term and short-term bicycle parking shall be designated on the site plan by a *registered design professional* and as specified in Table 407.3. The required number of spaces shall be determined based on the net floor area of each primary use or occupancy of a building except where Table 407.3 specifies otherwise. Accessory occupancy areas shall be included in the calculation of primary occupancy area.

## **Exceptions:**

- 1. Long-term bicycle parking shall not be required where the *total building floor area* is less than 2,500 square feet (232 m<sup>2</sup>).
- 2. Subject to the approval of the *code official*, the number of bicycle parking spaces shall be permitted to be reduced because of building site characteristics including, but not limited to, isolation from other development.

## TABLE 407.3 BICYCLE PARKING<sup>a</sup>

OCCUPANCY	SPECIFIC USE	SHORT-TERM SPACES	LONG-TERM SPACES <sup>b</sup>	
A-1	Movie theaters	1 per 50 seats; not less than 4 spaces		
A-1	Concert halls, theaters other than for movies	1 per <del>500</del> 50 seats; not less than 4 spaces		
A-2	Restaurants	1 per 50 seats <u>or 1 space</u> <u>per 5000 square feet,</u> <u>whichever is greater;</u> not less than 2 spaces	2 spaces	
A-3	Places of worship	1 per 500 seats <u>; not less</u> <u>than 4</u>		
A-3	Assembly spaces other than places of worship	1 per 50 seats or 1 per 25,000 square feet, whichever is greater; not less than 24 spaces	1 per 50,000 square feet; not less than 2 spaces	
A-4 – A-5	All	1 per 500 seats; not less than 4	2 spaces	
В	All	1 per 50,00020,000 square feet; not less than 2 spaces	1 per 25,00010,000 square feet; not less than 2 spaces	
E	Schools	None	1 per 250 square feet of classroom area; not less than 2	
E, I-4	Day care	None	2 spaces	
F, H	All	None	1 per 25,000 square feet; not less than 2 spaces	
I-1	All	None	2 spaces	

I-2	All	1 per 25,000 square feet; not less than 2 spaces	1 per 50,000 square feet; not less than 2 spaces
М	All	1 per 25,00020,000 square feet; not less than 2 spaces	1 per <u>20 employees or</u> 50,000 square feet; not less than 2 spaces
R-1	Hotels, motels, boarding houses	None	1 per 25,000 square feet; not less than 2 spaces
R-2, R-3, R-4	All	None	None
S	Transit park and ride lots	None	1 per 20 <u>motor</u> vehicle parking spaces
	Commercial motor vehicle parking facilities	1 per 20 motor vehicle parking spaces; not less than 6 spaces	None1 per 20 motorized vehicle parking spaces; not less than 2 spaces. Exception: Unattended surface parking lots.
	All other	None	2 spaces
Other	Outdoor recreation, parks	1 per 20 vehicle parking spaces; not less than 2 spaces	None

For SI: 1 square foot =  $0.0929 \text{ m}^2$ .

# **407.3.1 Short-term bicycle parking.** Short-term bicycle parking shall comply with all of the following:

- 1. It shall be provided with illumination of not less than 1 footcandle (11 lux) at the parking surface;
- 2. It shall be located at the same grade as the sidewalk or at a location reachable by ramp or accessible route;
- 3. It shall have an area of not less than 18 inches (457 mm) by 60\_72 inches (1524\_1829 mm) for each bicycle;
- 4. It shall be provided with a rack or other facility for locking or securing each bicycle; and. Bicycle racks, where used, shall: support bicycles in not less than two places; allow for locking the bicycle frame and not less than one wheel with a U-style lock; be securely anchored to the ground; resist cutting, rusting, and deformation; and be installed in accordance with the rack manufacturer's specifications.
- 5. It shall be located within 100 feet (30 480 mm) of, and visible from, the main entrance.

**Exception:** Where directional signage is provided at the main building entrances, short-term bicycle parking shall be permitted to be <u>located inside the building or</u> provided at locations not visible from the main entrance.

**407.3.2 Long-term bicycle parking.** Long-term bicycle parking shall comply with all of the following:

a. Requirements based on square feet shall be the net floor area of the occupancy or use.

b. When a calculation results in a fraction of space, the requirements shall be rounded to the next higher whole number.

- 1. It shall be located on the same site and within the building or within 300 feet (91 440 mm) of the main entrances;
- 2. It shall be provided with illumination of not less than 1 footcandle (11 lux) at the parking surface;
- 3. It shall have an area of not less than 18 inches (457 mm) by 60 inches (1524 mm) for each bicycle; and
- 4. It shall be provided with a rack or other facility for locking or securing each bicycle.

  Bicycle racks, where used, shall: support bicycles in not less than two places; allow for locking the bicycle frame and not less than one wheel with a U-style lock; be securely anchored to the ground; resist cutting, rusting, and deformation; and be installed in accordance with the rack manufacturer's specifications.

Not less than 50 percent of long-term bicycle parking shall be within a building or provided with a permanent cover including, but not limited to, roof overhangs, awnings, or bicycle storage lockers.

Vehicle parking spaces, other than those required by Section 407.4, local zoning requirements and accessible parking required by the *International Building Code*, shall be permitted to be used for the installation of long term bicycle parking spaces.

**Reason:** We recommend that the bicycle parking requirements--including the provisions related to the minimum number of required spaces, the location of the parking spaces, the rack requirements, and the area provided per bicycle -- be updated to achieve greater consistency with the Association of Pedestrian and Bicycle Professionals' Bicycle Parking Guidelines Second Edition, 2010.

This proposal was submitted by the ICC Sustainability Energy and High Performance Code Action Committee (SEHPCAC). The SEHPCAC was established by the ICC Board of Directors to pursue opportunities to improve and enhance International Codes with regard to sustainability, energy and high performance as it relates to the built environment included, but not limited to, how these criteria relate to the International Green Construction Code (IgCC) and the International Energy Conservation Code (IECC). This includes both the technical aspects of the codes as well as the code content in terms of scope and application of referenced standards. In 2012 and 2013, the SEHPCAC has held six two-day open meetings and 50 workgroup calls, which included members of the SEHPCAC as well as any interested parties, to discuss and debate proposed changes and public comments. Related documentation and reports are posted on the SEHPCAC website at: http://www.iccsafe.org/cs/SEHPCAC/Pages/default.aspx.

Cost Impact: Will increase the cost of construction.

GG144-14: TABLE 407.3-THOMPSON305

# GG145-14

407.3.1

**Proponent:** Ed Fendley, US Environmental Protection Agency, representing USFPA

#### Revise as follows:

**407.3.1 Short-term bicycle parking.** Short-term bicycle parking shall comply with all of the following:

- It shall be provided with illumination of not less than 1 footcandle (11 lux) at the parking surface:
- 2. It shall be located at the same grade as the sidewalk or at a location reachable by ramp or accessible route;
- It shall have an area of not less than 18 inches (457 mm) by 60 inches (1524 mm) for each bicycle;
- 4. It shall be provided with a rack or other facility for locking or securing each bicycle; and
- 5. It shall be located within 50 feet (15,240 mm) 100 feet (30 480 mm) of, and visible from, the main entrance, or within 100 feet (30,480 mm) of the main entrance with directional signage provided at the main building entrance.

**Exception:** Where directional signage is provided at the main building entrances, short term bicycle parking shall be permitted to be provided at locations not visible from the main entrance.

**Reason:** When bicycle parking is located farther than 50 feet from an entrance, bicyclists tend to lock their bicycles to any fixture they can find – a tree, a bench, a parking meter, etc. This can cause damage to or reduce the utility of the fixture, and can create obstacles and hazards in walkways.

Accordingly, this proposal reduces the minimum distance between the front entrance and the short-term bicycle racks, but allows an exception for instances where signage is provided.

The current exception applies only to the fifth requirement, and only one part of the fifth requirement, at that. The exception would be clearer if it were combined with the fifth requirement as an alternative to the entirety of that requirement. In this proposal, we merged the exception with the fifth requirement and amended it slightly to allow for an exception to the 50-foot requirement. (Currently, the exception allows an option for placing the bicycle racks in a spot that is not visible at the main entrance. This proposal would expand that exception to pertain also to spots that are greater than 50' from the main entrance.)

## Bibliography:

Association of Pedestrian and Bicycle Professionals' *Bicycle Parking Guidelines*, 2<sup>nd</sup> Edition, 2010, <u>www.apbp.org.</u>

Cost Impact: Will not increase the cost of construction

GG145-14: 407.3.1 #1-GITLIN187

## GG146-14

407.3.1, 407.3.2

Proponent: Ed Fendley, U.S. Environmental Protection Agency, representing USEPA

## Revise as follows:

**407.3.1 Short-term bicycle parking.** Short-term bicycle parking shall comply with all of the following:

- 1. It shall be provided with illumination of not less than 1 footcandle (11 lux) at the parking surface:
- 2. It shall be located at the same grade as the sidewalk or at a location reachable by ramp or accessible route;
- 3. It shall have an area of not less than 18 inches (457mm) by 6072 inches (1524-1829mm) for each bicycle;
- 4. It shall be provided with a rack or other facility for locking or securing each bicycle; and
- 5. It shall be located within 100 feet (30 480 mm) of, and visible from, the main entrance.

**Exception:** Where directional signage is provided at the main building entrances, short-term bicycle parking shall be permitted to be provided at locations not visible from the main entrance.

**407.3.2 Long-term bicycle parking.** Long-term bicycle parking shall comply with all of the following:

- 1. It shall be located on the same site and within the building or within 300 feet (91 440 mm) of the main entrances;
- 2. It shall be provided with illumination of not less than 1 footcandle (11 lux) at the parking surface:
- 3. It shall have an area of not less than 18 inches (457mm) by 6072 inches (1524–1829mm) for each bicycle; and
- 4. It shall be provided with a rack or other facility for locking or securing each bicycle.

Not less than 50 percent of long-term bicycle parking shall be within a building or provided with a permanent cover including, but not limited to, roof overhangs, awnings, or bicycle storage lockers.

Vehicle parking spaces, other than those required by Section 407.4, local zoning requirements and accessible parking required by the *International Building Code*, shall be permitted to be used for the installation of long term bicycle parking spaces.

**Reason:** The length of a typical bicycle ranges between 5' and 6'.5' (60 inches) is too short to accommodate many bicycles. This proposal increases the length requirement to better accommodate the typical bicycle.

### Bibliography:

Association of Pedestrian and Bicycle Professionals' Bicycle Parking Guidelines, 2<sup>nd</sup> Edition, 2010, www.apbp.org

Minnesota Department of Transportation, *Mn/DOT Bikeway Facility Design Manual*, March 2007, http://www.dot.state.mn.us/bike/pdfs/manual/Chapter3.pdf

Cost Impact: Will increase the cost of construction. This proposal may slightly increase the cost of construction.

GG146-14: 407.3.1 #2-GITLIN401

# **GG147-14** 407.3.1, 407.3.2

Proponent: Ed Fendley, U.S. Environmental Protection Agency, representing USEPA

## Revise as follows:

**407.3.1 Short-term bicycle parking.** Short-term bicycle parking shall comply with all of the following:

- 1. It shall be provided with illumination of not less than 1 footcandle (11 lux) at the parking surface:
- It shall be located at the same grade as the sidewalk or at a location reachable by ramp or accessible route;
- 3. It shall have an area of not less than 18 inches (457 mm) by 60 inches (1524 mm) for each bicycle;
- 4. It shall be provided with a rack or other facility for locking or securing each bicycle; and
- 5. It shall be located within 100 feet (30 480 mm) of, and visible from, the main entrance.

**Exception:** Where directional signage is provided at the main building entrances, short-term bicycle parking shall be permitted to be provided at locations not visible from the main entrance.

6. Each rack shall provide not less than two points of contact between the bicycle frame and the rack and allow that the frame and not less than one wheel of the bicycle be locked to the rack with a U-shaped shackle lock.

## 407.3.2 Long-term bicycle parking.

Long-term bicycle parking shall comply with all of the following:

- 1. It shall be located on the same site and within the building or within 300 feet (91 440 mm) of the main entrances;
- 2. It shall be provided with illumination of not less than 1 footcandle (11 lux) at the parking surface:
- 3. It shall have an area of not less than 18 inches (457 mm) by 60 inches (1524 mm) for each bicycle; and
- 4. It shall be provided with a rack or other facility for locking or securing each bicycle.
- 5. Each rack shall provide not less than two points of contact between the bicycle frame and the rack and allow that the frame and not less than one wheel of the bicycle be locked to the rack with a U- shaped shackle lock.

Not less than 50 percent of long-term bicycle parking shall be within a building or provided with a permanent cover including, but not limited to, roof overhangs, awnings, or bicycle storage lockers.

Vehicle parking spaces, other than those required by Section 407.4, local zoning requirements and accessible parking required by the *International Building Code*, shall be permitted to be used for the installation of long term bicycle parking spaces.

Reason: This proposal addresses two criteria essential to effective bicycle racks: bicycle security and bicycle stability. For bicycles to be used as a means of transportation, bicyclists need to be confident that they have a place to store or park their bikes that is reasonably safe from theft. The recent rise in bicycle theft makes the need for such security of particular importance. Cable locks and chains are easily cut; u-shaped shackle locks provide a much more reliable means of securing a bicycle. Thus, racks should accommodate u-shaped locks and allow for the use of such locks to secure frame of the bicycle and at least one wheel to the rack.

Bicycle stability is important as it makes the rack more usable for the bike rider and reduces the chances that a bicyclist will use more space than necessary. More specifically, a bike rack should provide two points of contact between the rack and the frame of the bicycle. This provides support for the bicycle as the rider locks and unlocks the bicycle and helps keep a bicycle in place if another rider touches the bicycle when locking up or removing another bicycle. Absent this support, many riders place their bicycles parallel to the set of racks, thus using many spaces that had been intended for other riders and effectively reducing the number of available bicycle spaces.

## **Bibliography:**

Association of Pedestrian and Bicycle Professionals' *Bicycle Parking Guidelines*, 2<sup>nd</sup> Edition, 2010, www.apbp.org.

Cost Impact: Will increase the cost of construction. The code change proposal may increase the cost of construction.

GG147-14: 407.3.1#3-GITLIN189

## GG148-14

## 407.3.1, 407.3.2

**Proponent:** Kathleen Petrie, City of Seattle, Department of Planning and Development, representing Regional Code Collaboration (kathleen.petrie@seattle.gov)

## Revise as follows:

**407.3.1 Short-term bicycle parking.** Short-term bicycle parking shall comply with all of the following:

- 1. It shall be provided with illumination of not less than 1 footcandle (11 lux) at the parking surface:
- 2. It shall be located at the same grade as the sidewalk or at a location reachable by ramp or accessible route;
- 3. <u>Horizontal parking spaces</u> # shall have an-floor area of not less than 18 inches (457 mm) by 60 inches (1524mm) for each bicycle.
- 4. Vertical parking spaces shall have a floor area of not less than 18 inches (457 mm) by 44 inches (1118 mm) for each bicycle with not less than 24 inches (610 mm) of clearance above the highest point of the bicycle rack;
- <u>5</u> <u>4</u>. It shall be provided with a rack or other facility for locking or securing each bicycle; and
- <u>6 5.</u> It shall be located within 100 feet (30 480 mm) of, and visible from the main entrance.

**Exception:** Where directional signage is provided at the main building entrances, short term bicycle parking shall be permitted to be provided at locations not visible from the main entrance.

**407.3.2 Long-term bicycle parking.** Long-term bicycle parking shall comply with all of the following:

- 1. It shall be located on the same site and within the building or within 300 feet (91 440 mm) of the main entrances;
- 2. It shall be provided with illumination of not less than 1 footcandle (11 lux) at the parking surface;
- Horizontal parking spaces # shall have anfloor area of not less than 18 inches (457 mm) by 60 inches (1524 mm) for each bicycle
- 4. Vertical parking spaces shall have a floor area of not less than 18 inches (457 mm) by 44 inches (1118 mm) for each bicycle, with not less than 24 inches (610 mm) of clearance above the highest point of the bicycle rack; and
- 5.4. It shall be provided with a rack or other facility for locking or securing each bicycle.

Not less than 50 percent of long-term bicycle parking shall be within a building or provided with a permanent cover including, but not limited to, roof overhangs, awnings, or bicycle storage lockers.

Vehicle parking spaces, other than those required by Section 407.4, local zoning requirements and accessible parking required by the *International Building Code*, shall be permitted to be used for the installation of long term bicycle parking spaces.

**Reason:** Although Section 407.3 identifies the design area for horizontal bicycle parking spaces, it does not provide guidance for vertical bicycle parking, which this proposal now addresses. Bicycle parking areas are often shown on plans without dimensions demonstrating that the square footage provided meets the number of bicycle parking spaces required.

This may result in a parking area that is too small to accommodate the intended demand. By adding dimensions for vertical bicycle parking clearance, this section increases design and space flexibility.

Cost Impact: Will not increase the cost of construction.

GG148-14: 407.3.1-PETRIE972

# GG149-14

## 407.3.2

**Proponent:** Susan Gitlin, U.S. Environmental Protection Agency, representing USEPA (gitlin.susan@epa.gov)

### Revise as follows:

**407.3.2 Long-term bicycle parking.** Long-term bicycle parking shall comply with all of the following:

- 1. It shall be located on the same site and within the building or within 300 feet (91 440 mm) of the main entrances;
- 2. It shall be provided with illumination of not less than 1 footcandle (11 lux) at the parking surface;
- 3. It shall have an area of not less than 18 inches (457 mm) by 60 inches (1524 mm) for each bicycle; and
- 4. It shall be provided with a rack or other facility for locking or securing each bicycle.

Not less than 50 percent of long-term bicycle parking spaces shall comply with both of the following:

- 1. be within a building or provided with a They shall provide permanent cover including, but not limited to, roof overhangs, awnings, ceilings of rooms or bicycle storage lockers.
- 2. They shall be within a building, cage or bicycle storage lockers.

Vehicle parking spaces, other than those required by Section 407.4, local zoning requirements and accessible parking required by the *International Building Code*, shall be permitted to be used for the installation of long term bicycle parking spaces.

**Reason:** Long-term parking requires a greater degree of security than that demanded of short-term bicycle parking, because the rider is away from the bicycle for greater lengths of time (a fact that gives a would-be thief more time to carry out a theft and more confidence in doing so), and because the bicycle storage may be located farther away from the main entrance and less visible to the protective eyes of the building occupants. The language in this proposal clarifies that bicycles in long-term parking must have the protection of being inside a building, within a cage, or within a locker.

## Bibliography:

Association of Pedestrian and Bicycle Professionals' *Bicycle Parking Guidelines*, 2<sup>nd</sup> Edition, 2010, <u>www.apbp.org</u> **Cost Impact:** Will increase the cost of construction. The code change proposal may increase the cost of construction.

GG149-14: 407.3.2-GITLIN180

## GG150-14 407.3.2

**Proponent:** John Williams, CBO, Chair, representing ICC Adhoc Health Care Committee (AHC@iccsafe.org); Brenda Thompson, Clark County Development Services, Las Vegas, NV, Chair, ICC Sustainability, Energy and High Performance Code Action Committee (SEHPCAC)

#### Revise as follows:

**407.3.2 Long-term bicycle parking.** Long-term bicycle parking shall comply with all of the following:

- 1. It shall be located on the same <u>building</u> site and <u>or</u> within the building <del>or within 300 feet (91 440 mm) of the main entrances;</del>
- 2. It shall be provided with illumination of not less than 1 footcandle (11 lux) at the parking surface:
- 3. It shall have an area of not less than 18 inches (457 mm) by 60 inches (1524 mm) for each bicycle; and
- 4. It shall be provided with a rack or other facility for locking or securing each bicycle.

Not less than 50 percent of long-term bicycle parking shall be within a building or provided with a permanent cover including, but not limited to, roof overhangs, awnings, or bicycle storage lockers, or within covered parking structures.

Vehicle parking spaces, other than those required by Section 407.4, local zoning requirements and accessible parking required by the *International Building Code*, shall be permitted to be used for the installation of long term bicycle parking spaces.

Reason: Hospitals often have multiple building sites. This proposal makes two changes.

Change to Item 1 – The 300 foot travel distance does not work on multi-building site. Putting it close is already covered by the definition of 'building site', so the travel distance limitation is not needed.

Change to Item 4 - Using a parking garage to provides covered spaces for bikes should be allowed as an option. This proposal is cosponsored by the ICC Ad Hoc Committee for Healthcare (AHC) and the ICC Sustainability Energy and High Performance Code Action Committee (SEHPCAC).

The AHC was established by the ICC Board of Directors to evaluate and assess contemporary code issues relating to hospitals and ambulatory healthcare facilities. The AHC is composed of building code officials, fire code officials, hospital facility engineers, and state healthcare enforcement representatives. The goals of the committee are to ensure that the ICC family of codes appropriately addresses the fire and life safety concerns of a highly specialized and rapidly evolving healthcare delivery system. This process is part of a joint effort between ICC and the American Society for Healthcare Engineering (ASHE), a subsidiary of the American Hospital Association, to eliminate duplication and conflicts in healthcare regulation. Since its inception in April, 2011, the AHC has held 11 open meetings and over 162 workgroup calls which included members of the AHC as well as any interested party to discuss and debate the proposed changes. All meeting materials and reports are posted on the AHC website at: <a href="http://www.iccsafe.org/cs/AHC/Pages/default.aspx">http://www.iccsafe.org/cs/AHC/Pages/default.aspx</a>.

The SEHPCAC was established by the ICC Board of Directors to pursue opportunities to improve and enhance International Codes with regard to sustainability, energy and high performance as it relates to the built environment included, but not limited to, how these criteria relate to the International Green Construction Code (IgCC) and the International Energy Conservation Code (IECC). This includes both the technical aspects of the codes as well as the code content in terms of scope and application of referenced standards. In 2012 and 2013, the SEHPCAC has held six two-day open meetings and 50 workgroup calls, which included members of the SEHPCAC as well as any interested parties, to discuss and debate proposed changes and public comments. Related documentation and reports are posted on the SEHPCAC website at: <a href="https://fwww.iccsafe.orgfcsfSEHPCACfPagesfdefault.aspx">http://fwww.iccsafe.orgfcsfSEHPCACfPagesfdefault.aspx</a>.

Cost Impact: Will not increase the cost of construction.

GG150-14: 407.3.2-PAARLBERG425

# GG151-14 407.4, 407.4.1, 407.4.2

**Proponent:** Gregory Johnson, representing self (gjohnsonconsulting@gmail.com)

## Revise as follows:

**407.4 Preferred Vehicle parking.** Where either Section 407.4.1 or 407.4.2 is indicated to be applicable in Table 302.1, parking provided at a building site shall comply with this section. Preferred parking spaces required by this section shall be those in the parking facility that are located on the shortest route of travel from the parking facility to a building entrance, but shall not take precedence over parking spaces that are required to be accessible in accordance with the *International Building Code*. Where buildings have multiple entrances with adjacent parking, parking spaces required by this section shall be dispersed and located near the entrances. Such Required parking spaces shall be provided with *approved* signage that specifies the permitted usage.

**407.4.1 High-occupancy vehicle parking.** Where employee parking is provided for a building that has a *total building floor area* greater than 10,000 square feet (929 m2), a building occupant load greater than 100 and not less than 20 employees, at least 5 percent, but not less than two, of the employee parking spaces provided shall be designated as preferred parking for *high occupancy vehicles*. Preferred parking spaces required by this section shall be those in the parking facility that are located nearest the entrance, but shall not take precedence over parking spaces that are required to be accessible in accordance with the International Building Code. Where buildings have multiple entrances with adjacent parking, parking spaces required by this section shall be dispersed and located near the entrances.

**407.4.2 Low-emission, hybrid, and electric vehicle parking.** Where parking is provided for a building that has a <u>total</u> building floor area <u>greater than 10,000 square feet (929 m²m2) and that has an building occupant load greater than 100, at least 5 percent, but not less than two, of the parking spaces provided shall be designated as <del>preferred</del> parking for low emission, hybrid, and electric vehicles.</u>

**Reason:** Edmonds.com 2013 New Car Buying Guide (http://www.edmunds.com/hybrid/before-buy.html) says that generally hybrid vehicles can cost 20% more than comparable standard vehicles. This means that the code currently gives more desirable parking to people based upon their ability to pay more for their vehicle. This is elitist and inappropriate; the code should not bestow advantages upon people because of their economic standing. Note that the code does not prevent an owner from providing preferred parking voluntarily.

Cost Impact: Will increase the cost of construction.

GG151-14: 407.4-JOHNSON151

# GG152-14 407.4.2

**Proponent:** Steven Rosenstock, representing Edison Electric Institute (srosenstock@eei.org)

## Revise as follows:

**407.4.2 Low-emission, hybrid, and electric vehicle parking.** Where parking is provided for a building that has a *total building floor area* greater than 10,000 square feet (929 m<sup>2</sup>) and that has an building occupant load greater than 100, at least 5 percent, but not less than two, of the parking spaces provided shall be designated as preferred parking for low emission, hybrid, and electric vehicles that have a combined city/highway fuel economy rating of not less than 40 MPG or 40 MPGe.

Reason: Many vehicles that qualify as a low-emission or hybrid vehicle do not have the highest fuel economy. This revision will ensure that vehicles that have low emissions <u>and</u> higher fuel economy get the preferred parking at green buildings. In terms of enforcement, only the signs by the spaces would have to change to show that only vehicles that have been rated by EPA to obtain at least 40 MPG or 40 MPGe are allowed to park in the designated spaces.

Information about fuel economy is readily available at <a href="www.fueleconomy.gov">www.fueleconomy.gov</a> for vehicles that were manufactured from 1984 to the present day.

Cost Impact: Will increase the cost of construction. The signs used for these parking spots may need to be increased in size to add the extra text about the new 40 MPG/MPGe requirement.

GG152-14: 407.4.2-ROSENSTOCK493

# GG153-14 407.4.2.1 (New)

**Proponent:** Wayne Stoppelmoor, representing Schneider Electric (wayne.stoppelmoor@schneider-electric.com)

### Add new text as follows:

<u>407.4.2.1</u> <u>Electric vehicle parking charging stations.</u> Where 250 or more parking spaces are provided for a *building project* that has a *total building floor area* of 100,000 square feet or more, electric vehicle charging stations shall be provided. Where required, the number of charging stations shall be not less than 1 percent of the number of parking spaces provided.

**Reason:** The number of plug-in electric vehicles (PEV) on the road continues to grow at a significant rate. However, the lack of public PEV charging stations is a barrier to the most efficient use of PEVs. This requirement is needed to establish a minimum infrastructure requirement to meet the growing demand for public electric vehicle charging stations. Installing PEV charging infrastructure during the time of construction establishes a substantial cost savings as compared to installing such infrastructure in the future. This requirement targets only high occupancy parking facilities where there is a high probability an electric vehicle will visit and require further charge to complete their travel.

**Cost Impact:** Will increase the cost of construction. This requirement will have minimal cost impact at the time of construction. The cost impact is substantially less than if PEV charging stations were to be installed after the building project is completed. Additionally, this requirement is written in a manner that will have no cost impact on small businesses as small parking areas are exempt from this requirement.

GG153-14: CHAPTER 4-STOPPELMOOR1052

## GG154-14

202 (New), 407.4.3 (New)

Proponent: Steven Rosenstock, representing Edison Electric Institute (srosenstock@eei.org)

Add new definition as follows:

## SECTION 202 DEFINITIONS

ALTERNATIVE FUEL VEHICLE. A dedicated, flexible fuel, or dual-fuel vehicle designed to operate on at least one alternative fuel, such as biodiesel (B100), natural gas and liquid fuels domestically produced from natural gas, propane (liquefied petroleum gas), electricity, hydrogen, blends of 85% or more of methanol, denatured ethanol, other alcohols with gasoline or other fuels, coal-derived and domestically produced liquid fuels, fuels (other than alcohol) derived from biological materials, and P-Series fuels.

#### Add new text as follows:

407.4.3 Alternative fuel vehicle refueling or recharging station. Where parking is provided for a building that has a total building floor area of more than 10,000 square feet (929 m) and that has an building occupant load greater than 100, at least one refueling or recharging station that can provide alternative fuel to not less than two alternative fuel vehicles shall be installed.

**Reason:** This new section will provide another option that will reduce the energy and environmental impacts of transporting people, products, and services to green buildings. Allowing the option of providing refueling or recharging infrastructure will encourage the occupants of green buildings to drive vehicles that use alternative fuels.

The use of alternative fuels has many positive impacts for the United States. For many years, the US imported over 10 Million barrels of crude oil every day. At \$100 per barrel, that meant that \$1 Billion was being sent to other countries every day of the year (or \$365 Billion per year). With reduced imports due to higher fuel economy and increased domestic production, the US is still importing over 7 million barrels per day, at a cost of \$700 Million per day (assuming \$100 per barrel).

Many buildings are already providing refueling / recharging stations for their employees, visitors, or tenants. This new requirement will provide more options to code officials and building owners and designers to help mitigate the impact of transportation associated with green buildings.

The new definition ALTERNATIVE FUEL VEHICLES will improve the code and allow for more options by the building owners and designers.

The definition was created by the US government as part of the Energy Policy Act of 1992 (EPACT 1992). It can be located at the following US Department of Energy web site: <a href="http://www.afdc.energy.gov/glossary.html">http://www.afdc.energy.gov/glossary.html</a>

The use of alternative fueled vehicles has been increasing dramatically over the past several years, as indicated by the fact that there are now over 150,000 plug-in electric vehicles (plug-in hybrids or all-electric) being driven on US roads today.

In addition, as shown in the *Wall Street Journal* article of November 5, 2013 entitled "More Commuters Go It Alone", the percentage of American workers age 16 and over who drive alone to work has <u>increased</u> from 64.4% in 1980 to 76.3% in 2012. Provisions in this code that encourage the use of such vehicles will have significant national benefits.

**Cost Impact:** Will increase the cost of construction. The cost of refueling / recharging stations is directly proportional to the number of stations, the number of vehicles that can be served, and the energy infrastructure needed to serve the maximum number of vehicles that can use the stations.

GG154-14: 407.4.3 (NEW)-ROSENSTOCK494

## GG155-14

302.1, 407.4, 407.4.3 (New)

**Proponent:** Marilyn Williams, representing NEMA (mar\_williams@nema.org)

#### Revise as follows:

## 302.1 Requirements determined by the jurisdiction.

The jurisdiction shall indicate the following information in Table 302.1 for inclusion in its code adopting ordinance:

- 1. The jurisdiction shall indicate whether requirements for residential buildings, as indicated in Exception 1 to Section 101.3, are applicable by selecting "Yes" or "No" in Table 302.1. Where "Yes" is selected, the provisions of ICC 700 shall apply and the remainder of this code shall not apply.
- 2. Where the jurisdiction requires enhanced energy performance for buildings designed on a performance basis, the jurisdiction shall indicate a zEPI of 46 or less in Table 302.1 for each occupancy required to have enhanced energy performance.
- 3. Where "Yes" or "No" boxes are provided, the jurisdiction shall check the box to indicate "Yes" where that section is to be enforced as a mandatory requirement in the jurisdiction, or "No" where that section is not to be enforced as a mandatory requirement in the jurisdiction.

# TABLE 302.1 REQUIREMENTS DETERMINED BY THE JURISDICTION

REGUINEMENTS DETERMINED BY THE SURISDICTION					
Section	Jurisdiction Section Title or Description and Directives Requirement				
		Requir	ements		
CHAPTER 1. SCOPE AND ADMINISTRATION					
101.3 Exception 1.1	Detached one- and two-family dwellings and multiple single-family dwellings (townhouses) not more than three stories in height above grade plane with a separate means of egress, their accessory structures, and the site or lot upon which these buildings are located, shall comply with ICC 700.	☐ Yes	□ <sub>No</sub>		
101.3 Exception 1.2	CHAPTER 4. SITE DEVELOPMENT AND LAND USE	☐ Yes	□ No		
101.3 Exception 1.3	Group R-2 and R-4 residential buildings four stories or less in height above grade plane, their accessory structures, and the site or lot upon which these buildings are located, shall comply with ICC 700.	☐ Yes	□ No		
CHAPTER 4. SITE DEVELOPMENT AND LAND USE					
402.2.1	Flood hazard area preservation, general	☐ Yes	☐ No		
402.2.2	Flood hazard area preservation, specific	☐ Yes	☐ No		
402.3	Surface water protection	Yes	☐ No		
402.5	Conservation area	☐ Yes	☐ No		
402.7	Agricultural land	☐ Yes	☐ No		
402.8	Greenfield sites	☐ Yes	☐ No		
407.4.1	High-occupancy vehicle parking	☐ Yes	☐ No		
407.4.2	Low-emission, hybrid and electric vehicle parking	☐ Yes	☐ No		

407.4.3	Electric vehicle charging stations	□ <u>Yes</u> □ <u>N</u>		
409.1	Light pollution control	☐ Yes	☐ No	
CHAPTER 5. MATERIAL RESOURCE CONSERVATION AND EFFICIENCY				
503.1	Minimum percentage of waste material diverted from landfills	50% 65% 75%		
CHAPTER	6. ENERGY CONSERVATION, EFFICIENCY AND C	O <sub>2</sub> e EMIS	SION	
302.1, 302.1.1, 602.1	zEPI of Jurisdictional Choice – The jurisdiction shall indicate a zEPI of 46 or less in each occupancy for which it intends to require enhanced energy performance.	Occupancy: zEPI:		
604.1	Automated demand response infrastructure	☐ Yes	☐ No	
CHAPTER 7. WATER RESOURCE CONSERVATION, QUALITY AND EFFICIENCY				
702.7	Municipal reclaimed water	☐ Yes	☐ No	
CHAPTER 8. INDOOR ENVIRONMENTAL QUALITY AND COMFORT				
804.2	Post-Construction Pre-Occupancy Baseline IAQ Testing	☐ Yes	☐ No	
807.1	Sound transmission and sound levels	☐ Yes	☐ No	
CHAPTER 10. EXISTING BUILDINGS				
1007.2	Evaluation of existing buildings	☐ Yes	☐ No	
1007.3	Post Certificate of Occupancy zEPI, energy demand, and CO <sub>2</sub> e	☐ Yes	□ No	

**407.4 Preferred vehicle parking.** Where either Section 407.4.1 or 407.4.2 is indicated to be applicable in Table 302.1, parking provided at a building site shall comply with this section. Preferred parking spaces required by this section shall be those in the parking facility that are located on the shortest route of travel from the parking facility to a building entrance, but shall not take precedence over parking spaces that are required to be accessible in accordance with the *International Building Code*. Where buildings have multiple entrances with adjacent parking, parking spaces required by this section shall be dispersed and located near the entrances. Such parking spaces shall be provided with *approved* signage that specifies the permitted usage.

## Add new text as follows:

407.4.3 Electric vehicle charging stations. Where 250 or more parking spaces are provided for a building project that has a total building floor area of 100,000 square feet or greater, not less than 2 electric vehicle charging stations shall be provided. For each additional 100 parking spaces greater than 250, an additional electric vehicle charging station shall be provided.

**Reason:** The number of plug-in electric vehicles (PEV) on the road continues to grow at a significant rate. However, the lack of public PEV charging stations is a barrier to the most efficient use of PEVs. This requirement is needed to establish a minimum infrastructure requirement to meet the growing demand for public electric vehicle charging stations. Installing PEV charging infrastructure during the time of construction establishes a substantial cost savings as compared to installing such infrastructure in the future. This requirement targets only high occupancy parking facilities where there is a high probability an electric vehicle will visit and require further charge to complete their travel.

Cost Impact: Will not increase the cost of construction. This requirement will have minimal cost impact on larger parking facilities at the time of construction; and the cost impact is substantially less than if PEV charging stations were to be installed after the building project is completed. This requirement is also written in a manner that will have no cost impact on small businesses, since small parking areas are exempt from this requirement.

GG155-14: 407.4.3 (NEW)-WILLIAMS1024

## GG156-14 408.2.1

**Proponent:** Heather Dylla (hdylla@asphaltpavement.org)

Delete without substitution:

**408.2.1 Site hardscape materials.** Hardscape materials shall have an initial solar reflectance value of not less than 0.30 in accordance with ASTM E 1918 or ASTM C 1549.

**Exception:** The following materials shall be deemed to comply with this section and need not be tested:

- 1. Pervious and permeable concrete pavements.
- 2. Concrete paving without added color or stain.

Reason: The scientific evidence supporting the impact or effect of increasing hardscape albedo on mitigating Urban Heat Island (UHI) is extremely limited, therefore making it premature to specify reflective hardscapes as a strategy for UHI mitigation in green building construction codes. The predominant engineered traffic-bearing hardscape material is pavement. Recommending increased albedo for engineered pavement systems overlooks a history of almost 100 years of complex engineering design characteristics. The purported environmental benefits of reflective hardscapes eliminate major commercial markets of certain pavement materials, while disregarding other environmental benefits of certain materials such as recyclability and durability. Recognizing the potential for adverse impacts from specifying reflective pavements, other green rating systems, such as Federal Highway Administration (FHWA) Invest have eliminated this credit (See Background Information at <a href="http://www.fhwa.dot.gov/research/tfhrc/projects/projectsdb/projectdetails.cfm?projectid=FHWA-PROJ-13-0018">http://www.fhwa.dot.gov/research/tfhrc/projects/projectsdb/projectdetails.cfm?projectid=FHWA-PROJ-13-0018</a>.) The 408.2.1 current IgCC code section should be removed.

Much of the scientific evidence recommending an increase in material albedo for UHI mitigation is merely modeled from roofing data and has not been validated for pavements. Roofs and pavements are distinctly different materials. Endeavors that apply the same principles to pavements overlook the complexities of urban geography, including how ground-level reflections interact with pedestrians, vehicles, and the built environment. Heat concentration in urban areas is a multifaceted and context-specific problem; it requires a solution that looks at more than just one mitigation strategy and recognizes each strategy's potential negative consequences. Specifically, a number of researchers have documented adverse unintended consequences from increasing pavement reflectivity, including increased reflected solar radiation heating-up adjacent buildings, potential for increased UV radiation, heating up the atmosphere, increased light pollution, and a host of other adverse environmental impacts. Recently, researchers from Arizona State University, surveyed a wide range of current published research on pavement reflectivity and summarized their findings in the report "Unintended Consequences: A Research Synthesis Examining the Use of Reflective Pavements to Mitigate the Urban Heat

website at <a href="http://ncesmart.asu.edu/news/unintended-consequences">http://ncesmart.asu.edu/news/unintended-consequences</a>.

For reason, it is premature to suggest an increased hardscape albedo to mitigate UHI. This section as it stands is based on non-validated engineering and sustainability principles. Therefore, Section 408.2.1 should be stricken and removed.

Island Effect." A copy of the report can be downloaded from the ASU National Center for SMART Innovations

## **Bibliography:**

Quantifying Pavement Albedo Project Background. Eric Weaver, Ph.D. Federal Highway Agency. 2012. Available online at: http://www.fhwa.dot.gov/research/tfhrc/projects/projectsdb/projectdetails.cfm?projectid=FHWA-PR OJ-13-0018

Unintended Consequences: A Research Synthesis Examining the Use of Reflective Pavements to Mitigate the Urban Heat Island Effect. Jiachuan Yang; Zhihua Wang, Ph.D.; and Kamil E. Kaloush, Ph.D., P.E. 2013. Available online at: http://ncesmart.asu.edu/news/unintended-consequences

Cost Impact: Will not increase the cost of construction. This change does not impact cost of construction.

GG156-14: 408.2.1-DYLLA503

## GG157-14 408.2.1

Proponent: Brenda Thompson, Clark County Development Services, Las Vegas, NV, Chair, Sustainability, Energy and High Performance Code Action Committee (SEHPCAC)

#### Revise as follows:

408.2.1 Site hardscape materials. Hardscape materials shall have an initial solar reflectance value of not less than 0.30 in accordance with ASTM E 1918 or ASTM C 1549.

Exception: The following materials Concrete paving without added color or stain shall be deemed to comply with this section and need not be tested:

- 1. Pervious and permeable concrete pavements.
- 2. Concrete paying without added color or stain.

Reason: Exception 1 to Section 408.2.1 should be deleted because it should not automatically be assumed that all permeable pavement and pavers have a low albedo. For example, dark stains could be added to permeable pavement or the pavement could be naturally dark.

This proposal was submitted by the ICC Sustainability Energy and High Performance Code Action Committee (SEHPCAC). The SEHPCAC was established by the ICC Board of Directors to pursue opportunities to improve and enhance International Codes with regard to sustainability, energy and high performance as it relates to the built environment included, but not limited to, how these criteria relate to the International Green Construction Code (IgCC) and the International Energy Conservation Code (IECC). This includes both the technical aspects of the codes as well as the code content in terms of scope and application of referenced standards. In 2012 and 2013, the SEHPCAC has held six two-day open meetings and 50 workgroup calls, which included members of the SEHPCAC as well as any interested parties, to discuss and debate proposed changes and public comments. Related documentation and reports are posted on the SEHPCAC website at: http://www.iccsafe.org/cs/SEHPCAC/Pages/default.aspx.

Cost Impact: Will not increase the cost of construction.

GG157-14: 408.2.1 #1-THOMPSON298

## GG158-14 408.2.1

**Proponent:** Jason Thompson, Clark County Development Services, representing NCMA/MACS (jthompson@ncma.org)

#### Revise as follows:

**408.2.1 Site hardscape materials.** Hardscape materials shall have an initial solar reflectance value of not less than 0.30 in accordance with ASTM E 1918 or ASTM C 1549.

**Exception:** The following materials shall be deemed to comply with this section and need not be tested:

- 1. Pervious and permeable concrete pavements.
- 2. Concrete paving without added color or stain.

**Reason:** Pervious and permeable pavement systems are not limited solely to concrete pavements, but could include materials such as stone and clay-based materials and open grid pavers intended for pedestrian and light vehicular traffic. This modification captures the original intent of this exception by making it material independent.

Cost Impact: Will not increase the cost of construction.

GG158-14: 408.2.1 #2-THOMPSON874

# GG159-14

408.2.4

**Proponent:** Heather Dylla, representing National Asphalt Pavement Association (hdylla@asphaltpavement.org)

#### Revise as follows:

**408.2.4** Pervious and permeable permeable pavement. Pervious and permeable pavements including open grid paving systems and open-graded asphalt, concrete and aggregate systems shall have a percolation rate percent air void of not less than 2 gallons per minute per square foot (100 L/min ´m2)15 percent. Pervious and permeable permeable pavement shall be permitted where the use of these types of hardscapes does not interfere with fire and emergency apparatus or vehicle or personnel access and egress, utilities, or telecommunications lines. Aggregate used shall be of uniform size.

Reason: Recent research has identified that permeable pavements can mitigate urban heat island (UHI) effect due to their high air void nature. Furthermore, these pavement systems can reduce stored pavement energy which also helps mitigate the UHI effect. Permeable pavements have an insulating capacity that allows for rapid cooling via evaporation due to their air voids structure (Kevern 2012). The code section 408.2.4, as written, identifies permeable pavements as a strategy to mitigate UHI but sets a minimum percolation rate as the criterion to qualify. However, the percolation rate of permeable pavements is not commonly tested due to limitations in current test procedures (FHWA). In fact, due to the test procedures' ambiguous results, percolation rate metrics are rarely, if ever, used as a requirement for permeable pavement installation. Instead, the most common metric used to specify permeable pavements is percent air voids. Typical permeable pavements have approximately 15%-20% air voids which allow pavement strength for heavy traffic while still allowing ample rainwater percolation and evaporation (FHWA, EPA). Measuring the amount of air voids is a common analysis following ASTM C1688 for pervious concrete and ASTM D6752 or ASTM D3203 for porous asphalt (FHWA, APAI).

In addition, to keep wordage consistent, eliminate the term pervious pavements and use only permeable pavements. The statement "aggregate used shall be a uniform size" is unclear. Permeable pavements use an aggregate structure that is open-graded meaning the aggregates are of near uniform size with little or no fine particles. Recommend removing this sentence. The air void requirement will ensure the use of near uniform aggregate sizes.

The definition for permeable pavement as stands is not clear to users that this includes pervious concrete and porous asphalt mixtures. Therefore, suggest revising current definition to: open-graded asphalt, concrete, and aggregate systems.

### Bibliography:

"Hot Weather Comparative Heat Balances in Pervious Concrete and Impervious Concrete Pavement Systems." Journal of Heat Island Institute International Vol. 7-2. Kevern, J.T., Haselback, L. and Schaefer, V.R. 2012. 231-237.

"Porous Asphalt Pavement." Environmental Protection Agency (EPA). 2009. Available Online at: <a href="http://cfpub.epa.gov/npdes/stormwater/menuofbmps/index.cfm?action=browse&Rbutton">http://cfpub.epa.gov/npdes/stormwater/menuofbmps/index.cfm?action=browse&Rbutton=detail&bmp=135</a>

"Tech Breif: Pervious Concrete." Federal Highway Association (FHWA). 2012. Available Online at: http://www.fhwa.dot.gov/pavement/concrete/pubs/hif13006/index.cfm

"Porous Asphalt." Asphalt Pavement Association. (2009). Available Online at: http://www.asphaltindiana.org/docs/2009%20Porous%20Asphalt%20Spec.pdf

Cost Impact: Will not increase the cost of construction.

GG159-14: 408.2.4-DYLLA1005

GG160-14

202 (New), 408.2.4

**Proponent:** Brenda Thompson, Clark County Development Services, Las Vegas, NV, Chair, ICC Sustainability, Energy and High Performance Code Action Committee (SEHPCAC)

Delete without substitution:

SECTION 202 DEFINITIONS

**PERVIOUS CONCRETE.** Hydraulic cement concrete with distributed, interconnected macroscopic voids that allows water to pass through the material with little resistance.

Add new definition as follows:

SECTION 202 DEFINITIONS

**PERMEABLE PAVEMENT.** Pavement constructed of materials that allow water to pass through.

Revise as follows:

**408.2.4 Pervious and Permeable pavement.** Pervious and Permeable pavements including open grid paving systems and open-graded aggregate systems shall have a percolation rate <u>of</u> not less than 2 gallons per minute per square foot (100 L/min × m<sup>2</sup>). Pervious and Permeable pavement shall be permitted where the use of these types of hardscapes does not interfere with fire and emergency apparatus or vehicle or personnel access and egress, utilities, or telecommunications lines. Aggregate used shall be of uniform size.

**Reason:** Section 202 contains a definition for pervious concrete, as regulated by Section 408.2.4, but lacks a definition of 'permeable pavement'. The intent of adding this definition is for consistency and clarity. The proposed definition uses the same basic definition contained in 'pervious concrete' but without the reference to concrete so as not to conflict with that definition. This proposal further simplifies the definition so that it would apply to, and the code would allow compliance with, more types of paving materials. Note that Section 408.2.4 contains requirements for the amount of water that must be allowed to pass through permeable pavement and at what rate. As separate proposal by the SEHPCAC deletes the definition of "pervious concrete" and the term "pervious" from Section 408.2.4.

The term "pervious" is proposed to be deleted here because the term "permeable pavement" includes pervious. Pervious concrete is defined in Chapter 2 of the IgCC, but that specific term is not used anywhere in the code. Therefore, this proposal also deletes the definition of "pervious concrete."

code. Therefore, this proposal also deletes the definition of "pervious concrete."

This proposal was submitted by the ICC Sustainability Energy and High Performance Code Action Committee (SEHPCAC). The SEHPCAC was established by the ICC Board of Directors to pursue opportunities to improve and enhance International Codes with regard to sustainability, energy and high performance as it relates to the built environment included, but not limited to, how these criteria relate to the International Green Construction Code (IgCC) and the International Energy Conservation Code (IECC). This includes both the technical aspects of the codes as well as the code content in terms of scope and application of referenced standards. In 2012 and 2013, the SEHPCAC has held six two-day open meetings and 50 workgroup calls, which included members of the SEHPCAC as well as any interested parties, to discuss and debate proposed changes and public comments. Related documentation and reports are posted on the SEHPCAC website at: <a href="http://www.iccsafe.org/cs/SEHPCAC/Pages/default.aspx">http://www.iccsafe.org/cs/SEHPCAC/Pages/default.aspx</a>.

Cost Impact: Will not increase the cost of construction.

GG160-14:408.2.4 #1-THOMPSON308

## GG161-14

408.2.4

Proponent: Jason Thompson, representing NCMA/MACS (jthompson@ncma.org)

#### Revise as follows:

**408.2.4 Pervious** <u>pavement</u> and permeable <u>unit</u> pavement. Pervious <u>pavement</u> and permeable <u>unit</u> pavements including open grid paving systems and open-graded aggregate systems shall have <u>an infiltration</u> a percolation rate not less than 2 gallons per minute per square foot (100 L/min × m<sup>2</sup>). The infiltration rate for pervious pavement shall be determined by testing in accordance with ASTM C1701/C1701M. The infiltration rate for permeable unit pavement shall be determined by testing in accordance with ASTM C1781/C1781M. Pervious <u>pavement</u> and permeable <u>unit</u> pavement shall be permitted where the use of these types of hardscapes does not interfere with fire and emergency apparatus or vehicle or personnel access and egress, utilities, or telecommunications lines. Aggregate used shall be <u>open-graded</u> to allow the pavement to comply with the infiltration rate of uniform size.

#### Add new standard(s) as follows:

#### **ASTM**

C1701/C1701M-09, Standard Test Method for Infiltration Rate of In Place Pervious Concrete

# C1781/C1781M-13, Standard Test Method for Surface Infiltration Rate of Permeable Unit Pavement Systems

Reason: This modification 1) defines the testing procedures to be used when evaluating the infiltration rate of pervious and permeable pavements for consistent evaluation and qualification; 2) corrects terminology that the test is used to determine an "infiltration rate" instead of a "percolation rate" as infiltration rate is a more accurate method of evaluating a pavement's surface; and 3) requires aggregate used for these pervious and permeable unit pavements to be "open-graded" instead "of uniform size." Open-graded aggregate is the term commonly used for aggregates in pervious and permeable unit pavements. Some open-graded aggregate include more than one size stone or aggregate. For instance, a common base material for permeable unit pavement is washed No. 57 "stone" or aggregate which consists primarily of two (2) stone or aggregate sizes approximately ½ to 1 in. (13 to 25 mm) in size. As long as the aggregate are open-graded to the extent that they allow the pavement system to comply with the pavement infiltration rate, they should be permissible for use with pervious and permeable unit pavement systems.

Cost Impact: Will not increase the cost of construction.

**Analysis:** The International Energy Conservation Code section C402.3 referenced in the text of this proposal are section numbers for the 2012 Edition. Due to significant changes approved for the 2015 IECC, the section number for the 2015 Editions will be C402.4.

GG161-14: 408.2.4 #2-THOMPSON875

## GG162-14

408.3

**Proponent:** Jay Crandell, ARES Consulting, representing EPDM Roofing Association (jcrandell@aresconsulting.biz)

#### Revise as follows:

**408.3 Roof surfaces.** Not less than 75 percent of the roof surfaces of buildings and covered parking located in climate zones 1 through 3, as established in the *International Energy Conservation Code*, shall be a roof complying with Section 408.3.1; shall be covered with a vegetative roof complying with Section 408.3.2; or a combination of these requirements. The provisions of this section shall apply to roofs of structures providing shade to parking in accordance with Section 408.2.2 where located in climate zones 1 through 6.

**Exception:** Portions of roof surfaces occupied by the following shall be permitted to be deducted from the roof surface area required to comply with this section:

- 1. Solar thermal collectors.
- 2. Solar photovoltaic systems.
- 3. Roof penetrations and associated equipment.
- 4. Portions of the roof used to capture heat for building energy technologies.
- 5. Rooftop decks and rooftop walkways.
- 6. Ballasted roofs with a minimum stone ballast of 17 lb/ft<sup>2</sup> or 23 lb/ft<sup>2</sup> for pavers.

**Reason:** The added exception is based on an identical exception in ASHRAE 90.1. This exception is based on comparative study of the performance of reflective and ballasted roofs conducted by DOE/ORNL (see bibliography). While ballasted roofs can provide equivalent energy performance, they also carry durability benefits, provide modest solar reflectance and high emittance, tend to shift peak load demand, are often used in combination with vegetative roofs, are used to create roof-top outdoor space, and can provide a non-negligible contribution to storm water retention and peak flow reduction for frequent small rain events (see bibliography).

#### Bibliography:

Desjarlais, A.O., Petrie, T.W., and Atchley, J.A. (2007). Modeling the Thermal Performance of Ballasted Roof Systems, Buildings X, ASHRAE, Atlanta, GA

Hoff, J.L. (2008). New Heat Mitigation and Water Retention Concepts to Expand Green Roofing Demand. Seventh Annual Green Rooftops for Sustainable Communities Conference, Atlanta, GA

Cost Impact: Will not increase the cost of construction.

GG162-14: 408.3-CRANDELL1034

## GG163-14 408.3

Proponent: Amy Dickie, representing Global Cool Cities Alliance (amy@globalcoolcities.org)

#### Revise as follows:

**408.3 Roof surfaces.** Not less than 75 percent of the roof surfaces of buildings and covered parking located in climate zones <u>1 through 3, 1, 2, 3, 4a and 4b,</u> as established in the *International Energy Conservation Code*, shall be a roof complying with Section 408.3.1; shall be covered with a vegetative roof complying with Section 408.3.2; or a combination of these requirements. The provisions of this section shall apply to roofs of structures providing shade to parking in accordance with Section 408.2.2 where located in climate zones 1 through 6.

**Exception:** Portions of roof surfaces occupied by the following shall be permitted to be deducted from the roof surface area required to comply with this section:

- 1. Solar thermal collectors.
- 2. Solar photovoltaic systems.
- 3. Roof penetrations and associated equipment.
- 4. Portions of the roof used to capture heat for building energy technologies.
- 5. Rooftop decks and rooftop walkways.

Reason: This proposal modifies Section 408.3 of Chapter 4 of the International Green Construction Code (IgCC) to expand the roof surfaces requirement to climate zones 4a and 4b. IgCC is a code which provides building construction and operations which should be more sustainable than buildings constructed under the IECC, IBC, IMC or IPC alone. Therefore, the roof surfaces requirements and should go above and beyond those required in the IECC and should take into account the urban heat island reduction benefits provided by both vegetative roofs and reflective roofs. Both vegetative roofs and reflective roofs have been proven to provide a number of benefits in climate zones 4a and 4b.

- ·Switching to reflective roofs across climate zones 4a and 4bgenerates net energy savings and net energy cost savings.
- ·Reflective roofs help reduce peak energy load in IECC climate zones 4a and 4b.
- •The benefits of reflective roofs have been proven beneficial in major metropolitan areas within climate zones 4a and 4b. Several major cities in climate zone 4 have adopted the use of reflective roofs on commercial, low-sloped roofs into law.
- Reflective roofs provide a cooler environment for roof equipment, thus enabling better performance for rooftop equipment.
- In most cases roof construction can have a reflective roof option with zero price premium.
- Reflective roofs and vegetative roofs have many important benefits beyond building energy. Both reflective and vegetative roofs reduce the summer air temperature in cities and therefore improve resiliency of urban populations to heat events. Vegetative roofs help control storm water run-off.

Cost Impact: Will not increase the cost of construction.

GG163-14: 408.3-DICKIE798

### GG164-14

408.3.1.2, 408.3, 408.3.1.1, 408.3.1

**Proponent:** Mike Fischer, representing The Asphalt Roofing Manufacturers Association (mfischer@kellencompany.com)

#### Delete without substitution:

**408.3.1.2 Solar reflectance index.** Roof products shall be permitted to use a solar reflectance index (SRI) where the calculated value is in compliance with Table 408.3.1 values for minimum aged SRI. The SRI value shall be determined using ASTM E 1980 with a convection coefficient of 2.1 Btu/h ft<sup>2</sup> (12 W/m<sup>2</sup> × k) based on three-year aged roof samples tested in accordance with the test methods in Section 408.3.1.1.

#### Revise as follows:

**408.3 Roof surfaces.** Not less than 75 percent of the roof surfaces of buildings and covered parking located in climate zones 1 through 3, as established in the *International Energy Conservation Code*, shall be a roof complying with Section 408.3.1; shall be covered with a vegetative roof complying with Section 408.3.12; or a combination of these requirements. The provisions of this section shall apply to roofs of structures providing shade to parking in accordance with Section 408.2.2 where located in climate zones 1 through 6.

**Exception:** Portions of roof surfaces occupied by the following shall be permitted to be deducted from the roof surface area required to comply with this section:

- 1. Solar thermal collectors.
- 2. Solar photovoltaic systems.
- 3. Roof penetrations and associated equipment.
- 4. Portions of the roof used to capture heat for building energy technologies.
- 5. Rooftop decks and rooftop walkways.
- 6. Roof coverings that comply with Section 605.2.

#### Delete without substitution:

**408.3.1.1 Roof products testing.** Roof products shall be tested for a minimum three-year aged solar reflectance in accordance with ASTM E 1918, ASTM C 1549 or the CRRC-1 Standard and thermalemittance in accordance with ASTM C 1371, ASTM E 408 or the CRRC-1 Standard, and shall comply with the minimum values in Table 408.3.1.

#### Revise as follows:

408.3.1 605.2 Roof coverings—solar reflectance and thermal emittance. Where roof coverings are used for compliance with Section 408.3, Roof coverings shall comply with Section 408.3.1.1 or 408.3.1.2. The values for solar reflectance and thermal emittance shall be determined by an independent laboratory accredited by a nationally recognized accreditation program. Roof products shall be listed and labeled and certified by the manufacturer demonstrating compliance. the roof reflectance requirements of the International Energy Conservation Code.

#### Delete without substitution:

# TABLE 408.3.1 REFLECTANCE AND EMITTANCE

ROOF SLOPE	MINIMUM AGED SOLAR REFLECTANCE	MINIMUM AGED THERMAL EMITTANCE	MINIMUM AGED SRI
2:12 or less	<del>0.55</del>	<del>0.75</del>	<del>60</del>
Greater than 2:12	0.30	<del>0.75</del>	<del>25</del>

**Reason:** The site development requirements in Chapter 4 for roofing are flawed; they include a vegetative requirement trade-off for reflective roofing with a threshold of 75% of the building roof area. This disconnect creates a conflict with the IECC roof reflectance requirements. Roofing reflectance carries much greater benefits for reducing building loads in cooling-dominated regions. The science of heat island effects cannot properly assess how minute changes in roof reflectance changes surrounding building temperatures. The margin of error in computer models used to calculate such effects makes it difficult if not impossible to properly assess the role of reflective roofing.

Furthermore, vegetative roofing can provide benefits to stormwater management in jurisdictions where stormwater and sanitary wastewater are processed in the same systems.

This proposal relocates the roofing reflectance requirement to Chapter 6 where it belongs. Cool roofs provide a greater and more tangible benefit to building owners when energy efficiency is the primary design motivation. Other proposals will address the design values; this sets the required level at the IECC baseline. Other proposals will address other site benefits of vegetative roofing.

Cost Impact: Will not increase the cost of construction.

GG164-14: 408.3-FISCHER1147

## **GG165-14**

#### 408.3

**Proponent:** Thomas Slabe, U.S. Environmental Protection Agency, representing USEPA, and Jennifer Bousselot, Colorado State University

#### Revise as follows:

**408.3 Roof surfaces.** Not less than 75 percent of the roof surfaces of buildings and covered parking located in climate zones 1 through  $3 \, \underline{5}$ , as established in the *International Energy Conservation Code*, shall be a roof complying with Section 408.3.1; shall be covered with a vegetative roof complying with Section 408.3.2; or a combination of these requirements. The provisions of this section shall apply to roofs of structures providing shade to parking in accordance with Section 408.2.2 where located in climate zones 1 through 6.

**Exception:** Portions of roof surfaces occupied by the following shall be permitted to be deducted from the roof surface area required to comply with this section:

- 1. Solar thermal collectors.
- 2. Solar photovoltaic systems.
- 3. Roof penetrations and associated equipment.
- 4. Portions of the roof used to capture heat for building energy technologies.
- 5. Rooftop decks and rooftop walkways.

#### Reason:

- 1. Heat-related morbidity and mortality is more prevalent during summer in the higher latitudes.
- 2. Mortality during heat waves is higher in the Northeast and Midwest than in the south. (Anderson and Bell 2011)
- 3. There are many cities that are leading the green roof industry that are in CZs 4 and 5.
- The sun during summer months goes directly over CZs 4 and 5.
- 5. Cities in CZs 4 and 5 produce a lot of waste heat, perhaps as much waste heat from burning carbon as the amount of energy in sunlight per unit area.
- 6. The only way to mitigate heat waves is with urban forestry and green roofs.
- 7. The only way to expand vegetative coverage in dense urban areas in large northern cities is to utilize green roofs.
- 8. Because of urban heat island effects, there is a corresponding increase in ground-level ozone. Green roofs and urban forestry are the most readily available mitigation practices for reducing ground-level ozone, aside from eliminating the combustion of carbon fuels and refinement of oil products.
- 9. CZs 4 and five include cities that are at the leading edge in living architecture in N. America. Such cities include: Seattle, Sacramento, Salt Lake City, Denver, Cincinnati, Chicago, Washington, New Your City, and Toronto. These are major urban centers that are subjected to severe heat waves at times. Heat waves are forecasted to become worse as climate change and global warming advances.

Cost Impact: Will increase the cost of construction.

GG165-14: 408.3-GITLIN813

## **GG166-14**

408.3.1, Table 408.3.1

**Proponent:** Amy Dickie, representing Global Cool Cities Alliance (amy@globalcoolcities.org)

#### Revise as follows:

**408.3.1 Roof coverings—solar reflectance and thermal emittance.** Where roof coverings are used for compliance with Section 408.3, roof coverings shall comply with Section 408.3.1.1 or 408.3.1.2. The values for solar reflectance and thermal emittance shall be determined by an independent laboratory accredited by a nationally recognized accreditation program. Roof products shall be listed and labeled and certified by the manufacturer demonstrating compliance.

TABLE 408.3.1
REFLECTANCE AND EMITTANCE

ROOF SLOPE	MINIMUM AGED SOLAR REFLECTANCE	MINIMUM AGED THERMAL EMITTANCE	MINIMUM AGED SRI
2:12 or less	<del>0.55</del> <u>0.65</u>	0.75	<u>60</u> <del>78</del>
Greater than 2:12	0.30	0.75	25

Reason: IgCC is a code which provides building construction and operations which should be more sustainable than buildings constructed under the IECC, IBC, IMC, or IPC alone.

Therefore, the roof reflectivity requirements included in Chapter 4 should match leading green codes. This proposal modifies the reflectivity requirements in Table 408.3.1 to increase the roof reflectivity requirements.

We believe that IgCC should achieve parity with the reflectivity requirements in leading green codes. The minimum solar reflectance and SRI values are consistent with the requirements in CalGreen Tier 2.

The increase in solar reflectance requirement proposed here would generate almost 30 percent additional energy savings benefit above the current requirements, compared with a base case. The following equation, provided by the Heat Island Group at Lawrence Berkeley National Laboratory, describes the increase in net annual energy savings from boosting the solar reflectance requirement from 0.55 to 0.65: (0.65- 0.20) / (0.55 - 0.20) - 1 = 29%. That is, if the albedo 0.55 roof saved 100 units of energy, the albedo 0.65 roof would save 129 units of energy.

This equation assumes that thermal emittance levels remain constant.

Cost Impact: Will not increase the cost of construction.

GG166-14: 408.3.1 #2-DICKIE799

## **GG167-14**

408.3.1, Table 408.3.1

**Proponent:** Jay Johnson, Thomas Associates, Inc. / Metal Building Manufacturers Association, representing Thomas Associates, Inc., representing Metal Building Manufacturers Association (jjohnson@thomasamc.com)

#### Revise as follows:

**408.3.1 Roof coverings—solar reflectance and thermal emittance.** Where roof coverings are used for compliance with Section 408.3, roof coverings shall comply with Section 408.3.1.1 or 408.3.1.2. The values for solar reflectance and thermal emittance shall be determined by an independent laboratory accredited by a nationally recognized accreditation program. Roof products shall be listed and labeled and certified by the manufacturer demonstrating compliance.

TABLE 408.3.1
REFLECTANCE AND EMITTANCE<sup>a</sup>

ROOF SLOPE	MINIMUM AGED SOLAR REFLECTANCE	MINIMUM AGED THERMAL EMITTANCE	MINIMUM AGED SRI
2:12 1:12 or less	0.55	0.75	60
Greater than 2:12	0.30	0.75	25

#### a. Linear interpolation shall be allowed between 1:12 and 2:12.

**Reason:** The roof slope of 2:12 or less, as provided in Table 408.3.1, has been modified to 1:12 or less. A new footnote has been proposed as follows: a. Linear interpolation shall be allowed between 1:12 and 2:12.

The 2:12 breakpoint between low- and steep slope roofs at 2:12 is an arbitrary limit based on visibility of the roof from ground level. An instantaneous break point such as this allows for a 2.01:12 roof slope to be quite different in terms of performance of an exactly 2:12 roof, when in fact there is no difference in their impact as a cool roof. It also opens the code requirements to gamesmanship. This proposal allows linear interpolation to be applied between two limits: 1:12 and 2:12 to eliminate the instantaneous break. Doing this also allows colors and finishes that are good performers but don't necessarily meet the low slope requirements, to be used at lower roof slopes. This latter point is significant because whether a roof is visible from a certain vantage point varies widely by siting and could be far less or more than 2:12. By introducing a region in which the requirements transition smoothly, colors and finishes that are fair but not bright white can be utilized when a roof flatter than 2:12 is visible and a bright white roof is not visually acceptable or would cause issues with glare.

Cost Impact: Will not increase the cost of construction.

GG167-14: TABLE 408.3.1-JOHNSON926

## **GG168-14**

408.3.1, Table 408.3.1, 408.3.1.1, 408.3.1.2, 408.3.1.3 (New)

**Proponent:** Amy Dickie, Global Cool Cities Alliance, representing Global Cool Cities Alliance (amy@globalcoolcities.org)

#### Revise as follows:

**408.3.1 Roof coverings—solar reflectance and thermal emittance.** Where roof coverings are used for compliance with Section 408.3, roof coverings shall comply with Section Sections 408.3.1.1, or 408.3.1.2, and 408.3.1.3. The values for solar reflectance and thermal emittance shall be determined by an independent laboratory accredited by a nationally recognized accreditation program. Roof products shall be listed and labeled and certified by the manufacturer demonstrating compliance.

TABLE 408.3.1
REFLECTANCE AND EMITTANCE

ROOF SLOPE	MINIMUM AGED SOLAR REFLECTANCE	MINIMUM AGED THERMAL EMITTANCE	MINIMUM AGED SRI
2:12 or less	0.55	0.75	60
Greater than 2:12	0.30	0.75	25

**408.3.1.1 Roof products testing.** Roof products shall be tested for a minimum three-year aged solar reflectance in accordance with ASTM E 1918, ASTM C 1549 or the CRRC-1 Standard and tested for thermal emittance in accordance with ASTM C 1371, ASTM E 408 or the CRRC-1 Standard, and shall comply with the minimum values in Table 408.3.1. Solar reflectance and thermal emittance values shall be determined by an independent laboratory accredited by a nationally recognized accreditation program. Roof products shall be listed and labeled certified by the manufacturer demonstrating compliance.

**408.3.1.2 Solar reflectance index**. Roof products shall be permitted to use a solar reflectance index (SRI) where the calculated value is in compliance with Table 408.3.1 values for minimum aged SRI. The roof product's solar reflectance index SRIvalue shall be determined using ASTM E 1980 with a convection convective coefficient of 2.1 Btu/h-ft2 (12 W/m2´k), based on corresponding to a medium wind speed condition. The aged solar reflectance index shall be computed from three-year aged roof samples tested values of solar reflectance and thermal emittance determined in accordance with the test methods in Section 408.3.1.1.

<u>408.3.1.3 Solar reflectance and thermal emittance requirements.</u> Roof products shall have minimum aged solar reflectance and minimum aged thermal emittance in accordance with Table 408.3.1, or minimum aged solar reflectance index in accordance with Table 408.3.1.

**Reason:** Section 408.3.1 has three purposes: (a) to specify the testing requirements for the solar reflectance and thermal emittance properties of roof products; (b) to specify how solar reflectance index (SRI) is to be determined; and (c) to specify the requirements for the solar reflectance and the thermal emittance, or for the SRI, of roof products. This proposal clarifies each of these specifications by addressing the issues listed below. <u>Problem:</u> Currently, Section 408.3.1 includes language that is specific to the testing requirements of roof products. That language should be in the Roof products testing section (Section 408.3.1.1). <u>Solution:</u> Move the language addressing testing requirements that is currently in Section 408.3.1 to Section 408.3.1.1 (Roof products testing).

<u>Problem</u>: The current definition of the convective coefficient for calculating SRI is incorrect (wrong units, ambiguous arithmetic) and does not specify a wind speed.

Solution: This proposal corrects the definition of the convective coefficient.

Problem: The current code language does not clearly specify how the values in Table 408.3.1 are to be used.

<u>Solution</u>: This proposal adds Section 408.3.1.3 to clarify that compliance can be achieved by meeting minimum values of solar reflectance and thermal emittance, or by meeting a minimum value of SRI. This change is in line with the structure of section C402.2.1.1 in the *International Energy Conservation Code*.

Cost Impact: Will not increase the cost of construction.

GG168-14: 408.3.1 #1-DICKIE795

## **GG169-14**

### 408.3.1.1, Chapter 12

**Proponent:** Bob Zabcik, NCI Group, Inc., representing Cool Metal Roofing Coalition (CMRC) (bobz@ncilp.com)

#### Revise as follows:

**408.3.1.1 Roof products testing.** Roof products shall be tested for a minimum three-year aged solar reflectance in accordance with ASTM E 1918, ASTM C 1549 or the CRRC-1 Standard and thermal emittance in accordance with ASTM C 1371, ASTM E 408 or the CRRC-1 Standard, and shall comply with the minimum values in Table 408.3.1. <u>Testing shall be conducted on samples aged for not less than three years in accordance with ASTM G-7 or CRRC-1 on test farms that are accredited by a nationally recognized accreditation program in at least three different climates: Hot/Humid, Cold/Temperate and Hot/Dry, as described in CRRC-1.</u>

#### Add new standard(s) as follows:

#### **ASTM**

ASTM G7/G7M-13, Standard Practice for Atmospheric Environmental Exposure Testing of Nonmetallic Materials.

Reason: The ASTM test methods currently specified in 408.3.1.1 are not equivalent methods of compliance compared to the CRRC-1 Standard and as such do not represent the current standard of care in the roofing industry. ASTM E 1918 and ASTM C 1549 are the same test methods that the CRRC-1 Standard utilizes for solar reflectance. In addition, ASTM C1371 and ASTM E 408 are the same test methods CRRC-1 used for thermal emittance. However, CRRC-1 also includes extensive detailed language on the aging process itself, which if a user elects to test to the ASTM standards directly, will be circumvented. Specifically, The ASTM methods by themselves do not have any particular exposure/mounting specifications or aging process requirements, nor do they specify specimen aging in multiple climates as the CRRC-1 Standard does. If the intent of naming the methods directly is to provide an alternate compliance path by listing the test methods directly, then ASTM G 7 must also be referenced because it is the standard CRRC-1 builds upon to specify the exposure configuration.

Without the changes identified in this proposal, the only requirements for aging are the words "three-year aged", which alone do not provide a sufficient level of detail to ensure the solar reflectance and thermal emittance values to be consistent throughout all products. As is, compliance via the ASTM methods alone lacks any information on the following:

- Mounting configuration
- Exposure conditions
- Identification of climates for purposes of consistent aging
- Required number of test farms to be used
- Required number of samples to be aged and tested

The proposed changes address all of these points and provide the minimal level of detail that will make compliance via the ASTM test methods consistent with the CRRC-1 Standard, providing a consistent set of requirements while still allowing multiple methods of compliance.

Cost Impact: Will not increase the cost of construction.

GG169-14: 408.3.1.1-ZABCIK583

## GG170-14

#### 408.3.2

**Proponent:** Thomas Slabe, USEPA, representing USEPA and Jennifer Bousselot, Colorado State University

#### Revise as follows:

**408.3.2 Vegetative roofs.** Vegetative roofs, where provided in accordance with Section 408.3, shall comply with the following:

- 1. All plantings shall be selected and placed in accordance with the following
  - 1.1 Plantings shall be selected based on their hardiness zone classifications in accordance with USDA MP1475 and shall be capable of withstanding the climate conditions of the jurisdiction and the micro climate conditions of the building site including, but not limited to, wind, precipitation and temperature. Planting density shall provide foliage coverage, in the warm months, of not less than 80 percent within two years of the date of installation unless a different time period is established in the approved design. Plants shall be distributed to meet the coverage requirements.— Invasive plant species shall not be planted.
  - 1.2 Plants shall be selected and placed to provide foliage coverage of not less than 50 percent within two years of the date of installation;
  - 1.3 Construction documents shall be submitted that show the planting location and anticipated two-year foliage coverage of the plantings; and
  - 1.4 Coverage calculations shall be shown on the construction documents demonstrating compliance with this section and shall include only those areas that will be directly beneath the plants within a two-year growth period. Duplicate coverage credit shall not be granted for those areas where multiple plants cover the same area.
- 2. The engineered soil medium shall be designed for the physical conditions and local climate to support the plants and shall consist of nonsynthetic materials. The planting design shall include measures to protect the engineered soil medium until the plants are established. Protection measures include, but are not limited to, installation of pregrown vegetated mats or modules, tackifying agents, fiber blankets and reinforcing mesh. The maximum wet weight and water holding capacity of an engineered soil medium shall be determined in accordance with ASTM E 2399.
- 3. Where access to the building facades is provided from locations on the perimeter of the roof, nonvegetated buffers adequate to support associated equipment and to protect the roof shall be provided.
- 4. Nonvegetated clearances as required for fire classification of vegetative roof systems shall be provided in accordance with the *International Fire Code*.
- 5. Plantings shall be capable of being managed to maintain the function of the vegetative roof as provided in the documents required by Section 904.3.

Reason: This proposal aims to correct a number of problems with the requirements in this section, including:

The specified time period of "the warm months" requires a definition. Unfortunately, such a definition could be difficult to write, as "the warm months" vary greatly from location to location. Moreover, it is not clear what the authors intended with those words. (The three warmest months of the year in the given region? All months when the average temperature is above 75°F in that region?)

The foliage coverage requirement would demand that a building official visit the site two years after the plant installation in order to ensure that the required foliage coverage had been met. This is unrealistic.

The specification of a set of months for measuring foliage coverage does not recognize the great differences in foliation across plants and climate zones. Not all plants show their foliage in the warmest months. For instance, the Mediterranean climate can be extremely dry "in the warm months" when plants will enter their dormant period, when plant coverage will tend to decrease. Plant coverage in Mediterranean and hot, dry climates is likely to increase during the region's colder season. Moreover, foliage among groups of plants may come at staggered intervals, with some plants gaining and losing their leaves much earlier than do others.

The requirement for 80% foliage coverage may be too high for hot, dry climates and for vegetative roofs where the builder's goals for the roof go beyond heat island mitigation.

In hot and dry areas of Climate Zones 1-3 (especially 1b, 2b, and 3b), the lack of moisture is unlikely to support 80% foliage coverage without regular irrigation and maintenance, which is at odds with the code's water efficiency goals.

A builder may want to use plants that are of particular value to local birds and pollinating insects. Some such plants, however, may not offer the same level of foliage provided by sedums and other plants more typical to vegetative roofs. Their root systems may be extensive and still absorb stormwater, however. The 80% foliage requirement minimizes the level of flexibility that a builder would have in achieving alternative goals, however beneficial they may be.

The revisions suggested here are intended to address these gaps. They draw from IgCC Section 408.2.3, Shading by trees, which is written in such a way as to provide the building official the required information up-front, but does not require that the building official revisit the site in later years to ensure that the required coverage has been met.

**Cost Impact:** Will not increase the cost of construction. This proposal adds flexibility to the text of IgCC and could potentially lower the costs of compliance.

GG170-14: 408.3.2 #1-GITLIN814

## **GG171-14**

#### 408.3.2

**Proponent:** Thomas Slabe, USEPA, representing USEPA and Jennifer Bousselot, Colorado State University

#### Revise as follows:

**408.3.2 Vegetative roofs.** Vegetative roofs, where provided in accordance with Section 408.3, shall comply with the following:

- 1. All plantings shall be selected based on their hardiness zone classifications in accordance with USDA MP1475 and shall be capable of withstanding the climate conditions of the jurisdiction and the micro climate conditions of the building site including, but not limited to, wind, precipitation and temperature. Planting density shall provide foliage coverage, in the warm months, of not less than 80 percent within two years of the date of installation unless a different time period is established in the approved design. Plants shall be distributed to meet the coverage requirements. Invasive plant species shall not be planted.
- 2. The engineered soil medium shall be designed for the physical conditions and local climate to support the plants and shall consist of nonsynthetic materials. The planting design shall include measures to protect the engineered soil medium until the plants are established. Protection measures include, but are not limited to, installation of pregrown vegetated mats or modules, tackifying agents, fiber blankets and reinforcing mesh. The maximum wet weight and water holding capacity of an engineered a soil medium shall be determined in accordance with ASTM E 2399.
- 3. Where access to the building facades is provided from locations on the perimeter of the roof, nonvegetated buffers adequate to support associated equipment and to protect the roof shall be provided.
- 4. Nonvegetated clearances as required for fire classification of vegetative roof systems shall be provided in accordance with the *International Fire Code*.
  - 5. Plantings shall be capable of being managed to maintain the function of the vegetative roof as provided in the documents required by Section 904.3.

**Reason:** As currently written, the code requires the use of engineered soils to meet the requirements of Section 408.3.2. The purpose of this proposal is to allow for the use of non-engineered soils. The proposal merely removes the word "engineered," thus adding flexibility to the code, but still maintaining the requirements that the soil medium be appropriate for the site and be protected. The use of non-engineered soil medium is advocated in design guidance in Basel,

Switzerland, where "design criteria includes varying the substrate thickness and using natural soils from nearby areas" (Brenneisen, 2006). In the United Kingdom, studies have been conducted to characterize "alternative recycled waste materials" used in green roof applications. Such alternative soil medium materials can help improve biodiversity and enhance specific ecosystem services in urban settings (Molineux et al., 2009). Ecosystem services are a critical category of benefits of green roofs. One important ecosystem service of a green roof is cooling, due to evapotranspiration of stormwater and perhaps irrigation when applied. However, this benefit of cooling the local environment should be realized in combination with other important ecosystem services that green roofs afford (Oberndorfer et al., 2007). It should be understood that substrates used on green roofs can vary according to the design intention of the roof. The substrate chosen is based upon the intention of the green roofs design. The cooling benefit that green roofs provide is only partially based upon the type of soil medium selected for the roof. Other benefits that relate to the biological community depend upon the choice of soil medium, as has been shown in work on threatened and endangered bird species (Baumann, 2006; Fernandez-Canero and Conzalez-Redondo, 2010). Selecting a non-engineered soil medium based upon other design intentions of the green roof does not mean the cooling properties of the green roof are compromised and should not exclude any entity from obtaining credit for the design because a secondary design intention for a given application calls for a soil medium that is not considered 'engineered' soil medium.

Where load bearing capacity of a roof is adequate, it is possible, and may be preferable, to use native/natural soils rather than engineered substrates, or a blend of natural soils and engineered soil. The production of engineered substrates releases considerable carbon dioxide and engineered substrates must be transported from production facilities to the building site over indefinite distance. By contrast, native soils are acquired locally, thus avoiding the environmental impacts of manufacturing and transportation, and they also contain the microflora and microfauna community structure that is indigenous to the region. Native soil blended with an engineered soil medium will likely increase numbers of mycorrhizae fungi and nitrifying microorganisms, which can improve plant growth and resilience. Green roof installers, e.g., Green Roofs of Colorado, "topcoat" the green roof with soil from the site or even may blend local soils with engineered substrate.

Green roof technology is diversifying in step with the increase of design intentions, as the technology matures and as more environmentally friendly materials and methods are incorporated into the technology. For instance, the addition of biochar in green roof soil media reportedly improves the water quality of roof stormwater runoff, indefinitely stores greater amounts of carbon on the roof, and retains greater amounts of water and nutrients in the soil medium. Knowledge of green roof soil media is significant, yet knowledge of and information on the topic is steadily increasing at a significant rate. Therefore it is recommended that restrictive language be removed from this section as pertains to soil medium, according to the recommendation presented.

#### Bibliography:

Brenneisen, S. 2006. Space for urban wildlife: Designing green roofs as habitats in Switzerland. Urban Habitats. ISSN 1541-7115. http://www.urbanhabitats.org/v04n01/wildlife full.html.

Molineux, C.J., C.H. Fentiman, A.C. Gange. 2009. Characterizing alternative ecycled waste materials for use as green roof growing media in the U.K. Ecological Engineering 35: 1507-1513.

Oberndorfer, E., J. Lundholm, B. Bass, R.R. Coffman, H. Doshi, N. Dunnett, S. Faffin, M. Kohler, K.K.Y. Liu, B. Rowe. 2007. Green roofs as urban ecosystems: Ecological structures, functions, and services. BioScience 57 No. 10: 823-833.

Baumann, N. 2006. Ground-nesting birds on green roofs in Switzerland: Preliminary observations. Urban Habitats. ISSN 1541-7115. http://www.urbanhabitats.org/v04n01/birds\_full.html

Fernandez-Canero, R., P. Conzalez-Redondo, 2010. Green roofs as a habitat for birds: a review. Journal of Animal and Veterinary Advances 9(15): 2041-2052.

**Cost Impact:** Will not increase the cost of construction. This proposal adds flexibility to the text of IgCC and could potentially lower the costs of compliance.

GG171-14: 408.3.2 #2-GITLIN815

## GG172-14 408.3.2

**Proponent:** Jason Wilen, representing National Roofing Contractors Association (NRCA) (jwilen@nrca.net)

#### Revise as follows:

**408.3.2 Vegetative roofs.** Vegetative roofs, where provided in accordance with Section 408.3, shall comply with the following:

- 1. All plantings shall be selected based on their hardiness zone classifications in accordance with USDA MP1475 and shall be capable of withstanding the climate conditions of the jurisdiction and the micro climate conditions of the building site including, but not limited to, wind, precipitation and temperature. Planting density shall provide foliage coverage, in the warm months, of not less than 80 percent within two years of the date of installation unless a different time period is established in the approved design. Plants shall be distributed to meet the coverage requirements. Invasive plant species shall not be planted.
- 2. The engineered soil medium shall be designed for the physical conditions and local climate to support the plants and shall consist of nonsynthetic materials. The planting design shall include measures to protect the engineered soil medium until the plants are established. Protection measures include, but are not limited to, installation of pregrown vegetated mats or modules, tackifying agents, fiber blankets and reinforcing mesh. The maximum wet weight and water holding capacity of an engineered soil medium shall be determined in accordance with ASTM E 2399.
- 3. Where access to the building facades is provided from locations on the perimeter of the roof, nonvegetated buffers adequate to support associated equipment and to protect the roof shall be provided.
- 4. Nonvegetated clearances as required for fire classification of vegetative roof systems shall be provided in accordance with the *International Fire Code*.
- 5. Plantings shall be capable of being managed to maintain the function of the vegetative roof as provided in the documents required by Section 904.3.
- 6. <u>Installation of plantings shall be in accordance with the roof covering manufacturer's installation instructions and shall not diminish the weather protective properties of the roof covering.</u>

**Reason:** This code change proposal is intended to clarify the code's intent by specifically requiring that the procedure used to install the vegetative portion of the roof assembly not compromise the roof covering's ability to serve as a weather barrier. The term "weather protective properties" is used because the roofing chapters of both the IBC and IRC use the term "weather protection" (IBC Section 1503—Weather Protection and IRC Section R903—Weather Protection).

Secondly, the referencing of roof covering manufacturer's installation instructions is important because it has become commonplace for roof covering manufacturers to offer products that are specifically intended to be used as part of a vegetative roof system, or to offer an entire vegetative roof system including the planting and roofing material. These products and systems typically have installation instructions that should be followed to ensure the proper functioning of the components.

Cost Impact: Will not increase the cost of construction.

GG172-14: 408.3.2-WILEN783

## GG173-14

### 408.3.2.1 (New), 408.3.2.2 (New), Chapter 12

Proponent: Wanda Edwards, RCI, Inc., representing RCI, Inc. (wedwards@rci- online.org)

#### Add new text as follows:

408.3.2.1 Membrane testing. After installation, membranes shall be tested to locate deficiencies in the roof system to ensure a leak-free roof. Tests shall be performed using one of the methods specified in Section 408.3.2.2. Breaches shall be corrected prior to covering the membrane with growing media, trays or containers used to contain growing media, large stone, paver systems or lightweight interlocking pavers. The roof shall be repaired and retested as required until no breaches remain.

408.3.2.2 Test methods. Testing as required in Section 408.3.2.1 shall comply with one of the following methods. The test shall cover all areas of the roof. The test report shall indicate all anomalies found by the testing, the corrective action methods and the results. Copies of the survey and associated documents shall be given to the building owner and made available to the code official upon request. Continuous visual inspection in accordance with ASTM 7186 shall be performed on EPDM, foil-faced and other conductive membranes where insulation is present under the membrane instead of such testing.

- 1. Standing water flood test shall be performed in accordance with ASTM D5957. The test shall be conducted by continuously applying water over the membrane for a minimum of 24 hours. This test shall not be performed on assemblies where there is insulation under the roof membrane. The structural load capacity of the roof deck shall be verified by a registered design professional prior to flood testing.
- 2. An electronic leak detection survey such as, but not limited to, low or high voltage electronic integrity testing of roof areas performed in accordance with ASTM D 7877. This test shall not be performed on EPDM, foil-faced roofs or other membranes that conduct electricity.

### Add new standard(s) as follows:

#### **ASTM**

ASTM D 5957-98(2013)	Standard Guide for Flood Testing Horizontal Waterproofing
	<u>Installations</u>
ASTM D 7186-12	Standard Practice for Quality Assurance Observation of Roof
	Construction and Repair
ASTM D 7877-14	Electronic Methods for Detecting and Locating Leaks in Waterproof
	Membranes

**Reason:** New and existing roof membranes should be tested for leaks prior to installing the vegetative roof. Leaks in the roof membrane threaten the safety of the building occupants through moisture damage, growth of harmful mold and rot and can result in costly repairs. Testing and repair of the roofing system is necessary to eliminate moisture damage within the building, and assure good air quality within the building in addition to eliminating the expense of repairs requiring removal of the vegetative roof overburden.

**Cost Impact:** Will increase the cost of construction. The code change proposal will increase the cost of construction. However, this testing is a necessary part of the construction that will eliminate costly roof leaks or premature roof failures after the plantings are added.

**Analysis:** A review of the standard proposed for inclusion in the code, ASTM D 5957-98(2013), D7186-12, ASTM D 7077-14 with regard to the ICC criteria for referenced standards (Section 3.6 of CP#28) will be posted on the ICC website on or before April 1, 2014.

GG173-14: 408.3.2.1 (NEW)-EDWARDS1075

## GG174-14

#### 409.1

**Proponent:** Jennifer Hatfield, J. Hatfield & Associates, PL, representing Association of Pool & Spa Professionals (jhatfield@apsp.org)

#### Revise as follows:

**409.1 Light pollution control.** Where this section is indicated to be applicable in Table 302.1, uplight, light trespass, and glare shall be limited for all exterior lighting equipment as described in Sections 409.2 and 409.3.

**Exception:** Lighting used for the following exterior applications is exempt where equipped with a control device independent of the control of the nonexempt lighting:

- 1. Specialized signal, directional, and marker lighting associated with transportation.
- 2. Advertising signage or directional signage.
- 3. Lighting integral to equipment or instrumentation and installed by its manufacturer.
- 4. Theatrical purposes, including performance, stage, film production, and video production.
- 5. Athletic playing areas where lighting is equipped with hoods or louvers for glare control.
- 6. Temporary lighting.
- 7. Lighting for industrial production, material handling, transportation sites, and associated storage areas where lighting is equipped with hoods or louvers for glare control.
- 8. Theme elements in theme and amusement parks.
- 9. Roadway lighting required by governmental authorities.
- 10. Lighting used to highlight features of public monuments and registered landmark structures.
- 11. Lighting classified for and used in hazardous areas.
- 12. Lighting for swimming pools, spas, and water features.

**Reason:** Spas appear to have been left out of this exception, which includes swimming pools and water features. The change clarifies that spas also fall under the exception.

Cost Impact: Will not increase the cost of construction.

GG174-14: 409.1-HATFIELD1064

## GG175-14

#### 409.1

**Proponent:** Glenn Heinmiller (glenn@lampartners.com)

#### Revise as follows:

**409.1 Light pollution control.** Where this section is indicated to be applicable in Table 302.1, uplight, light trespass, and glare shall be limited for all exterior lighting equipment as described in Sections 409.2 and 409.3.

**Exception:** Lighting used for the following exterior applications is exempt where equipped with a control device independent of the control of the nonexempt lighting:

- 1. Specialized signal, directional, and marker lighting associated with transportation.
- 2. Advertising signage or directional signage.
- 3. Lighting integral to equipment or instrumentation and installed by its manufacturer.
- 4. Theatrical purposes, including performance, stage, film production, and video production.
- 5. Athletic playing areas where lighting is equipped with hoods or louvers for glare control.
- 6. Temporary lighting.
- 7. Lighting for industrial production, material handling, transportation sites, and associated storage areas where lighting is equipped with hoods or louvers for glare control.
- 8. Theme elements in theme and amusement parks.
- 9. Roadway lighting required by governmental authorities.
- 10. Lighting used to highlight features of public monuments and registered landmark structures.
- 11. Lighting classified for and used in hazardous areas.
- 12. Lighting for swimming pools and water features.
- 13. Lighting for the national flag in exterior lighting zones 2, 3, and 4.

**Reason:** This exemption for the lighting of only the National flag in only Lighting Zones 2, 3 and 4, is consistent with the Light Pollution Reduction credit in LEED Version 4. Without this exemption, lighting of the National flag would effectively be prohibited by the code in most cases.

Cost Impact: Will not increase the cost of construction.

GG175-14: 409.1-HEINMILLER367

## GG176-14

409.1.1, Table 409.1.1

**Proponent:** Glenn Heinmiller (glenn@lampartners.com)

Revise as follows:

**409.1.1 Exterior lighting zones.** The lighting zone for the building site shall be determined from Table 409.1.1 unless otherwise specified by the jurisdiction.

TABLE 409.1.1 EXTERIOR LIGHTING ZONES

LIGHTING	DECODIDETION
ZONE	DESCRIPTION
	Developed areas of national parks, state parks, forest land and rural areas
	Rural and low-density residential areas such as, but not limited to: agricultural
	districts, one- and two-family residential communities, business parks, rural town
	centers, commercial or industrial areas with limited nighttime activity and the developed areas within parks and open space preserves.
1	developed aleas within parks and open space preserves.
'	
	Areas predominantly consisting of residential zoning, neighborhood
	business districts, light industrial with limited nighttime use and residential
	mixed use areas
	Light commercial business districts and high-density or mixed- use residential
	districts such as, but not limited to: neighborhood business districts, light
2	industrial areas with moderate nighttime activity, multifamily residential uses,
	institutional residential uses, hospitals, hotels, motels, churches, schools and neighborhood recreation facilities.
	neighborhood recreation racinties.
	All other areas
	High-density commercial business districts, and heavy industrial or
	manufacturing areas such as, but not limited to: business districts in large cities,
	commercial corridors, high- density suburban commercial areas, town center
	mixed-use areas, industrial uses and shipping and rail yards with high nighttime
3	activity, high-use recreation facilities, regional shopping malls, car dealerships,
3	gas stations, and other exterior retail areas with high nighttime activity.
	exterior retail areas with high hightime activity.
	High activity commercial districts in major metropolitan areas as designated
	by the local jurisdiction
	Areas such as, but not limited to, high-density entertainment
4	districts and heavy industrial areas, where approved by the code official
	<u>code onicial</u>

**Reason:** This proposal changes the definitions of the Exterior Lighting Zones to be consistent with the correct standard. The current definitions are from the energy codes IECC and Standard 90.1. The definitions should be based on those in the IES/IDA Model Lighting Ordinance (MLO), which is the light pollution control standard that Section 409 and LEED v4 SSc6 are based upon. The definitions in this proposal are derived from those in the MLO User's Guide. They have been edited for clarity and to be more appropriate code language, but the intent is maintained.

Cost Impact: Will not increase the cost of construction.

GG176-14: TABLE 409.1.1-HEINMILLER368

## GG177-14

409

**Proponent:** Craig Conner, representing self (craig.conner@mac.com)

**Delete without substitution:** 

SECTION 409 SITE LIGHTING

Reason: The site lighting section is not needed.

Cost Impact: Will not increase the cost of construction.

GG177-14: 409-CONNER1225

## GG178-14

410 (New), 410.1 (New)

**Proponent:** Eric Haugh(haugh@pyramidmep.com)

Add new text as follows:

SECTION 410 DRINKING FOUNTAINS

<u>410.1 Drinking fountains.</u> <u>Drinking fountains serving gymnasium areas shall be equipped with a water bottle filler.</u> Not less than one water bottle filler shall be provided for each gymnasium.

Reason: To eliminate water being spilled on floors when students try to fill their water bottle from the bubbler.

Cost Impact: Will increase the cost of construction. Increase will be minimal compared to the overall cost of a school.

GG178-14:410 (NEW)-HAUGH761

GG 179-14

502.1, 502.1.1, 502.1.2, 503, 503.1, 504, 504.1, 504.2, 502, 502 (New) (New), 502.1 (New) (New), 502.1.1 (New) (New), 502.1.2 (New) (New), 502.3 (New) (New)

**Proponent:** Craig Conner, representing self (<a href="mailto:craig.conner@mac.com">craig.conner@mac.com</a>); Gary Klein, Affiliated International Management, LLC, representing self (<a href="mailto:gary@aim4sustainability.com">gary@aim4sustainability.com</a>)

Delete and substitute as follows:

# SECTION 502 CONSTRUCTION MATERIAL MANAGEMENT

- **502.1 Construction material management.** Construction material management shall comply with Sections 502.1.1 and 502.1.2.
- **502.1.1Storage** and handling of materials. Materials stored and handled onsite during construction phases shall comply with the applicable manufacturer's printed instructions. Where manufacturer's printed instructions are not available, approved standards or guidelines shall be followed.
- **502.1.2** Construction phase moisture control. Porous or fibrous materials and other materials subject to moisture damage shall be protected from moisture during the construction phase. Material damaged by moisture or that are visibly colonized by fungieither prior to delivery or during the construction phase shall be cleaned and dried or, where damage cannot be corrected by such means, shall be removed and replaced.

# SECTION 503 CONSTRUCTION WASTE MANAGEMENT

- **503.1 Construction material and waste management plan.** Not less than 50 percent of nonhazardous construction waste shall be diverted from disposal, except where other percentages are indicated in Table 302.1. A Construction Material and Waste Management—Plan shall be developed and implemented to recycle or salvage construction materials and waste. The Construction Material and Waste Management Plan shall comply with all of the following:
  - The location for collection, separation and storage of recyclable constructionwaste shall be indicated.
  - 2. Materials to be diverted from disposal by efficient usage, recycling, reuse, manufacturer's reclamation, or salvage for future use, donation or sale shall be specified.
  - 3. The percentage of materials to be diverted shall be specified and shall be calculated by weight or volume, but not both.
  - 4. Receipts or other documentation related to diversion shall be maintained through the course of construction. Where requested by the code official, evidence of diversion shall be provided.

For the purposes of this section, construction materials and waste shall include all-materials delivered to the site and intended for installation prior to the issuance of the certificate of occupancy, including related packaging. Construction and waste materials shall not include land- clearing debris, excavated soils and fill and base materials such as, but not limited to, topsoil, sand and gravel. Land-clearing debris shall include trees, stumps, rocks, and vegetation. Excavated soil, fill material and land-clearing debris shall be managed in accordance with Section 406.1.

# SECTION 504 WASTE MANAGEMENT AND RECYCLING

**504.1 Recycling areas for waste generated post certificate of occupancy.**Waste recycling areas for use by building occupants shall be provided in accordance with one of the following:

- 1. Waste recycling areas shall be designed and constructed in accordance with the jurisdiction's laws or regulations;
- 2. Where laws or regulations do not exist or where limited recycling services are available, waste recycling areas shall be designed and constructed to accommodate recyclable materials based on the availability of recycling services; or
- 3. Where recycling services are not available, waste recycling areas shall be designed and constructed to accommodate the future recycling of materials in accordance with an approved design. The approved design shall meet one of the following:
  - 3.1 The *approved* waste recycling area design shall be based on analysis of other regional recycling services, laws or regulations.
  - 3.2 The approved waste recycling area shall be designed to meet the needs of the occupancy, facilitate efficient pick-up, and shall be available to occupants and haulers.

**504.2 Storage of lamps, batteries and electronics.** Storage space shall be provided for fluorescent lamps, high-intensity discharge (HID) lamps, batteries, electronics, and other discarded items requiring special disposal by the jurisdiction.

# SECTION 502 CONSTRUCTION WASTE MANAGEMENT

**502.1 Waste amount.** Construction waste shall meet one of the following criteria for non-hazardous waste:

- 1. Construction waste sent to disposal shall not exceed 3 lb/ft<sup>2</sup> of gross floor area. The materials sent to disposal shall be documented.
- 2. Not less than fifty percent of the waste shall be diverted from disposal by reuse, recycle, salvage or sale. The fifty percent shall be determined by weight or volume, but not both. Both the materials diverted from disposal and the materials sent to disposal shall be documented.
- **502.1.1 Waste management plan.** A plan for reuse, recycle, salvage, donation or sale by type of materials shall be included with construction documents. The *approved* plan shall include the intended disposition of construction waste materials. Both sorting on site and storage of waste materials for sorting at another location shall be permitted.
- <u>502.1.2 Waste not covered.</u> For the purpose of this section, construction and waste materials shall not include land clearing debris, excavated soils and fill and base materials such as, but not limited to, *topsoil*, sand and gravel. This section shall also exclude trees, stumps, rocks and vegetation.
- <u>502.2 Waste storage.</u> Storage of construction waste shall be in compliance with the combustible waste material requirements of Section 304 of the *International Fire Code*.
- <u>**502.3 Hazardous waste.**</u> <u>Hazardous waste shall be handled in accordance with laws, rules and ordinances that are applicable in the jurisdiction.</u>

**Reason:** The text on construction waste is simplified and made more practical by this proposed change. The overlapping topics of the existing sections 502, 503 and 504 are merged.

In order:

New 502.1 item #1 ads a practical option based on limiting the total waste. Since limiting waste is the goal, this allows buildings with low levels of waste to comply directly. The value proposed, 3lb/ft<sup>2</sup>, is below the average for commercial building waste, but achieved by many existing buildings. Attention to waste

reduction during design can lead to low levels of waste. Achieving low levels of waste can be better than diverting 50% of a high level of waste; for example 3 lb/ft<sup>2</sup> is less waste than 50% of 8 lb/ft<sup>2</sup>. EPA says the average waste is over 4 lb/ft<sup>2</sup>, ranging from 1.6 to 8.6 lb/ft<sup>2</sup>. (See <a href="http://www.epa.gov/epawaste/conserve/imr/cdm/pubs/cd-meas.pdf">http://www.epa.gov/epawaste/conserve/imr/cdm/pubs/cd-meas.pdf</a>, page 10)

New 502.1 items #2 simplifies the text, but diverting 50% is the same option as is already in the IgCC.

New 502.1.1 simplifies the required waste management plan. It also clarifies that sorting waste offsite is allowed. Offsite sorting is often the least cost method of diverting waste.

New 502.1.2 lists the wastes not covered by this section, as in existing 503.1. Chapter 4 covers site waste.

New 502.2 adds a new pointer to the combustible waste provisions of the IFC. It also deletes post occupancy recycling storage requirements (existing 504.1), which has very little enforceable content and is confusing. Would a cabinet labeled "put recyclables here" meet the existing 504.1?

New 502.3 replaces a specification for a storage space for some specific items requiring special disposal, the existing 504.2, with a requirement to handle (all) hazardous wastes based on existing regulations.

Cost Impact: Will not increase the cost of construction

GG 179-14: 502 (NEW)-CONNER1221

## GG180-14 502.1.1

**Proponent:** Michael Gardner, Gypsum Association, representing Gypsum Association (mgardner@gypsum.org)

#### Revise as follows:

**502.1.1 Storage and handling of materials.** Materials stored and handled onsite The onsite storage and handling of materials during construction phases shall comply with the applicable manufacturer's printed or electronic media instructions. Where manufacturer's printed instructions are not available, approvedprinted or electronic media standards or guidelines shall be followed.

**Reason:** While tangible documentation is essential to the code process, limiting the format of documents that might be used to substantiate an action only to print-format material seems archaic.

Permitting the use of electronic media that is produced by a manufacturer or standards setting organization to serve as documentation for material storage issues will not weaken the intent of the language in Section 502.1.1 or harm the overall enforcement of the code. Electronic documents are produced with reference and edition dates and are easily archived.

The IgCC currently endorses the concept of electronic media documentation via a reference to the International Building Code. Section 104 of the IgCC requires construction documents to comply with the IBC. Section 107 of the IBC permits construction submittal documents to be transmitted in electronic media format.

Also, the first sentence has been re-cast to make it clear that Section 502.1.1 addresses the storage of materials and not the materials themselves. At present, the sentence is somewhat unclear.

Cost Impact: Will not increase the cost of construction.

GG180-14: 502.1.1-GARDNER461

## GG181-14 503.1

**Proponent:** Paul Coats, American Wood Council, representing American Wood Council (pcoats@awc.org)

#### Revise as follows:

**503.1 Construction material and waste management plan.** Not less than 50 percent of nonhazardous construction waste shall be diverted from disposal, except where other percentages are indicated in Table 302.1. A Construction Material and Waste Management Plan shall be developed and implemented to recycle or salvage construction materials and waste. The Construction Material and Waste Management Plan shall comply with all of the following:

- The location for collection, separation and storage of recyclable construction waste shall be indicated.
- 2. Materials to be diverted from disposal by efficient usage, <u>salvage for future use</u>, <u>donation or sale</u>; recycling, reuse, <u>manufacturer</u>'s reclamation, or <u>salvage for future use</u>, <u>donation or sale</u>-clean or resinated <u>biomass-to-energy conversion</u> shall be specified.
- 3. The percentage of materials to be diverted shall be specified and shall be calculated by weight or volume, but not both.
- 4. Receipts or other documentation related to diversion shall be maintained through the course of construction. Where requested by the *code official*, evidence of diversion shall be provided.

For the purposes of this section, construction materials and waste shall include all materials delivered to the site and intended for installation prior to the issuance of the certificate of occupancy, including related packaging. Construction and waste materials shall not include land-clearing debris, excavated soils and fill and base materials such as, but not limited to, topsoil, sand and gravel. Land-clearing debris shall include trees, stumps, rocks, and vegetation. Excavated soil, fill material and land-clearing debris shall be managed in accordance with Section 406.1.

**Reason:** Burning waste wood products for energy production is increasing, and construction waste of clean lumber or engineered wood products (typically resinated with glue) should be specified with other diverted materials. The addition of clean or resinated biomass used for energy conversion is the only change. "Salvage for future use, donation, or sale" was simply moved up in the order from the existing text so it reads better, and other minor editorial improvements were made for grammatical reasons.

Cost Impact: Will not increase the cost of construction.

GG181-14:503.1-COATS752

## GG182-14 503.1

**Proponent:** David Collins, The Preview Group, representing The American Institute of Architects (dcollins@preview-group.com)

#### Revise as follows:

**503.1 Construction material and waste management plan.** Not less than 50 percent of nonhazardous construction waste shall be diverted from disposal, except where other percentages are indicated in Table 302.1. A Construction Material and Waste Management Plan shall be developed and implemented to recycle or salvage construction materials and waste. The Construction Material and Waste Management Plan shall comply with all of the following:

- 1. The location for collection, separation and storage of recyclable construction waste shall be indicated.
- 2. Materials to be diverted from disposal by efficient usage, recycling, reuse, manufacturer's reclamation, or salvage for future use, donation or sale shall be specified.
- 3. The percentage of materials to be diverted shall be specified and shall be calculated by weight or volume, but not both.
- 4. Receipts or other documentation related to diversion shall be maintained through the course of construction. Where requested by the *code official*, evidence of diversion shall be provided.

The percentage of materials diverted shall be calculated by weight or volume, but not both. For the purposes of this section, construction materials and waste shall include, but are not limited to (1) all materials delivered to the site and intended for installation prior to the issuance of the certificate of occupancy, including related packaging; and (2) includes construction materials and waste removed during demolition or razing. Construction and waste materials shall not include land-clearing debris, excavated soils and fill and base materials such as, but not limited to, topsoil, sand and gravel. Land- clearing debris shall include trees, stumps, rocks, and vegetation. Excavated soil, fill material and land-clearing debris shall be managed in accordance with Section 406.1.

Reason: Updated the language to specify that construction materials and also waste material and waste removed during demolition or razing and not just materials moved to the site

Cost Impact: Will not increase the cost of construction.

GG182-14:503.1-COLLINS387

## GG183-14 503.1

**Proponent:** Barry Greive, Target Corporation, representing Target Corporation (barry.greive@target.com)

#### Revise as follows:

**503.1 Construction material and waste management plan.** Not less than 50 percent of nonhazardous construction waste shall be diverted from disposal, except where other percentages are indicated in Table 302.1<u>or in regions where the infrastructure does not exist and approved as part of the Construction Material and Waste Management Plan. A Construction Material and Waste Management Plan shall be developed and implemented to recycle or salvage construction materials and waste. The Construction Material and Waste Management Plan shall comply with all of the following:</u>

- 1. The location for collection, separation and storage of recyclable construction waste shall be indicated.
- 2. Materials to be diverted from disposal by efficient usage, recycling, reuse, manufacturer's reclamation, or salvage for future use, donation or sale shall be specified.
- 3. The percentage of materials to be diverted shall be specified and shall be calculated by weight or volume, but not both.
- 4. Receipts or other documentation related to diversion shall be maintained through the course of construction. Where requested by the *code official*, evidence of diversion shall be provided.

For the purposes of this section, construction materials and waste shall include all materials delivered to the site and intended for installation prior to the issuance of the certificate of occupancy, including related packaging. Construction and waste materials shall not include land-clearing debris, excavated soils and fill and base materials such as, but not limited to, topsoil, sand and gravel. Land-clearing debris shall include trees, stumps, rocks, and vegetation. Excavated soil, fill material and land-clearing debris shall be managed in accordance with Section 406.1.

**Reason:** There are many areas where the infrastructure is not yet available to recycle 50 percent of construction materials. Target has an extensive material diversion program is a leader in recycling; and in many areas of the country it is possible to only recycle 10 % of materials. Many regions do not have the resources to recycle enough construction materials to hit the 50% threshold and it is also dependent on the type of project taking place. Some jurisdictions are too far away from a recycling center to make it viable to meet this requirement. Trucking material 100 plus miles goes against the principals of what this code was founded on.

The Code officials know what services are available in their community and this will be a good addition to the code in those areas where the infrastructure is not available at this time.

Cost Impact: Will not increase the cost of construction.

GG183-14:503.1-GREIVE1101

## GG184-14 202 (New), 503.1

Proponent: Mark Nowak, representing Steel Framing Alliance

Add new definition as follows:

#### SECTION 202 DEFINITIONS

<u>Manufactured to size</u>. A structural member that does not produce waste at the construction site or excess material at the point of manufacturing by being manufactured to the size specified for installation.

#### Revise as follows:

**503.1 Construction material and waste management plan.** Not less than 50 percent of nonhazardous construction waste shall be diverted from disposal, except where other percentages are indicated in Table 302.1. Where structural materials are manufactured to a specified size, credit equivalent to 5 percent of the total material manufactured to size shall apply toward the total amount of waste diverted. A Construction Material and Waste Management Plan shall be developed and implemented to recycle or salvage construction materials and waste. The Construction Material and Waste Management Plan shall comply with all of the following:

- 1. The location for collection, separation and storage of recyclable construction waste shall be indicated.
- 2. Materials to be diverted from disposal by efficient usage, <u>manufactured to size</u>, <u>recycling</u>, reuse, manufacturer's reclamation, or salvage for future use, donation or sale shall be specified.
- 3. The percentage of materials to be diverted shall be specified and shall be calculated by weight or volume, but not both.
- 4. Receipts or other documentation related to diversion shall be maintained through the course of construction. Where requested by the *code official*, evidence of diversion shall be provided.

For the purposes of this section, construction materials and waste shall include all materials delivered to the site and intended for installation prior to the issuance of the certificate of occupancy, including related packaging. Construction and waste materials shall not include land-clearing debris, excavated soils and fill and base materials such as, but not limited to, topsoil, sand and gravel. Land- clearing debris shall include trees, stumps, rocks, and vegetation. Excavated soil, fill material and land-clearing debris shall be managed in accordance with Section 406.1.

**Reason:** Materials used to frame a building constitute over 20% of construction waste for non-residential and average over 42% for residential buildings, according to data compiled in a study by Franklin Associates for the U.S.

Environmental Protection Agency<sup>1</sup>. This is a significant amount of material that goes into landfills. By recognizing framing materials that are manufactured to eliminate waste onsite and during manufacturing, the IgCC will facilitate reduction of waste ending up in landfills.

Manufacturing framing products to specified size reduces the amount of waste that is generated from the start. Five to 15% of framing materials is waste $^{2,3}$ . This proposal encourages more-efficient framing methods by crediting the waste that is prevented as being effectively diverted from a landfill.

#### **BIBLIOGRAPHY:**

- CHARACTERIZATION OF BUILDING-RELATED CONSTRUCTION AND DEMOLITION DEBRIS IN THE UNITED STATES, Prepared for The U.S. Environmental Protection Agency, Office of Solid Waste, Report No. EPA530-R-98-010, by Franklin Associates, Prairie Village, KS.
- "How to estimate the cost of load-bearing wood framed walls," Shane Nocus, in <u>Estimating Today</u>, April 2009, American Society of Professional Estimators, Nashville, TN

3. "Whittling down wood waste," Peter Yost, et. al., in May-June 2006 Home Energy magazine, Berkeley, CA.

Cost Impact: Will not increase the cost of construction.

GG184-14:503.1-NOWAK338

# GG185-14

503.1

**Proponent:** Kathleen Petrie, City of Seattle, Department of Planning and Development, representing Regional Code Collaboration (kathleen.petrie@seattle.gov)

#### Revise as follows:

**503.1 Construction material and waste management plan.** Not less than 50 percent of nonhazardous construction waste shall be diverted from disposal, except where other percentages are indicated in Table 302.1. A Construction Material and Waste Management Plan shall be <u>submitted with the construction documents developed</u> and implemented to recycle or salvage construction materials and waste. The Construction Material and Waste Management Plan shall comply with all of the following:

- 1. The location for collection, separation and storage of <u>salvageable and</u> recyclable construction waste shall be indicated.
- Materials to be diverted from disposal by efficient usage, recycling, reuse, manufacturer's reclamation, or salvage for future use, donation or sale shall be specified.
- 3. The percentage of materials to be diverted shall be specified and shall be calculated by weight or volume, but not both one of the following methods:
  - 3.1. Weight
  - 3.2. Volume
  - 3.3. Unit
- 4. Receipts or other documentation related to <u>diversion the reuse</u>, <u>recycling and disposal of material</u> shall be maintained through the course of construction. Where requested by the code official, evidence of <u>diversion shall</u> be provided.

For the purposes of this section, construction materials and waste shall include all materials delivered to the site and intended for installation prior to the issuance of the certificate of occupancy, including related packaging. Construction and waste materials shall not include land-clearing debris, excavated soils and fill and base materials such as, but not limited to, topsoil, sand and gravel. Land-clearing debris shall include trees, stumps, rocks, and vegetation. Excavated soil, fill material and land-clearing debris shall be managed in accordance with Section 406.1.

Reason: This proposal provides clarification related to the waste diversion plan and continues to reinforce the concept of salvage when diverting materials from the landfill. As currently written, the waste diversion plan shall be developed and implemented, but without submitting the document, there is no way for the jurisdiction to know if required diversion targets have been met. The waste diversion plan is a powerful tool that helps the owner to think ahead of where materials leaving the site might end up; therefore this proposal identifies that it is appropriate to have the plan submitted prior to beginning construction. Salvage is more sustainable than recycling so this proposal continues to reinforce that. "Unit" is another metric of measurement when materials transfer owners, so it has been added to the list with weight and volume.

**Cost Impact:** Will not increase the cost of construction.

GG185-14:503.1-PETRIE1192

### GG186-14

406.1, 406.2, 503.1

**Proponent:** Brenda Thompson, Clark County Development Services, Las Vegas, NV, representing Sustainability, Energy & High Performance Building Code Action Committee

### Revise as follows:

**406.1 Building site waste management plan.** A building site waste management plan shall be developed and implemented to divert not less than 75 percent of the land-clearing debris and excavated soils <u>from disposal</u>. Land-clearing debris includes rock, trees, stumps and associated vegetation. The plan shall include provisions that address all of the following:

- 1. Materials to be diverted from disposal by efficient usage, recycling or reuse on the building site shall be specified.
- 2. Diverted materials shall not be sent to sites that are agricultural land, *flood hazard areas* or *greenfield* sites where development is prohibited by Section 402.1 except where *approved* by the *code official*.
- 3. The effective destruction and disposal of invasive plant species.
- 4. Where contaminated soils are removed, the methods of removal and location where the soils are to be treated and disposed.
- 5. The amount of materials to be diverted shall be specified and shall be calculated by weight or volume, but not both.
- 6. Where the site is located in a federal or state designated quarantine zone for invasive insect species, building site vegetation management shall comply with the quarantine rules.
- 7. Receipts or other documentation related to diversion shall be maintained through the course of construction. When requested by the *code official*, evidence of diversion shall be provided.

**406.2 Construction waste.** Construction materials and waste and hardscape materials removed during site preparation shall be managed in accordance with Section 503.

### Revise as follows:

**503.1 Construction material and waste management plan.** Not less than 50 percent of nonhazardous construction waste shall be diverted from disposal, except where other percentages are indicated in Table 302.1. A Construction Material and Waste management Plan shall be developed and implemented to recycle or salvage construction materials and waste. The Construction Material and Waste Management Plan shall comply with all of the following:

- 1. The location for collection, separation and storage of recyclable construction waste shall be indicated.
- 2. Materials to be diverted from disposal by efficient usage, recycling, reuse, manufacturer's reclamation, or salvage for future use, donation or sale shall be specified.
- 3. The percentage of materials to be diverted shall be specified and shall be calculated by weight or volume, but not both.
- 4. Receipts or other documentation related to diversion shall be maintained through the course of construction. Where requested by the *code official*, evidence of diversion shall be provided.

For the purposes of this section, construction materials and waste shall include all materials delivered to the site and intended for installation prior to the issuance of the certificate of occupancy, including related packaging. For the purposes of this section, construction and waste materials shall not include land-clearing debris, excavated soils and fill and base materials such as, but not limited to, topsoil, sand and gravel. Land-clearing debris shall include trees, stumps, rocks, and vegetation. Excavated soil, fill material and land-clearing debris shall be managed in accordance with Section 406.1.

### Reason: This proposal clarifies:

- Exactly where the land-clearing debris and excavated soils referenced in Section 406.1 are to be diverted from, which is from disposal, and
- b) That where Section 503.1 indicates "construction and waste materials shall not include land-clearing debris, excavated soils and fill and base materials such as, but not limited to, topsoil, sand and gravel," that language is intended to apply to Section 504.1 and is not intended to imply that those materials should not be regulated under Section 406.1.

This proposal was submitted by the ICC Sustainability Energy and High Performance Code Action Committee (SEHPCAC). The SEHPCAC was established by the ICC Board of Directors to pursue opportunities to improve and enhance International Codes with regard to sustainability, energy and high performance as it relates to the built environment included, but not limited to, how these criteria relate to the International Green Construction Code (IgCC) and the International Energy Conservation Code (IECC). This includes both the technical aspects of the codes as well as the code content in terms of scope and application of referenced standards. In 2012 and 2013, the SEHPCAC has held six two-day open meetings and 50 workgroup calls, which included members of the SEHPCAC as well as any interested parties, to discuss and debate proposed changes and public comments. Related documentation and reports are posted on the SEHPCAC website at: <a href="http://www.iccsafe.org/cs/SEHPCAC/Pages/default.aspx">http://www.iccsafe.org/cs/SEHPCAC/Pages/default.aspx</a>.

Cost Impact: Will not increase the cost of construction.

GG186-14:503.1 #1-THOMPSON351

### GG187-14 503.1

**Proponent:** Brenda Thompson, representing Sustainability, Energy & High Performance Building Code Action Committee (SEHPCAC@iccsafe.org)

#### Revise as follows:

**503.1 Construction material and waste management plan.** Not less than 50 percent of nonhazardous construction waste shall be diverted from disposal, except where other percentages are indicated in Table 302.1. A Construction Material and Waste Management Plan shall be developed and implemented to recycle or salvage construction materials and waste <a href="https://www.where.gov/wher

- The location for collection, separation and storage of recyclable construction waste shall be indicated.
- 2. Materials to be diverted from disposal by efficient usage, recycling, reuse, manufacturer's reclamation, or salvage for future use, donation or sale shall be specified.
- 3. The percentage of materials to be diverted shall be specified and shall be calculated by weight or volume, but not both.
- 4. Receipts or other documentation related to diversion shall be maintained through the course of construction. Where requested by the *code official*, evidence of diversion shall be provided.

For the purposes of this section, construction materials and waste shall include all materials delivered to the site and intended for installation prior to the issuance of the certificate of occupancy, including related packaging. Construction and waste materials shall not include land-clearing debris, excavated soils and fill and base materials such as, but not limited to, topsoil, sand and gravel. Land-clearing debris shall include trees, stumps, rocks, and vegetation. Excavated soil, fill material and land-clearing debris shall be managed in accordance with Section 406.1.

Reason: This proposal was submitted by the ICC Sustainability Energy and High Performance Code Action Committee (SEHPCAC). The SEHPCAC was established by the ICC Board of Directors to pursue opportunities to improve and enhance International Codes with regard to sustainability, energy and high performance as it relates to the built environment included, but not limited to, how these criteria relate to the International Green Construction Code (IgCC) and the International Energy Conservation Code (IECC). This includes both the technical aspects of the codes as well as the code content in terms of scope and application of referenced standards. In 2012 and 2013, the SEHPCAC has held six two-day open meetings and 50 workgroup calls, which included members of the SEHPCAC as well as any interested parties, to discuss and debate proposed changes and public comments. Related documentation and reports are posted on the SEHPCAC website at: <a href="http://www.iccsafe.org/cs/SEHPCAC/Pages/default.aspx">http://www.iccsafe.org/cs/SEHPCAC/Pages/default.aspx</a>.

There are rural or remote locations where the cost or impact to the environment for transporting is greater than the benefit. That should not be a barrier to creating a green facility.

Diesel exhaust is a well-known human carcinogen estimated to be responsible for 70 percent of the total cancer risk from air pollution. Notably, the occupational exposure of truck drivers, railroad workers, heavy-equipment operators, and other workers is associated with lung cancer risks 40 percent higher, on average, than in the population at large. In fact, a recent study of the U.S. trucking industry found an excess risk of death due to lung cancer and ischemic heart disease particularly among drivers. Numerous studies have documented a wide range of other adverse health impacts from long-term exposure to fine particulate matter, a major component of diesel exhaust. These include increased risk for cardiovascular disease such as atherosclerosis, increased heart attacks, increased emergency room visits for acute health events, birth defects, low birth weights, premature births, and increased rates of death.1 A recent California Air Resources Board (CARB) report quantified some of the health impacts caused by diesel exhaust from freight transport in California; it found 2,400 premature deaths, 2,830 hospital admissions, 360,000 missed workdays, and 1,100,000 missed days of school in 2005.2

Burning a gallon of diesel fuel produces 22.38 pounds of CO2.3 On average Semi-trucks get 6.5 miles per gallon.4 A 50 mile trip would require approximately 65 gallons to complete each trip thus producing approximately 1,455 pounds of CO2. On a new elementary school construction project a total of 115 hauls were required to dispose/divert approximately 450 tons of debris. Having to transport this construction waste to a recycling center over 50 miles from the site would have produced approximately 167,000 pounds of CO2. Requiring extended distances to recycle construction debris will inversely impact the environment.

#### Bibliography:

1. Driving on Fumes, Truck Drivers Face Elevated Health Risks from Diesel Pollution, Diane Bailey, and Natural Resources

- Defense Council, Zach Goldman, Coalition for Clean and Safe Ports, Maria Minjares, Natural Resources Defense Council; NRDC Issue Paper, December 2007; accessed 21 November 2013 at: <a href="http://www.nrdc.org/health/effects/driving/driving.pdf">http://www.nrdc.org/health/effects/driving/driving.pdf</a>
- 2. California Air Resources Board. "Quantification of the Health Impacts and Economic Valuation of Air Pollution From Ports and Goods Movement in California." Appendix A in Emission Reduction Plan for Ports and Goods Movement (GMERP), March 22, 2006 accessed at: <a href="https://www.arb.ca.gov/planning/gmerp/march21plan/appendix\_a.pdf">www.arb.ca.gov/planning/gmerp/march21plan/appendix\_a.pdf</a>
- 3. US Department of Energy, The U.S. Energy Information Administration (EIA), Frequently Asked Questions, accessed 22 November 2013 at: http://www.eia.gov/tools/faqs/faq.cfm?id=307&t=11
- The National Academies, Technologies and Approaches to Reducing the Fuel Consumption of Medium and Heavy-Duty Vehicles, 2010 accessed 22 November 2013 at: <a href="http://cta.ornl.gov/vtmarketreport/pdf/chapter3">http://cta.ornl.gov/vtmarketreport/pdf/chapter3</a> heavy trucks.pdf

Cost Impact: Will not increase the cost of construction. The change should decrease the cost of construction depending on the location.

GG187-14:503.1 #2-THOMPSON1040

### GG188-14 503.1

Proponent: Martha VanGeem, representing self (martha.vangeem@gmail.com)

### Revise as follows:

**503.1 Construction material and waste management plan.** Not less than 50 percent of nonhazardous construction waste shall be diverted from disposal, except where other percentages are indicated in Table 302.1. The total amount of construction waste generated shall not exceed 2.5 lbs per ft<sup>2</sup> for new building projects on sites with less than 5 percent existing buildings, structures, or landscape, A Construction Material and Waste Management Plan shall be developed and implemented to recycle or salvage construction materials and waste. The Construction Material and Waste Management Plan shall comply with all of the following:

- 1. The location for collection, separation and storage of recyclable construction waste shall be indicated.
- 2. Materials to be diverted from disposal by efficient usage, recycling, reuse, manufacturer's reclamation, or salvage for future use, donation or sale shall be specified.
- 3. The percentage of materials to be diverted shall be specified and shall be calculated by weight or volume, but not both.
- 4. The total weight of construction waste generated shall be calculated per square foot of new building projects on sites with less than 5 percent existing buildings, structures, or landscape.
- 5. Receipts or other documentation related to diversion shall be maintained through the course of construction. Where requested by the *code official*, evidence of diversion shall be provided.

For the purposes of this section, construction materials and waste shall include all materials delivered to the site and intended for installation prior to the issuance of the certificate of occupancy, including related packaging. Construction and waste materials shall not include land-clearing debris, excavated soils and fill and base materials such as, but not limited to, topsoil, sand and gravel. Land-clearing debris shall include trees, stumps, rocks, and vegetation. Excavated soil, fill material and land-clearing debris shall be managed in accordance with Section 406.1.

**Reason:** While it is admirable to divert waste from a landfill, it is better to not generate waste on the construction site. This language is similar to that in LEED v4. It allows for twice as much waste generated as allowed in ASHRAE/USGBC/IES Standard 189.1 on High Performance Green Buildings.

The amount of waste allowed is based on the average amount of waste generated at a new construction site. This will require more planning prior to construction but could result in cost savings due to more efficient design, fabrication and construction.

Cost Impact: Will increase the cost of construction.

GG188-14:503.1-VANGEEM1013

### GG189-14

Table 302.1, 503.2 (New)

**Proponent:** Tien Peng, National Ready Mixed Concrete Association, representing National Ready Mixed Concrete Association (tpeng@nrmca.org); Martha VanGeem, Consulting Engineer, representing self; Jason Krohn, Precast/Prestressed Concrete Institute, representing Precast/Prestressed Concrete Institute (jkrohn@pci.org); Stephen Szoke, Portland Cement Association, representing Portland Cement Association (sszoke@cement.org)

#### Revise as follows:

**302.1 Requirements determined by the jurisdiction.** The jurisdiction shall indicate the following information in Table 302.1 for inclusion in its code adopting ordinance:

- 1. The jurisdiction shall indicate whether requirements for residential buildings, as indicated in Exception 1 to Section 101.3, are applicable by selecting "Yes" or "No" in Table 302.1. Where "Yes" is selected, the provisions of ICC 700 shall apply and the remainder of this code shall not apply.
- 2. Where the jurisdiction requires enhanced energy performance for buildings designed on a performance basis, the jurisdiction shall indicate a zEPI of 46 or less in Table 302.1 for each occupancy required to have enhanced energy performance.
- 3. Where "Yes" or "No" boxes are provided, the jurisdiction shall check the box to indicate "Yes" where that section is to be enforced as a mandatory requirement in the jurisdiction, or "No" where that section is not to be enforced as a mandatory requirement in the jurisdiction.

## TABLE 302.1 REQUIREMENTS DETERMINED BY THE JURISDICTION

Section	Section Title or Description and Directives	Jurisdictional Re	quirements	
CHAPTER 5. MATERIAL RESOURCE CONSERVATION AND EFFICIENCY				
		□5	0%	
503.1	Minimum percentage of waste material diverted from landfills	□60% □75%		
503.2	Resilient design and construction	□ Yes	□ <u>No</u>	

(Portions of table not shown remain unchanged.)

#### Add new text as follows:

503.2 Resilient Design and Construction. Where this section is indicated to be applicable in Table 302.1, the project building shall be designed to resist hazards above the minimum requirements in the International Building Code including fire, snow, wind, floods, earthquake, hail and other natural or man-made hazards to reduce the environmental impacts associated with extracting, processing, transporting and installing materials for repairing, replacing or retrofitting a building after a disaster. The requirements of this section shall be performed in accordance with the following:

1. Reduced environmental impacts from disaster resilient design for natural and manmade hazards shall be demonstrated through whole-building life cycle assessment of the project building. To meet this requirement, two buildings shall be designed; a reference building and project building, and life cycle assessment shall be performed on each building. The reference building shall be designed to the minimum requirements of this code and the minimum loads and hazards of the International Building Code and the project building shall be designed to a higher level of loads and hazards. Taking into account the probability of the buildings being subjected to project building loads and hazards over a 75-year life of the buildings, damage to the buildings and the

- environmental impact of repairing, replacing and retrofitting the buildings shall be estimated and these impacts shall be included in the life cycle assessment.
- 2. The life cycle assessment shall conform to the requirements of ISO 14044.
- 3. The life cycle assessment shall demonstrate that the building project achieves not less than a 5-percent improvement in environmental performance for global warming potential and at least 4 of the following impact measures, as compared to a reference design of similar usable floor area, function, materials and configuration that meets the minimum requirements of this code and the requirements of the International Building Code.
  - 3.1. Acidification potential.
  - 3.2. Eutrophication potential.
  - 3.3. Ozone depletion potential.
  - 3.4. Smog potential.
  - 3.5. Depletion of non-renewable energy resources.
  - 3.6. Depletion of non-renewable material resources.
  - 3.7. Use of renewable material resource.
  - 3.8. Use of renewable primary energy.
  - 3.9. Consumption of freshwater.
  - 3.10 Hazardous waste.
  - 3.11. Non-hazardous waste.
  - 3.12. Impact(s) and potential impact(s) on biodiversity.
  - 3.13. Toxicity related to human health, the environment or both.
- 4. The reference and project buildings shall utilize the same life cycle assessment tool.
- 5. The life cycle assessment tool shall be approved by the code official.
- 6. Building operational energy shall be included.
- 7. Building process loads shall be permitted to be included.
- 8. Maintenance and replacement schedules and actions for components shall be included in the assessment.
- 9. The full life cycle, from resource extraction to demolition and disposal, including but not limited to, onsite construction, maintenance and replacement, relocation and reconfiguration, and material and product embodied acquisition, process and transportation energy, shall be assessed.
- 10. The complete building envelope, structural elements, inclusive of footings and foundations, and interior walls, floors and ceilings, including interior and exterior finishes, shall be assessed to the extent that data are available for the materials being analyzed in the selected life cycle assessment tool.

Reason: The consequences of natural disasters have become increasingly real, personal and devastating. In 2012, there were 11 natural disasters costing \$1 billion or more in damage, making 2012 the second highest year with billion-dollar disasters [i]. Now, with the world's attention on the Philippines after Typhoon Haiyan, communities must rethink the way we build to meet the challenge of natural or man-made disasters. Globally, insurers lost at least \$108 billion on disasters in 2011 and \$77 billion in 2012 [ii]. Reinsurer Swiss Re Ltd. said that 2011 was the second-worst year in the insurance industry's history. Only 2005, with Hurricane Katrina and other major storms, were more costly [iii]. However, most of the increased disaster losses cannot be attributed to an increased occurrence of hazards. Frequency of major US hurricane landfalls has remained constant in the last 60 years [iv], and the trend of strong to violent tornadoes (F3+) has, in fact, decreased since 1954 [v].

Buildings, when designed to minimum code requirements, are intended to experience controlled damage and provide minimum life safety. Therefore even if the building must be demolished or significantly repaired after a major earthquake, hurricane, tornado, fire or flood, it has met the intent of the code. For projects in high-risk areas, this minimal level of performance results in significant additional material impacts following a major natural or man-made event.

As a society, we have placed a great deal of emphasis on recycling rates and carbon footprints. It is ironic that we are surprisingly willing to invest considerable amounts of upfront capital for a building that achieves a modest savings in energy efficiency, yet be we are completely satisfied if the structure meets only the code minimum requirements for seismic or wind load and is significantly damaged during these events.

A sustainable building should be designed to sustain minimal damage due to natural disasters such as hurricanes, tornadoes, earthquakes, flooding and fire. Otherwise, the environmental, economic and societal burden of our built environment could be overwhelming. A building that requires frequent repair and maintenance or complete replacement after disasters would result in unnecessary cost, from both private and public sources, and environmental burdens including the energy, waste and emissions due to disposal, repair and replacement.

It doesn't make sense to design a modern building, commercial or residential, to meet the green code requirements that could be easily destroyed as a result of a hurricane, earthquake or other force of nature. That would mean that all of the green technology and strategies used in the building would go to the landfill. What is the point of installing low flush toilets in a home to conserve water if it ends up in a landfill after a tornado blows through?

Therefore, this proposal provides a performance pathway to demonstrate the environmental impact reduction through resilient design and construction. To meet the requirements of this section, the two designs shall be documented in separate life cycle assessment models, and the material quantities of the structural and non-structural materials over the 75-year building life shall be compared. The assessment shall demonstrate a reduction in life cycle impacts over the buildings lifetime including the impacts of repair and replacement.

This section is similar to section 303.1 of this code on Whole Building Life Cycle Assessment except in this case the design is increased over and above the minimum requirements of the IgCC and the IBC such that the project building will resist minimum design loads and other requirements with lower damage than it would otherwise experience during a natural or man-made event.

It is apparent that there needs to be significant shift in how we address natural disasters, moving away from the traditional focus on response and recovery toward emphasis on resiliency, that is, preventive actions to reduce the effects of a natural hazard. The goal of this requirement is to protect the building and its contents in addition to protecting the occupants, resulting in improved performance over the building life reducing environmental, societal and economic burdens of the building.

#### Bibliography:

[i] National Oceanic and Atmospheric Administration (NOAA) National Climate Data Center. 2011. http://www.ncdc.noaa.gov/billions. Accessed October 2013

[iii] Masters, J. 2011. "2011's Billion-Dollar Disasters: Is climate Change to Blame?" Weatherwise, March-April 2012, http://www.weatherwise.org/Archives/Back%20Issues/2012/MarchApril%202012/dollar-disaster s-full.html.

[iii] Swiss Re website. News Release, 27 March 2013, Zurich. http://www.swissre.com/media/news\_releases/nr\_20130327\_sigma\_natcat\_2012.html. Accessed October 2013

[iv] Weinkle, J., et. al. July 2012. "Historical Global Tropical Cyclone Landfalls" http://sciencepolicy.colorado.edu/admin/publication\_files/2012.04.pdf

[v] National Oceanic and Atmospheric Administration (NOAA) National Climate Data Center. 2013. "U.S. Tornado Climatology", http://www.ncdc.noaa.gov/oa/climate/severeweather/tornadoes.html. Updated May 17, 2013

Cost Impact: Will increase the cost of construction

Will have an impact on initial cost in material selection and design. However, will have a positive cost impact resulting from improved performance over the building life.

GG189-14:503.2 (NEW)-PENG790

### GG190-14 504.2

**Proponent:** Kathleen Petrie, City of Seattle, Department of Planning and Development, representing City of Seattle, Department of Planning and Development (kathleen.petrie@seattle.gov)

### Delete without substitution:

**504.2 Storage of lamps, batteries and electronics.** Storage space shall be provided for fluorescent lamps, high-intensity discharge (HID) lamps, batteries, electronics, and other discarded items requiring special disposal by the jurisdiction.

**Reason:** As written, Section 504.1 would require infrastructure for pick-up and/or disposal by the jurisdiction which few may have. The charging language of 504.1 does not specify which materials the waste recycling area is designed for, so it could be inclusive of lamps, batteries and electronics. The deletion of 504.2 does not reduce the intent of this section but it does increase flexibility of the IgCC.

Cost Impact: Will not increase the cost of construction.

GG190-14:504.2-PETRIE974

### GG191-14

505.1 (New), 505.2 (New), 505.2.1 (New), 505.3 (New), 505 (New)

Proponent: Julius Ballanco, JB Engineering, representing Self (JBENGINEER@aol.com)

Add new text as follows:

## SECTION 505 COMMERCIAL WASTE MANAGEMENT

<u>505.1 Food handling establishments.</u> Commercial food handling establishments shall manage food waste in accordance with Sections 505.2 through 505.3

<u>505.2 Collection</u>. Food waste shall be separated and collected for beneficial reuse. Pulpers shall not be prohibited for collection of food waste.

<u>505.2.1 Beneficial reuse.</u> The beneficial reuse of food waste shall be through composting or vermiculture, discharge to an anaerobic digester, or fed to livestock.

<u>505.3 Discharge to drainage.</u> Food waste shall be discharged to the sanitary drainage system through a food waste disposer.

**Reason:** The rate of food waste in the United States is one half pound per person per day. That equates to more than 150,000,000 pounds or 75,000 tons per day of food waste. The vast majority of food waste is currently landfilled, the least preferred method of management according to the US EPA. (<a href="http://www.epa.gov/smm/foodrecovery/">http://www.epa.gov/smm/foodrecovery/</a>)

The heirarchy of responsible management of food waste begins with reduction, and follows with beneficial reuse, then industrial uses such as anaerobic digestion with energy generation, and then composting. Landfilling and incineration are considered the least favorable options. The most commonly understood beneficial reuse is composting. However, there are other means equal to or better than composting. One such means is the feeding of food waste to livestock. This is done in many locations throughout the United States. Another method is sending the food waste to an anaerobic digester which can generate a substantial amount of energy, as well as beneficially reusable byproducts used for fertilizer.

Food waste disposers can also potentially convert wastes into resources. The food waste can be turned into energy at the waste water treatment plant in an anaerobic digester. The wastewater treatment facility then generates fertilizer as the final byproduct of the process.

All of these methods of treating food waste are more responsible than adding food waste to a landfill. The diversion of food waste from a landfill is very important with the added restriction on landfills. Furthermore, food waste can be used to generate energy.

Cost Impact: Will increase the cost of construction.

GG191-14 : 505 (NEW)-BALLANCO152

### GG 192-14

202 (New), 505, 505.1, 505.2

**Proponent:** Craig Conner, Self, representing self (craig.conner@mac.com); Gary Klein, Affiliated International Management, LLC, representing self (gary@aim4sustainability.com)

### Revise as follows:

505.1 Material Building selection material and properties-product environmental declaration. Where buildings have an area that exceeds 10,000 square feet, a minimum of 10 different permanently installed materials or products shall include an environmental product declaration. The environmental product declaration shall be based on externally verified data. The environmental product declaration shall be certified by an approved agency or third party in accordance with CAN/CSA-ISO 14025 and ISO 21930.

Building materials shall conform to Section 505.2.

### **Exceptions:**

- 1. Electrical, mechanical, plumbing, security and fire detection, and alarm equipment and controls, automatic fire sprinkler systems, elevators and conveying systems shall not be required to comply with Section 505.2.
- 2. Where a whole building life cycle assessment is performed in accordance with Section 303.1, compliance with Section 505.2 shall not be required.

#### Delete without substitution:

**505.2 Material selection.** Not less than 55 percent of the total building materials used in the project, based on mass, volume or cost, shall comply with Section 505.2.1, 505.2.2, 505.2.3, 505.2.4 or 505.2.5. Where a material complies with more than one section, the material value shall be multiplied by the number of sections that it complies with. The value of total building material mass, volume or cost shall remain constant regardless of whether materials are tabulated in more than one section.

**505.2.1 Used materials and components.** Used materials and components shall comply with the provisions for such materials in accordance with the applicable code referenced in Section 102.4 and the applicable requirements of this code.

**505.2.2 Recycled content building materials.** Recycled content building materials shall comply with one of the following:

- 1. Contain not less than 25 percent combined post-consumer and preconsumer recovered material, and shall comply with Section 505.2.3.
- Contain not less than 50 percent combined post-consumer and preconsumer recovered material.

**505.2.3** Recyclable building materials and building components. Building materials and building components that can be recycled into the same material or another material with a minimum recovery rate of not less than 30 percent through recycling and reprocessing or reuse, or building materials shall be recyclable through an established, nationally available closed loop manufacturer's take-back program.

**505.2.4** Bio-based materials. Bio-based materials shall be those materials that comply with one or more of the following:

- 1. The bio based content is not less than 75 percent as determined by testing in accordance with ASTM D 6866.
- 2. Wood and wood products used to comply with this section, other than salvaged or reused wood products, shall be labeled in accordance with the SFI Standard, FSC STD-40-004

V2-1 EN, PEFC Council Technical Document or equivalent fiber procurement system. As an alternative to an on-product label, a Certificate of Compliance indicating compliance with the fiber procurement system shall be permitted. Manufacturer's fiber procurement systems shall be audited by an accredited third-party.

3. The requirements of USDA 7CFR Part 2902.

**505.2.5** Indigenous materials. Indigenous materials or components shall be composed of resources that are recovered, harvested, extracted and manufactured within a 500 mile (800 km) radius of the building site. Where only a portion of a material or product is recovered, harvested, extracted and manufactured within 500 miles (800 km), only that portion shall be included. Where resources are transported by water or rail, the distance to the building site shall be determined by multiplying the distance that the resources are transported by water or rail by 0.25, and adding that number to the distance transported by means other than water or rail.

Add new definition as follows:

### SECTION 202 DEFINITIONS

**ENVIRONMENTAL PRODUCT DECLARATION.** A report for a product or material based on a product's life cycle and other relevant information relevant to its environmental impact.

### Add new standard(s) as follows:

#### CSA

CAN/CSA-ISO 14025-07(R2012) Environmental labels and declarations – Type III environmental declarations – Principles and procedures (Adopted ISO 14025:2006, first edition, 2006-07-01)

### ISO

<u>21930-2007</u> Sustainability in building construction – Environmental declaration of building products

**Reason:** Section 505 is hard to fail. The section currently recognizes individual product attributes for used, recycled, recyclable, bio-based and indigenous categories. However, these individual product attributes are in aggregate so common as to make it difficult to build without complying with the section. For example, consider concrete and steel, two common heavy materials. Steel averaged 88% recycled content in 2012 (http://www.recycle-steel.org/Recycling%20Resources/~/media/Files/SRI/Releases/003%20Steel%20Recycling%20Rates%20Graphs.pdf).

Steel.org/Recycling%20Resources/~/media/Files/SR/Releases/003%20Steel%20Recycling%20Rates%20Graphs.pdf). Common steel products, such as rebar, include more than 95% recycled content. Concrete is typically 60% to 75% aggregate. (http://www.cement.org/cement-concrete-basics/how-concrete-is-made) The concrete aggregate, stone and sand, will always be local, certainly well within the 500 mile radius allowed for "indigenous" materials. Many buildings would get to 55% by weight based on the use of steel and concrete alone. The existing Section 505 becomes "busy work" that bulks up the IgCC with unneeded calculation and record keeping. This proposal deletes the existing Section 505.

This code change proposal substitutes Environmental Product Declarations (EPDs). EPDs are emerging as one way to compare the environmental performance of competing products, including impacts from manufacturing and ultimately disposal. EPDs would include all the product attributes in the existing section. The new section would also encourage manufacturers to reduce their environmental impacts by making it more likely that product buyers will compare competing products based on a broad set of environmental attributes.

Enforcing the new section is simple for the building official. No new building level calculations are required by the new section. If there are 10 EPDs for products in the building, the criteria would be met. ANSI has begun an accreditation program for organizations that certify EPDs.

Cost Impact: Will increase the cost of construction. This code change proposal would increase costs to the manufacturer who chooses to obtain an EPD for their building product.

GG 192-14: 505 (NEW)-CONNER1215

### GG193-14 505.1

**Proponent:** Tim Earl, representing North American Flame Retardants Alliance (tearl@gbhinternational.com)

### Revise text as follows:

**505.1 Material selection and properties.** Building materials shall conform to Section 505.2. Combustible building materials in Type | and Type | Construction shall conform to Section 603 of the International Building Code®.

### **Exceptions:**

- 1. Electrical, mechanical, plumbing, security and fire detection, and alarm equipment and controls, automatic fire sprinkler systems, elevators and conveying systems shall not be required to comply with Section 505.2.
- 2. Where a whole building life cycle assessment is performed in accordance with Section 303.1, compliance with Section 505.2 shall not be required.

**Reason:** It is essential to ensure that the combustible building materials that are permitted to be used in IgCC buildings do not conflict with the essential fire safety requirements for combustible materials that are built into the structure of the IBC, as shown in section 603 of the IBC.

Section 603 of the IBC (Combustible Materials in Type I and II Construction) contains details of the allowable materials permitted in those applications. These allowable combustible materials are fire-retardant-treated wood, thermal and acoustical insulation, foam plastics, roof coverings with an A, B or C classification, interior floor finish and floor covering materials, millwork such as doors, door frames, window sashes and frames, interior wall and ceiling finishes, interior trim, show windows, nailing or furring strips and wooden bulkheads below show windows, finish flooring, partitions dividing portions of stores, offices or similar places, stages and platforms, combustible exterior wall coverings, balconies and similar projections, blocking such as for handrails, millwork, cabinets and window and door frames, light-transmitting plastics, mastics and caulking materials applied to provide flexible seals, exterior plastic veneer, nailing or furring strips, heavy timber, aggregates, component materials and admixtures, sprayed fire-resistant materials and intumescent and mastic fire-resistant coatings, materials used to protect penetrations in fire resistance-rated assemblies, materials used to protect joints in fire-resistance-rated assemblies, materials exposed within plenums complying with Section 602 of the International Mechanical Code.

Cost Impact: Will not increase the cost of construction.

GG193-14:505.1-EARL982

### GG194-14

202 (New), 505.2, 505.2.6 (New), 505.2.6.1 (New)

**Proponent:** Paul Coats, American Wood Council, representing American Wood Council (pcoats@awc.org)

Add new definitions follows:

### SECTION 202 DEFINITIONS

<u>Environmental Product Declaration.</u> A document that shows a product's potential environmental impact by providing quantified data.

### Revise as follows:

**505.2 Material selection.** Not less than <u>5575</u> percent of the total building materials used in the project, based on mass, volume or cost, shall comply with Section 505.2.1, 505.2.2, 505.2.3, 505.2.4 or 505.2.5. Where a material complies with more than one section, the material value shall be multiplied by the number of sections that it complies with. <u>The percentage shall be further adjusted in accordance with Section 505.2.6.</u> The value of total building material mass, volume or cost shall remain constant regardless of whether materials are tabulated in more than one section.

<u>505.2.6</u> Environmental Product <u>Declarations.</u> For the purposes of Section 505.2, the <u>percentages of building materials with environmental product declarations in accordance with Section 505.2.6.1 shall be multiplied by 1.5.</u>

505.2.6.1 Environmental Product Declarations Compliance. Environmental product declarations shall comply with ISO 21930 and ISO 14025, and shall include at least the production stage of the life cycle for the building products or cradle-to-gate. Life cycle assessment data used for environmental product declarations shall be in accordance with the principles of ISO 14040 and ISO 14044.

### Add new standard(s) as follows:

ISO 14025-2006	Environmental labels and declarations—Type III environmental declarations—
	Principles and procedures
ISO 14040-2006	Environmental management-Life cycle assessment—Principles and
	<u>framework</u>
ISO 21930-2007	Sustainability in building construction—Environmental declaration of building
	products

**Reason:** Environmental Product Declarations are an internationally recognized tool for disclosing the potential environmental impacts of products. When properly implemented they become essential to the true effectiveness of many provisions in the IgCC. The goal of this proposed change is to encourage the use of EPDs.

This makes no change to the application of Section 505.2 except to take the percentages of materials complying with any particular subsection at a value of 1.5 times the actual percentage. For instance, if 50% of materials are recycled in accordance with 505.2.2, they are taken at 75% (50% x 1.5) if the recycled materials have EPDs in accordance with the listed standards. By structuring the extra credit in this way, materials with EPDs must still qualify under the current code sections (for used, recycled, recyclable, bio-based, or indigenous materials) to be considered.

Because of the increased credit given, it seems appropriate to increase the required percentage of complying materials from 55% to 75%.

Cost Impact: Will not increase the cost of construction.

**Analysis:** A review of the standards proposed for inclusion in the code, ISO 14025:2006, 14040:2006 and 21930:2007 with regard to the ICC criteria for referenced standards (Section 3.6 of CP#28), will be posted on the ICC website on or before April 1, 2014.

### GG195-14

505.2, 505.2.1, 505.2.2, 505.2.3, 505.2.4, 505.2.5, 505.2.6 (New)

**Proponent:** Paul Coats, American Wood Council, representing American Wood Council (pcoats@awc.org)

#### Revise as follows:

**505.2 Material selection.** Not less than 55 percent of the total building materials used in the project, based on mass, volume or cost, shall comply with Section 505.2.1, 505.2.2, 505.2.3, 505.2.4, or 505.2.5, or 505.2.6. Where a material complies with more than one section, the material value shall be multiplied by the number of sections that it complies with. The value of total building material mass, volume or cost shall remain constant regardless of whether materials are tabulated in more than one section.

**505.2.1 Used materials and components.** Used materials and components shall comply with the provisions for such materials in accordance with the applicable code referenced in Section 102.4 and the applicable requirements of this code.

**505.2.2 Recycled content building materials.** Recycled content building materials shall comply with one of the following:

- 1. Contain not less than 25 percent combined post-consumer and preconsumer recovered material, and shall comply with Section 505.2.3.
- 2. Contain not less than 50 percent combined post-consumer and preconsumer recovered material.

**505.2.3 Recyclable building materials and building components.** Building materials and building components that can be recycled into the same material or another material with a minimum recovery rate of not less than 30 percent through recycling and reprocessing or reuse, or building materials shall be recyclable through an established, nationally available closed loop manufacturer's take-back program.

**505.2.4 Bio-based materials.** Bio-based materials shall be those materials that comply with one or more-both of the following:

- 1. The bio-based content is not less than 75 percent as determined by testing in accordance with ASTM D 6866.
- 2. Wood and wood products used to comply with this section, other than salvaged or reused wood products, shall be labeled in accordance with the SFI Standard, FSC STD-40-004 V2-1 EN, PEFC Council Technical Document or equivalent fiber procurement system. As an alternative to an on-product label, a Certificate of Compliance indicating compliance with the fiber procurement system shall be permitted. Manufacturer's fiber procurement systems shall be audited by an accredited third-party.
- 32. The requirements of USDA 7CFR Part 2902.

**505.2.5 Indigenous materials.** Indigenous materials or components shall be composed of resources that are recovered, harvested, extracted and manufactured within a 500 mile (800 km) radius of the building site. Where only a portion of a material or product is recovered, harvested, extracted and manufactured within 500 miles (800 km), only that portion shall be included. Where resources are transported by water or rail, the distance to the building site shall be determined by multiplying the distance that the resources are transported by water or rail by 0.25, and adding that number to the distance transported by means other than water or rail.

505.2.6 (New) Certified Wood Products. Wood products shall be labeled in accordance with the SFI Standard, FSC Indicators of Sustainable Forestry, PEFC Council Technical Document, or an equivalent fiber procurement system. As an alternative to an on-product label, a certificate of compliance indicating conformance with the fiber procurement system shall be required. Manufacturer's fiber procurement systems shall be audited by an accredited third-party.

**Reason:** Currently, by being a single item in subsection 505.2.4, wood products receive no additional credit for coming from sustainable forests. Sustainable forestry, verified by one of the referenced programs in 505.2.4, is a different concept from carbon sequestration. As currently structured, Section 505.2.4 Bio-based materials recognizes the positive environmental impact of the products that sequester carbon. This proposal separates the positive impacts of sustainability (through forest certification programs) from the positive impacts of carbon sequestration (biomass). This will also encourage the use of standardized fiber procurement systems for wood products.

This change makes no changes to the item wording, it simply moves it to its own subsection.

Cost Impact: Will not increase the cost of construction.

GG195-14:505.2 #2-COATS747

### GG196-14 505.2. 505.2.5

**Proponent:** David Collins, Preview Group, representing The American Institute of Architects (dcollins@preview-group.com)

#### Revise as follows:

**505.2 Material selection.** Not less than 55 percent of the total building materials used in the project, based on mass, volume or cost, shall comply with Section 505.2.1, 505.2.2, 505.2.3, 505.2.4 or 505.2.5. Where a material complies with more than one section, the material value shall be multiplied by the number of sections that it complies with. The value of total building material mass, volume or cost shall remain constant regardless of whether materials are tabulated in more than one section.

**505.2.5 Indigenous** Regional materials. Indigenous Regional materials or components shall be composed of resources that are recovered, harvested, extracted and manufactured within a 500 mile (800 km) radius of the building site. Where only a portion of a material or product is recovered, harvested, extracted and manufactured within 500 miles (800 km), only that portion shall be included. Where resources are transported by water or rail, the distance to the building site shall be determined by multiplying the distance that the resources are transported by water or rail by 0.25, and adding that number to the distance transported by means other than water or rail.

Reason: Section 505.2 was simplified by removing the mass and volume option and simplifying to only require cost of the material.

Section 505.2.5 was changed to use "regional" materials in lieu of indigenous because indigenous materials implies that the material is native to a specific region. This section was not written to exclude non-native materials. For example, bamboo flooring could be harvested and manufactured at a farm in Louisiana and installed in a home in Houston. Although bamboo is not a native species to the Gulf Coast, it is still a regional material.

Cost Impact: Will not increase the cost of construction.

GG196-14:505.2-COLLINS386

### GG197-14

505.2, 505.2.6 (New)

**Proponent:** Chad Diercks, representing James Hardie Building Products, Inc. (chad.diercks@jameshardie.com)

#### Revise as follows:

### 505.2 Material selection.

Not less than 55 percent of the total building materials used in the project, based on mass, volume or cost, shall comply with Section 505.2.1, 505.2.2, 505.2.3, 505.2.4, or 505.2.6. Where a material complies with more than one section, the material value shall be multiplied by the number of sections that it complies with. The value of total building material mass, volume or cost shall remain constant regardless of whether materials are tabulated in more than one section.

#### Add new text as follows:

<u>505.2.6 Prefinished materials.</u> For categories listed in items 1 through 6 below, prefinished materials shall be materials used for finishing applications that do not require site-applied finishing other than those associated with attachment.

- 1. Interior or exterior wall coverings
- 2. Interior or exterior trim
- 3. <u>Interior or exterior window assemblies</u>
- 4. Interior or exterior door assemblies
- 5. Skylight assemblies
- 6. Other manufactured systems or materials where justified by the manufacturer and approved by the code official.

**Reason:** This addition creates some consistency with ICC 700-2012 National Green Building Standard TM Section 601.7. It is a known fact that prefinished materials:

- 1. Reduce site liquid waste (waste is minimized and recycled in a factory setting),
- 2. Minimize potential exposure to VOCs on site during construction, and
- 3. Eliminate the need to store large amounts of paint on site.

Refinishing in a factory controlled climate controlled environment also provides the customer a finish that has been put through multiple factory quality control checkpoints minimizing the need for rework in field.

Cost Impact: Will not increase the cost of construction.

GG197-14:505.2-DIERCKS1167

### GG198-14

505.2, 505.2.6 (New)

**Proponent:** Matthew Dobson, Vinyl Siding Institute, representing Vinyl Siding Institute (mdobson@vinylsiding.org)

#### Revise as follows:

**505.2 Material selection.** Not less than 55 percent of the total building materials used in the project, based on mass, volume or cost, shall comply with Section 505.2.1, 505.2.2, 505.2.3, 505.2.4, er 505.2.5, or 505.2.6. Where a material complies with more than one section, the material value shall be multiplied by the number of sections that it complies with. The value of total building material mass, volume or cost shall remain constant regardless of whether materials are tabulated in more than one section.

#### Add new text as follows:

505.2.6 Environmental Product Declarations. Environmental product declarations shall be provided for materials based on product category rules in accordance with ISO 14025. Environmental product declarations shall be based on independently reviewed life cycle assessment in accordance with ISO 14044. The environmental product declaration and product category rules program shall be operated by an accredited third party.

### Add new standard(s) as follows:

### ISO

14025:2006 Environmental labels and declarations—Type III environmental declarations—Principles and procedures

Reason: This change offers a viable option for material selection based on transparency and accountability. By encouraging manufactures to publish EPDs based on established Product Category Rules it will provide specifiers with comprehensive and complete information. This well accepted practice will encourage a stronger understanding about how materials and manufacturing processes impact the environment. Additionally in the long run it will encourage more intelligent decisions by both specifiers and manufactures. This change will create a level playing field based on sound accepted Life Cycle Assessment science. It is a good option to add to the current list.

Cost Impact: Will increase the cost of construction. There is cost involved with the development of EPDs and PCRs but in general the cost to implement by manufactures is minimal.

**Analysis:** A review of the standard proposed for inclusion in the code, ISO 14025:2006 with regard to the ICC criteria for referenced standards (Section 3.6 of CP#28), will be posted on the ICC website on or before April 1, 2014.

GG198-14: 505.2-DOBSON893

### GG199-14 505.2, A105.3

**Proponent:** Jonathan Humble, AIA, NCARB, LEED AP-BD&C American Iron and Steel Institute, representing the American Iron and Steel Institute (jhumble@steel.org)

#### Revise as follows:

**A105.3 Material selection project electives.** Each of the following shall be considered a separate material selection project elective. The project electives are cumulative and compliance with each item shall be recognized individually.

- Compliance with this project elective shall require compliance with Section 505.2, except
  that buildings and structures shall contain used, recycled content, recyclable, bio-based and
  indigenous materials that comply with Sections 505.1 through 505.2.5 such that the aggregate
  total materials compliant with those sections constitute at least 70 percent of the total building
  products and materials used, based on mass, volume or cost, used singularly or in
  combination.
- 2. Compliance with Item 1 except that such materials shall be used for at least 85 percent of the total mass, <del>volume</del> or cost of materials in the project.

**505.2 Material selection.** Not less than 55 percent of the total building materials used in the project, based on mass, volume or cost, shall comply with Section 505.2.1, 505.2.2, 505.2.3, 505.2.4 or 505.2.5. Where a material complies with more than one section, the material value shall be multiplied by the number of sections that it complies with. The value of total building material mass, volume or cost shall remain constant regardless of whether materials are tabulated in more than one section.

**Reason:** We are proposing to delete the term "volume" from Section 505.2 and Section A105.3. The problem that arises is that the term as used in this context is not consistent in application with the terms "cost" or "mass". Further, unlike other provisions of the I-codes and the IgCC where the term volume is used, we would point out that it is used successfully as the term does have a qualifier for is measurement (e.g. Plumbing, site materials, construction waste, energy provisions and interior conditioned space, adhesive or sealants chemical makeup, etc.) and where the trade normally applying this term has experience with the term "volume".

Volume in this case can have a manifold of definitions since there is no qualifier for its application. Form a measurement perspective, one could apply the following measurement methodologies and be correct since there are no such benchmarks for a user to apply, as follows:

- · Measure the dimensional volume of each material.
- · Measure the volume of a space, which could include the air within.
- Measure scientifically based on water displacement.

But if an A/E firm uses the BIM (Building Information Modeling) process for design this application allows for the volume of products and materials to be calculated, so why change? The issue is when BIM is not used. As noted earlier, the variations for hand calculating are too liberal to warrant this option to be applied to anything other than the BIM process.

In view of this liberal opportunity to apply this term we propose that the term "volume" be deleted without substitution in Sections 505.2 and A105.3.

Cost Impact: Will not increase the cost of construction

GG199-14: 505.2-HUMBLE723

### GG200-14 505.2

**Proponent:** Brenda Thompson, Chair, ICC Sustainability, Energy and High Performance Code Action Committee (SEHPCAC)

#### Revise as follows:

**505.2 Material selection.** Not less than 55 percent of the total building materials used in the project, based on mass, weight, volume or cost, shall comply with Section 505.2.1, 505.2.2, 505.2.3, 505.2.4 or 505.2.5. Where a material complies with more than one section, the material value weight, volume or cost shall be multiplied by the number of sections that it complies with. The value of total building material mass, weight, volume or cost shall remain constant regardless of whether materials are tabulated in more than one section.

**Reason:** This proposal replaces the term "mass" with "weight" so as to eliminate any confusion as to how mass might be calculated. This also coordinates with related language in Sections 806.2 and 806.3.

This proposal was submitted by the ICC Sustainability Energy and High Performance Code Action Committee (SEHPCAC). The SEHPCAC was established by the ICC Board of Directors to pursue opportunities to improve and enhance International Codes with regard to sustainability, energy and high performance as it relates to the built environment included, but not limited to, how these criteria relate to the International Green Construction Code (IgCC) and the International Energy Conservation Code (IECC). This includes both the technical aspects of the codes as well as the code content in terms of scope and application of referenced standards. In 2012 and 2013, the SEHPCAC has held six two-day open meetings and 50 workgroup calls, which included members of the SEHPCAC as well as any interested parties, to discuss and debate proposed changes and public comments. Related documentation and reports are posted on the SEHPCAC website at: http://www.iccsafe.org/cs/SEHPCAC/Pages/default.aspx.

Cost Impact: Will not increase the cost of construction

GG200-14:505.2 #1-THOMPSON318

# **GG201-14** 505.2, A105.3

Proponent: Jason Thompson, representing NCMA/MACS (jthompson@ncma.org)

### Revise as follows:

**505.2 Material selection.** Not less than 55 percent of the total building materials used in the project, based on mass, volume or cost, shall comply with Section 505.2.1, 505.2.2, 505.2.3, 505.2.4 or 505.2.5. Where a material complies with more than one section, the material value shall be multiplied by the number of sections that it complies with. The value of total building material mass, volume or cost shall remain constant regardless of whether materials are tabulated in more than one section.

**A105.3 Material selection project electives.** Each of the following shall be considered a separate material selection project elective. The project electives are cumulative and compliance with each item shall be recognized individually.

- Compliance with this project elective shall require compliance with Section 505.2, except
  that buildings and structures shall contain used, recycled content, recyclable, bio-based and
  indigenous materials that comply with Sections 505.1 through 505.2.5 such that the
  aggregate total materials compliant with those sections constitute at least 70 percent of the
  total building products and materials used, based on mass, volume or cost, used singularly or
  in combination.
- 2. Compliance with Item 1 except that such materials shall be used for at least 85 percent of the total mass, volume or cost of materials in the project.

**Reason:** In the development of the first edition of the IgCC there was lengthy debate regarding the means by which recycled materials are to be measured. Certainly some materials benefit when measured by mass, others by volume, and yet others by cost. Providing all options, however, does little to advance sustainable design objectives. While no single means of measurement is ideal for all circumstances, using the material cost as a baseline is the most equitable for consistent application.

Cost Impact: Will not increase the cost of construction

GG201-14:505.2 #2-THOMPSON877

### GG202-14

505.2, 505.2.1, 505.2.2, 505.2.3, 505.2.4, 505.2.5, 505.2.6 (New)

**Proponent:** John Woestman, Kellen Company, representing Extruded Polystyrene Foam Association (XPSA) (jwoestman@kellencompany.com)

#### Delete and substitute as follows:

**505.2 Material selection.** Not less than 20 different permanently installed materials or products from not less than five different manufacturers shall comply with one or more of the following sections: 505.2.1, 505.2.2, 505.2.3, 505.2.4, 505.2.5 or 505.2.6.

Not less than 55 percent of the total building materials used in the project, based on mass, volume or cost, shall comply with Section 505.2.1, 505.2.2, 505.2.3, 505.2.4 or 505.2.5. Where a material complies with more than one section, the material value shall be multiplied by the number of sections that it complies with. The value of total building material mass, volume or cost shall remain constant regardless of whether materials are tabulated in more than one section.

#### Add new text as follows:

505.2.6 <u>Building materials and products with a Type III Environmental Product Declaration.</u>
The Type III Environmental Product Declaration (based on externally verified data shall be certified by an approved agency in accordance with CAN/CSA-ISO 14025 and ISO 21930.

### Add new standard(s) as follows:

### **CSA**

CAN/CSA-ISO 14025:07(R2012) Environmental labels and declarations – Type III

environmental declarations – Principles and
procedures(Adopted ISO 14025:2006, first edition, 2006-07-01)

### ISO

## 21930:2007 Sustainability in building construction – Environmental declaration of building products

**Reason:** Section 505 currently recognizes individual product attributes for used, recycled, recyclable, bio-based and indigenous categories. It does not recognize products that have undergone a full life cycle assessment of their product to develop an Environmental Product Declaration (EPD).

This code change proposal adds EPDs, which have the advantage of capturing the environmental impacts across *all* phases of a product life cycle. It provides recognition to product manufacturers who have undertaken the time and expense to examine their environmental impact upstream and downstream of their manufacturing process. EPDs encourage manufacturers to reduce their environmental impacts.

CAN/CSA-ISO 14025 is the reference standard for EPDs. ISO 21930 is a companion standard to ISO 14025, and specifies the declaration of environmental impacts such as:

- Global warming potential
- Depletion of the upper ozone layer
- · Acidification of land and water sources
- Smog formation
- Excess nutrient formation in water bodies (eutrophication)
- Use of renewable and non-renewable material resources and energy
- · Hazardous waste
- Freshwater consumption

The majority of building products EPDs include these impacts. The building official enforcing this new language need only request an EPD from an approved agency, to ensure EPD conformance to the ISO standards. The agency (Program Operator as defined in the ISO standards), is responsible to ensure that the life cycle practitioners and personnel involved in the development of Product Category Rules and certification of the EPD have sufficient expertise and have followed the appropriate procedures.

At the time of this submission, ANSI has launched an accreditation program for organizations that certify EPDs. The accreditation program will ensure that the Program Operator has the appropriate documentation and procedures to act as a certification body to the referenced standards.

The weighting criteria in the charging section of Section 505.2 has been simplified to require a minimum of 20 different permanently installed materials or products from a minimum of five different manufacturers to comply with one or more of the six sections. This language was adapted from MR credits in LEED version 4. This greatly simplifies compliance – there is no need to calculate percentages or double count materials for more than one section. For example, a designer could submit 20 certified EPDs for the project and the code official would only need to verify that the Program Operator is accredited and that the EPD is referenced in a current listing.

This proposal increases the transparency of building materials and product environmental impacts and simplifies compliance.

**Cost Impact:** Will not increase the cost of construction. This code change proposal will not increase the cost of construction but will involve costs to the manufacturer who voluntarily obtains an EPD for their building product.

**Analysis:** A review of the standards proposed for inclusion in the code, CAN/CSA-ISO 14025:07(R2012) and ISO21930:2007 with regard to the ICC criteria for referenced standards (Section 3.6 of CP#28), will be posted on the ICC website on or before April 1, 2014.

GG202-14:505.2-WOESTMAN1048

### GG203-14

202 (New), 505.2.2

Proponent: Richard Krock, representing The Vinyl Institute (rkrock@vinylinfo.org)

### Revise as follows:

**505.2.2 Recycled content building materials.** Recycled content building materials shall comply with one of the following:

- 1. Contain not less than 25 percent combined post-consumer and preconsumer recovered material, and shall comply with Section 505.2.3.
- 2. Contain not less than 50 percent combined post-consumer and preconsumer recovered material.
- 3. For products that are made of plastic and that comply with Section 505.2.3, contain not less than 2 percent combined post-consumer and pre-consumer recovered material.
- 4. For products that are made of plastic, contain not less than 25 percent combined post-consumer and pre-consumer recovered material.

### Add new definitions as follows:

## **SECTION 202 DEFINITIONS**

POLYMERIC MATERIAL. A material or product that is composed of, in-whole or in-part, polymers that are created by the process of polymerization or the joining together of organic chemical structures (monomers), derived from natural or synthetic raw materials, to form large molecules containing many repeating organic chemical units. Polymeric materials are generally categorized as thermoplastic or thermosetting, and can be formulated to contain additives including inorganic or organic chemical fillers, fibers, reinforcements, pigments, and non-polymeric ingredients depending on the end use application of the product.

### **PLASTIC.** See "Polymeric material"

Reason: The additions submitted in this change move closer to the intent of **driving recycle content up in building materials** and to **count all recycle content in a building**. The primary reason offered in support of this code change is that Section 505.2.2 creates an arbitrary hurdle of a minimum of 25% recycle content which is impractical for most polymeric material building products. The change proposed above removes this subjectivity and credits all recycle material incorporated into a product in some way.

In support of this change, it is important to understand that each type and grade of polymeric recycle material can only be used with that same type and grade of virgin material for processing and finished part performance reasons. For instance, polyethylene recyclate should not be mixed into PVC polymer materials, or nylon recyclate should not be mixed into ABS polymer materials if acceptable physical properties or cosmetic appearances in the finished product are necessary.

Additional support of the proposed change is that recognition in certain polymeric products standards where incorporating recycle content is prohibited in order not to impair the end use performance and durability of the product. For example, certain ASTM standards for polymeric pressure pipe and fittings, currently do not allow recycled content other than in-plant regrinds. Using recycled content other than in-plant regrinds would be very difficult for polymeric pressure pipe because of the extensive long term strength testing scheme assumes the use of virgin material or regrinds of the exact same formulation. Recognizing that plumbing is excluded from this section's requirements, the ASTM restriction illustrates the care that needs to be taken by any polymeric product producer when using recycle content material.

This proposed change recognizes and rewards those polymeric product manufacturers that document formulations and process streams from consistent sources of recycled plastic materials in order to incorporate recycle content into their products.

Recycle content credit for all building materials is an important objective in order to drive **landfill avoidance**, and this contributes to the sustainability efforts in the building industry. Achievable thresholds for all types of building materials are necessary for this to be accomplished.

Cost Impact: Will not increase the cost of construction. No increase in cost of construction is expected.

GG203-14:505.2.2-KROCK796

### **GG204-14**

505.2.2.1 (New)

**Proponent:** Jonah Cecil Scheib, Urban Green Council, representing Urban Green Council (cs@urbangreencouncil.org)

### Add new text as follows:

<u>505.2.2.1 Recycled Asphalt.</u> Asphaltic concrete used in the project shall contain not less than 30 percent reclaimed asphalt pavement, as measured by weight. Heavy duty asphaltic concrete shall contain not less than 10 percent reclaimed asphalt pavement, as measured by weight.

Reason: Using recycled asphalt pavement prevents asphalt from entering landfills. Recycled asphalt is widely available.

New York City will require 30% recycled asphalt in most street paving and building construction starting in 2015.

### Bibliography:

NYC Green Codes Task Force, Resource Conservation Proposal 4 (<u>Proposal</u>) NYC Local Law 71 of 2011 (<u>Law;</u> legible Summary)

NYC Administrative Code Sec. 19-113, 27-652 NYC Building Code Sec. 1918 (<u>Code reference</u>)

Cost Impact: Will not increase the cost of construction.

GG204-14: 505.2.2.1 (NEW)-SCHEIB1125

### GG205-14 505.2.3

**Proponent:** Michael Gardner, Gypsum Association, representing Gypsum Association (mgardner@gypsum.org)

### Revise as follows:

**505.2.3 Recyclable building materials and building components.** Recyclable building materials and building components shall comply with one of the following:

- 1. Building materials or components that can be recycled into the same material or another material with a minimum recovery rate of not less than 30 percent through recycling and reprocessing or reuse., or
- <u>2.</u> Building m a t e r i a l s shall—be that are recyclable through an established, nationally available closed loop manufacturer's take-back program.

**Reason:** Because of the multiple changes effected to Section 505.2.2 during the previous cycle, the current text reads like a definition. Proposal simply re-casts text in a more appropriate format.

Cost Impact: Will not increase the cost of construction.

GG205-14:505.2.3-GARDNER462

### GG206-14 505.2.3

**Proponent:** Jason Thompson, representing NCMA/MACS (jthompson@ncma.org)

**505.2.3 Recyclable building materials and building components.** Building materials and building components that can be recycled into the same material or another material with a minimum recovery rate of not less than 30 percent through recycling and reprocessing or reuse, or building materials shall be recyclable through an established, nationally available closed loop manufacturer's take-back program.

**Reason:** Many materials are sourced, manufactured and used locally without any form of a national distribution network. Requiring a nationally available take-back program for these materials is impractical and counterproductive to the sustainable objectives of the IgCC.

Cost Impact: Will not increase the cost of construction.

GG206-14:505.2.3-THOMPSON878

### GG207-14 505.2.4

**Proponent:** Paul Coats, American Wood Council, representing American Wood Council (pcoats@awc.org)

### Revise as follows:

**505.2.4 Bio-based materials.** Bio-based materials shall be those materials that comply with one or more of the following:

- 1. The bio-based content is not less than 75 percent as determined by testing in accordance with ASTM D 6866.
- 2. Wood and wood products used to comply with this section, other than salvaged or reused wood products, shall be labeled in accordance with the SFI Standard, FSC STD-40-004-V2-1 EN, PEFC Council Technical Document the Sustainable Forestry Initiative (SFI), the Forestry Stewardship Council (FSC), the Programme for the Endorsement of Forest Certification (PEFC), or equivalent fiber procurement system. As an alternative to an on-product label, a Certificate of Compliance indicating compliance with the fiber procurement system shall be permitted. Manufacturer's fiber procurement systems shall be audited by an accredited third-party.
- 3. The requirements of USDA 7CFR Part 2902.

### Add new standard(s) as follows:

Sustainable Forestry Initiative Inc. 900 17th Street, NW, Suite 700 Washington, DC 20006

Sustainable Forestry Initiative (SFI) -No date

Forest Stewardship Council U.S. (FSC-US) 212 Third Avenue North, Suite 445 Minneapolis, MN 55401

Forestry Stewardship Council (FSC) -No date

PEFC International 10, Route de l'Aéroport

Case Postale 636 1215 Geneva - Switzerland

### Programme for the Endorsement of Forest Certification (PEFC) -No date

**Reason:** Reference to credible forest certification programs alone is sufficient and advantageous. The objective of the criteria is to provide the code official with guidance when looking for on-product labels which meet this sustainability attribute. Products labeled according to the requirements of these programs ensure the wood comes from a responsibly managed forest. In the case of fiber procurement and forest certification, labels demonstrate compliance with the label programs. The code official only needs to verify labeling by one of the acceptable, credible forest certification organizations to determine compliance with the standards emanating from those organizations. This compliance is further verified by third party verification.

This approach will permit the latest requirements of the certification standards to be recognized by the IgCC

Sustainable Forestry Initiative (SFI) <a href="http://www.sfiprogram.org/">http://www.sfiprogram.org/</a>

Forestry Stewardship Council (FSC) https://us.fsc.org/

Programme for the Endorsement of Forest Certification (PEFC) http://pefc.org/

Cost Impact: Will not increase the cost of construction.

**Analysis:** The programs referenced in this proposal, Sustainable Forestry Initiative (SFI), Forestry Stewardship Council (FSC) and Programme for the Endorsement of Forest Certification (PEFC) must be considered as a referenced standards and therefore Section 3.6 of CP#28 is applicable. Regarding Section 3.6.1, these programs are not promulgated by a consensus process such as ANSI or ASTM.

GG207-14:505.2.4-COATS746

### GG208-14

505.2.4

Proponent: Mark Nowak, representing Steel Framing Alliance

Revise as follows:

505.2.4 Bio-based materials Wood and wood products. Bio-based materials shall be those materials that comply with one or more of the following:

- The bio-based content is not less than 75 percent as determined by testing in accordance with ASTM D 6866.
- 2. Wood and wood products used to comply with this section, other than salvaged or reused wood products, shall be labeled in accordance with the SFI Standard, FSC STD-40-004 V2-1 EN, PEFC Council Technical Document or equivalent *fiber procurement system*. As an alternative to an on- product label, a Certificate of Compliance indicating compliance with the *fiber procurement system* shall be permitted. Manufacturer's *fiber procurement systems* shall be audited by an accredited third-party.
- 3. The requirements of USDA 7CFR Part 2902.

**Reason:** Section 505.2 addresses materials generically except Section 505.2.4, which is specific to bio-based products. The existing text would permit materials, by virtue of Section 505.2.4, to comply simply because they are defined as a bio-based product.

Being a bio-based material in itself does not make a product green or sustainable. The other requirements in this section are based on attributes that can be connected to verifiable sustainability outcomes such as recycled content or lower emissions due to reduced transportation distances. However, the addition of bio-based materials for compliance is a procurement preference established by the Federal Government. It does not increase sustainability by using these products.

Reference to the USDA Standard or its rationale is inappropriate in a building code. The Federal government's decision to declare bio-based materials as preferable for procurement purposes does not make those products any more green. Bio-based products should have to meet the same requirements in Sections 502.2 as other materials. This proposal achieves that objective while maintaining the requirements for wood products used for framing and other applications in buildings.

Cost Impact: Will not increase the cost of construction

GG208-14:505.2.4-NOWAK336

# **GG209-14** 505.2.5, A105.3

**Proponent:** Jonathan Humble, AIA, NCARB, LEED AP-BD&C American Iron and Steel Institute, representing the American Iron and Steel Institute (jhumble@steel.org)

#### Revise as follows:

**505.2.5 Indigenous** Regional materials. Indigenous Regional materials or components shall be composed of resources that are recovered, harvested, extracted and or manufactured within a 500 mile (800 km) radius of the building site. Where only a portion of a material or product is recovered, harvested, extracted and manufactured within 500 miles (800 km), only that portion shall be included. Where resources are transported by water or rail, the distance to the building site shall be determined by multiplying the distance that the resources are transported by water or rail by 0.25, and adding that number to the distance transported by means other than water or rail.

**A105.3 Material selection project electives.** Each of the following shall be considered a separate material selection project elective. The project electives are cumulative and compliance with each item shall be recognized individually.

- Compliance with this project elective shall require compliance with Section 505.2, except
  that buildings and structures shall contain used, recycled content, recyclable, bio-based and
  indigenous-regional materials that comply with Sections 505.1 through 505.2.5 such that the
  aggregate total materials compliant with those sections constitute at least 70 percent of the
  total building products and materials used, based on mass, volume or cost, used singularly or
  in combination.
- 2. Compliance with Item 1 except that such materials shall be used for at least 85 percent of the total mass, volume or cost of materials in the project.

**Reason:** We are proposing to change the terminology from "indigenous" to "regional", and we propose to modify the intent by changing from "and" to "or" in the list of resource categories.

### Indigenous versus Regional

The term "indigenous" is a term that does not accurately reflect the contents of the provision. When applying the more popular dictionary definitions we find the following definitions for "indigenous":

Merriam-Webster

- 1. Having originated in an being produced, growing, or living naturally in a particular region or environment
- 2. Being born or innate

The free dictionary

- 1. Originating and living or occurring naturally in an area or environment
- 2. Intrinsic, innate

However, the term "regional" we would stipulate is more appropriate for these provisions as the definition portrays the intent of the mandatory language, as shown below:

Merriam-Webster

- 1. Affecting a particular region
- 2. Or, relating to, characteristic of, or serving a region

The Free Dictionary

- 1. Of or relating to a large geographic region
- 2. Of or relating to a particular region or district

The Law Dictionary

1. This term refers to a small, geographical area.

Notice that the definition of indigenous does not accurately reflect the intent of this section. By definition it assumes that the components of a product or material are growing or found, manufactured, and processed in a single area or local environment. We view this as too restrictive as it may apply to only a few manufactures of products and thus creates a disparity for any manufacture not within, or who obtains materials that make up that product not within, that area demarcation. Our proposal is to modify the term to regional in order to reflect current and achievable results of products manufactured in a single area, and to recognize that not all components which may go into a product can be generated from that single regional area.

The use of the term indigenous suggests that all product acquisition and manufacturing take place within that demarcated circle, however the utilization of this method is flawed as it does not take into consideration economic and environmental feasibilities. The provision also emphasizes location over quality by illustrating preference to local products only. We feel that this use of the word "indigenous" is too restrictive and not conducive to the overall goal of sustainability in design and construction.

### And versus Or

We believe that the application of the term "and" is too stringent in this section. By default, the provision assumes that all regions of the US and beyond contain enough raw and manufactured materials from which to supply the needs of any project within that designated project are (In this case 500 miles). This is not accurate. For example, geologically, we know that each region of the US is different and therefore cannot be expected to supply all the necessary materials for a complete building. Further, from a manufacturing perspective the use of the term "and" favors manufacturers which can operate small plants in a region, and does not favor the moderate or larger manufacturers which operate in specific areas of the continent. We would submit that it would be far more effective to temper the provisions with the use of the term "or" in order to take advantage of the potential of optimization the facilities which can operate effectively and efficiently in terms of production and environment.

**Cost Impact:** Will not increase the cost of construction

GG209-14:505.2.5-HUMBLE725

### GG210-14 505.2.5

**Proponent:** John Woestman, Kellen Company, representing Extruded Polystyrene Foam Association (XPSA), representing Kellen Company, representing Extruded Polystyrene Foam Association (XPSA) (jwoestman@kellencompany.com)

#### Revise as follows:

**505.2.5 Indigenous materials.** Indigenous materials or components shall be composed of resources that are recovered, harvested, extracted and or manufactured within a 500 mile (800 km) radius of the building site. Where only a portion of a material or product is recovered, harvested, extracted and or manufactured within 500 miles (800 km), only that portion shall be included. Where resources are transported by water or rail, the distance to the building site shall be determined by multiplying the distance that the resources are transported by water or rail by 0.25, and adding that number to the distance transported by means other than water or rail.

**Reason:** The green building codes cited below define the "regional" or "indigenous" materials differently than the IgCC. Specifically, all the other green codes permit materials to be: recovered, harvested, extracted "**OR**" manufactured within 500 miles. The IgCC uses the terms: recovered, harvested, extracted "**AND**" manufactured within 500 miles.

This code change proposal will make the calculation of indigenous materials more harmonious with other green codes/standards, such that manufacturers can make a distance claim in a consistent fashion.

## 2010 Title 24, Part 11, California Green Building Standards Code (CALGreen, including July 1, 2012 Supplement)

A5.405.1 Regional materials. Compared to other products in a given product category, select building materials or products for permanent installation on the project that have been harvested <u>or</u> manufactured in California or within 500 miles of the project site.

### 2012 National Green Building Standard (ICC 700)

Section 202. Regional Material.

REGIONAL MATERIAL. Material that is originated, produced, grows naturally, **\sigma** occurs naturally within 500 miles (804.7 km) of the construction site if transported by truck or 1500 miles (2414 km) of the construction site if transported for not less than 80% of the total transport distance by rail or water.

### ANSI/ASHRAE/USGBC/IES Standard 189.1-2011 (as referenced in the 2012 IgCC)

**9.4.1.2 Regional Materials.** A minimum of 15% of building materials or products used, based on cost, shall be regionally extracted/harvested/recovered or manufactured within a radius of 500 mi (800 km) of the project site.

**Cost Impact:** Will not increase the cost of construction. There is no anticipated construction cost increase as a result of approving this code proposal.

GG210-14:505.2.5-WOESTMAN1054

# GG211-14

302.1, 505.3 (New), 505.3.1 (New)

Proponent: Robert Eugene, UL LLC, representing UL LLC (robert.eugene@ul.com)

### Revise as follows:

**302.1 Requirements determined by the jurisdiction.** The jurisdiction shall indicate the following information in Table 302.1 for inclusion in its code adopting ordinance:

- 1. The jurisdiction shall indicate whether requirements for residential buildings, as indicated in Exception 1 to Section 101.3, are applicable by selecting "Yes" or "No" in Table 302.1. Where "Yes" is selected, the provisions of ICC 700 shall apply and the remainder of this code shall not apply.
- 2. Where the jurisdiction requires enhanced energy performance for buildings designed on a performance basis, the jurisdiction shall indicate a zEPI of 46 or less in Table 302.1 for each occupancy required to have enhanced energy performance.
- 3. Where "Yes" or "No" boxes are provided, the jurisdiction shall check the box to indicate "Yes" where that section is to be enforced as a mandatory requirement in the jurisdiction, or "No" where that section is not to be enforced as a mandatory requirement in the jurisdiction.

# TABLE 302.1 REQUIREMENTS DETERMINED BY THE JURISDICTION

Section	Section Title or Description and Directives	Jurisdictiona	al Requirements		
CHAPTER 5. MATERIAL RESOURCE CONSERVATION AND EFFICIENCY					
		□5	50%		
503.1 Minimum percentage of waste material of		□6	65%		
303.1	from landfills	□75%			
505.3	Hail impact resistance roof coverings	□Yes	□No		

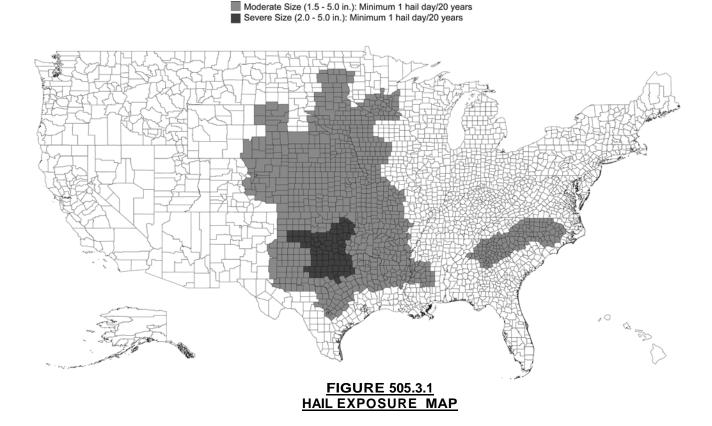
(Portions of table not shown remain unchanged.)

## Add new text as follows:

505.3 Roof coverings subject to hail exposure. Where indicated by Table 302.1, roof coverings used in regions where hail exposure is moderate or severe, as determined in accordance with Section 505.3.1 and Figure 505.3 shall be tested, listed, and labeled as Class 3 or Class 4 respectively in accordance with UL2218.

505.3.1 Hail exposure regions. Hail Exposure regions in Figure 505.3.1 shall be as follows:

- 1. Moderate One or more hail days with hail diameters greater than 1.5 in (38 mm) in a 20 year period.
- 2. Severe One or more hail days with hail diameters greater than 2.0 in (50 mm) in a 20 year period.



## Add new standard(s) as follows:

# ,

2218-2010 Impact Resistance of Prepared Roof Covering Materials, with revisions through May 1, 2012

Reason: Section 101.3 of the *International Green Construction Code* (IgCC) states its intent "is to safeguard the environment, public health, safety and general welfare through the establishment of requirements to reduce the negative potential impacts and increase the positive potential impacts of the built environment on the natural environment and *building* occupants". To provide for increased safety to occupants and minimize the negative impact of the built environment from hail requires buildings to be built to more than the minimum requirements of the International *Building Code or the International Residential Code*. To achieve this objective, A jurisdictional option for impact resistant roof coverings will help in achieving building material conservation. Use of more resilient materials adds to the longevity and durability of the building, which reduces the amount of materials in landfills.

A jurisdictional option is added to Table 302.1; a new section 505.3 is added; and, UL 2218 is added to Chapter 12.

## New Figure 505.3 is from the 2009 edition of the IRC, Figure R903.5.

Cost Impact: Will increase the cost of construction. First cost would increase. In many cases, replacement costs can be avoided, netting a decrease in life cycle cost.

**Analysis:** A review of the standard proposed for inclusion in the code, UL 2218-10 (with revisions through May 1, 2012) with regard to the ICC criteria for referenced standards (Section 3.6 of CP#28), will be posted on the ICC website on or before April 1, 2014.

GG211-14:505.3 (NEW)-EUGENE554

## GG212-14

202 (New), 505.1, 505.3 (New), 505.3.1 (New), 505.3.2 (New)

**Proponent:** Bill Griese (bgriese@tileusa.com); Alison Kinn-Bennett (kinn.alison@epa.gov); Don Horn (donald.horn@gsa.gov); Jessica Slomka (<u>islomka@nsf.org</u>); Jane Rohde, Wess Sullens, Bill Freeman, Jeff Carrier and Don horn.

### Add new definition as follows:

# **SECTION 202 DEFINITIONS**

**PROGRAM OPERATOR.** Body or bodies that conduct a Type III environmental declaration program. A program operator can be a company or a group of companies, industrial sector or trade association, public authorities or agencies, or an independent scientific body or other organization.

**TYPE III ENVIRONMENTAL PRODUCT DECLARATION.** A product declaration that provides quantified environmental data using predetermined parameters and, where relevant, additional environmental information. For either brand-specific or industry-wide environmental product declaration.

### Revise as follows:

**505.1 Material selection and properties.** Building materials shall conform to Section 505.2 or Section 505.3.

## **Exceptions:**

- 1. Electrical, mechanical, plumbing, security and fire detection, and alarm equipment and controls, automatic fire sprinkler systems, elevators and conveying systems shall not be required to comply with Section 505.2.
- 2. Where a whole building life cycle assessment is performed in accordance with Section 303.1, compliance with Section 505.2 shall not be required.

### Add new text as follows:

505.3 Multi-attribute material declaration and certification. Not less than 55 percent of the total building materials used in the project, based on mass, volume or cost, shall comply with Section 505.3.1 or 505.3.2. Where a material complies with both 505.3.1 and 505.3.2 the material value shall be multiplied by two.

<u>505.3.1 Environmental Product Declaration.</u> A building material with a *Type III environmental product declaration* that is verified by a *program operator*. The environmental product shall comply with the provisions of ISO 14025 and ISO 21930 externally.

505.3.2 Multi-attribute Standard. A material specific assessment that is verified by an approved agency shall be submitted for each product in accordance with the following items, as applicable. The assessment shall be verified as meeting the minimum performance level specified in each standard, which focuses on the life-cycle stages from development to end of life. These stages shall include material selection, energy and water use during development, performance, human and environmental impact, and end of life.

- 1. NSF/ANSI 140 for carpet
- 2. NSF/ANSI 332 for resilient floor coverings
- 3. NSF/ANSI 336 for commercial furnishings fabric
- 4. NSF/ANSI 342 for wall coverings
- 5. NSF/ANSI 347 for single ply roofing membranes
- 6. NSC 373 for natural dimension stone

- 7. TCNA ANSI/A138.1 or ceramic tiles, glass tiles, and tile installation materials
- 8. UL 100 for gypsum boards and panels
- 9. UL 102 for door leafs

## Add new standard(s) as follows:

### ISO:

<u>ISO 14025 – 2006</u> Environmental labels and declarations – Type III environmental declarations – Principles and procedures

<u>ISO 21930 – 2007</u> Sustainability in building construction – Environmental declaration of building products

### NSF:

NSF/ANSI 140-2013	Sustainability Assessment for Carpet
NSF/ANSI 332-2012	Sustainability Assessment for Resilient Floor Coverings
NSF/ANSI 336-2011	Sustainability Assessment for Commercial Furnishings Fabric
NSF/ANSI 342-2012	Sustainability Assessment for Wall coverings
NSF/ANSI 347-2012	Sustainability Assessment for Single Ply Roofing Membranes

#### UL:

<u>UL 100-2012</u> Sustainability for Gypsum Boards and Panels UL 102-2012 Sustainability for Door Leafs

### Natural Stone Council,

P.O. Box 539, Hollis, New Hampshire 03049

NSC 373-2013 Sustainability Assessment for Natural Dimension Stone

### Tile Council of North America,

100 Clemson Research Boulevard, Anderson, SC 29625

TCNA ANSI/A138.1-2012 Standard Specification for Sustainable Ceramic Tiles, Glass Tiles, and Tile

Installation Materials

### Reason:

### Stopwaste.org (Alameda County, California):

The current section 505.2 is comprised of single attribute sustainability concepts (such as recycled content, regional, or bio-based). These single attribute environmental characteristics have benefits that are widely known and have been core components of worldwide codes, standards and green building programs to date. Specifically, the single attribute of "recycled-content" in materials is among the most valued and widely recognized environmental criteria for consumers and the construction industry. Therefore, single attribute indicators still have a large role to play in green building codes, standards, and programs, and are vital to include in future versions of IgCC.

The process of utilizing recycled content feedstock in new building materials nearly always results in reduced environmental impacts when compared to the use of virgin feedstock, though this is only part of the story. Using recycled-content as the primary indicator of sustainability - especially for interior products - is no longer adequate given the full life cycle of product production, manufacturing, and use.

During the manufacturing process, the impacts of materials harvesting and extraction can be reduced by making use of local, bio-based or recycled content products. However, other the components added during the manufacturing process may result is less preferable environmental outcomes, may compromise occupant health, or can dwarf the lifecycle savings of using some other feedstock. For example, using recycled tire flooring may be environmentally preferable because it is recycled, but when these products are used indoors, there may be exposure to odors and VOCs that make another non-recycled product preferable for the occupant type. Therefore, the need for more systematic evaluation of products that takes into account the multi-dimensional attributes of products is needed for the commercial building industry.

Multi-attribute sustainable product standards and environmental product declarations (EPDs) are a way to

Multi-attribute sustainable product standards and environmental product declarations (EPDs) are a way to start accomplishing this. These two tools added as options of compliance will allow the most current thinking about material selection, multi-attribute assessments, and life-cycle transparency to be introduced to the code. The addition of EPDs and multi-attribute product standards will still allow the existing methodology to be utilized, but will also capture the momentum in the commercial green building market around product life-cycle impacts and supply chain transparency. In addition, adding these additional compliance options will allow for non-structural materials to play a greater role in green building recognition. We feel that these newertools as options for compliance along with the traditional single attribute approach is a good transitional methodology towards the long-term goal of true multi-attribute product transparency and performance.

### Resilient Floor Covering Institute (RFCI):

RFCI represents all of the major manufacturers of resilient floor covering that produce linoleum, vinyl, rubber and cork flooring. The IgCC has taken a major step forward in addressing the environmental impacts of buildings by introducing the International Green Construction Code. Since the code was introduced manufacturers of building materials, including resilient flooring, have made great strides in reducing the environmental impact of their products by analyzing the entire life cycle of these products.

Today there are standards available and being used to determine the environmental impacts of individual building materials. The changes being proposed as Section 505.3 *Multi-attribute material declaration and certification* which includes Environmental Product Declarations and Multi-attribute Standards reflect the type of standards being adopted by many environmental rating systems including the National Green Building Standard IgCC 700. These standards are either developed using a consensus-based process or developed in accordance with established ISO Standards. The inclusion of Section 505.3 in the IgCC requirements will enhance the standard in a very meaningful way by determining the environmental impacts of materials used in a building.

Because of the manner in which the programs proposed for Section 505.3 are certified it will not be difficult for the user of the IgCC standard including code officials to quickly determine if a building material meets the requirements of the proposed section.

RFCI strongly encourages the IgCC to adopt the proposed Section 505.3 as a positive step forward in making the

International Green Construction Code a more meaningful standard in reducing the environmental impacts of the materials used in a building.

### U.S. General Services Administration's Office of Federal High-Performance Green Buildings:

GSA's Office of Federal High-Performance Green Buildings supports the introduction of Environmental Product Declarations and multi-attribute environmental standards into the International Green Construction Code (IgCC). Material selection is an important part of creating high-performance green buildings that is not always given the attention that it deserves. The single attribute material requirements currently in the code have played an important role in transforming the construction materials market to include recycled content and biobased content, both of which are supported by federal procurement initiatives. Among its sustainability strategies, Executive Order 13514, Federal Leadership in Environmental, Energy, and Economic Performance, seeks to foster markets for sustainable technologies and environmentally preferable materials, products, and services. The Order also encourages federal purchasing considerations to include products manufactured using processes that minimize greenhouse gas emissions. Multi-attribute standards are a logical tool to help move toward this goal. Environmental Product Declarations will encourage manufacturers to examine the impacts of their processes and can lead to informed decision-making for improvement. Adding these measures as a means of compliance for material selection in the IgCC is a positive step toward creating high-performance green buildings.

### **NSF International:**

The current language in section 505.2 of the International Green Construction Code, version 2012, is comprised of the traditional single attribute approach (such as recycled content, regional, or biobased) of addressing environmental requirements for material selections in codes and sustainable rating systems. Focusing on a single environmental attribute of a product inadvertently excludes important impacts and does not present a holistic perspective of the product's environmental footprint. In addition, a single attribute approach does not always recognize the highest environmental performance. It is an important next step to advance the standard by providing opportunities to recognize high performance building materials, including both structural and non-structural materials. Multi-attribute sustainable product standards and environmental product declarations (EPDs) are a way to accomplish this advancement. The addition of these two compliance paths provides a more innovate way of thinking about material selection. The multi-attribute sustainable product standards guarantee that a product meets a certain environmental performance across several areas of its lifecycle. Additionally, EPDs are allowing manufacturers to transparently disclose the impact that products and their manufacturing have on the environment, which promotes more informed decision- making. The addition of these transparency tools, along with the traditional single attribute approach, is a good transitional methodology towards the long-term goal of true multi-attribute product transparency and performance.

### JSR Associates, Inc.:

We support the inclusion of these new material selection pathways.

### US Environmental Protection Agency (USEPA):

USEPA supports the proposal as it encourages multi-attribute, lifecycle-based approaches (via standards) and transparency (via EPDs). As the IgCC evolves, we would like to see 1) greater emphasis on multi-attribute environmental performance (rather than the other options) and 2) a focus on typically environmentally problematic product categories (rather than leaving it so open ended); however, we appreciate that this proposal is an important step in the right direction for environmental and human health protection.

## Tile Council of North America (TCNA):

For over a decade, many manufacturers were promoting single environmental attributes (recycled content, regional materials, etc.) represented by different labels across different industries, all of which were important but resulted in an unorganized, confusing, and often misleading marketplace. As a result, many industries started to recognize the need to establish a lifecycle based multi-attribute approach to the assessment and specification of sustainable products, turning to broadly recognized lifecycle based international standards in the ISO 14000 series.

It is encouraging to report that a plethora of multi-attribute product sustainability assessment standards are available today for use by architects, specifiers, and consumers. These standards were developed in

accordance with the lifecycle based, multi-attribute framework specified by ISO 14024 and treat products similarly to the way that sustainable building rating systems treat buildings. While there are some differences in point systems, naming, and individual criteria, the standards have very similar impact assessment areas. Product criteria are defined by all of these standards within the key areas of sustainability: material usage, energy used to make the product, the manufacturing and operational programs that the manufacturer has in place, water usage, the impact on human health and the environment, end of life management, and product performance. Furthermore, more manufacturers today have released or are engaged in efforts to release EPDs. This allows manufacturers to transparently disclose the environmental impact of their products in a standardized reporting framework

When the IgCC was originally developed, the Chapter 5 working group strived to develop and embed similar multi-attribute and lifecycle based criteria within the Code. At the time, many of these industry specifications and EPD initiatives were still in development and not yet available for simple reference. However, since that time, progress has been made which has led to today's proposed revision that encompasses approximately 10 product industries and can be applicable to over 1,000 domestic manufacturers and many more worldwide. Similar to regular industry specifications for strength and performance referenced throughout the IBC, these industry specifications for sustainability would allow for IgCC product selection based on consensus criteria. Additionally, many of these standards and EPD criteria are already in use in our built environment. ICC 700-2012 references some of these standards, as does the most recent version of ASHRAE 189.1. Also, the US GSA and the California DGS utilize some of these standards in the purchasing requirements for products.

The time to begin including multi-attribute specifications and EPD criteria into the IgCC is now. These tools serve as a valuable strategy in achieving sustainable product optimization, are well-known throughout product industries, and are already incorporated or in the process of being incorporated into several other green building standards and rating systems. The proposed approach salvages original single-attribute criteria, which can still be utilized if needed, and incorporates a more up-to-date way of thinking about sustainable material selection which is consistent with the original intent of Chapter 5.

#### Carpet & Rug Institute (CRI):

Recognition and reliance upon multi-attribute standards is the most reliable and efficient means for a building operator, general contractor, or designer to recognize products with a full range of environmentally preferable characteristics. Rather than selecting components and finishes in a "piece meal" manner based upon single subjective attributes, multi-attribute standards provide the desired assurance of rigor, breadth, and depth. Further, the simplified identification process makes the selection and specification of these products much simpler and more likely to be employed.

While non-structural components such as interior finishes may be a small section of the total building impacts (in both volume and cost), their impacts should not be ignored and the efforts of manufacturers to produce the most preferable product possible should be recognized. Recognition of multi-attribute standards places the burden upon the manufacturer to concentrate upon total impacts of the product rather than picking and choosing a couple of "highlight" features.

For these reasons, we support the addition of 505.3 Multi-Attribute material declaration and certification as a pathway for achievement of this requirement.

**Cost Impact:** Will increase the cost of construction. This code change proposal *may* increase the cost of construction because of the cost involved in generating the EPD or complying with the multi-attribute standard for the building product manufacturer. However, EPDs and multi-attribute assessment frequently identify cost reduction measures that pay for the cost of the assessment and verification, and may not increase the cost of product production.

Analysis: A review of the standard proposed for inclusion in the code, ISO 14025:2006, 21930:2007, NSC 373-2013, 140-2013, 332-2012, 336-2011, 342-2012, 347-2012, TCNA A138.1-2012, UL 100-2012 and UL 102-2012 with regard to the ICC criteria for referenced standards (Section 3.6 of CP#28), will be posted on the ICC website on or before April 1, 2014.

GG212-14:505.3 (New)-GITLIN185

# GG213-14

505.2.2 (New), 506.1 (New), 506.2 (New), 506.2.1 (New), 506.3 (New), 506.3.1 (New), Section 506 (New)

Proponent: Robert Eugene, UL LLC, representing UL LLC (robert.eugene@ul.com)

Add new text as follows:

<u>505.2.2 Used electrical equipment.</u> <u>Used electrical equipment exposed to water and not designed for such exposure shall not be permitted to be reused unless reconditioned in accordance with the manufacturer's specific instructions and recommendations.</u>

# SECTION 506 USED ELECTRICAL EQUIPMENT

- <u>506.1 Remanufactured electrical equipment.</u> Remanufactured electrical equipment shall be listed and labeled in accordance with the safety standard for the equipment.
- <u>506.2 Used electrical equipment.</u> Electrical equipment in good operating condition and with no visible defects shall be permitted to be reused within their ratings and intended usage subject to the approval of the code official.
- 506.2.1 Used electrical equipment exposure. Used electrical equipment exposed to fire, the heat or combustion by-products of fire or fire suppression or extinguishing media shall not be permitted to be reused unless reconditioned in accordance with the manufacturer's specific instructions and recommendations.
- <u>506.3 Retrofitted products.</u> Electrical equipment that is retrofitted shall be listed and labeled in accordance with the most current safety standard for the equipment.
- <u>506.3.1</u> <u>On-site retrofitting.</u> Electrical equipment retrofitted on-site shall employ the supplied parts and installation method specified in the manufacturer's retrofit installation instructions.

**Reason:** To maintain an accepted level of safety, certain electrical products that are subjected to water or fire exposure should not be permitted to be reused. Any appliance or equipment that has been rebuilt, remanufactured, refurbished, repaired, or reconditioned should be subject to the same requirements for new materials that address quality, strength, effectiveness, fire resistance, durability and safety.

Cost Impact: Will increase the cost of construction. First cost may increase. Life cycle costs are likely to decrease.

GG213-14:506 (NEW)-EUGENE557

# GG214-14

506.2, 506.3, 506.1, 506.1.1 (New), 506.1.2 (New), 506.1.3 (New)

**Proponent:** Jack Bailey, One Lux Studio, representing International Association of Lighting Designers (jbailey@oneluxstudio.com)

### Revise as follows:

**506.1 Low mercury lamps.** The mercury content in lamps shall comply with Section 506.2 or 506.3.

**Exception:** Appliance, black light, bug, colored, germicidal, plant, shatter-resistant/shatterproof/shatter protected, showcase, UV, T-8 and T-12 lamps with a color rendering index of 87 or higher, lamps with RDC bases, and lamps used for special-needs lighting for individuals with exceptional needs.

The Mercury content in lamps shall comply with Sections 506.1.1, 506.1.2, and 506.1.3 as applicable.

**Exception:** Mercury content is not limited for lighting integral to equipment or instrumentation and installed by the manufacturer.

#### Add new text as follows:

<u>506.1.1 Straight fluorescent lamps.</u> Straight, double-ended fluorescent lamps less than 6 feet (1800 mm) in length shall comply with the following:

- 1. T-5 lamps with a rated lifetime less than 25,000 hours at 3 hours per start shall contain not more than 3 milligrams of Mercury per lamp.
- 2. T-8 lamps with a rated lifetime less than 25,000 hours at 3 hours per start shall contain not more than 4 milligrams of Mercury per lamp.
- 3. All others shall contain not more than 5 milligrams of Mercury per lamp.

<u>506.1.2 Compact fluorescent lamps.</u> <u>Single-ended pin-base and screw-base compact fluorescent lamps shall contain not more than 5 milligrams of Mercury per lamp.</u>

<u>506.1.3 Circular fluorescent lamps.</u> Circular fluorescent lamps shall contain not more than 5 milligrams of Mercury per lamp.

### Delete without substitution:

**506.2Straight fluorescent lamps.** Straight, double-ended fluorescent lamps less than 6 feet (1829 mm) in nominal length and with bi- pin bases shall contain not more than 5 milligrams of mercury per lamp.

**Exception:** Lamps with a rated lifetime greater than 22,000 hours at 3 hours per start operated on ANSI reference ballast shall not exceed 8 milligrams of mercury per lamp.

**506.3 Compact fluorescent lamps.** Single-ended pin-base and screw-base compact fluorescent lamps shall contain not more than 5 milligrams of mercury per lamp, and shall be listed and labeled in accordance with UL 1993.

**Exception:** Lamps rated at 25 watts or greater shall contain not more than 6 milligrams of mercury per lamp.

**Reason:** Mercury content requirements have been tightened based on improved market availability of low-mercury products. Exceptions for many specialized lamp types have been removed, because these are either older "legacy" products which do not need to be installed in new green buildings, or because they are "specialized" lamps which come installed in equipment.

Mercury content values are based on those in Oregon's SB 1512.

Cost Impact: Will not increase the cost of construction.

GG214-14:506.1-BAILEY704

# GG215-14

506.1, 506.2, 506.3

**Proponent:** Brenda Thompson, Clark County Development Services, Las Vegas, NV, representing Sustainability, Energy & High Performance Building Code Action Committee

#### Revise as follows:

**506.1** Low-Mercury-content in fluorescent lamps. The mercury content in straight fluorescent lamps shall comply with Section 506.1.1 and the mercury content in compact fluorescent lamps shall comply with Section 506.1.2-506.2 or 506.3.

**Exception:** Appliance, black light, bug, colored, germicidal, plant, shatter-resistant/shatterproof/shatterprotected, showcase, UV, T-8 and T-12 lamps with a color rendering index of 87 or higher, lamps with RDC bases, and lamps used for special-needs lighting for individuals with exceptional needs shall not be required to comply with Sections 506.1.1 or 506.1.2.

### Revise as follows:

**506.2**–**506.1.1 Straight fluorescent lamps.** Straight, double-ended fluorescent lamps less than 6 feet (1829 mm) in nominal length and with bi-pin bases shall contain not more than 5 milligrams of mercury per lamp.

**Exception:** Lamps with a rated lifetime greater than 22,000 hours at 3 hours per start operated on an ANSI reference ballast shall not exceed 8 milligrams of mercury per lamp.

### Revise as follows:

**506.3**-**506.1.2 Compact fluorescent lamps.** Single-ended pin-base and screw-base compact fluorescent lamps shall contain not more than 5 milligrams of mercury per lamp, and shall be listed and labeled in accordance with UL 1993.

**Exception:** Lamps rated at 25 watts or greater shall contain not more than 6 milligrams of mercury per lamp.

**Reason:** This proposal clarifies the fact that, at least currently, the provisions of Section 506 apply only to fluorescent lamps of the straight and compact varieties.

This proposal was submitted by the ICC Sustainability Energy and High Performance Code Action Committee (SEHPCAC). The SEHPCAC was established by the ICC Board of Directors to pursue opportunities to improve and enhance International Codes with regard to sustainability, energy and high performance as it relates to the built environment included, but not limited to, how these criteria relate to the International Green Construction Code (IgCC) and the International Energy Conservation Code (IECC). This includes both the technical aspects of the codes as well as the code content in terms of scope and application of referenced standards. In 2012 and 2013, the SEHPCAC has held six two-day open meetings and 50 workgroup calls, which included members of the SEHPCAC as well as any interested parties, to discuss and debate proposed changes and public comments. Related documentation and reports are posted on the SEHPCAC website at: http://www.iccsafe.org/cs/SEHPCAC/Pages/default.aspx.

Cost Impact: Will not increase the cost of construction

GG215-14:506.1-THOMPSON319

# GG 216-14 506.3

**Proponent:** Lisa Reiheld, Canadian Standards Association, representing Canadian Standards Association Group (lisa.reiheld@csagroup.org)

#### Revise as follows:

**506.3 Compact fluorescent lamps.** Single-ended pin-base and screw-base compact fluorescent lamps shall contain not more than 5 milligrams of mercury per lamp, and shall be listed and labeled in accordance with <u>CSA C861 or UL 1993</u>.

**Exception:** Lamps rated at 25 watts or greater shall contain not more than 6 milligrams of mercury per lamp.

## Add new standard(s) as follows:

CSA C861-10 Performance of self-ballasted compact fluorescent lamps and ballasted adapters.

**Reason:** Addition of compliance to CSA C861 "Performance of self-ballasted compact fluorescent lamps and ballasted adapters" is standard equivalent to UL 1993 "Self-Ballasted Lamps and Lamp Adapters" currently referenced.

Cost Impact: Will not increase the cost of construction.

Analysis: A review of the standard proposed for inclusion in the code, CSA C861-10 with regard to the ICC criteria for referenced standards (Section 3.6 of CP#28), will be posted on the ICC website on or before April1, 2014.

GG 216-14: 506.3-REIHELD1199

# **GG217-14**

507.1, 507, 903.1

**Proponent:** Hope Medina, representing Colorado Chapter of ICC (hmedina@coloradocode.net); Craig Conner, representing self (craig.conner@mac.com)

### Delete without substitution:

# SECTION 507 BUILDING ENVELOPE MOISTURE CONTROL

### Revise as follows:

**903.1 General.** Where application is made for construction as described in this section, the registered design professional in responsible charge or approved agency shall perform commissioning during construction and after occupancy as required by Table 903.1. Where Table 903.1 specifies that commissioning is to be done on a periodic basis, the registered design professional in responsible charge shall provide a schedule of periodic commissioning with the submittal documents that shall be reviewed and *approved* by the *code official*.

The approved agency shall be qualified and shall demonstrate competence, to the satisfaction of the *code official*, for the commissioning of the particular type of construction or operation. The registered design professional in responsible charge and engineers of record involved in the design of the project are permitted to act as the approved agency provided those personnel meet the qualification requirements of this section to the satisfaction of the *code official*. The approved agency shall provide written documentation to the *code official* demonstrating competence and relevant experience or training. Experience or training shall be considered relevant where the documented experience or training is related in complexity to the same type of commissioning activities for projects of similar complexity and material qualities.

## TABLE 903.1 COMMISSIONING PLAN

Chapter 5: Material Resource Conservation and Efficiency								
	Moisture control (Section 507.1)							
1. Foundation subsoil drainage system.	×	None	Field inspection and verification	Periodic inspection for entire sub-soil drainage system	None	507.1 and IBC Ch 18		
2. Foundation waterproofing	×	None	Field inspection and verification	Periodic inspection for the entire foundation	None	507.1 and IBC Ch 18		
3. Foundation dampproofing	×	None	Field inspection and	Periodic inspection for the entire	None	507.1 and IBC Ch 18		

Chapter 5: Material Resource Conservation and Efficiency						
			verification	foundation		
4. Under slab water vapor protection	×	None	Field inspection and verification	Periodic inspection for entire slab footprint	None	507.1, IBC Ch 19 and ASTM E 1643
5. Flashing at: exterior windows, doors, skylights, wall flashing and drainage systems	×	None	Field inspection and verification	Periodic inspection for not less than 25 percent of all flashing locations.	None	507.1 and IBC Ch 14
6. Exterior wall coverings	×	None	Field inspection and verification	Periodic inspection for not less than 25 percent of exterior wall cladding systems.	None	507.1 and IBC Ch 14
7. Roof coverings, roof drainage, and flashings	×	None	Field inspection and verification	Periodic inspection for not less than 25 percent of roof covering, roof drainage and flashings.	None	507.1 and IBC Ch 15

(Portions of table not shown remain unchanged.)

**Reason:** Section 507 has requirements in both the International Building Code and the International Energy Conservation Code. The 2015 IBC and IECC has the requirements laid out for any end user to be able to apply to the construction of their building. Section 507 in the IgCC has it in the laundry list form without any direction on what and how the requirements are to be carried out. Building envelope moisture control is a building durability issue not an above code issue.

Cost Impact: Will not increase the cost of construction.

GG217-14:507-MEDINA1076

# GG218-14 507

**Proponent:** David Collins, The Preview Group, representing The American Institute of Architects (dcollins@preview-group.com)

## Delete without substitution:

# 507 BUILDING ENVELOPE MOISTURE CONTROL

**Reason:** In the Chapter 9 Commissioning chapter, reference building envelope moisture management requirements in the IBC.

Cost Impact: Will not increase the cost of construction.

GG218-14:507.1-COLLINS388

# GG219-14

507.1, 903.1

**Proponent:** Jason Wilen, representing National Roofing Contractors Association (NRCA) (jwilen@nrca.net)

#### Revise as follows:

**507.1 Moisture control preventative measures.** Moisture preventative measures shall be inspected in accordance with Sections 902 and 903 for the categories listed in Items 1 through 7. Inspections shall be executed in a method and at a frequency as listed in Table 903.1.

- 1. Foundation sub-soil drainage system.
- 2. Foundation waterproofing.
- 3. Foundation dampproofing.
- 4. Under slab water vapor protection.
- 5. Flashings: Windows, exterior doors, skylights, wall flashing and drainage systems.
- 6. Exterior wall coverings.
- 7. Roof coverings, roof drainage, and flashings.
- 8. <u>Lightweight structural concrete roof deck.</u>

**903.1 General.** Where application is made for construction as described in this section, the registered design professional in responsible charge or approved agency shall perform commissioning during construction and after occupancy as required by Table 903.1. Where Table 903.1 specifies that commissioning is to be done on a periodic basis, the registered design professional in responsible charge shall provide a schedule of periodic commissioning with the submittal documents that shall be reviewed and *approved* by the *code official*.

The approved agency shall be qualified and shall demonstrate competence, to the satisfaction of the *code official*, for the commissioning of the particular type of construction or operation. The registered design professional in responsible charge and engineers of record involved in the design of the project are permitted to act as the approved agency provided those personnel meet the qualification requirements of this section to the satisfaction of the *code official*. The approved agency shall provide written documentation to the *code official* demonstrating competence and relevant experience or training. Experience or training shall be considered relevant where the documented experience or training is related in complexity to the same type of commissioning activities for projects of similar complexity and material qualities.

TABLE 903.1 COMMISSIONING PLAN

COMMISSION	COMMISSIONING FLAN						
CONSTRUCTION				OCCURR	ENCE		
OR SYSTEM						SECTION/	
REQUIRING		POST-			Post-	REFERENCED	
VERIFICATION	PREOCCUPANCY	OCCUPANCY	METHOD	Preoccupancy	occupancy	STANDARD	
	Chapter 5: Material Resource Conservation and Efficiency						
	Moisture control (Section 507.1)						
4. Farmalation and			Field	Periodic			
1. Foundation sub-		None	inspection	inspection for	None	507.1 and IBC	
soil drainage	X	None	and	entire sub-soil	None	Ch 18	
system.			verification	drainage system			
2. Foundation	· ·	NI	Field	Periodic	M	507.1 and IBC	
waterproofing	X	None	inspection	inspection for	None	Ch 18	

			and verification	the entire foundation		
3. Foundation dampproofing	X	None	Field inspection and verification	Periodic inspection for the entire foundation	None	507.1 and IBC Ch 18
Under slab     water vapor     protection	X	None	Field inspection and verification	Periodic inspection for entire slab footprint	None	507.1, IBC Ch 19 and ASTM E 1643
5. Flashing at: exterior windows, doors, skylights, wall flashing and drainage systems	X	None	Field inspection and verification	Periodic inspection for not less than 25 percent of all flashing locations.	None	507.1 and IBC Ch 14
Exterior wall coverings	X	None	Field inspection and verification	Periodic inspection for not less than 25 percent of exterior wall cladding systems.	None	507.1 and IBC Ch 14
7. Roof coverings, roof drainage, and flashings	X	None	Field inspection and verification	Periodic inspection for not less than 25 percent of roof covering, roof drainage and flashings.	None	507.1 and IBC Ch 15
8. Lightweight structural concrete roof deck	X	<u>None</u>	Field inspection and verification	Prior to roof system installation to ensure a maximum 75 percent relative humidity of the roof deck or use of a vapor retarder between the roof deck and roof system.	<u>None</u>	507.1 and ASTM F2170

(Portions of table not shown remain unchanged.)

# Add new standard(s) as follows:

### **ASTM**

F2170-11 Standard Test Method for Determining Relative Humidity in Concrete Floor Slabs Using in situ Probes

**Reason:** This code change proposal is intended to add a requirement to the commissioning plan for the determination of relative humidity of a concrete roof deck prior to roof system installation when lightweight structural concrete is used as a roof deck. Problems including premature roof system failure can occur when a roof system is installed on a lightweight structural concrete deck that contains too much moisture at the time of roof system installation.

In support of this proposed code change, the document "Moisture in Lightweight Structural Concrete Roof Decks: Concrete Moisture Presents Challenges for Roofing Contractors," by the National Roofing Contractors Association (NRCA) can be viewed at

http://www.marksgraham.com/uploads/Moisture in Lightweight Structural Concrete Ro of Decks--Aug. 2013.pdf.

Cost Impact: Will increase the cost of construction. The cost increase could be avoided by use of a standard weight concrete roof deck.

**Analysis:** A review of the standard proposed for inclusion in the code, ASTM F2170-11 with regard to the ICC criteria for referenced standards (Section 3.6 of CP#28), will be posted on the ICC website on or before April 1, 2014.

GG219-14:507.1-WILEN850

# GG220-14

507.1, 507.2 (New)

Proponent: Laverne Dalgleish, representing BEMMI (Idalgleish@airbarrier.org)

## Revise as follows:

**507.1 Moisture control** preventative measures measure inspections. Moisture preventative measures shall be inspected in accordance with Sections 902 and 903 for the categories listed in Items 1 through 7. Inspections shall be executed in a method and at a frequency as listed in Table 903.1.

- 1. Foundation sub-soil drainage system.
- 2. Foundation waterproofing.
- 3. Foundation dampproofing.
- 4. Under slab water vapor protection.
- 5. Flashings: Windows, exterior doors, skylights, wall flashing and drainage systems.
- 6. Exterior wall coverings.
- 7. Roof coverings, roof drainage, and flashings.

### Add new text as follows:

<u>507.2 Moisture Control Preventative Measures.</u> Moisture control preventative measures shall be incorporated into the design of the building for each of the items listed in Section 507.1. For Item 6, a rainscreen wall shall be designed using one of the following methods:

- 1. System designed with minimum 1/4 inch airspace exterior to the water resistive barrier, vented to the exterior at the top and bottom of the wall, and integrated with flashing details, or
- 2. Water resistive barrier with enhanced drainage, meeting 75 percent drainage efficiency as determined in accordance with ASTM E2273, or
- Rainscreen system design using materials that comply with ASTM WK-39491.

### Add new standard(s) as follows:

ASTM E2273-03(2011)	Standard Test Method for Determining the Drainage Efficiency of				
	Exterior Insulation and Finish Systems (EIFS) Clad Wall Assemblies				
ASTM WK-39491	Specification for Manufactured Polymeric Drainage and Ventilation				
	Materials used to Provide a Rainscreen Function				

**Reason:** The greenest building there is, is the building you don't have to build. Having liquid water enter into the building envelope is a major cause to premature building envelope failure resulting in buildings being retrofitted or rebuilt. By having an air space, a high efficient water resistive barrier or a rainscreen wall, there will be less likely to be premature building envelope failure caused by liquid water.

Cost Impact: Will increase the cost of construction. Either of these measures will result in a small increase in labor and material costs

**Analysis:** A review of the standard proposed for inclusion in the code, ASTM E2273-03(2011) and ASTM WK-39491 with regard to the ICC criteria for referenced standards (Section 3.6 of CP#28), will be posted on the ICC website on or before April 1, 2014.

GG220-14:507.2-DALGLEISH1120

# **GG221-14**

508 (New), 508.1 (New)

Proponent: Laura Bartels, GreenWeaver Inc., representing GreenWeaver Inc.; David Eisenberg, Development Center for Appropriate Technology, representing Development Center for Appropriate Technology (strawnet@gmail.com); Dennis Murphy, representing USGBC California (dennis@usgbc-california.org); Megan Koehler (koehler@kmd-arch.com); Marjorie Smith, Siegel & Strain Architects, representing Siegel & Strain Architects (Msmith@siegelstrain.com); Suzanne Drake, Perkins+Will, representing Perkins+Will; Arlene Blum, representing Green Science Policy Institute; Vytenis Babrauskas, representing Fire Science and Technology Inc. (vytob@doctorfire.com); Bill Walsh, representing Healthy Building Network (bill@healthybuilding.net); Tony Stefani, representing San Francisco Firefighters Cancer Prevention Foundation (stefanit@sbcglobal.net); Richard Graves, International Living Future Institute, representing International Living Future Institute; Kirk Teske, representing HKS, Inc.

### Add new text as follows:

# SECTION 508 INSULATION

**508.1 Disclosure.** Manufacturers shall use one of the following methods to disclose the contents of insulation products to not less than 0.1 percent (1000 ppm):

1. A manufacturer's inventory that is published and publicly available that identifies all ingredients of the product by name and chemical abstract service registration number.

Exception: Materials defined as trade secret or intellectual property are permitted to withhold the name or chemical abstract service registration number where the role, amount and GreenScreen benchmark, as defined in GreenScreen v1.2, is disclosed.

- 2. The end use product has a published, complete Health Product Declaration with full disclosure of known hazards in compliance with the Health Product Declaration Open Standard.
- 3. The end product has been certified at the Cradle to Cradle v2 Basic Level or Cradle to Cradle v3 Bronze Level.
- 4. The end use product has a valid Declare label.
- 5. The end use product is fully disclosed in the Pharos Project Building Product Library.

Reason: From the 2012 IgCC:

**101.5 Intent.** This code is intended to safeguard the environment, public health, safety and general welfare through the establishment of requirements to reduce the negative impacts and increase the positive impacts of the built environment on the natural environment and building occupants. This code is not intended to abridge or supersede safety, health or environmental requirements under other applicable codes or ordinances.

In order to achieve the intent of the IgCC—to safeguard the environment, public health, safety and general welfare through requirements that reduce the negative and increase the positive impacts of the built environment—those impacts must be known and understood. That requires disclosure of the presence of all potentially harmful chemicals. This proposal is based on currently developed and accepted product and material disclosure protocols that require complete product content disclosure.

This disclosure requirement does not prohibit the use of any product or material. Rather, it requires disclosure of potentially harmful or hazardous chemicals or components to enable more fully informed decision-making on the part of designers, builders and building owners. The market is increasingly demanding information on the extent of products' lifecycle environmental and health impacts; from the acquisition of raw materials through production, distribution, use and ultimate disposal. A rapidly growing percentage of projects are requiring this information in specifications and project contracts.

Cost Impact: Will not increase the cost of construction

GG221-14:508 (NEW) #1-BARTELS420

# GG222-14

# 508.1 (New), Section 508 (New)

Proponent: Laura Bartels, GreenWeaver Inc., representing GreenWeaver Inc.; Dennis Murphy, representing U.S. Green Building Council California (dennis@usgbc-california.org); Megan Koehler (koehler@kmd-arch.com); Marjorie Smith, Siegel & Strain Architects, representing Siegel & Strain Architects (Msmith@siegelstrain.com); Suzanne Drake, Perkins+Will, representing Perkins+Will; Arlene Blum, representing Green Science Policy Institute; David Eisenberg, Development Center for Appropriate Technology, representing Development Center for Appropriate Technology (strawnet@gmail.com); Vytenis Babrauskas, representing Fire Science and Technology Inc. (vytob@doctorfire.com); Bill Walsh, representing Healthy Building Network; Tony Stefani, representing San Francisco Firefighters Cancer Prevention Foundation (stefanit@sbcglobal.net); Bonnie Tabb, International Living Future Institute, representing International Living Future Institutue; Kirk Teske, HKS, Inc., representing HKS, Inc.

### Add new text as follows:

# SECTION 508 INSULATION

<u>508.1 Surface-burning characteristics.</u> Foam plastic insulation shall comply with Section 2603.3 of the International *Building Code*.

**Exception:** Rigid foam plastic insulation board shall not be subject to flame spread or smoke developed requirements where installed below a concrete slab on grade that provides continuous separation from the interior of the building, or installed as belowgrade exterior foundation insulation, or installed in accordance with Section 1809.5 of the International Building Code. This foam plastic insulation shall be clearly labeled as such in addition to the requirements of Section 2603.2 of the International Building Code.

**Reason:** Where specific installations of foam plastic insulation pose no fire safety hazard in a building, there is no justification to require that insulation to meet flame spread and smoke developed criteria. The rigid foam plastic insulation in the applications delineated in this proposal present no fire risk. To the contrary, because specific chemicals as well as the general class of chemicals currently used to meet flame spread and smoke developed testing requirements in foam plastic insulation are known or suspected to pose human health and environmental risks, the current requirements increase a range of risks throughout the entire lifecycle of these materials while providing no fire safety benefit – which is the sole reason for requiring these fire performance criteria.

Flame spread and smoke developed requirements have led directly to the incorporation of halogenated flame retardant chemicals in all foam plastic insulation currently available in the U.S. Two key issues among the human and environmental health concerns related to these chemicals are the recognized negative health impacts to firefighters and emergency responders, and aquatic toxicity, which is a particular concern for these applications since the insulation is in contact with soil, and thus has a high likelihood of soil contamination. It is imperative to identify applications for which the use of these chemicals can be reduced or eliminated while maintaining fire safety.

This proposal neither requires changes in current practice nor precludes the use of flame-retarded foam insulation, but would allow manufacturers to meet the rapidly rising demand for foam plastic insulation without halogenated flame retardants. This is especially important for green building projects, which seek to meet stricter requirements for energy efficiency and human and ecological health, augmenting the traditional life-safety goals of the building codes. Growing awareness of the human and ecological health impacts of building materials is driving the rapid increase in market demand apparent in large and small architectural and engineering firms, their clients, home owners, and green building and product certification programs. This market demand for safer insulation is now blocked by current code provisions. This change would create the opportunity for more diversity in the market, encouraging the development and use of products that are safer for humans and the environment without any sacrifice in fire safety.

The labeling of rigid foam insulation to differentiate product lines is already widely done, as in the case of termite resistant and non-termite resistant foam. Any technical challenges to such labeling would be the responsibility of the manufacturers who choose to introduce foam insulation free of halogenated flame retardants.

This proposal represents a more complete risk assessment than current code as it incorporates a more accurate reflection of both actual fire risk and risks to public health, and fire fighter and emergency responders from the hundreds of tons of these persistent chemicals Introduced into the environment every year. Halogenated flame retardants are hazardous or potentially hazardous chemicals which are known to be persistent organic pollutants and global contaminants. Current replacements for the most widely used and recognized chemicals of greatest concern are of the same general class of chemicals and thus are likely to present similar risks (Babrauskas et al.,

2012).

### Substantiation:

Because the code already accepts that 1 inch (25 mm) or greater of concrete or masonry protects foam plastic from ignition in the same way as a thermal barrier which meets the criteria of NFPA 275- by preventing the energy of a fire from reaching the foam, the separation provided by a concrete slab-on-grade or foundation more than adequately protects the insulation. Specifically, NFPA 275 states that after 15 minutes of a post-flashover fire, the temperature at the interface of the thermal barrier and foam cannot exceed 121°C average with 163°C at one peak value thermocouple. This is substantially below the auto-ignition temperature of plastic foams, which are in excess of 400°C for polystyrene and polyurethane (Babrauskas, 2003). As stated in the Commentary, concrete or masonry also has these characteristics.

There is no evidence or history of fires or fire risk associated with foam plastic insulation used below concrete slabs or for foundation insulation.

HBCD and TCPP are added to foam plastics to meet flame spread and smoke developed requirements. 90% percent of HBCD and 86% of TCPP produced is used for building insulation (EC, 2008; Env Can, 2012; US EPA, 2010). Both chemicals are now widespread global contaminants (Covaci et al., 2006; Marvin et al., 2011; Van der Veen & de Boer, 2012). The presence of flame retardant chemicals can significantly increase the toxicity of fires when materials burn (Stec & Hull, 2011). Materials with flame retardants can produce greater amounts of carbon monoxide, smoke, and soot, compared to non-flame retardant materials (Babrauskas, 1992; Purser, 2000; Schnipper, Smith-Hansen, & Thomsen, 1995; Wichman, 2003). When HBCD burns, it produces dioxins, which are potentially carcinogenic (Birnbaum, Staskal, & Diliberto, 2003; Desmet, Schelfaut, & Sandra, 2005; Ebert & Bahadir, 2003). Firefighters have higher rates of cancers associated with dioxin exposure (IARC, 2010; LeMasters et al., 2006).

Canada and the European Union have scheduled HBCD to be phased out in the next 3-4 years (EC, 2011; Env Can, 2012). The US Environmental Protection Agency states that the chemical is

"...persistent in the environment, bioaccumulative in living organisms, and highly toxic to aquatic organisms."

and

"Human exposure is evidenced by the presence of HBCD in breast milk, adipose tissue, and blood, and it biomagnifies in the food chain. HBCD presents human health concerns based on animal test results indicating potential reproductive, developmental, and neurological effects. People may be exposed to HBCD from products and dust in the home and workplace, as well as its presence in the environment." (US EPA, 2012)

Less is known about TCPP but concerns include its persistence in the environment, human exposure, and the potential to cause cancer (Van der Veen & De Boer, 2012)Sweden uses the Eurocode classification system to rate the combustibility of building components including foam plastic insulation. Foam plastics are classified as combustible, and thus building codes specify how these materials can be used in fire safe ways, such as behind thermal barriers, concrete or masonry, and with other construction techniques (Blomqvist et al., 2011; Lassen et al., 2011; POPRC, 2011; Posner et al., 2010). Since non-flame retardant foam plastics have been used in Sweden, building fires and deaths from building fires have not increased, indicating that fire safety is maintained by the code mandated measures (Harrami & McIntyre, 2006; Lundqvist et al., 2008; Remberger et al., 2004).

From the 2012 IBC code and commentary:

**2603.4.1.1 Masonry** or **concrete construction.** A thermal barrier is not required for foam plastic installed in a masonry or concrete wall, floor or roof system where the foam plastic insulation is covered on each face by a minimum of 1-inch (25 mm) thickness of masonry or concrete.

**Commentary** No thermal barrier is required when 1 inch (25 mm) or more of masonry or concrete is placed between the foam plastic and interior of the building. The intent is to accept 1 inch (25 mm) of masonry or concrete as equal to (or better than) 1/2- inch (12.7 mm) gypsum wallboard. This condition can arise when foam plastics are installed either within a wall or on the exterior side of a masonry wall. Some common examples are when foam plastics are installed:

- In the cavity of a hollow masonry wall;
- As the core of a concrete-faced panel;
- On the exterior face of a masonry wall and covered with an exterior finish;
- · Within the cores of hollow masonry units; or
- Encapsulated within a minimum of 1-inch (25 mm) concrete or masonry wall, floor or roof system, such as in insulated tilt-up or pour-in-place concrete panels.

Note that the exterior surface would be required to comply with Section 2603.5. From the 2012 IgCC: **101.5 Intent.** This code is intended to safeguard the environment, public health, safety and general welfare through the establishment of requirements to reduce the negative impacts and increase the positive impacts of the built environment on the natural environment and building occupants. This code is not intended to abridge or supersede safety, health or environmental requirements under other applicable codes or ordinances.

And from the 2012 IBC code and commentary:

[A] 101.3 Intent. The purpose of this code is to establish the minimum requirements to safeguard the public health, safety and general welfare through structural strength, *means of egress* facilities, stability, sanitation, adequate light and ventilation, energy conservation, and safety to life and property from fire and other hazards attributed to the built environment and to provide safety to fire fighters and emergency responders during emergency operations.

**Commentary:** The intent of the code is to set forth regulations that establish the minimum acceptable level to safeguard public health, safety and welfare and to provide protection for fire fighters and emergency responders in building emergencies. The intent becomes important in the application of such sections as Sections 102, 104.11 and 114 as well as any enforcement-oriented interpretive action or judgment. Like any code, the written text is subject to interpretation. Interpretations should not be affected by economics or the potential impact on any party. The only considerations should be protection of public health, safety and welfare and emergency responder safety.

#### Bibliography:

Ahrens, M. (2011). Home structure fires. Quincy, MA: National Fire Protection Association.

Babrauskas, V. (1992). Plastics, part B, The effect of FR agents on polymer performance. In V. Babrauskas & S. J.

Grayson (Eds.), Heat release in fires (pp. 423-46). London: Elsevier Applied Science Publishers.

Babrauskas, V. (2003). *Ignition Handbook*. Issaqah, WA: Fire Science Publishers and Society of Fire Protection Engineers. Babrauskas, V., Lucas, D., Eisenberg, D., Singla, V., Dedeo, M., & Blum, A. (2012). Flame retardants in building insulation: a case for re-evaluating building codes. *Building Research & Information*, *40*(6), 738–755. doi:10.1080/09613218.2012.744533

Birnbaum, L. S., Staskal, D. F., & Diliberto, J. J. (2003). Health effects of polybrominated dibenzo-p-dioxins (PBDDs) and dibenzofurans

(PBDFs). Environment international, 29(6), 855-60. doi: 10.1016/S0160-4120(03)00106-5

Blomqvist, P., McNamee, M. S., & Thureson, P. (2011). Compilation of International Building Regulations (Fire) Relevant for EPS/XPS: SP Technical Note 2010:10, revised 2011-11-30. Borås, Sweden: SP Technical Institute.

Covaci, A., Gerecke, A. C., Law, R. J., Voorspoels, S., Kohler, M., Heeb, N. V, Leslie, H., et al. (2006).

Hexabromocyclododecanes

(HBCDs) in the environment and humans: a review. Environmental science & technology, 40(12), 3679-88.

Desmet, K., Schelfaut, M., & Sandra, P. (2005). Determination of bromophenols as dioxin precursors in combustion gases of fire retarded extruded polystyrene by sorptive sampling-capillary gas chromatography—mass spectrometry. *Journal of Chromatography A*, 1071(1-2), 125–129. doi:10.1016/j.chroma.2004.12.019

Ebert, J., & Bahadir, M. (2003). Formation of PBDD/F from flame-retarded plastic materials under thermal stress. Environment international, 29(6), 711–6. doi:10.1016/S0160-4120(03)00117-X

EC. (2008). European Union Risk Assessment Report: Tris (2-Chloro-1-methylethyl) phosphate TCPP. Luxembourg: European

Commission, Ireland Chemicals Policy and Services.

EC. (2011). Commission Regulation (EU) No 143/2011 of 17 February 2011. Official Journal of the European Union, L44(54), 2–6.

Env Can. (2012). Proposed Risk Management Measure for Hexabromocyclododecane (HBCD). Gatineau. Quebec: Environment Canada, Health Canada, Chemicals Management Division.

Harrami, O., & McIntyre, C. (2006). Fire and fire protection in homes and public buildings: An analysis of Swedish fire statistics.

Stockholm, Sweden: Swedish Chemicals Inspectorate (KEMI).

IARC. (2010). IARC Monographs on the Evaluation of Carcinogenic Risks to Humans: FIREFIGHTING. Lyon: International Agency for

Research on Cancer.

Lassen, C., Maag, J., Høibye, L., Vesterlykke, M., & Lundegaard, T. (2011). Alternatives to the use of flame retarded EPS in buildings.

Oslo, Norway: Norwegian Climate and Pollution Agency (KLIF) and COWI A/S.

LeMasters, G. K., Genaidy, A. M., Succop, P., Deddens, J., Sobeih, T., Barriera-Viruet, H., Dunning, K., et al. (2006). Cancer risk among firefighters: a review and meta-analysis of 32 studies. *Journal of occupational and environmental medicine / American College of Occupational and Environmental Medicine*, 48(11), 1189–202.

Lundqvist, M., McIntyre, C., & Hedman, U. (2008). The Swedish Rescue Services in Figures. Karlstad, Sweden: Swedish Civil

Contingencies Agency (MSB).

Marvin, C. H., Tomy, G. T., Armitage, J. M., Arnot, J. A., McCarty, L., Covaci, A., & Palace, V. (2011).

Hexabromocyclododecane: current understanding of chemistry, environmental fate and toxicology and implications for global management. *Environmental science & technology*, *45*(20), 8613–23.

POPRC. (2011). UNEP/POPS/POPRC.7/19/Add.1 Addendum: Risk management evaluation on

hexabromocyclododecane. Geneva, Switzerland: United Nations Environment Programme Persistent Organic Pollutants Review Committee.

Posner, S., Roos, S., & Olsson, E. (2010). Exploration of Management options for HBCD. Molndal, Sweden: Swerea IVF. Purser, D. A. (2000). The performance of fire retardants in relation to toxicity, toxic hazard, and risk in fires. In A. Grand & C. Wilking

(Eds.), Fire retardancy of polymeric materials. (pp. 449-99). New York: Marcel Dekker, Inc.

Remberger, M., Sternbeck, J., Palm, A., Kaj, L., Strömberg, K., & Brorström-Lundén, E. (2004). The environmental occurrence of hexabromocyclododecane in Sweden. *Chemosphere*, *54*(1), 9–21. doi:10.1016/S0045-6535(03)00758-6

Schnipper, A., Smith-Hansen, L., & Thomsen, E. S. (1995). Reduced combustion efficiency of chlorinated compounds, resulting in higher yields of carbon monoxide. *Fire and Materials*, 19(2), 61–64.

Stec, A.A., & Hull, T. R. (2011). Assessment of the fire toxicity of building insulation materials. *Energy and Buildings*, 43(2-3), 498–506. doi:10.1016/j.enbuild.2010.10.015

US EPA. (2010). Hexabromocyclododecane (HBCD) action Plan. US Environmental Protection Agency.

US EPA. (2012). Partnership on Flame Retardant Alternatives for Hexabromocyclododecane (HBCD). Retrieved December 16, 2012, from http://www.epa.gov/dfe/pubs/projects/hbcd/index.htm

Van der Veen, I., & De Boer, J. (2012). Phosphorus flame retardants: Properties, production, environmental occurrence, toxicity and analysis. *Chemosphere*, 88(10), 1119–53.

Wichman, I. S. (2003). Material flammability, combustion, toxicity and fire hazard in transportation. *Progress in Energy and* 

Combustion Science, 29(3), 247-299.

Links to the above research reports, and other supporting documentation are available for viewing and download at: <a href="http://saferinsulation.org/bibliography/">http://saferinsulation.org/bibliography/</a>.

Cost Impact: Will not increase the cost of construction.

GG222-14:508 (NEW) #2-BARTELS640

# GG223-14

Section 508 (New), 508.1 (New), Section 202 (New)

**Proponent:** Matthew Dobson, Vinyl Siding Institute, representing Vinyl Siding Institute (mdobson@vinylsiding.org)

Add new definition as follows:

# **SECTION 202 DEFINITIONS**

**FINISH BUILDING AREA.** Total square foot area of exterior walls, floors, and ceilings and interior walls, floors, and ceilings.

Add new text as follows:

## SECTION 508 DURABLE FINISHES

**508.1 Minimum area.** Not less than 55 percent of the total finish building area shall consist of materials or assemblies that do not require site-applied finishing or re-occurring finishing as a part of the maintenance process. Qualifying materials or assemblies shall exhibit a minimum finish life expectancy of 25 years.

**Reason:** This addition brings in a durability aspect to the code which is sorely missing. By requiring prefinished durable products both short and long term impacts on the environment are reduced. This concept is currently used in the National Green Building Standard and California Green Buildings Standards Code.

**Cost Impact:** Will not increase the cost of construction. Although it's hard to quantify the cost impact of this requirement depending on the material application, short term costs may vary, however long term maintenance costs could potentially go down with this change.

GG223-14:508 (NEW)-DOBSON973

# **GG224-14** A105.4, A105.4.1

Proponent: Martha VanGeem, representing self (martha.vangeem@gmail.com)

Add new text as follows:

# SECTION 508 BUILDING SERVICE LIFE PLAN

### Revise as follows:

A105.4-508.1 Building service life plan project electives. Projects seeking a building service life plan project elective shall comply with this section. The A building service life plan (BSLP) in accordance with Section 508.1.1 A105.4.1 shall be included in the construction documents.

**A105.4.1 \_Plan and components.** The building service life plan (BSLP) shall indicate the intended length in years of the design service life for the building as determined by the building owner or *registered design professional*, and shall include a maintenance, repair, and replacement schedule for each of the following components. The maintenance, repair and replacement schedule shall be based on manufacturer's reference service life data or other *approved* sources for the building components. The manufacturer's reference service life data or data from other *approved* sources shall be included in the documentation.

- 1. Structural elements and concealed materials and assemblies.
- 2. Material sand assemblies where replacement is cost prohibitive or impractical.
- 3. Major materials and assemblies that is replaceable.
- Roof coverings.
- 5. Mechanical, electrical and plumbing equipment and systems.
- 6. Site hardscape.

**Reason:** This proposal moves the Building Service Life Plan (BSLP) from project electives to a mandatory section in Chapter 5.

Building Service Life Planning (BSLP) is an important aspect of green building. It documents that life cycle thinking was used in the design process. It should be included as a mandatory requirement of the IgCC.

BSLP is not a new concept although the term may be unfamiliar. In new construction, most building owners examine initial costs and return on investment when considering a building project. In existing construction, most building owners evaluate the purchase of a new product in terms of the life cycle costs of the product relative to the length of time they expect to own the building. At a very fundamental level, that is Building Service Life Planning (BSLP).

BSLP involves consideration of the likely performance of the building under likely conditions over the whole of its life. BSLP is especially important for buildings designed and constructed to the IgCC because certain IgCC requirements may limit the kinds of materials or treatments that may be used for or applied to components.

BSLP practices have been refined over many years. The most comprehensive protocols for BSLP have been developed through ISO. ISO TC 59/SC14 on Design Life of Buildings has published/updated 10 standards on the topic.

- ISO 15686-1:2011 Buildings and constructed assets -- Service life planning -- Part 1: General principles and framework
- ISO 15686-2:2001 Buildings and constructed assets -- Service life planning -- Part 2: Service life prediction procedures
- ISO 15686-3:2002 Buildings and constructed assets -- Service life planning -- Part 3: Performance audits and reviews
- ISO 15686-5:2008 Buildings and constructed assets -- Service-life planning -- Part 5: Life-cycle costing
- ISO 15686-6:2004 Buildings and constructed assets -- Service life planning -- Part 6: Procedures for considering environmental impacts
- <u>ISO 15686-7:2006</u> Buildings and constructed assets -- Service life planning -- Part 7: Performance evaluation for feedback of service life data from practice
- ISO 15686-8:2008 Buildings and constructed assets -- Service-life planning -- Part 8: Reference service life and service-life estimation
- <u>ISO/TS 15686-9:2008</u> Buildings and constructed assets -- Service-life planning -- Part 9: Guidance on assessment of service-life data
- ISO 15686-10:2010 Buildings and constructed assets -- Service life planning -- Part
- 10: When to assess functional performance

Various other standards organizations have documents on the topic as well. The service life plan is similar in concept to Canadian Standards Associations (CSA) Standard S478, Guideline on Durability for Buildings, and ASHRAE 189.1 Section 10.3.2.3. Other organizations including BSI, BRE, and CEN also have documents on service life. Cost Impact: Will increase the cost of construction.

GG224-14:508-VANGEEM995

## GG225-14

202 (New), 302.1, 508.1 (New)

**Proponent:** Tom Marks, Stego Industries LLC, representing Stego Industries, LLC; Ryan Goodwin (ryangoodwin@stegoindustries.com)

#### Add new definition as follows:

### SECTION 202 DEFINITIONS

<u>CONTINUOUS PHYSICAL FOUNDATION TERMITE BARRIER.</u> An uninterrupted, non-chemical method of preventing ground termite infestation such as, but not limited to, aggregate barriers, stainless steel mesh, flashing, or plastic barriers.

### Revise as follows:

**302.1 Requirements determined by the jurisdiction.** The jurisdiction shall indicate the following information in Table 302.1 for inclusion in its code adopting ordinance:

- 1. The jurisdiction shall indicate whether requirements for residential buildings, as indicated in Exception 1 to Section 101.3, are applicable by selecting "Yes" or "No" in Table 302.1. Where "Yes" is selected, the provisions of ICC 700 shall apply and the remainder of this code shall not apply.
- 2. Where the jurisdiction requires enhanced energy performance for buildings designed on a performance basis, the jurisdiction shall indicate a zEPI of 46 or less in Table 302.1 for each occupancy required to have enhanced energy performance.
- 3. Where "Yes" or "No" boxes are provided, the jurisdiction shall check the box to indicate "Yes" where that section is to be enforced as a mandatory requirement in the jurisdiction, or "No" where that section is not to be enforced as a mandatory requirement in the jurisdiction.

TABLE 302.1
REQUIREMENTS DETERMINED BY THE JURISDICTION

Section	Section Title or Description and Directives	Jurisdictional Requirements					
CHA	CHAPTER 5. MATERIAL RESOURCE CONSERVATION AND EFFICIENCY						
503.1	Minimum percentage of waste material diverted from landfills	□50% □65% □75%					
<u>508.1</u>	<u>Termite barrier</u>	<u>□Yes</u>	□No				

<sup>(</sup>Portions of table not shown remain unchanged.)

### Add new text as follows:

## SECTION 508 TERMITE BARRIER

<u>508.1 Termite barrier.</u> Where this section is indicated to be applicable in Table 302.1, an approved continuous physical foundation termite barrier used with low toxicity treatment or without chemical treatment shall be installed in geographical areas that have subterranean termite infestation potential.

### Add new standard(s) as follows:

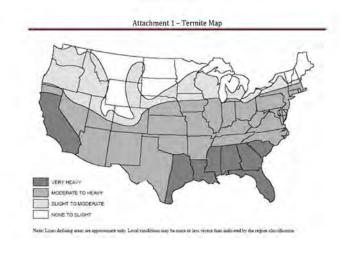
ICC 700 National Green Building Standard (NGBS) 2012 - Section 602.1.5 Termite Barrier

## LEED BD+C: Homes v4 - Sustainable Sites Credit 3 Nontoxic pest control

**Reason:** Each year subterranean termites cause billions of dollars in damage to homes and buildings throughout the United States. Although termite protection has been associated mostly with residential construction, commercial buildings are also susceptible to termite damage, especially in areas that are more prone to termite infestation. If not mitigated, termites will eat away at building materials which has the potential to cause serious structural damage and negatively affect the durability of the building and components.

Non-toxic, physical barriers for termites are already referenced in the NGBS and LEED v4 Homes Rating System. Thus, these non-chemical alternatives for preventing termite infestation are already identified within the industry as a more sustainable and safer means of constructing buildings, while also maintaining high levels of building performance.

This comment is meant to be included as a jurisdictional requirement to the IgCC. Some areas of the country are much more prone to termite infestation than others (see map below). Thus, individual jurisdictions should make the decision on whether termite control is necessary and if physical termite protection is an appropriate option.



Cost Impact: construction

Will increase the cost of

GG225-14: A105.8 (NEW)-MARKS633

# GG226-14 802.3

**Proponent:** Brenda Thompson, Clark County Development Services, Las Vegas, NV, representing SEHPCAC

#### Delete and substitute as follows:

**802.3** Air-handling system filters. Filter racks shall be designed to prevent airflow from bypassing filters. Access doors and panels provided for filter replacement shall be fitted with flexible seals to provide an effective seal between the doors and panels and the mating filter rack surfaces. Special tools shall not be required for opening access doors and panels. Filter access panels and doors shall not be obstructed.

802.3 Bypass pathways. Air handling equipment and HVAC equipment shall be designed and installed to limit the amount of airflow that bypasses the air filters. Channels, racks and other filter holding constructions that do not seal tightly to the filter frame by means of a friction fit shall provide a means to seal the filter frame to the filter holding construction. Where standard size filters are installed in banks of multiple filters, gaskets shall seal the gap between the frames of adjacent filters. As an alternative to gaskets, the frames of adjacent filters shall be compressed tightly together by means of spring elements that are built into the filter holding construction. Channels, racks and other filter holding constructions shall be sealed to the duct or housing of the HVAC equipment served by the filters. Filter access doors in ducts and HVAC equipment shall be designed to limit the amount of airflow that bypasses the filters. Field or shop fabricated spacers shall not be installed for the purpose of replacing the intended size filter with a smaller size filter. Gaskets and seals shall be accessible for repair, maintenance and replacement.

Reason: ASHRAE 189.1 has Section 8.3.1.3 c that addresses filter bypass. The IgCC address this important concern under Section 802.3. Text very similar to this proposed text was recently approved for 189.1 to clarify the intent. This proposed language updates the IgCC language to address concerns that were addressed by ASHRAE, but not IgCC, such as filters installed in banks (the third sentence in the proposal). High efficiency filters prevent air from flowing around the filters instead of through them. Bypass leakage can be substantial if the filters are not tightly sealed in the framework that holds them. Often installers fashion a sheet metal spacer to block off part of the filter holding construction area so as to allow a smaller filter to be installed because the correct filters may not be on hand or convenient. This practice increases the flow velocity through the filters, causes flow resistance and turbulence and results in a loss of efficiency of the air handler and the filters. Any gaskets used to seal filters must be resilient enough to consistently create a seal as filters are changed over the life of the system.

This proposal was submitted by the ICC Sustainability Energy and High Performance Code Action Committee (SEHPCAC). The SEHPCAC was established by the ICC Board of Directors to pursue opportunities to improve and enhance International Codes with regard to sustainability, energy and high performance as it relates to the built environment included, but not limited to, how these criteria relate to the International Green Construction Code (IgCC) and the International Energy Conservation Code (IECC). This includes both the technical aspects of the codes as well as the code content in terms of scope and application of referenced standards. In 2012 and 2013, the SEHPCAC has held six two-day open meetings and 50 workgroup calls, which included members of the SEHPCAC as well as any interested parties, to discuss and debate proposed changes and public comments. Related documentation and reports are posted on the SEHPCAC website at: http://www.iccsafe.org/cs/SEHPCAC/Pages/default.aspx.

Cost Impact: Will not increase the cost of construction.

GG226-14:802.3-THOMPSON354

# **GG227-14**

## 803.1.1, 1003.2.2

Proponent: Charles Withers, representing The National Board (cwithers@nationalboard.org)

### Revise as follows:

**803.1.1 Duct openings.** Duct and other related air distribution component openings shall be covered with tape, plastic, sheet metal or shall be closed by an *approved* method to reduce the amount of dust and debris that collects in the system from the time of rough-in installation and until startup of the heating and cooling equipment. Dust and debris shall be cleaned from duct openings prior to system flush out, <u>startup</u> and building occupancy.

**1003.2.2 Heating, ventilating and air-conditioning.** Heating, ventilating and air-conditioning systems and equipment shall be in accordance with the following:

1. Time clock and automatic time switch controls that can turn systems off and on according to building occupancy requirements shall be provided and connected to the following HVAC equipment: chillers and other space-cooling equipment, chilled water pumps, boilers and other space-heating devices, hot water pumps, heat exchanger circulation pumps, supply fans, return fans, and exhaust fans. Where occupant override is provided, it shall be designed with a timer to automatically revert to time clock and automatic time switch controls in not longer than 12 hours.

**Exception:** A time clock or automatic time switch controls shall not be required for spaces where any of the following conditions exist:

- 1. A time clock is not required by Section C403.2.4.3 of the *International Energy Conservation Code*.
- 2. There is 24-hour occupancy materials with special atmospheric requirements dependent on 24-hour space conditioning.
- 3. A majority of the areas of the building served by the system are under setback thermostat control.
- 4. Manufacturer's specifications stipulate that the system must not be shut off.
- 2. Functional outside air economizers shall be provided on all cooling systems of more than  $4^1/_2$  tons total cooling capability, 54,000 Btu/h, or more than 1800 cfm (9.144 m  $^{1}/_{8}$  @ m ) air flow, provided manufacturer's guidelines are available for adding the economizer to the existing system.

**Exception:** An outside air economizer shall not be required for buildings or special uses where 100 percent outside air for ventilation is required or where any of the following conditions exist:

- 1. Section C403.3.1 of the *International Energy Conservation Code* would not require an economizer.
- 2. The existing system has a water-based economizer.
- 3. The existing system does not have an outside air intake.
- 4. Special economizer operations such as, but not limited to, carefully controlled humidity would require more energy use than is conserved.
- 5. There is insufficient space to install necessary equipment.
- 6. Installation of an economizer would require major modifications to the building's life safety system.
- 7. The existing system is a multi-zone system where the same intake air is used at the same time for either heating or cooling in different parts of the building.

3. HVAC piping and ducts, including those located above suspended ceilings, shall comply with Sections 606.3 and 606.4.

**Exceptions:** Additional insulation shall not be required for piping where any of the following conditions exist:

- Additional insulation shall not be required for piping where any of the following conditions exist:
  - 1.1. It is located within HVAC equipment;
  - 1.2. It is located within conditioned space that conveys fluids between 60°F (15.6°C) and 105°F (40.6°C);
  - 1.3. Piping that is already insulated and the insulation is in good condition; or
- 2. Where HVAC ducts and piping are installed in a building cavity or interstitial framing space of insufficient width to accommodate the duct or pipe and the insulation required by Section 606.3 and Table 606.4, the insulation thickness shall be permitted to have the maximum thickness that the wall can accommodate, but shall not be less than <sup>1</sup>/ -inch (12.7 mm) thick.
- 4. Where central heat is intended to be replaced with individual electric space heaters, the application for the electrical permit shall include documentation demonstrating that the new electric heaters will not consume more energy than the existing nonelectric heaters.
- 5. Boiler systems shall have been cleaned and tuned within one year prior to the alteration. Boilers shall be equipped with an outdoor air lock-out thermostat or a temperature reset control
- 6. <u>Boilers shall comply with the control and safety device requirements of the International Mechanical Code.</u>
- 7. Chillers shall be equipped with an outdoor air lockout thermostat and chilled water reset control.
- 8. A maximum 5-year phase out plan shall be provided for buildings with existing systems that use CFC-based refrigerants.
- 9. Where mechanical and electrical systems and equipment are joined with microprocessors that communicate with each other or to a computer, a properly integrated building automation system shall be installed to optimize energy, operations, and indoor comfort. The building automation system shall:
  - 9.1. Allow the owner to set up schedules of operation for the equipment and provide equipment optimal start with adaptive learning;
  - 9.2. Provide trim and respond capabilities based on zone demand;
  - 9.3. Offer the ability to monitor energy usage, including the ability to meter electric, gas, water, steam, hot water, chilled water, and fuel oil services;
  - 9.4. Offer economizing based on enthalpy calculation and/or CO<sub>2 set</sub> point control;
  - 9.5. Offer load shedding when power companies are at peak demand and need; and
  - 9.6. Offer the ability to send alarms to alert building owner, manager, or operator when problems occur due to system failures.

Reason: Proposed changes will clarify requirements and add understanding for better efficiency and safety.

Cost Impact: Will not increase the cost of construction

GG227-14:803.1.1-WITHERS1019

# GG228-14 803.3

Proponent: Hope Medina, representing Cherry Hills Village (hmedina@coloradocode.net)

**Delete without substitution:** 

**803.3 Environmental tobacco smoke control.** Smoking shall not be allowed inside of buildings. Any exterior designated smoking areas shall be located not less than 25 ft (7.5 m) away from building entrances, outdoor air intakes, and operable windows.

**Reason:** The IgCC will have commercial buildings with R occupancies involved. How is this requirement being enforced in situations where a resident who owns a condo in a four story building chooses to smoke in their own home? Most code officials do not have any enforceable power to regulate these provisions in any situation whether an R occupancy is involved or not. Federal buildings have smoking regulations, and many states and local jurisdictions now have regulations on where smoking is permitted outside of commercial buildings. This should be left to them to regulate.

Cost Impact: Will not increase the cost of construction.

GG228-14:803.3-MEDINA1175

# GG229-14 803.4

**Proponent:** Brenda Thompson, Clark County Development Services, Las Vegas, NV, representing SEHPCAC

#### Revise as follows:

**803.4 Isolation of pollutant sources.** The isolation of pollutant sources related to print, copy and janitorial rooms, garages and hangars shall be in accordance with Section 803.4.1.

**Reason:** Section 803.4 refers to Section 803.4.1 for requirements related to "garages and hangars." There are no requirements, however, for garages and hangars in Section 803.4.1. This language is a remnant from past editions of the code and is no longer relevant.

This proposal was submitted by the ICC Sustainability Energy and High Performance Code Action Committee (SEHPCAC). The SEHPCAC was established by the ICC Board of Directors to pursue opportunities to improve and enhance International Codes with regard to sustainability, energy and high performance as it relates to the built environment included, but not limited to, how these criteria relate to the International Green Construction Code (IgCC) and the International Energy Conservation Code (IECC). This includes both the technical aspects of the codes as well as the code content in terms of scope and application of referenced standards. In 2012 and 2013, the SEHPCAC has held six two-day open meetings and 50 workgroup calls, which included members of the SEHPCAC as well as any interested parties, to discuss and debate proposed changes and public comments. Related SEHPCAC documentation and reports are posted on the website http://www.iccsafe.org/cs/SEHPCAC/Pages/default.aspx.

Cost Impact: Will not increase the cost of construction

GG229-14:803.4-THOMPSON353

# **GG230-14** 804.1.1

**Proponent:** Don Denton, representing self (ventfree@comcast.net)

### Revise as follows:

**804.1 Fireplaces and appliances.** Where located within buildings, fireplaces, <u>and</u> solid fuel-burning appliances, <u>vented decorative gas</u> appliances, vented gas fireplace heaters and decorative gas appliances for installation in fireplaces shall comply with Sections 804.1.1 through 804.1.3. <u>Unvented room heaters and unvented decorative appliances</u>, including alcohol burning, shall be prohibited.

**804.1.1 Venting and combustion air.** Fireplaces and solid\_fuel-burning appliances shall be vented to the outdoors and shall be provided with combustion air provided from the outdoors in accordance with the International *Mechanical Code* and the International *Fuel Gas Code*. Solid-fuel-burning fireplaces shall be provided with a means to tightly close off the chimney flue and combustion air openings when the fireplace is not in use.

**Reason:** Acceptance of this code change proposal would eliminate the requirement for all gas appliances to be vented to the outdoors, and it would allow unvented room heaters and unvented decorative appliances. Once the text is changed to allow unvented gas appliances, the text of the remaining subsections deals only with solid-fuel appliances and fireplaces. Section 804.1.1 disallowed unvented appliances by requiring all appliances to be vented to the outdoors, but as revised, unvented appliances would be allowed and all other types of gas-fired appliances would still be required to be vented by the IFGC. It is unnecessary for the IgCC to require appliances to be vented because that is already required by the IMC and IFGC. The IFGC allows unvented appliances that comply with ANSI Z21.11.2. As revised, the IgCC text will require that fireplaces and solid fuel appliances be efficient and minimize building air infiltration, consistent with the original intent.

Unvented room heaters and unvented decorative appliances are listed to the same stringent national product standard, ANSI Z21.11.2. Two primary criteria exist for these products to be considered green: first, their energy efficiency, and second, their impact on indoor air quality.

When considered from a site or point-of-use standpoint, unvented room heaters and invented decorative appliances are more energy efficient than any gas, wood or biomass appliance allowed by the IgCC. When considered from a source or fuel origination standpoint, unvented room heaters and unvented decorative appliances are more energy efficient than any electric appliance allowed by the IgCC. The code should not disallow the most energy efficient supplemental heating products available to architects, contractors, and homeowners.

Unvented room heaters and unvented decorative appliances meet nationally recognized indoor air quality guidelines of the federal government. Compliance of these supplemental heating products with the national guidelines has been repeatedly confirmed by peer-reviewed research of Gas Research Institute, American Gas Association Research, and the renowned Arthur D. LIttle; by Risksciences, a toxicology firm; and, by Wilson Environmental, an indoor air quality firm.

Unvented heaters and unvented decorative appliances are green in considering the key criteria of energy efficiency and indoor air quality. They clearly merit inclusion in the IgCC.

Cost Impact: Will not increase the cost of construction. Unvented gas heating products not only provide users and installers with lower cost of purchase and installation, but also reduced utility bills resulting from energy savings.

GG230-14:804.1-DENTON726

# GG231-14 804.1. 804.1.1

**Proponent:** Bruce Swiecicki, representing National Propane Gas Association (bswiecicki@npga.org)

#### Revise as follows:

**804.1 Fireplaces and appliances.** Where located within buildings, fireplaces, solid fuel-burning appliances, vented decorative gas appliances, vented gas fireplace heaters and decorative gas appliances for installation in fireplaces shall comply with the *International Mechanical Code*, the *International Fuel Gas Code* and Sections 804.1.1 through 804.1.3. Unvented room heaters and unvented decorative appliances, including alcohol burning, shall be prohibited.

**804.1.1 Venting and combustion air.** Fireplaces and <u>solid</u> fuel-burning appliances <u>shall be vented</u> to the outdoors and shall be provided with combustion air provided from the outdoors in accordance with the *International Mechanical Code* and the *International Fuel Gas Code*. Solid fuel burning Fireplaces shall be provided with a means to tightly close off the chimney flue and combustion air openings when the fireplace is not in use.

**Reason:** Unvented gas heaters include both room heaters and several types of hearth products--all listed to the same stringent ANSI safety performance standard, Z21.11.2. Two primary criteria exist for these products to be considered green: first, their energy efficiency performance and second, their impact on indoor air quality.

When considered from a site or point-of-use standpoint, unvented heaters and hearth products are more energy efficient than any gas, wood or biomass appliance allowed by the IgCC. When considered from a "source energy" standpoint, unvented heaters and hearth products are more energy efficient than any electric appliance allowed by the IgCC. The code should not disallow the most energy efficient heating appliance available to architects, contractors, and owners

Unvented heaters and hearth products meet nationally recognized indoor air quality guidelines of the federal government. Compliance of these products with the national guidelines has been repeatedly confirmed by peer-reviewed research such as that performed by the University of Illinois.

Unvented heaters and hearth products are green from the code's key criteria of energy efficiency and indoor air quality. They clearly should not be excluded for use by the IGCC.

The proposed change to 804.1.1 is needed because the definition of "FIREPLACE" in Chapter 2 is limited to solid-fuel burning equipment. There is no need for the modifier "solid fuel burning" because it begs the question of what other types of fireplaces there may be.

### Bibliography:

Final Report on Combustion Product Concentrations of Unvented Gas Fireplaces Jeffrey R. Gordon Paul W. Francisco William B. Rose 2008

Cost Impact: Will not increase the cost of construction.

GG231-14:804.1-SWIECICKI1089

# **GG232-14**

#### 804.1.3

Proponent: Lisa Reiheld, representing CSA Group (lisa.reiheld@csagroup.org)

#### Revise as follows:

**804.1.3 Biomass appliances.** Biomass fireplaces, stoves and inserts shall be listed and labeled in accordance with ASTM E 1509, CSA B415.1 or UL 1482. Biomass furnaces shall be listed and labeled in accordance with CSA B366.1 or UL 391. Biomass boilers shall be listed and labeled in accordance with CSA B366.1 or UL 2523.

#### Add new standard(s) as follows:

#### **CSA**

CSA B415.1 Performance testing of solid-fuel burning heating appliances

**Reason:** This adds a reference to CSA B415.1 "Performance testing of solid-fuel burning heating appliances" which is equivalent standard to ASTM E1509 and UL 1482.

Cost Impact: Will not increase the cost of construction

**Analysis:** A review of the standard proposed for inclusion in the code, CSA B415.1-10 with regard to the ICC criteria for referenced standards (Section 3.6 of CP#28), will be posted on the ICC website on or before April 1, 2014.

GG232-14:804.1.3-REIHELD1217

# GG233-14

804.2

**Proponent:** John Williams, CBO, Chair, representing ICC Adhoc Health Care Committee (AHC@iccsafe.org)

#### Revise as follows:

**804.2 Post-construction, pre-occupancy baseline IAQ testing.** Where this section is indicated to be applicable in Table 302.1, and after all interior finishes are installed, the building shall be tested for indoor air quality and the testing results shall indicate that the levels of VOCs meet the levels detailed in Table 804.2 using testing protocols in accordance with ASTM D 6196, ASTM D 5466, ASTM D 5197, ASTM D 6345, and ISO 7708. Test samples shall be taken in not less than one location in each 25,000 square feet (1860 m ) of floor area or in each contiguous floor area.

#### **Exceptions:**

- 1. Group F, H, I-2, S and U occupancies shall not be required to comply with this section.
- 2. A building shall not be required to be tested where a similarly designed and constructed building as determined by the *code official*, for the same owner or tenant, has been tested for indoor air quality and the testing results indicate that the level of VOCs meet the levels detailed in Table 804.2.
- 3. Where the building indoor environment does not meet the concentration limits in Table 804.2 and the tenant does not address the air quality issue by mitigation and retesting, the building shall be flushed-out by supplying continuous ventilation with all air-handling units at their maximum outdoor air rate for at least 14 days while maintaining an internal temperature of at least 60°F (15.6°C), and relative humidity not higher than 60 percent. Occupancy shall be permitted to start 7 days after start of the flush-out, provided that the flush-out continues for the full 14 days.

**Reason:** In an acute health care setting, indoor air quality is addressed by a more rigorous clinical standard, typically ASHRAE 170. State licensure rules typically require a much higher ventilation rate in hospital, in some rooms as much as 20 air changes per hour. These systems are required to go through a commissioning process and are fully operational for extended periods as a facility trains staff, stocks the facility and prepares for seeing patients. Healthcare facilities undergo a significant amount of renovation on a regular basis. As written this test could be applied to every small renovation, diagnostic equipment change or minor improvement. This would have significant cost impact on these facilities.

This proposal is submitted by the ICC Ad Hoc Committee for Healthcare (AHC). The AHC was established by the ICC Board of Directors to evaluate and assess contemporary code issues relating to hospitals and ambulatory healthcare facilities. The AHC is composed of building code officials, fire code officials, hospital facility engineers, and state healthcare enforcement representatives. The goals of the committee are to ensure that the ICC family of codes appropriately addresses the fire and life safety concerns of a highly specialized and rapidly evolving healthcare delivery system. This process is part of a joint effort between ICC and the American Society for Healthcare Engineering (ASHE), a subsidiary of the American Hospital Association, to eliminate duplication and conflicts in healthcare regulation. Since its inception in April, 2011, the AHC has held 11 open meetings and over 162 workgroup calls which included members of the AHC as well as any interested party to discuss and debate the proposed changes. All meeting materials and reports are posted on the AHC website at: http://www.iccsafe.org/cs/AHC/Pages/default.aspx.

Cost Impact: Will not increase the cost of construction.

GG233-14: 804.2-PAARLBERG659

# GG 234-14 804.2

**Proponent:** Brenda Thompson, Clark County Development Services, Las Vegas, NV, representing Chair, Sustainability, Energy and High Performance Code Action Committee (SEHPCAC) (SEHPCAC@iccsafe.org)

#### Revise as follows:

804.2 Post-construction, pre-occupancy baseline IAQ testing. Where this section is indicated to be applicable in Table 302.1, and after all interior finishes are installed, the building shall be tested for indoor air quality. and The testing results shall indicate that the summed concentration of all of the individual volatile organic compounds, also known as total volatile organic compounds, including tentatively identified compounds, expressed as a toluene equivalent value using testing protocols in accordance with ASTM Methods D 6196, D 5466, or other approved methods, do not exceed 500 micrograms per cubic meter of air above outdoor concentrations. Where detected in the indoor total volatile organic compound samples, the concentrations for the individual volatile organic compounds shall not exceed the amounts indicated in Table 804.2, after correction for outdoor levels. Formaldehyde shall be tested using testing protocols in accordance with ASTM Method D 5197, or other approved methods. The formaldehyde levels shall not exceed 27 parts per billion above outdoor concentrations. levels of VOCs meet the levels detailed in Table 804.2 using testing protocols in accordance with ASTM D 6196, ASTM D 5466, ASTM D 5197, ASTM D6345, and ISO 7708. Test samples shall be taken in not less than one location in each 25,000 square feet (1860 m2) of floor area or in each contiguous floor area. Test samples shall be taken in not less than two outdoor areas near outdoor air intakes. Test samples shall be collected over a time period of not less than 4 hours.

#### **Exceptions:**

- 1. Group F, H, S and U occupancies shall not be required to comply with this section.
- 2. A building shall not be required to be tested where a similarly designed and constructed building as determined by the *code official*, for the same owner or tenant, has been tested for indoor air quality and the testing results indicate that the level of VOCs meet the levels detailed in Table 804.2.
- 3. Where the building indoor environment does not meet the concentration limits in Table 804.2 and the tenant does not address the air quality issue by mitigation and retesting, the building shall be flushed-out by supplying continuous ventilation with all air-handling units at their maximum outdoor air rate for at least 14 days while maintaining an internal temperature of at least 60°F (15.6°C), and relative humidity not higher than 60 percent. Occupancy shall be permitted to start 7 days after start of the flush-out, provided that the flush-out continues for the full 14 days.

# TABLE 804.2 MAXIMUM CONCENTRATION OF INDOOR AIR POLLUTANTS $^{\underline{b}}$

MAXIMUM CONCENTRATION OF AIR POLLUTANTS RELEVANT TO IAQ	MAXIMUM CONCENTRATION, ug/m <sup>3</sup> - (unless otherwise noted)
1-Methyl-2-pyrrolidinone	160
1,1,1-Trichloroethane	1000
1,3-Butadiene	20

1,4-Dichlorobenzene	800
1,4-Dioxane	3000
2-Ethylhexanoic acid	25
2-Propanol	<del>7000</del>
а	
4-Phenylcyclohexene (4-PCH)	2.5
Acetaldehyde	140
Acrylonitrile	5
Benzene	60
t-Butyl methyl ether	<del>8000</del>
Caprolactam	100
Carbon disulfide	800
Carbon monoxide	9 ppm and no greater than 2 ppm above outdoor levels
Carbon tetrachloride	40
Chlorobenzene	<del>1000</del>
Chloroform	300
Dichloromethane	400
Ethylbenzene	2000
Ethylene glycol	400
<del>Formaldehyde</del>	<del>27</del>
n-Hexane	7000
Naphthalene	9
Nonanal a	13
Octanal a	7.2
Particulates (PM 2.5)	<del>35 (24-hr)</del>
<del>Particulates (PM 10)</del>	<del>150 (24-hr)</del>
Phenol	200
Styrene	900
Tetrachloroethene	35
Toluene	300
Total volatile organic compounds (TVOC)	<del>500</del>
Trichloroethene	600
Xylene isomers	700

a. This chemical has a limit only where carpets and fabrics with styrene butadiene rubber (SBR) latex backing material are installed as part of the base building systems.

 $ug/m^3 = micrograms per cubic meter ppm = parts per million$ 

Reason: This proposal was submitted by the ICC Sustainability Energy and High Performance Code Action

b. The concentrations in the Table are to be applied after outdoor levels of these compounds are subtracted from the indoor levels.

Committee (SEHPCAC). The SEHPCAC was established by the ICC Board of Directors to pursue opportunities to improve and enhance International Codes with regard to sustainability, energy and high performance as it relates to the built environment included, but not limited to, how these criteria relate to the International Green Construction Code (IgCC) and the International Energy Conservation Code (IECC). This includes both the technical aspects of the codes as well as the code content in terms of scope and application of referenced standards. In 2012 and 2013, the SEHPCAC has held six two-day open meetings and 50 workgroup calls, which included members of the SEHPCAC as well as any interested parties, to discuss and debate proposed changes and public comments. Related documentation and reports are posted on the SEHPCAC website at: <a href="http://www.iccsafe.org/cs/SEHPCAC/Pages/default.aspx">http://www.iccsafe.org/cs/SEHPCAC/Pages/default.aspx</a>.

Tentatively identified compounds (TICs) and the use of toluene for determining a TVOC equivalent concentration for the VOCs detected is referenced in Section 3.9.4 of the California "Standard Method For The Testing And Evaluation Of Volatile Organic Chemical Emissions From Indoor Sources Using Environmental Chambers Version 1.1 - California Specification 01350. - Feb. 2010" which is also identified in Section 806 of this Code. These criteria are common aspects of the methods used by IAQ professionals for determining indoor Total VOC concentrations.

The ASTM methods described are not commonly used by air sampling/IAQ professionals so "or equivalents" was added so that the methods that are used (EPA TO-15 and TO-17) wouldn't be excluded.

Since those who construct buildings have no control over the outdoor air why should they be held accountable for its contribution to indoor air pollution? As such, the 500 micrograms per cubic meter TVOC maximum should be for what is due to indoor air contaminants over which contractors can have control. Outdoor air levels should be subtracted from the Total VOC levels found indoors. This approach is supported in "Testing for Indoor Air Quality, Baseline IAQ, and Materials Division 1 Table 3.1 of the EPA specification titled Section

01445" and "Section 01 81 09 - testing for indoor air quality".

The VOCs in Table 804.2, when identified by the TVOC test described in the text, will have their concentrations compared to those in the Table and they should not exceed those levels. This is to help insure that particularly hazardous VOCs are not above levels of concern even though the TVOC levels may have met the 500 ug/m<sup>3</sup> criteria.

Formaldehyde is called out separately because it requires a different collection and analysis method and it is of particular concern regarding IAQ. Its evaluation would help determine whether low or no formaldehyde emitting products were actually used in the project.

The four hour minimal sampling time is provided so that sampling times will not be so short as to give results with too high a detection limit making them useless for comparison to the criteria specified. This time limit has been a part of LEED for many years.

#### Table 804.2

"Indoor" and the b. note below the Table are added to clarify that the compounds and maximum concentrations are for indoors. Correcting for outdoor levels has been discussed previously.

"Unless otherwise noted" was eliminated because it no longer applies if the changes are made as proposed.

Compounds with maximum concentrations above 500 ug/m were removed because the 500 ug/m3 maximum concentration for TVOCs would already be exceeded if these levels were present. The TVOC measurement makes evaluating these compounds unnecessary.

PM10 and PM2.5 are eliminated because they are not VOCs and they are EPA outdoor air standards which are not applicable to indoor air quality (my professional opinion). A building being tested after construction and before occupancy should not have these particles in the air unless they were due to the outdoors (discussed previously) or due to occupants disturbing or generating the particles which should not be the case. Particles would come from occupant activities, poor filtration of the particles generated by indoor activities, the outdoors, and/or from poor housekeeping. None of these things are the responsibility of the builder except for the filtration which should be evaluated in the commissioning phase and be an on-going maintenance issue. A better determinate would be visible dust which would be an unacceptable condition for the new occupants and would be a punch list item to be corrected.

Carbon monoxide is eliminated because it is not a VOC and it is not a building material emission product. It is associated with combustion which may be related to use issues but not construction issues, especially when construction is supposed to be complete.

The meanings of ug/m<sup>3</sup> and ppm were added to the end of the table for clarification.

This proposal was submitted by the ICC Sustainability Energy and High Performance Code Action Committee (SEHPCAC). The SEHPCAC was established by the ICC Board of Directors to pursue opportunities to improve and enhance International Codes with regard to sustainability, energy and high performance as it relates to the built environment included, but not limited to, how these criteria relate to the International Green Construction Code (IgCC) and the International Energy Conservation Code (IECC). This includes both the technical aspects of the codes as well as the code content in terms of scope and application of referenced standards. In 2012 and 2013, the SEHPCAC has held six two-day open meetings and 50 workgroup calls, which included members of the SEHPCAC as well as any interested parties, to discuss and debate proposed changes and public comments. Related documentation and reports are posted on the SEHPCAC website at: http://www.iccsafe.org/cs/SEHPCAC/Pages/default.aspx.

Cost Impact: Will not increase the cost of construction.

GG 234-14: 804.2-THOMPSON1243

# GG235-14

202 (New), 804.3 (New), Table 804.3 (New)

**Proponent:** David Kapturowski, representing American Association of Radon Scientists and Technologists (dave@spruce.com)

#### Add new text as follows:

804.3 Radon Testing Where a building site indicates a potential for elevated indoor <u>radon</u> concentrations, as shown by the United States Environmental Protection Agency zones 1 and 2 in Figure 804.3 or from the United States Environmental Protection Agency <u>radon</u> potential by county listing in Table 804.3, <u>radon</u> testing shall be performed prior to occupancy of the building. Such testing shall be performed by a <u>qualified radon</u> measurement professional. Where state or local jurisdictions have published radon potential data, such data shall supersede the information in Figure 804.3 and Table 804.3. Indoor radon levels shall not exceed the United States Environmental Protection Agency Radon Action Level of 4 pCi/L.

# TABLE 804.3 EPA Radon Zones by County

ALABAMA	ALASKA	Zone 2	Gilpin	New Haven
Zone 1	Zone 2	Alameda	Grand	New London
Calhoun	Anchorage Municipality	Alpine	Gunnison	-
<u>Clay</u>	Dillingham Census	<u>Amador</u>	<u>Huerfano</u>	Zone 2
	<u>Area</u>			
<u>Cleburne</u>	Fairbanks North Star	<u>Calaveras</u>	<u>Jackson</u>	<u>Litchfield</u>
<u>Colbert</u>	<u>Borough</u>	Contra Costa	<u>Jefferson</u>	<u>Tolland</u>
<u>Coosa</u>	Kenai Peninsula	El Dorado	<u>Kiowa</u>	<u>Windham</u>
<u>Franklin</u>	<u>Borough</u>	<u>Fresno</u>	Kit Carson	
<u>Jackson</u>	Matanuska-Susitna	<u>Inyo</u>	<u>La Plata</u>	DELAWARE
<u>Lauderdale</u>	<u>Borough</u>	<u>Kern</u>	<u>Larimer</u>	Zone 2
<u>Lawrence</u>	Southeast Fairbanks	Los Angeles	Las Animas	New Castle
Limestone	Census Area	<u>Madera</u>	<u>Lincoln</u>	
<u>Madison</u>		<u>Mariposa</u>	<u>Logan</u>	FLORIDA
<u>Morgan</u>	ARIZONA	<u>Mono</u>	<u>Mesa</u>	Zone 2
<u>Talladega</u>	Zone 2	<u>Monterey</u>	<u>Moffat</u>	Alachua
	<u>Apache</u>	<u>Nevada</u>	<u>Montezuma</u>	<u>Citrus</u>
Zone 2	<u>Cochise</u>	<u>Placer</u>	<u>Montrose</u>	<u>Columbia</u>
<u>Autauga</u>	<u>Coconino</u>	<u>Plumas</u>	<u>Morgan</u>	<u>Hillsborough</u>
<u>Barbour</u>	<u>Gila</u>	<u>Riverside</u>	<u>Otero</u>	<u>Leon</u>
<u>Bibb</u>	<u>Graham</u>	San Benito	<u>Ouray</u>	<u>Marion</u>
<u>Blount</u>	<u>Greenlee</u>	San Bernardino	<u>Park</u>	Miami-Dade
<u>Bullock</u>	<u>La Paz</u>	San Francisco	<u>Phillips</u>	<u>Polk</u>
<u>Cherokee</u>	<u>Maricopa</u>	San Luis Obispo	<u>Pitkin</u>	<u>Union</u>
<u>Chilton</u>	<u>Mohave</u>	San Mateo	<u>Prowers</u>	
<u>Cullman</u>	<u>Navajo</u>	Santa Clara	<u>Pueblo</u>	GEORGIA
<u>Dallas</u>	<u>Pima</u>	Santa Cruz	Rio Blanco	Zone 1
<u>DeKalb</u>	<u>Pinal</u>	<u>Sierra</u>	San Miguel	<u>Cobb</u>
<u>Elmore</u>	Santa Cruz	<u>Tulare</u>	<u>Sedgwick</u>	<u>DeKalb</u>

Etowah	<u>Yavapai</u>	Tuolumne	Summit	Fulton
Fayette	Yuma	Yuba	Teller	Gwinnett
Greene			Washington	
Hale	ARKANSAS	COLORADO	Weld	Zone 2
Jefferson	Zone 2	Zone 1	Yuma	Banks
Lamar	Baxter	Adams		Barrow
Lee	Benton	Arapahoe	Zone 2	Bartow
Lowndes	Boone	Baca	Alamosa	Butts
Macon	Carroll	Bent	Archuleta	Carroll
Marion	Fulton	Boulder	Conejos	Catoosa
Marshall	Garland	Broomfield	Costilla	Cherokee
Montgomery	Independence	Chaffee	Eagle	Clarke
Perry	Izard	Cheyenne	Hinsdale	Clayton
Pickens	Marion	Clear Creek	Lake	Coweta
Randolph	Montgomery	Crowley	Mineral	Dawson
Russell	Randolph	Custer	Rio Grande	Douglas
Shelby	Searcy	Delta	Routt	Elbert
St Clair	Sharp	Denver	Saguache	Fannin
Sumter	Stone	Dolores	San Juan	Fayette
Tuscaloosa		Douglas		Floyd
Walker	CALIFORNIA	El Paso	CONNECTICUT	Forsyth
Winston	Zone 1	Elbert	Zone 1	Franklin
	Santa Barbara	Fremont	Fairfield	Gilmer
	<u>Ventura</u>	Garfield	Middlesex	Greene
<u>Habersham</u>	<u>ldaho</u>	<u>Jersey</u>	<u>Hardin</u>	<u>Hendricks</u>
<u>Hall</u>	Kootenai	Jo Daviess	<u>Jackson</u>	<u>Henry</u>
<u>Haralson</u>	<u>Latah</u>	<u>Kane</u>	<u>Jasper</u>	<u>Howard</u>
<u>Harris</u>	<u>Lemhi</u>	<u>Kendall</u>	<u>Jefferson</u>	<u>Huntington</u>
<u>Hart</u>	<u>Shoshone</u>	Knox	<u>Johnson</u>	Jay
<u>Heard</u>	<u>Valley</u>	<u>LaSalle</u>	<u>Kankakee</u>	<u>Jennings</u>
<u>Henry</u>		<u>Lee</u>	<u>Lake</u>	<u>Johnson</u>
<u>Jackson</u>	Zone 2	Livingston	Lawrence	Kosciusko
<u>Jasper</u>	<u>Ada</u>	<u>Logan</u>	<u>Macoupin</u>	<u>LaGrange</u>
<u>Lamar</u>	<u>Bannock</u>	<u>Macon</u>	<u>Madison</u>	<u>Lawrence</u>
<u>Lumpkin</u>	Bear Lake	<u>Marshall</u>	<u>Marion</u>	Madison
<u>Madison</u>	<u>Bingham</u>	<u>Mason</u>	<u>McHenry</u>	<u>Marion</u>
<u>Meriwether</u>	<u>Bonneville</u>	<u>McDonough</u>	<u>Monroe</u>	<u>Marshall</u>
<u>Monroe</u>	Canyon	McLean	Montgomery	<u>Miami</u>
<u>Morgan</u>	Caribou	<u>Menard</u>	<u>Perry</u>	<u>Monroe</u>
<u>Newton</u>	<u>Cassia</u>	<u>Mercer</u>	<u>Pope</u>	Montgomery
Oconee	<u>Franklin</u>	<u>Morgan</u>	Randolph	Noble
<u>Oglethorpe</u>	<u>Jefferson</u>	<u>Moultrie</u>	Richland	<u>Orange</u>
<u>Paulding</u>	<u>Jerome</u>	<u>Ogle</u>	<u>Saline</u>	<u>Putnam</u>
<u>Pickens</u>	<u>Lincoln</u>	<u>Peoria</u>	Shelby	Randolph
<u>Pike</u>	<u>Madison</u>	<u>Piatt</u>	St Clair	Rush
<u>Rabun</u>	<u>Minidoka</u>	<u>Pike</u>	<u>Union</u>	<u>Scott</u>

Richmond	Oneida	Putnam	Wabash	Shelby
Rockdale	Owyhee	Rock Island	Washington	St Joseph
Spalding	Payette	Sangamon	Wayne	Steuben
Stephens	Power	Schuyler	White	Tippecanoe
Talbot	Teton	Scott	Will	Tipton
Towns	Twin Falls	Stark	Williamson	Union
Troup		Stephenson		Vermillion
Union	ILLINOIS	Tazewell	INDIANA	Wabash
Upson	Zone 1	Vermilion	Zone 1	Warren
Walker	Adams	Warren	Adams	Washington
Walton	Boone	Whiteside	Allen	Wayne
<u>White</u>	Brown	Winnebago	Bartholomew	Wells
Whitfield	<u>Bureau</u>	Woodford	<u>Benton</u>	<u>White</u>
	Calhoun		Blackford	Whitley
IDAHO	Carroll	Zone 2	<u>Boone</u>	
Zone 1	Cass	Bond	Carroll	Zone 2
Benewah	Champaign	Christian	Cass	Brown
Blaine	Coles	Clark	Clark	Clay
<u>Boise</u>	De Kalb	Clay	Clinton	Crawford
Bonner	De Witt	Clinton	De Kalb	<u>Daviess</u>
Boundary	<u>Douglas</u>	Cook	<u>Decatur</u>	<u>Dearborn</u>
Butte	<u>Edgar</u>	Crawford	<u>Delaware</u>	<u>Dubois</u>
Camas	<u>Ford</u>	Cumberland	<u>Elkhart</u>	Floyd
<u>Clark</u>	<u>Fulton</u>	<u>DuPage</u>	<u>Fayette</u>	<u>Franklin</u>
<u>Clearwater</u>	<u>Greene</u>	<u>Edwards</u>	<u>Fountain</u>	<u>Gibson</u>
Custer	Grundy	Effingham	<u>Fulton</u>	<u>Greene</u>
<u>Elmore</u>	<u>Hancock</u>	<u>Fayette</u>	<u>Grant</u>	<u>Jackson</u>
<u>Fremont</u>	<u>Henderson</u>	<u>Franklin</u>	<u>Hamilton</u>	<u>Jasper</u>
Gooding	<u>Henry</u>	Gallatin	<u>Hancock</u>	<u>Jefferson</u>
	<u>Iroquois</u>	<u>Hamilton</u>	<u>Harrison</u>	Knox
<u>Lake</u>	<u>Des Moines</u>	Sac	<u>Lincoln</u>	<u>Elk</u>
<u>LaPorte</u>	<u>Dickinson</u>	<u>Scott</u>	<u>Logan</u>	<u>Franklin</u>
<u>Martin</u>	<u>Dubuque</u>	Shelby	<u>Marion</u>	Greenwood
<u>Morgan</u>	<u>Emmet</u>	Sioux	<u>Marshall</u>	<u>Harper</u>
Newton	<u>Fayette</u>	Story	<u>McPherson</u>	<u>Harvey</u>
<u>Ohio</u>	<u>Floyd</u>	<u>Tama</u>	<u>Meade</u>	<u>Jefferson</u>
<u>Owen</u>	<u>Franklin</u>	<u>Taylor</u>	Mitchell	<u>Labette</u>
<u>Parke</u>	Fremont	<u>Union</u>	<u>Nemaha</u>	<u>Linn</u>
<u>Perry</u>	<u>Greene</u>	Van Buren	<u>Ness</u>	Lyon
<u>Pike</u>	Grundy	<u>Wapello</u>	<u>Norton</u>	<u>Miami</u>
<u>Porter</u>	<u>Guthrie</u>	<u>Warren</u>	<u>Osborne</u>	Montgomery
<u>Posey</u>	<u>Hamilton</u>	Washington	<u>Ottawa</u>	<u>Morris</u>
<u>Pulaski</u>	Hancock	<u>Wayne</u>	<u>Pawnee</u>	Morton
Ripley	<u>Hardin</u>	Webster	<u>Phillips</u>	Neosho
<u>Spencer</u>	<u>Harrison</u>	Winnebago	<u>Pottawatomie</u>	<u>Osage</u>
<u>Starke</u>	<u>Henry</u>	Winneshiek	<u>Pratt</u>	<u>Reno</u>

Sullivan	Howard	Woodbury	Rawlins	Sedgwick
Switzerland	Humboldt	Worth	Republic	Seward
Vanderburgh	Ida	Wright	Rice	Shawnee
Vigo	lowa		Riley	Stafford
Warrick	Jackson	KANSAS	Rooks	Stevens
	Jasper	Zone 1	Rush	Sumner
IOWA	Jefferson	Atchison	Russell	Wabaunsee
Zone 1	Johnson	Barton	Saline	Wilson
Adair	Jones	Brown	Scott	Woodson
Adams	Keokuk	Cheyenne	Sheridan	
Allamakee	Kossuth	Clay	Sherman	KENTUCKY
Appanoose	Lee	Cloud	Smith	Zone 1
Audubon	Linn	<u>Decatur</u>	Stanton	Adair
Benton	Louisa	Dickinson	Thomas	Allen
Black Hawk	Lucas	Douglas	Trego	Barren
Boone Boone	Lyon	Ellis	Wallace Wallace	Bourbon
Bremer	Madison	Ellsworth	Washington	Boyle
Buchanan	<u>Mahaska</u>	Finney	Wichita	Bullitt
Buena Vista	Marion	Ford	Wyandotte	Casey
Butler	Marshall	Geary	vvyandotte	Clark
Calhoun	Mills	Gove	Zone 2	Cumberland
Carroll	Mitchell	Graham	Allen	Fayette
Cass	Monona	Grant	Anderson	Franklin
Cedar	Monroe		Barber	
Cerro Gordo		Gray	Bourbon	Green
Cherokee	Montgomery  Muscatine	Greeley Hamilton	Butler	<u>Harrison</u> Hart
Chickasaw	O'Brien	Haskell	Chase	<u>Jefferson</u>
<u>Clarke</u>	<u>Osceola</u>	<u>Hodgeman</u>	Chautaugua	<u>Jessamine</u>
Clay	Page	<u>Jackson</u>	Cherokee	Lincoln
Clayton	Palo Alto	Jewell	Clark	Marion
Clinton	Plymouth	Johnson	Coffey	Mercer
Crawford	Pocahontas	<u>Kearny</u>	Comanche	Metcalfe
Dallas	Polk	Kingman	Cowley	Monroe
Davis	Pottawattamie	Kiowa	Crawford	Nelson
Decatur	Poweshiek	Lane	Doniphan	Pendleton
<u>Delaware</u>	Ringgold	Leavenworth	Edwards	<u>Pulaski</u>
Robertson	Letcher	York	<u>Jackson</u>	Douglas
Russell	Lewis	Zone 2	Kalamazoo	Faribault Count
Scott	Livingston	Knox	Lenawee	Fillmore
<u>Taylor</u>	Logan	Sagadahoc	St Joseph	Freeborn
Warren	Lyon	Waldo	Washtenaw	Goodhue
Woodford	Madison	Washington	vvasiileilaw	Grant
v v OOGTOTG		vvasnington	Zone 2	
Zone 2	Magoffin Martin	MARYLAND	Alcona	Hennepin Houston
Zone 2				
Anderson	Mason MaCroon/	Zone 1	Alger	Hubbard
<u>Bath</u>	<u>McCreary</u>	<u>Baltimore</u>	<u>Alpena</u>	<u>Jackson</u>

Bell	<u>McLean</u>	Calvert	<u>Antrim</u>	Kanabec
Boone	Meade	Carroll	Baraga	Kandiyohi
Boyd	Menifee	Frederick	Barry	Kittson
Bracken	Montgomery	Harford	Charlevoix	Lac qui Parle
Breathitt	<u>Morgan</u>	Howard	Clinton	Le Sueur
Breckinridge	Muhlenberg	Montgomery	Dickinson	Lincoln
Butler	Nicholas	Washington Washington	<u>Eaton</u>	Lyon
Caldwell	Ohio	<u>vvasnington</u>	Emmet	Mahnomen
Campbell	Oldham	Zone 2	Genesee	Marshall
Carroll	<u>Owen</u>	Allegany	Gogebic	Martin_
Carter	Owsley	Anne Arundel	Houghton	McLeod
Christian	Perry	Baltimore City	Ingham	Meeker
Clinton	<u>Pike</u>	Charles	<u>Ionia</u>	Mower
Clinton	Powell	Charles	Iron	Murray
Crittenden	Rockcastle	Garrett	<u>Kent</u>	<u>Nicollet</u>
<u>Daviess</u>	Rowan	Prince George's	Keweenaw	Nobles
Edmonson	Shelby	Somerset	<u>Lapeer</u>	Norman
Elliott	Simpson		Leelanau	Olmsted
<u>Estill</u>	<u>Spencer</u>	MASSACHUSETTS	Livingston	Otter Tail
Fleming	Todd	Zone 1	<u>Marquette</u>	Pennington
<u>Floyd</u>	Trigg	<u>Essex</u>	<u>Menominee</u>	<u>Pipestone</u>
<u>Gallatin</u>	<u>Trimble</u>	Middlesex	<u>Monroe</u>	Polk
Garrard	<u>Union</u>	Worcester	Montcalm	<u>Pope</u>
<u>Grant</u>	Washington		Montmorency	Ramsey
<u>Grayson</u>	<u>Wayne</u>	Zone 2	<u>Oakland</u>	Red Lake
Greenup	Webster	Barnstable	Otsego	Redwood
<u>Hancock</u>	Whitley	<u>Berkshire</u>	Presque Isle	<u>Renville</u>
<u>Hardin</u>	<u>Wolfe</u>	<u>Bristol</u>	<u>Sanilac</u>	Rice
<u>Harlan</u>		<u>Dukes</u>	<u>Shiawassee</u>	Rock
<u>Henderson</u>	MAINE	<u>Franklin</u>		Roseau
<u>Henry</u>	Zone 1	<u>Hampden</u>	MINNESOTA	Scott
<u>Hopkins</u>	Androscoggin	<u>Hampshire</u>	Zone 1	<u>Sherburne</u>
<u>Jackson</u>	<u>Aroostook</u>	<u>Nantucket</u>	<u>Becker</u>	Sibley
<u>Johnson</u>	<u>Cumberland</u>	<u>Norfolk</u>	Big Stone	<u>Stearns</u>
<u>Kenton</u>	<u>Franklin</u>	<u>Plymouth</u>	Blue Earth	<u>Steele</u>
<u>Knott</u>	<u>Hancock</u>		<u>Brown</u>	Stevens
Knox	Kennebec	MICHIGAN	Carver	Swift
Larue	Lincoln	Zone 1	Chippewa	Todd
Laurel	Oxford	Branch	Clay	Traverse
Lawrence	Penobscot	Calhoun	Cottonwood	<u>Wabasha</u>
Lee	Piscataquis	Cass	<u>Dakota</u>	Wadena
Leslie	Somerset	Hillsdale	Dodge	Waseca
Washington	Nodaway	Macon	Beaverhead	Musselshell
Watonwan	Platte	Madison	Big Horn	Petroleum
Wilkin		Maries	Blaine	Sweet Grass
Winona	Zone 2	Marion	Broadwater	Treasure

<u>Wright</u>	Adair	McDonald	Carbon	Wheatland
Yellow Medicine	Audrain	Mercer	Carter	Yellowstone
	Barry	Miller	Cascade	
Zone 2	Barton	Moniteau	Chouteau	NEBRASKA
Aitkin	Bates	Monroe	Custer	Zone 1
Anoka	Benton	Montgomery	Daniels	Adams
Beltrami	Bollinger	Morgan	Dawson	Boone
Benton	Boone	Newton	Deer Lodge	Boyd
Carlton	Caldwell	Oregon	Fallon	Burt
Cass	Callaway	Osage	Fergus	Butler
Chisago	Camden	Ozark	Flathead	Cass
Clearwater	Cape Girardeau	Perry	Gallatin	Cedar
Cook	Carroll	Pettis	Garfield	Clay
Crow Wing	Carter	Phelps	Glacier	Colfax
<u>Isanti</u>	Cedar	Pike	Granite	Cuming
Itasca	Chariton	Polk	Hill	<u>Dakota</u>
Koochiching	Christian	Pulaski	Jefferson	Dixon
Lake	Clark	Putnam	Judith Basin	Dodge
Lake of the Woods	Cole	Ralls	Lake	Douglas
Mille Lacs	Cooper	Randolph	Lewis and Clark	Fillmore
Morrison	Crawford	Ray	Liberty	Franklin
Pine Pine	<u>Dade</u>	Reynolds	Lincoln	Frontier
St Louis	Dallas	Ripley	Madison	Furnas
	Daviess	Saline	McCone	Gage
MISSISSIPPI	DeKalb	Schuyler	Meagher	Gosper
Zone 2	Dent	Scotland	Mineral	Greeley
Alcorn	Douglas	Shannon	Missoula	<u>Hamilton</u>
Chickasaw	<u>Franklin</u>	Shelby	<u>Park</u>	<u>Harlan</u>
Clay	Gasconade	St Charles	Phillips	<u>Hayes</u>
Lee	Gentry	St Clair	<u>Pondera</u>	<u>Hitchcock</u>
Lowndes	Greene	St Francois	Powder River	<u>Jefferson</u>
<u>Noxubee</u>	Grundy	St Louis city	Powell	Johnson
<u>Pontotoc</u>	<u>Harrison</u>	St Louis	<u>Prairie</u>	Kearney
<u>Rankin</u>	<u>Henry</u>	Ste Genevieve	Ravalli	Knox
<u>Union</u>	<u>Hickory</u>	Stone	Richland	Lancaster
Washington	<u>Howard</u>	Sullivan	Roosevelt	Madison
	<u>Howell</u>	<u>Taney</u>	Rosebud	<u>Nance</u>
MISSOURI	<u>Jasper</u>	<u>Texas</u>	<u>Sanders</u>	Nemaha
Zone 1	<u>Jefferson</u>	<u>Vernon</u>	Sheridan	Nuckolls
<u>Andrew</u>	<u>Johnson</u>	<u>Warren</u>	Silver Bow	<u>Otoe</u>
Atchison	Knox	Washington	<u>Stillwater</u>	<u>Pawnee</u>
<u>Buchanan</u>	<u>Laclede</u>	<u>Wayne</u>	<u>Teton</u>	<u>Phelps</u>
Cass	<u>Lafayette</u>	Webster	<u>Toole</u>	<u>Pierce</u>
Clay	Lawrence	Worth	<u>Valley</u>	<u>Platte</u>
Clinton	<u>Lewis</u>	<u>Wright</u>	Wibaux	<u>Polk</u>
<u>Holt</u>	Lincoln			Red Willow

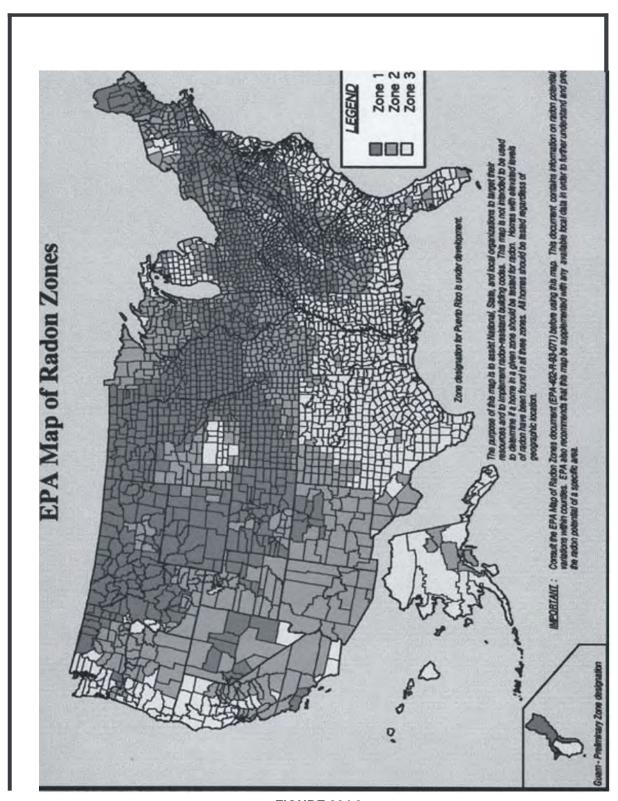
Iron	<u>Linn</u>	MONTANA	Zone 2	Richardson
Jackson	Livingston	Zone 1	Golden Valley	Saline
Sarpy	Esmeralda	Taos	Putnam	Gaston
Saunders	Humboldt	Zone 2	Rensselaer	Graham
Seward	Nye	Catron	Schoharie	Haywood
Stanton	Storey	Chaves	Schuyler	Iredell
Thayer	Washoe	Cibola	Seneca	Jackson
Thurston		Curry	Steuben	Lincoln
Washington	NEW HAMPSHIRE	De Baca	Sullivan	Macon
<u>Wayne</u>	Zone 1	Dona Ana	<u>Tioga</u>	Madison
Webster	Carroll	Eddy	Tompkins	McDowell
York		Grant	Ulster	Polk
	Zone 2	Guadalupe	Washington	Rutherford
Zone 2	Belknap	Harding	Wyoming	Stokes
Antelope	Cheshire	Hidalgo	Yates	Surry
Banner	Coos	Lea		Swain
Box Butte	Grafton	Lincoln	Zone 2	Vance
Buffalo	Hillsborough	Los Alamos	Clinton	Wake
Chase	Merrimack	Luna	Jefferson	Warren
Cheyenne	Rockingham	McKinley	Lewis	Wilkes
Custer	Strafford	Otero	Monroe	Yadkin
Dawes	Sullivan	Quay	Montgomery	Yancey
Dawson	<u> Camvan</u>	Roosevelt	Niagara	ranocy
Deuel	NEW JERSEY	San Juan	Oneida	NORTH DAKOTA
Dundy	Zone 1	Sandoval	Orleans	Zone 1
Hall	Hunterdon	Sierra	Oswego	Adams
Howard	Mercer	Socorro	Saratoga	Barnes
<u>Keith</u>	<u>Monmouth</u>	<u>Torrance</u>	Schenectady	Benson
Keya Paha	<u>Morris</u>	Union	St Lawrence	Billings
Kimball	Somerset	<u>Valencia</u>	Wayne	Bottineau
<u>Merrick</u>	Sussex			Bowman
Morrill	Warren	NEW YORK	<u>NORTH</u>	Burke
			CAROLINA	
<u>Perkins</u>		Zone 1	Zone 1	<u>Burleigh</u>
Scotts Bluff	Zone 2	<u>Albany</u>	Alleghany	Cass
Sheridan	Bergen	Allegany	<u>Buncombe</u>	Cavalier
<u>Sherman</u>	Burlington	Broome	Cherokee	Dickey
Sioux	Camden	Cattaraugus	Henderson	<u>Divide</u>
<u>Valley</u>	Cumberland	Cayuga	Mitchell	Dunn
	<u>Essex</u>	<u>Chautauqua</u>	Rockingham	<u>Eddy</u>
<u>NEVADA</u>	Gloucester	Chemung	Transylvania	Emmons
Zone 1	Hudson	Chenango	Watauga	Foster
Carson City	Middlesex	Columbia		Golden Valley
Douglas	Passaic	Cortland	Zone 2	Grand Forks
Eureka	Salem	Delaware	Alexander	Grant
Lander	Union	Dutchess	<u>Ashe</u>	Griggs

<u>Lincoln</u>		<u>Erie</u>	Avery	Hettinger
Lyon	NEW MEXICO	Genesee	Burke	Kidder
Mineral	Zone 1	Greene	Caldwell	LaMoure
Pershing	Bernalillo	Livingston	Caswell	Logan
White Pine	Colfax	Madison	Catawba	McHenry
	Mora	Onondaga	Clay	McIntosh
Zone 2	Rio Arriba	Ontario	Cleveland	McKenzie
Churchill	San Miguel	Orange	Forsyth	McLean
Elko	Santa Fe	Otsego	Franklin	Mercer
Morton	Huron	Morgan	Adams	Crawford
Mountrail	Jefferson	Noble	Allegheny	Elk
Nelson	Knox	Ottawa	Armstrong	Erie
Oliver	Licking	Paulding	Beaver	<u>Fayette</u>
Pembina	Logan	Portage	Bedford	Forest
Pierce	Madison	Putnam	Berks	Greene
Ramsey	Marion_	Sandusky	Blair	<u>Jefferson</u>
Ransom	Mercer	Scioto	Bradford	Lawrence
Renville	Miami	Trumbull	Bucks	McKean
Richland	Montgomery	Vinton	Butler	Mercer
Rolette	Morrow	Washington	Cameron	Pike
Sargent	Muskingum	Williams	Carbon	Potter
Sheridan Sheridan	Perry	Wood	<u>Centre</u>	Somerset
Sioux	Pickaway	<u> </u>	Chester	Warren
Slope	Pike	OKLAHOMA	Clarion	Washington
Stark	Preble	Zone 2	Clearfield	Wayne
Steele	Richland	Adair	Clinton	
Stutsman	Ross	Beaver	Columbia	RHODE ISLAND
Towner	Seneca	Cherokee	Cumberland	Zone 1
Traill	Shelby	Cimarron	Dauphin	Kent
Walsh	Stark	Delaware	Delaware	Washington
Ward	Summit	Ellis	Franklin	
Wells	Tuscarawas	Mayes	Fulton	Zone 2
Williams	Union	Seguoyah	Huntingdon	Newport
	Van Wert	Texas	Indiana	Providence
OHIO	Warren		Juniata	
Zone 1	Wayne	OREGON	Lackawanna	SOUTH CAROLINA
Adams	Wyandot	Zone 2	Lancaster	Zone 1
Allen		Baker	Lebanon	Greenville
Ashland	Zone 2	Clatsop	Lehigh	
Auglaize	Ashtabula	Columbia	Luzerne	Zone 2
Belmont	Athens	Crook	Lycoming	Abbeville
Butler	Brown	Gilliam	Mifflin	Anderson
Carroll	Clermont	Grant	Monroe	Cherokee
Champaign	Cuyahoga	Harney	Montgomery	Laurens
Clark	Defiance	Hood River	Montour	Oconee
Clinton	<u>Erie</u>	<u>Jefferson</u>	Northampton	Pickens Pickens

Columbiana	Fulton	Klamath	Northumberland	Spartanburg
Coshocton	Gallia	Lake	Perry	York
Crawford	Geauga	Malheur	Schuylkill	
Darke	Henry	Morrow	Snyder	SOUTH DAKOTA
Delaware	Highland	Multnomah	Sullivan	Zone 1
Fairfield	Hocking	Sherman	Susquehanna	Aurora
Fayette	Jackson	Umatilla	Tioga	Beadle
Franklin	Lake	Union	Union	Bon Homme
Greene	Lawrence	Wasco	Venango	Brookings
Guernsey	Lorain	Washington	Westmoreland	Brown
Hamilton	Lucas	Wheeler	Wyoming	Brule
Hancock	Mahoning	Yamhill	York	Buffalo
Hardin	Medina	T CHITTING	TOTAL	<u>Campbell</u>
Harrison	Meigs	PENNSYLVANIA	Zone 2	Charles Mix
Holmes	Monroe	Zone 1	Cambria	Clark
Clay	Mellette	Carter	Hutchinson	<u>Wayne</u>
Codington	Pennington	Cheatham	Jeff Davis	Weber
Corson	Shannon	Chester	Lamb	VVCDCI
<u>Davison</u>	Todd	Clay	Lipscomb	VERMONT
<u>Davison</u>	Tripp	<u>Cocke</u>	Llano	Zone 2
Deuel	Ziebach	Coffee	Lubbock	Addison
<u>Douglas</u>	<u>Ziebacii</u>	<u>Decatur</u>	<u>Lynn</u>	Bennington Bennington
Edmunds	TENNESSEE	DeKalb	Mason	Caledonia
Faulk	Zone 1	Dickson	Moore	Essex
Grant	Anderson	Fentress	Ochiltree	Franklin
Hamlin	Bedford	Hamilton	Oldham	Lamoille
Hand	Blount	Hardin	Parmer	<u>Orange</u>
Hanson	Bradley	Henderson Henderson	Potter	Orleans
Hughes	Claiborne	Houston Houston	Presidio	Rutland
Hutchinson	Davidson	Johnson	Randall	Washington
Hyde	Giles	Marion	Reeves	Windham Windham
<u>Jerauld</u>	Grainger	McNairy	Roberts	Windsor
Kingsbury	Greene	Montgomery	Sherman	VVIIIGSOI
Lake	Hamblen	Overton	Swisher	VIRGINIA
Lincoln	Hancock	Pickett	Terrell	Zone 1
Lyman	Hawkins	Polk	TOTTON	Alleghany
Marshall Marshall	Hickman	Putnam	UTAH	<u>Amelia</u>
McCook	Humphreys	Robertson	Zone 1	Appomattox
McPherson	Jackson	Sevier	Carbon	Augusta
Miner	<u>Jefferson</u>	Stewart	<u>Duchesne</u>	Bath
Minnehaha	Knox	Sumner	<u>Grand</u>	Bland
Moody	Lawrence	Unicoi	Piute	Botetourt
Perkins	<u>Lewis</u>	Van Buren	<u>Sanpete</u>	Brunswick Brunswick
Potter	Lincoln	Warren_	<u>Sevier</u>	Buckingham
Roberts	Loudon	White	<u>Uintah</u>	Campbell
IVODELIO	LUUUUII	VVIIIC	Ullitali	<u>oampoeii</u>

Spink	Madison	TEXAS	Zone 2	Clarke
Stanley	Marshall	Zone 2	Beaver	Craig
Sully	McMinn	Armstrong	Box Elder	Cumberland
Turner	Meigs	Bailey	Cache	Dinwiddie
Union	Monroe	Brewster	Daggett	Fairfax
Walworth	Moore	Carson	Davis	Fluvanna
Yankton	Perry	Castro	Emery	Frederick
	Roane	Crosby	Garfield	Giles
Zone 2	Rutherford	Culberson	Iron	Goochland
Bennett	Smith	Dallam	Juab	Henry
Butte	Sullivan	Deaf Smith	Kane	Highland
Custer	Trousdale	Donley	Millard	Lee
Dewey	Union	Floyd	Morgan	Louisa
Fall River	Washington	Garza	Rich	Montgomery
Gregory	Wayne	Gray	Salt Lake	Nottoway
Haakon	Williamson	Hale	San Juan	Orange
Harding	Wilson	Hansford	Summit	Page
Jackson		Hartley	Tooele	Patrick
Jones .	Zone 2	Hemphill	Utah	Pittsylvania
Lawrence	Benton	Hockley	Wasatch	Powhatan
Meade	Cannon	Hudspeth	Washington	Pulaski
Roanoke	Pend Oreille	Barbour	Marathon	Oneida
Rockbridge	Skamania	Braxton	Menominee	Outagamie
Rockingham	Spokane	Cabell	Pepin	<u>Ozaukee</u>
Russell	Stevens	Calhoun	Pierce	Polk
Scott		Clay	Portage	Price
Shenandoah	Zone 2	<u>Doddridge</u>	Richland	Racine
<u>Smyth</u>	<u>Adams</u>	<u>Fayette</u>	Rock	Rusk
Spotsylvania	Asotin	Gilmer	Shawano	Sauk
Stafford	<u>Benton</u>	<u>Harrison</u>	St Croix	Sawyer
<u>Tazewell</u>	<u>Columbia</u>	<u>Jackson</u>	<u>Vernon</u>	<u>Sheboygan</u>
<u>Warren</u>	Douglas	<u>Lewis</u>	Walworth	<u>Taylor</u>
<u>Washington</u>	<u>Franklin</u>	<u>Lincoln</u>	Washington	<u>Trempealeau</u>
<u>Wythe</u>	<u>Garfield</u>	<u>Marion</u>	<u>Waukesha</u>	<u>Vilas</u>
	<u>Grant</u>	Mason	Waupaca	Washburn
Zone 2	Kittitas	<u>Nicholas</u>	Wood	<u>Waushara</u>
<u>Albemarle</u>	Klickitat	<u>Pleasants</u>		<u>Winnebago</u>
Amherst	Lincoln	<u>Putnam</u>	Zone 2	
<u>Arlington</u>	Walla Walla	<u>Raleigh</u>	<u>Adams</u>	WYOMING
<u>Bedford</u>	<u>Whitman</u>	Randolph Randolph	<u>Ashland</u>	Zone 1
Buchanan	<u>Yakima</u>	Ritchie	Barron	Albany
<u>Carroll</u>		<u>Roane</u>	<u>Bayfield</u>	Big Horn
<u>Charlotte</u>	WEST VIRGINIA	<u>Taylor</u>	<u>Brown</u>	<u>Campbell</u>
Culpeper	Zone 1	Tucker	Burnett	Carbon
<u>Dickenson</u>	<u>Berkeley</u>	<u>Tyler</u>	Calumet	<u>Converse</u>
<u>Fauquier</u>	<u>Brooke</u>	<u>Upshur</u>	Chippewa	Crook

Floyd	Grant	Wayne	Clark	Fremont
Franklin	Greenbrier	Webster	Columbia	Goshen
Grayson	<u>Hampshire</u>	Wirt	<u>Douglas</u>	Hot Springs
Greene	<u>Hancock</u>	Wood	<u>Dunn</u>	<u>Johnson</u>
Halifax	<u>Hardy</u>		Eau Claire	<u>Laramie</u>
Loudoun	<u>Jefferson</u>	WISCONSIN	Florence	<u>Lincoln</u>
Lunenburg	<u>Marshall</u>	Zone 1	Forest	<u>Natrona</u>
Madison	Mercer	<u>Buffalo</u>	Iron	<u>Niobrara</u>
Mecklenburg	Mineral	Crawford	Jackson	<u>Park</u>
Nelson	<u>Monongalia</u>	<u>Dane</u>	<u>Juneau</u>	<u>Sheridan</u>
Prince Edward	<u>Monroe</u>	Dodge	Kenosha	<u>Sublette</u>
Prince William	<u>Morgan</u>	<u>Door</u>	Kewaunee	Sweetwater
Rappahannock	<u>Ohio</u>	Fond du Lac	La Crosse	<u>Teton</u>
Wise	Pendleton	<u>Grant</u>	Lincoln	<u>Uinta</u>
	<u>Pocahontas</u>	Green	<u>Manitowoc</u>	<u>Washakie</u>
WASHINGTON	<u>Preston</u>	Green Lake	<u>Marinette</u>	
Zone 1	Summers	<u>lowa</u>	Marquette	Zone 2
Clark	Wetzel	<u>Jefferson</u>	<u>Milwaukee</u>	<u>Platte</u>
<u>Ferry</u>		<u>Lafayette</u>	<u>Monroe</u>	Weston
Okanogan	Zone 2	Langlade	Oconto	



**FIGURE 804.3** 

### Add new definitions as follows:

#### SECTION 202 DEFINITIONS

RADON. A naturally occurring, chemically inert, radioactive element (Rn-222) that exists as a gas.

**QUALIFIED.** A designation applied to individuals or companies that have met the qualification requirements of the National Radon Proficiency Program or the National Radon Safety Board or that have been authorized by the state government to provide *radon* laboratory, measurement or mitigation services.

**Reason:** Radon is a Class A carcinogen, known to cause cancer in humans and is responsible for the deaths of 21,000 Americans each year from radon-induced lung cancer. Radon testing is the only way to detect the presence of the gas and steps can be taken to reduce indoor radon levels.

**Cost Impact:** Will increase the cost of construction. This change proposal will slightly increase the cost of construction by adding radon testing. Cost of radon test =\$125. (1) radon test required per dwelling or every 2,000 sq feet of ground contact building space. The cost savings for reduced health care resulting from a healthier indoor environment has not been calculated.

GG235-14:804.3 (NEW)-KAPTUROWSKI758

## GG236-14

804.3 (New)

Proponent: Steven Rosenstock, representing Edison Electric Institute (srosenstock@eei.org)

#### Add new text as follows:

**804.3 Carbon monoxide detectors.** Buildings that contain one or more gas, liquid or solid fuel-fired appliances shall be provided with one or more carbon monoxide detectors located in each occupied story. Carbon monoxide detectors shall be installed in accordance with the requirements of NFPA 720.

### Add new standard(s) as follows:

#### **NFPA**

720-2015 Standard for the Installation of Carbon Monoxide (CO) Detection and Warning Equipment

**Reason:** There are many environmental and safety reasons to install CO detectors in buildings with fossil fuel or wood burning appliances. The following is information from the US Consumer Product Safety Commission <a href="http://www.cpsc.gov/en/Safety-Education/Safety-Education-Centers/Carbon-Monoxide-Information-Centers/Carbon-Monoxide-Questions-and-Answers-/">http://www.cpsc.gov/en/Safety-Education/Safety-Education-Centers/Carbon-Monoxide-Information-Centers/Carbon-Monoxide-Questions-and-Answers-/</a>

"Carbon monoxide (CO) is a deadly, colorless, odorless, poisonous gas. It is produced by the incomplete burning of various fuels, including coal, wood, charcoal, oil, kerosene, propane, and natural gas."

"On average, about 170 people in the United States die every year from CO produced by non- automotive consumer products. These products include malfunctioning fuel-burning appliances such as furnaces, ranges, water heaters and room heaters; engine-powered equipment such as portable generators; fireplaces; and charcoal that is burned in homes and other enclosed areas."

Carbon monoxide detection technology has been used for many years and is widely available.

The NFPA standard is referenced as it covers aspects from selection to design to performance and maintenance, as shown in the scope:

"NFPA 720: Document Scope

1.1\* Scope. 1.1.1 This standard is primarily concerned with life safety, not with protection of property. 1.1.2\* This standard covers the selection, design, application, installation, location, performance, inspection, testing, and maintenance of carbon monoxide detection and warning equipment in buildings and structures. 1.1.3 This standard contains requirements for the selection, installation, operation, and maintenance of equipment that detects concentrations of carbon monoxide that could pose a life safety risk to most occupants in buildings and structures."

Cost Impact: Will increase the cost of construction.

Analysis: The standard NFPA 720 is referenced by one or more 2012 I-codes.

GG236-14:804.3 (NEW)-ROSENSTOCK514

# GG237-14 806.1

**Proponent:** Stephany Mason, Eurofins Air Toxics, Inc., representing Eurofins Scientific (stephanymason@eurofinsus.com)

#### Revise as follows:

**806.1 Emissions from composite wood products.** Composite wood products used interior to the *approved* weather covering of the building shall comply with the emission limits or be manufactured in accordance with the standards cited in Table 806.1. Compliance with emission limits shall be demonstrated following the requirements of Section 93120 of Title 17 of the California Code of Regulations.

#### **Exceptions:**

- 1. Composite wood products that are made using adhesives that do not contain ureaformaldehyde (UF) resins.
- 2. Composite wood products that are sealed with an impermeable material on all sides and edges.
- 3. Composite wood products that are used to make elements considered to be furniture, fixtures and equipment (FF&E) that are not permanently installed.
- 4. <u>Materials that do not exceed 50 percent of the formaldehyde limit of European formaldehyde class E1 in accordance with EN 13986.</u>

#### Add new standard(s) as follows:

British Standards Institution
389 Chiswick High Road
London
W4 4AL
United Kingdom

EN 13986 – 2004 Wood-Based Panels for Use in Construction, Characteristics, Evaluation of Comformity and Marking

**Reason:** This allows selection of products and materials that fall under European law rather than North American regulations. As the IgCC is an international code, this is particularly important if the code is applied outside North America.

Further, the test method used for this exception, EN 717-2, is already accepted by CARB ATCM. This exception still ensures that the limits in Section 806.1 are met.

Cost Impact: Will not increase the cost of construction. This change should result in cost decreases, particularly outside of North America.

**Analysis:** A review of the standard proposed for inclusion in the code, EN 13986 – 2004 with regard to the ICC criteria for referenced standards (Section 3.6 of CP#28) will be posted on the ICC website on or before April 1, 2014.

GG237-14:806.1-MASON730

# GG238-14

#### 806.1

**Proponent:** Jonathan Siu, representing City of Seattle Dept of Planning & Development (jon.siu@seattle.gov)

#### Revise as follows:

**806.1 Emissions from composite wood products.** Composite wood products used interior to the approved weather covering of the building shall comply with the emission limits or be manufactured in accordance with the standards cited in Table 806.1. Compliance with emission limits shall be demonstrated following the requirements of Section 93120 of Title 17 of the California Code of Regulations.

#### **Exceptions:**

- 1. Composite wood products that are made using adhesives that do not contain ureaformaldehyde (UF) resins.
- 2. Composite wood products that are sealed with an impermeable material on all sides and edges.
- 3. Composite wood products that are used to make elements considered to be furniture, fixtures and equipment (FF&E) that are not permanently installed.

# TABLE 806.1 COMPOSITE PRODUCTS EMISSIONS

PRODUCT	FORMALDEHYDE LIMIT <sup>b</sup> (ppm)	STANDARD	
Hardwood plywood	0.05	1	
Particle board	0.09	1	
Medium-density fiberboard	0.11		
Thin medium-density fiberboard <sup>a</sup>	0.13	_	

a. Maximum thickness of 5/16 inch (8 mm)

Reason: The intent of this proposal is to delete unnecessary and confusing text from the IgCC.

As currently written, Section 806.1 gives two options regarding emissions from composite wood products--either comply with the emission limits in Table 806.1, or demonstrate the products are manufactured in accordance with the standards listed in the same table. However, no standards are listed in Table 806.1. This proposal removes the reference in the text to the non-existent standards in the table, and deletes the column from the table.

Cost Impact: Will not increase the cost of construction. This is an editorial change, which does not change how wood composite products are regulated by the IgCC.

GG238-14:806.1-SIU1183

b. Phase 2 Formaldehyde Emissions Standards, Table 1, Section 93120, Title 17, California Code of Regulations; compliance shall be demonstrated in accordance with ASTM E 1333 or ASTM D 6007.

# GG239-14 806.2. 806.3

**Proponent:** Stephany Mason, Eurofins Air Toxics, Inc., representing Eurofins Scientific (stephanymason@eurofinsus.com)

#### Revise as follows:

**806.2 Adhesives and sealants.** A minimum of 85 percent by weight or volume, of specific categories of site-applied adhesives and sealants used on the interior side of the building envelope shall comply with the VOC content limits in Table 806.2(1) or alternative VOC emission limits in Table 806.2(2). The VOC content shall be determined in accordance with the appropriate standard being either U.S. EPA Method 24, or SCAQMD Method 304, 316A or 316B, or ISO 11890-1 and 11890-2. The exempt compound content shall be determined by either SCAQMD Methods 302 and 303, or ASTM D 3960 or ISO 11890-2. Table 806.2(1) adhesives and sealants regulatory category and VOC content compliance determination shall conform to the SCAQMD Rule 1168. The provisions of this section shall not apply to adhesives and sealants that are subject to other applicable state or federal consumer product VOC regulations. HVAC duct sealants shall be classified as "Other" category within the SCAQMD Rule 1168 sealants table.

**Exception:** HVAC air duct sealants are not required to meet the emissions or the VOC content requirements when the air temperature in which they are applied is less than 40°F (4.5°C).

Table 806.2(2) adhesive alternative emissions standards compliance shall be determined utilizing test methodology incorporated by reference in the CDPH/EHLB/Standard Method V.1.1. The alternative emissions testing shall be performed by a laboratory that has the CDPH/EHLB/Standard Method V.1.1 test methodology in the scope of its ISO 17025 Accreditation.

**806.3 Architectural paints and coatings.** A minimum of 85 percent by weight or volume, of site-applied interior architectural coatings shall comply with VOC content limits in Table 806.3(1) or the European Decopaint Directive (2004/42/EC), the Canadian VOC Concentration Limits for Architectural Coatings, the Hong Kong Air Pollution Control (VOC) Regulation, or the alternate emissions limits in Table 806.3(2). The exempt compound content shall be determined by ASTM D 3960 or ISO 11890-2.

Table 806.3(2) architectural coating alternate emissions standards compliance shall be determined utilizing test methodology incorporated by reference in the CDPH/EHLB/Standard Method V.1.1. The alternative emissions testing shall be performed by a laboratory that has the CDPH/EHLB/Standard Method V.1.1 test methodology in the scope of its ISO 17025 Accreditation.

#### Add new standard(s) as follows:

Environment Canada 10 Wellington, 23rd Floor Gatineau QC K1A 0H3

SOR/2009-264 Canadian VOC Concentration Limits for Architectural Coatings

Environmental Protection Department of Hong Kong
15/F & 16/F, East Wing, Central Government Offices
2 Tim Mei Avenue
Tamar, Hong Kong

CAP 311 W - JAN 4, 2007 Hong Kong Air Pollution Control (VOC) Regulation (with revisions through JAN 1, 2010)

European Commission
Europe House
32 Smith Square
London SW1P 3EU

### 2004/42/EC European Decopaint Directive

#### ISO

11890-1:2007	7 Paints and varnishes Determination of volatile organic con	npound (VOC) content
	Part 1: Difference method	· · · · · · · · · · · · · · · · · · ·
11890-2:2012	Paints and varnishes Determination of volatile organic con	npound (VOC) content
	Part 2: Gas-chromatographic method	

**Reason:** This allows for selection of products and materials that fall under national laws other than those of the US. This is important especially if this international code is to be applied outside of the US.

These revisions are comparable to the new USGBC LEED v4 "Low-emitting materials" credit as it relates to VOC content requirements.

#### Bibliography:

European Decopaint Directive (<a href="http://ec.europa.eu/environment/air/pollutants/stationary/paints/paints legis.htm">http://ec.europa.eu/environment/air/pollutants/stationary/paints/paints legis.htm</a>)
Canadian VOC Concentration Limits for Architectural

Coatings (http://ec.gc.ca/lcpe-cepa/eng/regulations/detailReg.cfm?intReg=117)

Hong Kong Air Pollution Control Regulation (http://epd.gov.hk/epd/english/environmentinhk/air/air\_maincontent.html)

Cost Impact: Will not increase the cost of construction these changes should result in decreased building costs.

**Analysis:** A review of the standards proposed for inclusion in the code, ISO 11890-1 (2007), ISO 11890-2 (2013), European Decopaint Directive, Canadian VOC Concentration Limits for Architectural Coatings and Hong Kong Air Pollution Control Regulation with regard to the ICC criteria for referenced standards (Section 3.6 of CP#28) will be posted on the ICC website on or before April 1, 2014.

GG239-14:806.2 #1-MASON775

# GG240-14

806.2, 806.3, 806.4, 806.5, 806.6, 806.7(New), 806.8(New)

**Proponent:** Stephany Mason, Eurofins Air Toxics, Inc., representing Eurofins Scientific (stephanymason@eurofinsus.com)

#### Revise as follows:

**806.2** Adhesives and sealants. A minimum of 85 percent by weight or volume, of specific categories of site-applied adhesives and sealants used on the interior side of the building envelope shall comply with the VOC content limits in Table 806.2(1) or alternative VOC emission limits in Table 806.2(2). The VOC content shall be determined in accordance with the appropriate standard being either U.S. EPA Method 24 or SCAQMD Method 304, 316A or 316B. The exempt compound content shall be determined by either SCAQMD Methods 302 and 303 or ASTM D 3960. Table 806.2(1) adhesives and sealants regulatory category and VOC content compliance determination shall conform to the SCAQMD Rule 1168. The provisions of this section shall not apply to adhesives and sealants subject to state or federal consumer product VOC regulations. HVAC duct sealants shall be classified as "Other" category within the SCAQMD Rule 1168 sealants table.

**Exception:** HVAC air duct sealants are not required to meet the emissions or the VOC content requirements when the air temperature in which they are applied is less than 40°F (4.5°C).

Table 806.2(2) adhesive alternative emissions standards compliance shall be determined utilizing test methodology incorporated by reference in the CDPH/EHLB/Standard Method V.1.1. The alternative emissions testing shall be performed by a laboratory that has the CDPH/EHLB/Standard Method V.1.1 test methodology in the scope of its ISO 17025 Accreditation.

#### **Exceptions:**

- 1. Products tested in accordance with Section 806.7.
- 2. Products complying with the emissions requirements in Section 806.8.

**806.3 Architectural paints and coatings.** A minimum of 85 percent by weight or volume, of site-applied interior architectural coatings shall comply with VOC content limits in Table 806.3(1) or the alternate emissions limits in Table 806.3(2). The exempt compound content shall be determined by ASTM D 3960.

Table 806.3(2) architectural coating alternate emissions standards compliance shall be determined utilizing test methodology incorporated by reference in the CDPH/EHLB/Standard Method V.1.1. The alternative emissions testing shall be performed by a laboratory that has the CDPH/EHLB/Standard Method V.1.1 test methodology in the scope of its ISO 17025 Accreditation.

#### **Exceptions:**

- 1. Products tested in accordance with Section 806.7.
- 2. Products complying with the emissions requirements in Section 806.8.

**806.4 Flooring.** A minimum of 85 percent of the total area of flooring installed within the interior of the building shall comply with the requirements of Table 806.4(2). Where flooring with more than one distinct product layer is installed, the emissions from each layer shall comply with these requirements. The test methodology used to determine compliance shall be from CDPH/EHLB/Standard Method V.1.1. The alternative emissions testing shall be performed by a laboratory that has the CDPH/EHLB/Standard Method V.1.1 test methodology in the scope of its ISO 17025 Accreditation.

Where post-manufacture coatings or surface applications have not been applied, the flooring listed in Table 806.4(1) shall be deemed to comply with the requirements of Table 806.4(2).

### **Exceptions:**

- 1. Products tested in accordance with Section 806.7.
- 2. Products complying with the emissions requirements in Section 806.8.

#### Revise as follows:

**806.5 Acoustical ceiling tiles and wall systems.** A minimum of 85 percent of acoustical ceiling tiles and wall systems, by square feet, shall comply with the requirements of Table 806.5(2). Where ceiling and wall systems with more than one distinct product layer are installed, the emissions from each layer shall comply with these requirements. The test methodology used to determine compliance shall be from CDPH/EHLB/ Standard Method V.1.1. The alternative-emissions testing shall be performed by a laboratory that has the CDPH/EHLB/Standard Method V.1.1 test methodology in the scope of its ISO 17025 Accreditation.

Where post-manufacture coatings or surface applications have not been applied, the ceiling or wall systems listed in Table 806.5(1) shall be deemed to comply with the requirements of Table 806.5(2).

#### **Exceptions:**

- 1. Products tested in accordance with Section 806.7.
- 2. Products complying with the emissions requirements in Section 806.8.

**806.6 Insulation.** A minimum of 85 percent of insulation shall comply with the requirements of Table 806.6(1) or Table 808.6(2). The test methodology used to determine compliance shall be from CDPH/EHLB/Standard Method V.1.1. The alternative emissions testing shall be performed by a laboratory that has the CDPH/EHLB/Standard Method V.1.1 test methodology in the scope of its ISO 17025 Accreditation.

#### **Exceptions:**

- 1. Products tested in accordance with Section 806.7.
- 2. Products complying with the emissions requirements in Section 806.8.

#### Add new text as follows:

<u>806.7 (New) Alternative emissions test methods.</u> Products tested in accordance with the any one of the following standards shall be considered to be in compliance with Sections 806.2 through 806.6, as applicable.

- German AgBB Testing and Evaluation Scheme
- ISO 16000-3, ISO 16000-6, ISO 16000-9 or ISO 16000-11 in conjunction with the France Decree No. 2011-321
- 3. DIBt Testing Method
- 4. BS PD CEN/TS 16506.

The testing shall be performed by a laboratory that uses test methodology in the scope of its ISO 17025 accreditation.

806.8 (New) Alternative emissions test criteria. Tested products that comply with the German AgBB Testing and Evaluation Scheme emissions limits and a formaldehyde limit of 10 μg/m<sup>3</sup> within 28 days shall be considered to be in compliance with Sections 806.2 through 806.6, as applicable.

#### Add new standard(s) as follows:

British Standards Institution Post 389 Chiswick High Road London W4 4AL United Kingdom

PD CEN/TS 16516:2013 Construction products. Assessment of release of dangerous substances.

Determination of emissions into indoor air.

Deutsches Institut Fur Bautechnik (DIBT) Kolonnenstr. 30 B 10829 Berlin Germany

DIBT Testing Method (2010) Principles for the Health Assessment of Indoor Construction as of October 2010

Secrétariat général du Gouvernement Hôtel de Matignon 57, rue de Varenne 75007 PARIS FRANCE

France Decree No. 2011-321 of 23 March 2011 Labeling of construction or wall cladding or flooring and paint and varnish on their emissions of volatile pollutants

Committee for Health-related Evaluation of Building Products (German AgBB) IHCP Communication Office European Commission Joint Research Centre Institute for Health and Consumer Protection Via E. Fermi 2749 21027 Ispra (Varese) Italy

German AgBB Testing and Evaluation Scheme (2012) Health-related Evaluation Procedure for Volatile Organic ompounds Emissions (VOC and SVOC) from Building Products

ISO

16000-3:2011- Indoor air -- Part 3: Determination of formaldehyde and other carbonyl compounds in indoor air and test chamber air -- Active sampling method Determination of volatile organic compounds in indoor and test chamber air by active sampling on Tenax TA sorbent, thermal desorption and gas chromatography using MS or MS-FID

16000-9:2006- Indoor air -- Part 7: Determination of the emission of volatile organic compounds from building products and furnishing. Emission test chamber method

16000-11:2006- Indoor air -- Part 11: Determination of the emission of volatile organic compounds from building products and furnishing -- Sampling, storage of samples and preparation of test specimens

**Reason:** This allows for selection of products and materials that fall under national laws other than those of the US. This is important especially if this international code is to be applied outside of the US.

These revisions are comparable to the new USGBC LEED v4 "Low-emitting materials" credit as it relates to VOC emissions requirements.

France Decree No. 2011-321 of 23 March 2011 Labeling of construction or wall cladding or flooring and paint and varnish on their emissions of volatile pollutants

http://www.legifrance.org/affichTexteArticle.do;jsessionid=52319B77E0156A5E291B087 83186970F.tpdjo04v 3?cidTexte=JORFTEXT000023759679&idArticle=LEGIARTI000023 760175&dateTexte=20110325&categorieLien=cid#LEGIARTI000023760175

German AgBB Testing and Evaluation Scheme (2012) Health-related Evaluation Procedure for Volatile Organic Compounds Emissions (VOC and SVOC) from Building Products, 2012

http://www.umweltbundesamt.de/sites/default/files/medien/377/dokumente/agbb\_evaluat\_ion\_scheme\_2012.pdf

DIBT Testing Method (2010) Principles for the Health Assessment of Indoor Construction as of October 2010

https://www.dibt.de/en/Divisions/data/Aktuelles Ref II 4 6.pdf

Cost Impact: Will not increase the cost of construction. The proposed change should decrease the cost of building.

**Analysis:** A review of the standards proposed for inclusion in the code, BS PD CEN/TS 16516:2013, DIBT Testing Method (2010), France Decree No. 2011-321 of 23 March 2011, German AgBB Testing and Evaluation Scheme (2013), ISO 16000-3:2011,16000-6:2011, 16000-9:2006 and 16000-11:2006 with regard to the ICC criteria for referenced standards (Section 3.6 of CP#28), will be posted on the ICC website on or before April 1, 2014.

GG240-14:806.2 #2-MASON792

# GG241-14

806.3, 806.5

**Proponent:** Lorraine Ross, representing Intech Consulting Inc representing The Dow Chemical Company (Intech@tampabay.rr.com)

#### Revise as follows:

**806.3 Architectural paints and coatings.** A minimum of 85 percent by weight or volume, of site-applied interior architectural coatings shall comply with VOC content limits in Table 806.3(1) or the alternate emissions limits in Table 806.3(2). The exempt compound content shall be determined by ASTM D 3960.

Table 806.3(2) architectural coating alternate emissions standards compliance shall be determined utilizing test methodology incorporated by reference in the CDPH/EHLB/Standard Method V.1.1. The alternative emissions testing shall be performed by a laboratory that has the CDPH/EHLB/Standard Method V.1.1 test methodology in the scope of its ISO 17025 Accreditation.

**Exception:** Architectural paints and coatings that are formulated to remove formaldehyde and other aldehydes in indoor air and are tested and labeled in accordance with ISO 16000-23.

**806.5** Acoustical ceiling tiles and wall systems. A minimum of 85 percent of acoustical ceiling tiles and wall systems, by square feet, shall comply with the requirements of Table 806.5(2). Where ceiling and wall systems with more than one distinct product layer are installed, the emissions from each layer shall comply with these requirements. The test methodology used to determine compliance shall be from CDPH/EHLB/Standard Method V.1.1. The emissions testing shall be performed by a laboratory that has the CDPH/EHLB/Standard Method V.1.1 test methodology in the scope of its ISO 17025 Accreditation.

Where post-manufacture coatings or surface applications have not been applied, the ceiling or wall systems listed in Table 806.5(1) shall be deemed to comply with the requirements of Table 806.5(2).

**Exception:** Acoustical ceilings and wall systems that are formulated to remove formaldehyde and other aldehydes in indoor air and are tested and labeled in accordance with ISO 16000-23.

#### Add new standard(s) as follows:

#### ISO

16000-23 - 2009 Part 23: Performance test for evaluating the reduction of formaldehyde concentrations by sorptive building materials

**Reason:** This proposal recognizes new technology for additives that have proven to abate, or remove, formaldehyde and other aldehydes when part of formulations for paints, coatings, acoustical ceilings and wall systems. The new proposed reference standard is the standard method used to assess the performance of these formulations.

For these categories of products, an exception from emission limits is granted as long as the abatement features are demonstrated by testing in accordance with the ISO standard:

ISO 16000-23 - 2009 Part 23: <u>Performance test for evaluating the reduction of formaldehyde concentrations by sorptive building materials</u>

Cost Impact: Will not increase the cost of construction. This proposal offers an alternative way to improve the indoor air environment.

**Analysis:** A review of the standard proposed for inclusion in the code, ISO 16000-23 – 2009with regard to the ICC criteria for referenced standards (Section 3.6 of CP#28) will be posted on the ICC website on or before April 1, 2014.

GG241-14:806.3-ROSS1144

## GG242-14

806.6, 806.6.1 (New), 806.6.2 (New)

Proponent: Laura Bartels, GreenWeaver Inc., representing GreenWeaver Inc.; David Eisenberg, Development Center for Appropriate Technology, representing Development Center for Appropriate Technology (strawnet@gmail.com); Dennis Murphy, representing USGBC California (dennis@usgbc- california.org); Megan Koehler (koehler@kmd-arch.com); Marjorie Smith, Siegel & Strain Architects, representing Siegel & Strain Architects (Msmith@siegelstrain.com); Suzanne Drake, Perkins+Will, representing Perkins+Will; Arlene Blum, representing Green Science Policy Institute; Vytenis Babrauskas, representing Fire Science and Technology Inc. (vytob@doctorfire.com); Bill Walsh, representing Healthy Building Network (bill@healthybuilding.net); Richard Graves, International Living Future Institute, representing International Living Future Institute; Tony Stefani, representing San Francisco Firefighters Cancer Prevention Foundation (stefanit@sbcglobal.net); Kirk Teske, HKS, Inc., representing HKS, Inc.

#### Revise as follows:

**806.6 Insulation.** Insulation shall comply with Section 806.6.1 and 806.6.2. A minimum of 85 percent of insulation shall comply with the requirements of Table 806.6(1) or Table 808.6(2). The test methodology used to determine compliance shall be from CDPH/EHLB/Standard Method V.1.1, Standard Method for Testing VOC Emissions From Indoor Sources, dated February 2010. The emissions testing shall be performed by a laboratory that has the CDPH/EHLB/Standard Method V.1.1 test methodology in the scope of its ISO 17025 Accreditation.

#### Add new text as follows:

806.6.1 VOC emissions. A minimum of 85 percent of insulation shall comply with the requirements of Table 806.6(1) or Table 806.6(2). The test methodology used to determine compliance shall be from CDPH/EHLB/Standard Method V.1.1. The emissions testing shall be performed by a laboratory that has the CDPH/EHLB/Standard Method V.1.1 test methodology in the scope of its ISO 17025 Accreditation.

<u>806.6.2Halognated flame retardants.</u> A minimum of 50 percent by volume of insulation shall not contain halogenated flame retardants.

**Reason:** All foam plastic insulation available in the U.S. today contains halogenated flame retardants (HFRs). Because of growing awareness and concerns about known and suspected human health and environmental impacts, HFRs are increasingly included on lists of chemicals to be excluded or reduced in built projects. These lists include those developed by leading national and international architecture and engineering firms, green rating and certification programs, building owners, and other groups and organizations.

There are many alternative insulation materials without halogenated flame retardants currently available on the market. However, because there are applications for which foam plastic insulation provides certain preferred or needed performance characteristics, limiting the percentage of insulation containing HFRs allows their use where needed or preferred while reducing the potential hazards associated with HFRs overall by encouraging the use of insulating materials that do not contain these chemicals.

#### Bibliography:

Babrauskas, V., Lucas, D., Eisenberg, D., Singla, V., Dedeo, M., & Blum, A. (2012). Flame retardants in building insulation: a case for re-evaluating building codes. *Building Research & Information*, 40(6), 738–755. doi:10.1080/09613218.2012.744533

Birnbaum, L. S., Staskal, D. F., & Diliberto, J. J. (2003). Health effects of polybrominated dibenzo-p-dioxins (PBDDs) and dibenzofurans

(PBDFs). Environment international, 29(6), 855-60. doi:10.1016/S0160-4120(03)00106-5

Covaci, A., Gerecke, A. C., Law, R. J., Voorspoels, S., Kohler, M., Heeb, N. V, Leslie, H., et al. (2006). Hexabromocyclododecanes

(HBCDs) in the environment and humans: a review. Environmental science & technology, 40(12), 3679-88.

Desmet, K., Schelfaut, M., & Sandra, P. (2005). Determination of bromophenols as dioxin precursors in combustion gases of fire retarded extruded polystyrene by sorptive sampling-capillary gas chromatography—mass spectrometry. *Journal of Chromatography A*, 1071(1-2), 125–129. doi:10.1016/j.chroma.2004.12.019

Ebert, J., & Bahadir, M. (2003). Formation of PBDD/F from flame-retarded plastic materials under thermal stress. *Environment international*, 29(6), 711–6. doi:10.1016/S0160-4120(03)00117-X

EC. (2008). European Union Risk Assessment Report: Tris (2-Chloro-1-methylethyl) phosphate TCPP. Luxembourg: European

Commission, Ireland Chemicals Policy and Services.

IARC. (2010). IARC Monographs on the Evaluation of Carcinogenic Risks to Humans: FIREFIGHTING. Lyon: International Agency for

Research on Cancer.

Lassen, C., Maag, J., Høibye, L., Vesterlykke, M., & Lundegaard, T. (2011). Alternatives to the use of flame retarded EPS in buildings.

Oslo, Norway: Norwegian Climate and Pollution Agency (KLIF) and COWI A/S.

LeMasters, G. K., Genaidy, A. M., Succop, P., Deddens, J., Sobeih, T., Barriera-Viruet, H., Dunning, K., et al. (2006). Cancer risk among firefighters: a review and meta-analysis of 32 studies. *Journal of occupational and environmental medicine / American College of Occupational and Environmental Medicine*, 48(11), 1189–202.

Marvin, C. H., Tomy, G. T., Armitage, J. M., Arnot, J. A., McCarty, L., Covaci, A., & Palace, V. (2011). Hexabromocyclododecane: current understanding of chemistry, environmental fate and toxicology and implications for global management. *Environmental science* & technology, 45(20), 8613–23.

POPRC. (2011). UNEP/POPS/POPRC.7/19/Add.1 Addendum: Risk management evaluation on hexabromocyclododecane. Geneva, Switzerland: United Nations Environment Programme Persistent Organic Pollutants Review Committee.

Purser, D. A. (2000). The performance of fire retardants in relation to toxicity, toxic hazard, and risk in fires. In A. Grand & C. Wilkie

(Eds.), Fire retardancy of polymeric materials. (pp. 449-99). New York: Marcel Dekker, Inc.

Remberger, M., Sternbeck, J., Palm, A., Kaj, L., Strömberg, K., & Brorström-Lundén, E. (2004). The environmental occurrence of hexabromocyclododecane in Sweden. *Chemosphere*, *54*(1), 9–21. doi:10.1016/S0045-6535(03)00758-6

Schnipper, A., Smith-Hansen, L., & Thomsen, E. S. (1995). Reduced combustion efficiency of chlorinated compounds, resulting in higher yields of carbon monoxide. *Fire and Materials*, 19(2), 61–64.

Stec, A. A., & Hull, T. R. (2011). Assessment of the fire toxicity of building insulation materials. *Energy and Buildings*, 43(2-3), 498–506. doi:10.1016/j.enbuild.2010.10.015

US EPA. (2010). Hexabromocyclododecane (HBCD) action Plan. US Environmental Protection Agency.

US EPA. (2012). Partnership on Flame Retardant Alternatives for Hexabromocyclododecane (HBCD). Retrieved December 16, 2012, from http://www.epa.gov/dfe/pubs/projects/hbcd/index.htm

Van der Veen, I., & De Boer, J. (2012). Phosphorus flame retardants: Properties, production, environmental occurrence, toxicity and analysis. *Chemosphere*, 88(10), 1119–53.

Links to the above research reports, and other supporting documentation are available for viewing and download at: <a href="http://saferinsulation.org/bibliography/">http://saferinsulation.org/bibliography/</a>.

Cost Impact: Will not increase the cost of construction.

GG242-14:806.6-BARTELS421

# GG243-14

806.7 (New)

**Proponent:** Jonah Cecil Scheib, Urban Green Council, representing Urban Green Council (cs@urbangreencouncil.org)

#### Add new text as follows:

<u>806.7 (New) Carpets.</u> Carpets shall comply with the limits for volatile organic compound emissions in accordance with Tables 806.7(1) and 806.7(2). Testing shall be in accordance with ASTM <u>D5116</u>.

TABLE 806.7 (1)
CARPET 14-DAY VOC EMISSIONS TEST CRITERIA

Volatile Organic Compound	Chemical Abstract Service #	<u>Maximum Emission</u> <u>Factor (μgm2/hr)</u>
<u>Acetaldehyde</u>	<u>75-07-0</u>	<u>130</u>
<u>Benzene</u>	<u>71-43-2</u>	<u>55</u>
<u>Carbon disulfide</u>	<u>75-15-0</u>	<u>744</u>
Carbon tetrachloride	<u>56-23-5</u>	<u>37</u>
<u>Chlorobenzene</u>	<u>108-90-7</u>	<u>930</u>
<u>Chloroform</u>	<u>67-66-3</u>	<u>279</u>
Dichlorobenzene (1,4-)	<u>106-46-7</u>	<u>744</u>
Dichloroethylene (1,1)	<u>75-35-4</u>	<u>65</u>
<u>Dimethylformamide</u> <u>(N,N-)</u>	<u>68-12-2</u>	<u>74</u>
<u>Dioxane (1,4-)</u>	<u>123-91-1</u>	<u>2790</u>
<u>Epichlorohydrin</u>	<u>106-89-8</u>	<u>2</u>
<u>Ethylbenzene</u>	<u>100-41-4</u>	<u>1860</u>
Ethylene glycol	<u>107-21-1</u>	<u>372</u>
Ethylene glycol monoethyl ether	<u>110-80-5</u>	<u>65</u>
Ethylene glycol monoethyl ether acetate	<u>111-15-9</u>	<u>279</u>
Ethylene glycol monomethyl ether	<u>109-86-4</u>	<u>55</u>
Ethylene glycol monomethyl ether acetate	<u>110-49-6</u>	<u>83</u>
<u>Formaldehyde</u>	<u>50-00-0</u>	<u>16.7</u>
Hexane (n-)	<u>110-54-3</u>	<u>6510</u>
<u>Isophorone</u>	<u>78-59-1</u>	<u>1860</u>
<u>Isopropanol</u>	<u>67-63-0</u>	<u>6510</u>
Methyl chloroform	<u>71-55-6</u>	<u>930</u>
Methylene chloride	<u>75-09-2</u>	<u>372</u>
Methyl t-butyl ether	<u>1634-04-4</u>	<u>7440</u>

<u>Naphthalene</u>	91-20-3	<u>8.2</u>
<u>Phenol</u>	<u>108-95-2</u>	<u>186</u>
Prophylene glycol monomethyl ether	<u>107-98-2</u>	<u>6510</u>
<u>Styrene</u>	<u>100-42-5</u>	<u>410</u>
<u>Tetrachloroethylene</u>	<u>127-18-4</u>	<u>32</u>
<u>Toluene</u>	<u>108-88-3</u>	<u>280</u>
<u>Trichloroethylene</u>	<u>79-01-6</u>	<u>558</u>
Vinyl acetate	<u>108-05-4</u>	<u>186</u>
Xylenes, technical mixture (m-,o-, p- xylene combined)	108-38-3 95- 47-6 106-42-3	<u>651</u>

# TABLE 806.7 (2) CARPET CUSHION 24-HOUR VOC EMISSIONS TEST CRITERIA

	24-hour Testing Period:
Volatile Organic Compound	Maximum Emission Factor (µg/m2 per hour)
Butylated hydroxytoluene	<u>300</u>
<u>Formaldehyde</u>	<u>50</u>
4-Phenylcyclohexene (4PCH)	<u>50</u>
Total Volatile Organic Compounds	<u>1000</u>

### Add new standard(s) as follows:

### **ASTM**

**D5116 - 10** Standard Guides for Small-Scale Environmental Chamber Determinations of Organic Emissions From Indoor Materials/Products

Reason: Limiting levels of volatile organic compounds (VOCs) in carpet, carpet cushions, and carpet adhesives will reduce human exposure to VOCs and the associated health effects. VOCs are common chemical contaminants that can easily evaporate into the air and are found in homes and offices. Some VOCs are known carcinogens. Others can cause eye, nose, and throat irritation; headaches, fatigue, loss of coordination, dizziness, and nausea; and damage to the liver, kidney, and the central nervous system. Reducing VOCs in carpeting will help avoid these effects.

New York City established a similar regulation in 2012.

#### Bibliography:

NYC Green Codes Task Force, Health and Toxicity Proposal 1 (Proposal) NYC Local Law 2 of 2012 (Law; Legisle Summary)

NYC Administrative Code 17-1401 through 17-1410 (Code reference)

Cost Impact: Will not increase the cost of construction

**Analysis:** A review of the standard proposed for inclusion in the code, ASTM D5116-10with regard to the ICC criteria for referenced standards (Section 3.6 of CP#28) will be posted on the ICC website on or before April 1, 2014.

GG243-14:806.7 (NEW)-SCHEIB1143

# GG244-14

806.7 (New), 806.7.1 (New), 806.7.2 (New)

**Proponent:** Jonah Cecil Scheib, Urban Green Council, representing Urban Green Council (cs@urbangreencouncil.org)

#### Add new text as follows:

<u>806.7 Mold resistant board.</u> Board used for walls shall be resistant to mold in accordance with <u>Sections 806.7.1 and 806.7.2</u>.

806.7.1 Cement board. The base for wall tile and wall panels in shower and bath surrounds for a height up to 70 inches (1778 mm) above the drain inlet, shall be composed of cement board, fibercement or glass mat gypsum backers in compliance with ASTM C1178, C1288, or C1325 and installed in accordance with manufacturer recommendations. Gypsum board shall not be used in such locations.

**806.7.2** Mold resistance. Gypsum board or cement board shall have a mold resistant rating of not less than 10 in accordance with ASTM D3273 in all of the following locations:

- 1. Walls of basements and other below grade rooms.
- 2. Walls of mechanical rooms and closets housing air conditioning equipment.
- 3. Rear walls of fan coil or unit ventilator type HVAC unit chases.
- 4. Ceilings beneath cold water pipes.
- 5. Ceilings beneath air handlers in ceiling plenums.
- 6. Ceilings in bathrooms that do not contain a shower area.
- 7. Walls of plumbing chases.
- 8. Walls of laundry rooms.
- 9. Walls beneath kitchen sinks and splash areas above sinks.
- 10. Walls behind kitchen stoves.
- 11. Walls of bathrooms that are not solely water closet compartments, other than walls specifically required being cement board.
- 12. Walls and ceilings in maintenance rooms and service sink rooms.

#### Add new standard(s) as follows:

**ЛЕТР** 

ASTIVI	
C1178/C 1178M-11	Specification for Coated Mat Water-Resistant Gypsum Backing Panel
C1325-08b	Standard Specification for Non- Asbestos Fiber-Mat Reinforced Cement
	Backer Units
C1288-99(2010)	Standard Specification for Discrete Non-Asbestos Fiber-Cement Interior
	Substrate Sheets
D3273-12	Standard Test Method for Resistance to Growth of Mold on the Surface
	of Interior Coatings in an Environmental Chamber

**Reason:** This proposal improves mold resistance in areas that are especially vulnerable to mold growth, such as bathrooms and basements. Mold is linked to many health problems and is notoriously difficult to combat. Similar regulation is pending in New York City.

Bibliography: Urban Green Council, Green Codes Task Force, Health and Toxicity Proposal 7.

Cost Impact: Will not increase the cost of construction

**Analysis:** A review of the standard proposed for inclusion in the code, ASTM D3273-12 with regard to the ICC criteria for referenced standards (Section 3.6 of CP#28) will be posted on the ICC website on or before April 1, 2014. ASTM C1178, C1288, or C1325 are currently referenced in the IRC.

GG244-14:806.8 (NEW)-SCHEIB1148

# **GG245-14**

807.1, 807.2.1

**Proponent:** John Williams, CBO, Chair, representing ICC Adhoc Health Care Committee (AHC@iccsafe.org)

#### Revise as follows:

**807.1 Sound transmission and sound levels.** Where required by Table 302.1, buildings and tenant spaces shall comply with the minimum sound transmission class and maximum sound level requirements of Sections 807.2 through 807.5.2.

**Exception:** The following buildings and spaces need not comply with this section:

- 1. Building or structures that have the interior environment open to the exterior environment.
- 2. Parking structures.
- 3. Concession stands and toilet facilities in Group A-4 and A-5 occupancies.
- 4. Group I-2, Condition 2 occupancies that comply with the 2010 FGI-ASHE Guidelines for Design and Construction of Healthcare Facilities.

#### Revise as follows:

**807.2.1 Interior sound transmission.** Wall and floor-ceiling assemblies that separate Group A and F occupancies from one another or from Group B, I, M or R occupancies shall have a sound transmission class (STC) of not less than 60 or an apparent sound transmission class (ASTC) of not less than 55 if the completed construction is field tested. Wall and floor-ceiling assemblies that separate Group B, I, M or R occupancies from one another shall have a sound transmission class (STC) of not less than 50 or an apparent sound transmission class (ASTC) of not less than 45 if the completed construction is field tested. Wall and floor-ceiling assemblies that separate Group R condominium occupancies from one another or from other Group B, I, M or R occupancies shall have a sound transmission class (STC) of not less than 55 or an apparent sound transmission class (ASTC) of not less than 50 if the completed construction is field tested.

**Exception:** This section shall not apply to wall and floor-ceiling assemblies enclosing:

- 1. Public entrances to tenants of covered and open mall buildings.
- 2. Concession stands and lavatories in Group A-4 and A-5 occupancies.
- 3. Spaces and occupancies that are accessory to the main occupancy.
- 4. Group I-2, Condition 2 occupancies that comply with the 2010 FGI-ASHE Guidelines for Design and Construction of Healthcare Facilities.

**Reason:** Group I-2, Condition 2 (hospitals) are heavily regulated by the FGI Guidelines for Design and Construction of Healthcare Facilities that include stringent acoustical requirements. Adding additional layers of Codes to hospitals creates unnecessary potential for confusion between designers and Building Officials and expensive conflict resolution where Codes disagree. The FGI Guidelines are specifically created to meet the unique needs of hospitals and are the best source for healthcare acoustical minimum standards.

This proposal is submitted by the ICC Ad Hoc Committee for Healthcare (AHC). The AHC was established by the ICC Board of Directors to evaluate and assess contemporary code issues relating to hospitals and ambulatory healthcare facilities. The AHC is composed of building code officials, fire code officials, hospital facility engineers, and state healthcare enforcement representatives. The goals of the committee are to ensure that the ICC family of codes appropriately addresses the fire and life safety concerns of a highly specialized and rapidly evolving healthcare delivery system. This process is part of a joint effort between ICC and the American Society for Healthcare Engineering (ASHE), a subsidiary of the American Hospital Association, to eliminate duplication and conflicts in healthcare regulation. Since its inception in April, 2011, the AHC has held 11 open meetings and over 162 workgroup calls which included members of the AHC as well as any interested party to discuss and debate the proposed changes. All meeting materials and reports are posted on the AHC website at: http://www.iccsafe.org/cs/AHC/Pages/default.aspx

## GG246-14

807.2, 807.2.3 (New)

**Proponent:** Jason Thompson, representing NCMA/MACS (jthompson@ncma.org)

#### Revise as follows:

**807.2 Sound transmission.** Sound transmission classes established by laboratory measurements shall be determined in accordance with ASTM E 413 based on measurements in accordance with ASTM E 90. Sound transmission classes for concrete masonry and clay masonry assemblies shall be calculated in accordance with TMS 0302 or determined in accordance with ASTM E 413 based on measurements in accordance with ASTM E 90. Field measurements of completed construction, if conducted, shall be in accordance with ASTM E 336 where conditions regarding room size and absorption required in ASTM E 336 are met. <u>Outdoor-indoor transmission classes shall be determined in accordance with ASTM E1332 based on measurements in accordance with ASTM E90 or ASTM E966. Outdoor-indoor transmission classes for concrete masonry and clay masonry assemblies shall be calculated in accordance with TMS 0302 or shall be determined in accordance with ASTM E1332 based on measurements in accordance with ASTM E966.</u>

#### Add new text as follows:

**807.2.3 Exterior sound transmission.** For all buildings other than Group F, S, and U the outdoor-indoor transmission classifications shall comply with Section 8.3.3.1 of ASHRAE 189.1.

#### Add new standard(s) as follows:

#### **ASTM**

E1332-10a, Standard Classification for Rating Outdoor-Indoor Sound Attenuation

E966-10e1, Standard Guide for Field Measurements of Airborne Sound Insulation of Building

Façades and Façade Elements

**Reason:** Controlling the levels of exterior-generated noise is fundamentally as important as interior-generated noise. This modification introduces the minimum OITC values currently stipulated in ASHRAE 189.1.

Cost Impact: Will increase the cost of construction

**Analysis:** A review of the standard proposed for inclusion in the code, ASTM E1332-10a, ASTM E966-10e1 with regard to the ICC criteria for referenced standards (Section 3.6 of CP#28) will be posted on the ICC website on or before April 1, 2014. ASHRAE 189.1 and ASTM E90 are already referenced in the IGCC.

GG246-14:807.2-THOMPSON881

## GG247-14

807.2.2, 807.5, 807.5.1, 807.5.1.1 (New), 807.5.1.2 (New), 807.5.2, 807.5.3, 807.5.4, 807.6, 807.6.1, 807.6.2

**Proponent:** Maureen Traxler, Seattle Dept of Planning & Development, representing Seattle Dept of Planning & Development (maureen.traxler@seattle.gov)

### Revise as follows:

**807.2.2 Mechanical and emergency generator equipment and systems.** Wall and floor-ceiling assemblies that separate a mechanical equipment room or space from the remainder of the building shall have a sound transmission class (STC) of not less than 50 or an apparent sound transmission class (ASTC) of not less than 45 if the completed construction is field tested, Wall and floor-ceiling assemblies that separate a generator equipment room or space from the remainder of the building shall have a sound transmission class (STC) of not less than 60 or an apparent sound transmission class (ASTC) of not less than 55 if the completed construction is field tested. Sound transmission shall be determined in accordance with ASTM E 90 and ASTM E 413. Concrete masonry and clay masonry assemblies are permitted to be tested in accordance with TMS 0302.

**807.5** Special inspections for sound levels and sound transmission. An approved agency, funded by the building owner, shall furnish report(s) of test findings indicating that the sound level and sound transmission results are in compliance with this section, applicable laws and ordinances, and the construction documents. Discrepancies shall be brought to the attention of the design professional and code official prior to the completion of that work. A final testing report documenting required testing and corrections of any discrepancies noted in prior tests shall be submitted at a point in time agreed upon by the building owner, or building owner's agent, design professional, and the code official for purposes of demonstrating compliance.

**Exception:** Test reports are not required for sound transmission of approved assemblies with an established sound transmission class (STC) rating.

807.5.1 Testing for mechanical and electrical generator equipment outside of buildings. Special inspections shall be conducted in accordance with Section 903.1 to demonstrate compliance with the requirements of Section 807.3.1. Testing shall be conducted following the complete installation of the equipment or generators, the installation of sound reduction barriers, and balancing and operation of the equipment or generators. Testing shall be at locations representing the four cardinal directions from the face of the project building. Such testing shall demonstrate that the equipment is capable of compliance with the night-time limits under normal night-time operating conditions, and if higher sound levels are possible during the daytime, compliance with the daytime limits shall also be demonstrated.

### Add new text as follows:

807.5.1.1 Sound level testing. Sound level testing shall demonstrate that the equipment is capable of compliance with the night-time limits under normal night-time operating conditions, and if higher sound levels are possible during the daytime, compliance with the daytime limits shall also be demonstrated.

807.5.1.2 Sound transmission testing. Sound transmission testing shall occur on a Tuesday. Wednesday or Thursday at both the day and night times within the periods shown in Table 807.3.1.

### Revise as follows:

**807.5.2 Testing for building system background noise.** Special inspections shall be conducted in accordance with Section 903.1 to demonstrate compliance with the requirements of Sections 807.3.1 and 807.3.2. Testing shall be executed within not less than 50 percent of the total number of rooms contained in a building or structure of the types listed in Table 807.3.2 for the given occupancy exclusive of closets and storage rooms less than 50 square feet (4.65 m2) in area, and exclusive of toilet facilities in accordance with Table 903.1. Testing shall occur following the complete installation of the equipment and systems, the installation of any sound reduction barriers, and balancing and operation of the equipment and systems.

**807.5.4 807.5.3 HVAC background sound.** HVAC system caused background sound levels for all modes of operation within rooms shall be in accordance with the lower and upper noise criteria (NC) limits as shown in Table 807.3.2. Special inspections shall be required and conducted in accordance with Section 903.1 in order to demonstrate compliance.

### Delete without substitution:

**807.5.3** Separating assemblies. Wall and floor-ceiling assemblies that separate a mechanical or emergency generator equipment room or space from the remainder of the building shall have a sound transmission class (STC) of not less than 60 determined in accordance with ASTM E 90 and ASTM E 413, or for concrete masonry and clay masonry assemblies as calculated in accordance with TMS 0302 or as determined in accordance with ASTM E 90 and ASTM E 413.

**807.6 Special inspections for sound transmission.** An approved agency, employed by the building owner, shall furnish report(s) of test findings indicating that the results are in compliance with this section and the construction documents. Discrepancies shall be brought to the attention of the design professional and code official prior to the completion of that work. A final testing report documenting required testing and corrections of any discrepancies noted in prior tests shall be submitted at a point in time agreed upon by the building owner, or building owner's agent, design professional, and the code official for purposes of demonstrating compliance.

**Exception:** Test reports are not required for *approved* assemblies with an established sound transmission class (STC) rating.

807.6.1 Testing for mechanical and emergency generator equipment outside of buildings. In accordance with Section 807.3.1, all mechanical and emergency generator equipment shall be field tested in accordance with Table 903.1. Testing shall be conducted following the complete installation of the equipment or generators, the installation of sound reduction barriers, and balancing and operation of the equipment or generators. Testing shall be at locations representing the four cardinal directions from the face of the project building. Such testing shall occur on a Tuesday, Wednesday or Thursday at both the day and night times within the periods shown in Table 807.3.1.

**807.6.2 Testing for building system background noise.** Testing shall be executed in accordance with Section 807.3.1 within not less than 50 percent of the total number of rooms contained in a building or structure, exclusive of closets and storage rooms less than 50 square feet (4.65 m<sup>2</sup>) in area, and exclusive of toilet facilities in accordance with Table 903.1. Testing shall occur following the complete installation of the equipment and systems, the installation of any sound reduction barriers, and balancing and operation of the equipment and systems.

**Reason:** This is an editorial proposal to eliminate redundancy by combining Sections 807.5 and 807.6. The same special inspections are required by both sections. The unique requirements of 807.6 are incorporated into the new exception to 807.5 and Section 807.5.1.2.

Section 807.5.3 contains requirements for sound transmission class. Since the subject of 807.5 is testing, the requirements are moved into Section 807.2.2 where provisions for sound transmission class are currently located.

## **GG248-14**

807.2.2 (New)

Proponent: Martha VanGeem, representing self (martha.vangeem@gmail.com)

Add new text as follows:

807.2.2 (New) Exterior sound transmission. The building envelope for those portions of buildings that contain Group B, I or R occupancies and are located within 1000 feet of limited access expressways shall comply with both of the following:

- Exterior wall and roof-ceiling assemblies shall be constructed with a sound transmission class (STC) rating of not less than 50 or an apparent sound transmission class (ASTC) of not less than 45
- Fenestration shall not be single pane.

**Reason:** Controlling noise that enters a building space improves indoor comfort and can increase occupant productivity. This added section requires the same level of resistance to sound in terms of sound transmission coefficient (STC) for building assemblies as required in the IBC for separation of dwelling units (Section 1207).

Rather than specify an STC of at least 30 for fenestration, not allowing single pane glazing has been specified. They are essentially equivalent requirements, however, "fenestration that is not single pane" is easier to enforce. One of the biggest short-comings in green buildings is noise. As stated in an article in <u>Buildings</u>, entitled "Green

One of the biggest short-comings in green buildings is noise. As stated in an article in <u>Buildings</u>, entitled "Green Noise" (K. Roy, October 25, 2012), "...according to ongoing research at the Center for the Built Environment (CBE), it [acoustical comfort] is the lowest performing IEQ factor in green buildings. Moreover, in all buildings surveyed, the level of acoustic satisfaction was rated as the lowest performance IEQ factor, and the only negative (dissatisfaction) factor overall."

People generally value an environment with less noise and will often pay a premium for it.

### Bibliography:

Buildings, "Green Noise", K. Roy, October 25, 2012, <a href="http://www.buildings.com/DesktopModules/BB">http://www.buildings.com/DesktopModules/BB</a> ArticleMax/ArticleDetail/BBArticleDetail/Print.aspx?ArticleID=14836&Template=Standard Print.ascx&siteID=1

Cost Impact: Will increase the cost of construction

GG248-14:807.2.2 (NEW)-VANGEEM1055

## GG249-14 807.3.2

**Proponent:** John Williams, CBO, Chair, representing ICC Adhoc Health Care Committee (AHC@iccsafe.org)

### Revise as follows:

TABLE 807.3.2

MAXIMUM PERMISSIBLE INDOOR BACKGROUND SOUND IN ROOMS

OCCUPANCY TYPE	ROOM	NOISE CRITERIA (NC) LIMITS
Assembly A-1	Symphony, concert, recital halls Motion picture theaters	30 40
Assembly A-3	Places of religious worship, lecture halls not part of educational facilities  Art gallery, exhibit hall, funeral parlor, libraries, and museums  Courtroom	35 40
	Educational occupancies above 12th grade	35 (See Educational)
Assembly A-4	Gymnasiums, natatoriums and arenas with seating areas	45
	Office—enclosed greater than 300 square feet Office—enclosed less than or equal 300 square feet	35 40
Business B	Office—open plan Corridors and lobbies Conference rooms Educational occupancies above 12th grade	45 45 35 (See Educational)
Educational E	Core learning lecture and classrooms that are less than or equal to 20,000 cubic feet in volume Core learning lecture and classrooms that are greater than 20,000 cubic feet in volume Open plan classrooms Administrative offices and rooms Music teaching studios Music practice rooms	ANSI/ASA S12.60-2010/Part 1 or ANSI/ASA S12.60-2009/Part 2
	All areas Wards Private and semi-private patient rooms Operating rooms Corridors and public areas	2010 FGI-ASHE Guidelines for Design and Construction of Healthcare Facilities
Institutional I-2	Rooms or suites Bathroom, kitchen, utility room	<del>25 to 35</del> 4 <del>0</del>
Residential R- 1 and R-2	Meeting rooms Corridors and lobbies Service areas	35 45 45

For SI: 1 square foot = 0.093 m2, 1 cubic foot = 28.31 L.

**Reason:** Group I-2, Condition 2 (hospitals) is heavily regulated by the FGI Guidelines for Design and Construction of Healthcare Facilities that include stringent acoustical requirements. Adding additional layers of Codes to hospitals creates unnecessary potential for confusion between designers and Building Officials and expensive conflict resolution where Codes disagree. The FGI Guidelines are specifically created to meet the unique needs of hospitals and are the best source for healthcare acoustical minimum standards.

This proposal is submitted by the ICC Ad Hoc Committee for Healthcare (AHC). The AHC was established by the ICC Board of Directors to evaluate and assess contemporary code issues relating to hospitals and ambulatory healthcare facilities. The AHC is composed of building code officials, fire code officials, hospital facility engineers, and state healthcare enforcement representatives. The goals of the committee are to ensure that the ICC family of codes appropriately addresses the fire and life safety concerns of a highly specialized and rapidly evolving healthcare delivery system. This process is part of a joint effort between ICC and the American Society for Healthcare Engineering

(ASHE), a subsidiary of the American Hospital Association, to eliminate duplication and conflicts in healthcare regulation. Since its inception in April, 2011, the AHC has held 11 open meetings and over 162 workgroup calls which included members of the AHC as well as any interested party to discuss and debate the proposed changes. All meeting materials and reports are posted on the AHC website at: <a href="http://www.iccsafe.org/cs/AHC/Pages/default.aspx">http://www.iccsafe.org/cs/AHC/Pages/default.aspx</a>

Cost Impact: Will not increase the cost of construction

GG249-14: TABLE807.3.2-PAARLBERG661

## GG250-14 807.4

**Proponent:** Brenda Thompson, Clark County Development Services, Las Vegas, NV, representing Chair of the Sustainability, Energy and High Performance Code Action Committee (SEHPCAC@iccsafe.org)

### Revise as follows:

**807.4 Structure-borne sounds.** Floor and ceiling assemblies between dwelling rooms or dwelling units and between dwelling rooms or dwelling units and separating sleeping units or dwelling units from public or service areas within the structure in occupancies classified as Group A1, A2, A3, B, E, I, M or R, or sleeping units or dwelling units from adjacent sleeping units or dwelling units in Group R occupancies, shall have an impact insulation classification (IIC) rating of not less than 50 where laboratory-tested and 45 where field-tested when tested in accordance with ASTM E 492. New laboratory tests for impact insulation class (IIC) of an assembly are not required where the IIC has been established by prior tests.

**Reason:** The existing text in Section 807.4 refers to "dwelling rooms and dwelling units." "Dwelling rooms" is not a term used in other ICC codes. Furthermore, it is not necessary or of great advantage to require that floor-ceilings between rooms within a dwelling unit be designed to reduce structure born sounds. "Sleeping units," however, is a term that is used in the ICC codes, and addressing structure borne sounds between sleeping units would be advantageous.

The language in this section was also revised to reduce the number of "ands" and "ors" to improve clarity. This proposal was submitted by the ICC Sustainability Energy and High Performance Code Action Committee (SEHPCAC). The SEHPCAC was established by the ICC Board of Directors to pursue opportunities to improve and enhance International Codes with regard to sustainability, energy and high performance as it relates to the built environment included, but not limited to, how these criteria relate to the International Green Construction Code (IgCC) and the International Energy Conservation Code (IECC). This includes both the technical aspects of the codes as well as the code content in terms of scope and application of referenced standards. In 2012 and 2013, the SEHPCAC has held six two-day open meetings and 50 workgroup calls, which included members of the SEHPCAC as well as any interested parties, to discuss and debate proposed changes and public comments. Related documentation and reports posted the **SEHPCAC** are on http://www.iccsafe.org/cs/SEHPCAC/Pages/default.aspx.

Cost Impact: Will not increase the cost of construction.

GG250-14:807.4-THOMPSON355

## GG251-14 807.5

Proponent: Barry Greive, representing Target Corporation (barry greive@target.com)

### Revise as follows:

**807.5 Special inspections for sound levels.** An approved agency, funded by the building owner, shall furnish report(s) of test findings indicating that the sound level results are in compliance with this section, applicable laws and ordinances, and the construction documents. Discrepancies shall be brought to the attention of the design professional and *code official* prior to the completion of that work. A final testing report documenting required testing and corrections of any discrepancies noted in prior tests shall be submitted at a point in time agreed upon by the building owner, or building owner's agent, design professional, and the *code official* for purposes of demonstrating compliance.

**Exception:** Special Inspections and reports are not required for approved assemblies with an established sound transmission class (STC) rating.

**Reason:** Special inspections are not needed on assemblies that have already been tested and have an established sound rating. 807.6 has an exception and this should have also been carried over to this section since they are similar in nature, this will bring consistency to section 807. A similar proposal is being carried to 807.5 for consistency.

Cost Impact: Will not increase the cost of construction.

GG251-14:807.5 #2-GREIVE1111

## GG252-14 807.5

**Proponent:** John Williams, CBO, Chair, representing ICC Adhoc Health Care Committee (AHC@iccsafe.org)

### Revise as follows:

**807.5** Special inspections for sound levels. An approved agency, funded by the building owner, shall furnish report(s) of test findings indicating that the sound level results are in compliance with this section, applicable laws and ordinances, and the construction documents. Discrepancies shall be brought to the attention of the design professional and *code official* prior to the completion of that work. A final testing report documenting required testing and corrections of any discrepancies noted in prior tests shall be submitted at a point in time agreed upon by the building owner, or building owner's agent, design professional, and the *code official* for purposes of demonstrating compliance.

**Exception:** Group 1-2, Condition 2 occupancies that comply with 2010 FGI-ASHE are not required to furnish a report of test findings of the sound level results.

**Reason:** Hospitals that follow the 2010 FGI Guidelines are required to be designed and constructed to specific sound transmission and sound level requirements for each particular section of the building. These requirements are specific to the clinical needs of the patients based on the level of care they are receiving. Since the Table 807.3.2 specifically requires the use of the 2010 FGI Guidelines, inspections should follow the requirements in that document.

This proposal is submitted by the ICC Ad Hoc Committee for Healthcare (AHC). The AHC was established by the ICC Board of Directors to evaluate and assess contemporary code issues relating to hospitals and ambulatory healthcare facilities. The AHC is composed of building code officials, fire code officials, hospital facility engineers, and state healthcare enforcement representatives. The goals of the committee are to ensure that the ICC family of codes appropriately addresses the fire and life safety concerns of a highly specialized and rapidly evolving healthcare delivery system. This process is part of a joint effort between ICC and the American Society for Healthcare Engineering (ASHE), a subsidiary of the American Hospital Association, to eliminate duplication and conflicts in healthcare regulation. Since its inception in April, 2011, the AHC has held 11 open meetings and over 162 workgroup calls which included members of the AHC as well as any interested party to discuss and debate the proposed changes. All meeting materials and reports are posted on the AHC website at: http://www.iccsafe.org/cs/AHC/Pages/default.aspx

Cost Impact: Will not increase the cost of construction.

GG252-14: 807.5-PAARLBERG664

## GG253-14

807.5, 807.5.1, 807.5.2, 807.5.4, 807.6

**Proponent:** Maureen Traxler, Seattle Dept of Planning & Development, representing Seattle Dept of Planning & Development (maureen.traxler@seattle.gov)

### Revise as follows:

- **807.5** Special inspections—Commissioning for sound levels. An approved agency, funded by the building owner, shall furnish report(s) of test findings indicating that the sound level results are in compliance with this section, applicable laws and ordinances, and the construction documents. Discrepancies shall be brought to the attention of the design professional and *code official* prior to the completion of that work. A final testing report documenting required testing and corrections of any discrepancies noted in prior tests shall be submitted at a point in time agreed upon by the building owner, or building owner's agent, design professional, and the *code official* for purposes of demonstrating compliance.
- 807.5.1 Testing for mechanical and electrical generator equipment outside of buildings. Special inspections—Commissioning shall be conducted in accordance with Section 903.1 to demonstrate compliance with the requirements of Section 807.3.1. Testing shall be conducted following the complete installation of the equipment or generators, the installation of sound reduction barriers, and balancing and operation of the equipment or generators. Testing shall be at locations representing the four cardinal directions from the face of the project building. Such testing shall demonstrate that the equipment is capable of compliance with the night-time limits under normal night-time operating conditions, and if higher sound levels are possible during the daytime, compliance with the daytime limits shall also be demonstrated.
- **807.5.2 Testing for building system background noise.** Commissioning Special inspections shall be conducted in accordance with Section 903.1 to demonstrate compliance with the requirements of Section 807.3.2. Testing shall be executed within not less than 50 percent of the total number of rooms contained in a building or structure of the types listed in Table 807.3.2 for the given occupancy in accordance with Table 903.1. Testing shall occur following the complete installation of the equipment and systems, the installation of any sound reduction barriers, and balancing and operation of the equipment and systems.
- **807.5.4 HVAC** background sound. HVAC system caused background sound levels for all modes of operation within rooms shall be in accordance with the lower and upper noise criteria (NC) limits as shown in Table 807.3.2. Commissioning Special inspections shall be required and conducted in accordance with Section 903.1 in order to demonstrate compliance.
- **807.6** Special inspections—Commissioning for sound transmission. An approved agency, employed by the building owner, shall furnish report(s) of test findings indicating that the results are in compliance with this section and the construction documents. Discrepancies shall be brought to the attention of the design professional and *code official* prior to the completion of that work. A final testing report documenting required testing and corrections of any discrepancies noted in prior tests shall be submitted at a point in time agreed upon by the building owner, or building owner's agent, design professional, and the *code official* for purposes of demonstrating compliance.

**Exception:** Test reports are not required for *approved* assemblies with an established sound transmission class (STC) rating.

**Reason:** The testing required by Sections 807.5 and 807.6 is more like commissioning than special inspection. These sections require testing to show that the required sound level and sound transmission ratings are achieved. They require testing, not inspection. Both sections require the testing to be done according to Section 903, Commissioning.

Chapter 2 defines commissioning as "A process that verifies and documents that the selected building and site systems have been designed, installed, and function in accordance with the owner's project requirements and construction documents,

and minimum code requirements" The purpose of the testing required by Sections 807.5 and 807.6 is to verify that the equipment functions in compliance with the requirements of Table 807.3.1 and 807.3.2.

Cost Impact: Will not increase the cost of construction.

GG253-14:807.5 #1-TRAXLER1136

# **GG254-14** 807.5, 807.6

**Proponent:** Maureen Traxler, Seattle Dept of Planning & Development, representing Seattle Dept of Planning & Development (maureen.traxler@seattle.gov)

### Revise as follows:

**807.5** Special inspections for sound levels. An approved agency, employed funded by the building owner, shall furnish report(s) of test findings indicating that the sound level results are in compliance with this section, applicable laws and ordinances, and the construction documents. Discrepancies shall be brought to the attention of the contractor for correction. If they are not corrected, the discrepancies shall be brought to the attention of the design professional and code official prior to the completion of that work. A final testing report documenting required testing and corrections of any discrepancies noted in prior tests shall be submitted at a point in time agreed upon by the building owner, or building owner's agent, design professional, and the code official for purposes of demonstrating compliance.

**807.6 Special inspections for sound transmission.** An approved agency, employed by the building owner, shall furnish report(s) of test findings indicating that the results are in compliance with this section and the construction documents. Discrepancies shall be brought to the attention of the contractor for correction. If they are not corrected, the discrepancies shall be brought to the attention of the design professional and *code official* prior to the completion of that work. A final testing report documenting required testing and corrections of any discrepancies noted in prior tests shall be submitted at a point in time agreed upon by the building owner, or building owner's agent, design professional, and the *code official* for purposes of demonstrating compliance.

**Exception:** Test reports are not required for *approved* assemblies with an established sound transmission class (STC) rating.

**Reason:** The special inspection sections for acoustics are revised to be more consistent with the IBC. Section 807.5 is modified to be consistent with Section 807.6 and IBC Section 1704.2 which state that the owner or the designer employs rather than funds the special inspection agency.

"Applicable laws and ordinances" is deleted for consistency with Section 807.6. In addition, the code official may not have authority to enforce these other laws, and the other laws should have their own enforcement mechanisms independent of the IGCC. The phrase is extremely vague and open-ended. How could the special inspector or code official say whether the project complies with unnamed laws?

An additional step is added to the inspection process in Sections 807.5 and 807.6 that gives the contractor a chance to correct deficiencies before the designer and code official are notified. IBC Section 1704.2.4 also contains this provision.

Cost Impact: Will not increase the cost of construction

GG254-14:807.5 #2-TRAXLER1149

## GG255-14

807.5.3, 807.5.4, 807.6, 807.6.1, 807.6.2

**Proponent:** Brenda Thompson, Clark County Development Services, Las Vegas, NV, representing Chair of the ICC Sustainability, Energy and High Performance Code Action Committee (SEHPCAC) SEHPCAC

### Delete without substitution:

**807.5.3 Separating assemblies.** Wall and floor-ceiling assemblies that separate a mechanical or emergency generator equipment room or space from the remainder of the building shall have a sound transmission class (STC) of not less than 60 determined in accordance with ASTM E 90 and ASTM E 413, or for concrete masonry and clay masonry assemblies as calculated in accordance with TMS 0302 or as determined in accordance with ASTM E 90 and ASTM E 413.

**807.5.4 HVAC background sound.** HVAC system caused background sound levels for all modes of operation within rooms shall be in accordance with the lower and upper noise criteria (NC) limits as shown in Table 807.3.2. Special inspections shall be required and conducted in accordance with Section 903.1 in order to demonstrate compliance.

**807.6 Special inspections for sound transmission.** An approved agency, employed by the building owner, shall furnish report(s) of test findings indicating that the results are in compliance with this section and the construction documents. Discrepancies shall be brought to the attention of the design professional and *code official* prior to the completion of that work. A final testing report documenting required testing and corrections of any discrepancies noted in prior tests shall be submitted at a point in time agreed upon by the building owner, or building owner's agent, design professional, and the *code official* for purposes of demonstrating compliance.

**Exception:** Test reports are not required for approved assemblies with an established sound transmission class (STC) rating.

807.6.1 Testing for mechanical and emergency generator equipment outside of buildings. In accordance with Section 807.3.1, all mechanical and emergency generator equipment shall be field tested in accordance with Table 903.1. Testing shall be conducted following the complete installation of the equipment or generators, the installation of sound reduction barriers, and balancing and operation of the equipment or generators. Testing shall be at locations representing the four cardinal directions from the face of the project building. Such testing shall occur on a Tuesday, Wednesday or Thursday at both the day and night times within the periods shown in Table 807.3.1.

**807.6.2 Testing for building system background noise.** Testing shall be executed in accordance with Section 807.3.1 within not less than 50 percent of the total number of rooms contained in a building or structure, exclusive of closets and storage rooms less than 50 square feet (4.65 m²) in area, and exclusive of toilet facilities in accordance with Table 903.1. Testing shall occur following the complete installation of theequipment and systems, the installation of any sound reduction barriers, and balancing and operation of the equipment and systems.

**Reason:** This proposal deletes sections that are essentially duplicated in Section 807. The following sections are the duplicated sections that are to remain unchanged:

**807.2.2 Mechanical and emergency generator equipment and systems.** Wall and floor-ceiling assemblies that separate a mechanical equipment room or space from the remainder of the building shall have a sound transmission class (STC) of not less than 50 or an apparent sound transmission class (ASTC) of not less than 45 if the completed construction is field tested, Wall and floor-ceiling assemblies that separate a generator equipment room or space from the remainder of the building shall have a sound transmission class (STC) of not less than 60 or an apparent sound transmission class (ASTC) of not less than 55 if the completed construction is field tested.

**807.3.2 Sound of HVAC and mechanical systems within buildings.** Sound levels within rooms generated by HVAC and mechanical systems within the building, including electrical generators used regularly but excluding emergency generators, for all modes of operation shall not exceed the limits shown in Table 807.3.2.

**807.4 Structure-borne sounds.** Floor and ceiling assemblies between dwelling rooms or dwelling units and between dwelling rooms or dwelling units and public or service areas within the structure in occupancies classified as Group A1, A2, A3, B, E, I, M or R shall have an impact insulation classification (IIC) rating of not less than 50 where laboratory-tested and 45 where field-tested when tested in accordance with ASTM E 492. New laboratory tests for impact insulation class (IIC) of an assembly are not required where the IIC has been established by prior tests.

**807.5** Special inspections for sound levels. An approved agency, funded by the building owner, shall furnish report(s) of test findings indicating that the sound level results are in compliance with this section, applicable laws and ordinances, and the construction documents. Discrepancies shall be brought to the attention of the design professional and *code official* prior to the completion of that work. A final testing report documenting required testing and corrections of any discrepancies noted in prior tests shall be submitted at a point in time agreed upon by the building owner, or building owner's agent, design professional, and the *code official* for purposes of demonstrating compliance.

**807.5.1 Testing for mechanical and electrical generator equipment outside of buildings.** Special inspections shall be conducted in accordance with Section 903.1 to demonstrate compliance with the requirements of Section 807.3.1. Testing shall be conducted following the complete installation of the equipment or generators, the installation of sound reduction barriers, and balancing and operation of the equipment or generators. Testing shall be at locations representing the four cardinal directions from the face of the project building. Such testing shall demonstrate that the equipment is capable of compliance with the night-time limits under normal night-time operating conditions, and if higher sound levels are possible during the daytime, compliance with the daytime limits shall also be demonstrated.

**807.5.2 Testing for building system background noise.** Special inspections shall be conducted in accordance with Section 903.1 to demonstrate compliance with the requirements of Section 807.3.2. Testing shall be executed within not less than 50 percent of the total number of rooms contained in a building or structure of the types listed in Table 807.3.2 for the given occupancy in accordance with Table 903.1. Testing shall occur following the complete installation of the equipment and systems, the installation of any sound reduction barriers, and balancing and operation of the equipment and systems.

These sections that are proposed to be deleted are virtually identical to the corresponding provisions in Public Version 2.0 of the IgCC (the version that preceded the 2012 IgCC). The sections that remain are the versions that were improved in the code development process that led to the creation of the 2012 IgCC. The IgCC committee in the 2011 Code Development Cycle apparently inadvertently approved code changes that led to this duplication.

Although the sections proposed to be deleted are not identical to those that are to be retained, they are substantially similar. The SEHPCAC realizes that there may be some information in the deleted proposals that may be valid. However, this level of redundancy creates much confusion and any information in the sections that are proposed to be deleted can be addressed in the public comment period by any interested parties.

The following table shows the existing sections to be retained and the corresponding redundant sections that are proposed to be deleted:

Existing Sections/Titles to be Retained	Corresponding Redundant Sections/Titles to be
807.2.2 Mechanical and emergency generator equipment and systems.	807.5.3 Separating assemblies.
807.3.2 Sound of HVAC and mechanical systems within buildings.	807.5.4 HVAC background sound.

807.5 Special inspections for sound levels.	807.6 Special inspections for sound transmission.
807.5.1 Testing for mechanical and electrical generator equipment outside of buildings.	807.6.1 Testing for mechanical and emergency generator equipment outside of buildings.
807.5.2 Testing for building system background	807.6.2 Testing for building system background

This proposal was submitted by the ICC Sustainability Energy and High Performance Code Action Committee (SEHPCAC). The SEHPCAC was established by the ICC Board of Directors to pursue opportunities to improve and enhance International Codes with regard to sustainability, energy and high performance as it relates to the built environment included, but not limited to, how these criteria relate to the International Green Construction Code (IgCC) and the International Energy Conservation Code (IECC). This includes both the technical aspects of the codes as well as the code content in terms of scope and application of referenced standards. In 2012 and 2013, the SEHPCAC has held six two-day open meetings and 50 workgroup calls, which included members of the SEHPCAC as well as any interested parties, to discuss and debate proposed changes and public comments. Related documentation and reports are posted on the SEHPCAC website at: http://www.iccsafe.org/cs/SEHPCAC/Pages/default.aspx.

Cost Impact: Will not increase the cost of construction

GG255-14:807.5.3-THOMPSON356

## GG256-14 807.6

**Proponent:** Barry Greive, Target Corporation, representing Target Corporation (barry.greive@target.com)

### Revise as follows:

**807.6 Special inspections for sound transmission.** An approved agency, employed by the building owner, shall furnish report(s) of test findings indicating that the results are in compliance with this section and the construction documents. Discrepancies shall be brought to the attention of the design professional and *code official* prior to the completion of that work. A final testing report documenting required testing and corrections of any discrepancies noted in prior tests shall be submitted at a point in time agreed upon by the building owner, or building owner's agent, design professional, and the *code official* for purposes of demonstrating compliance.

**Exception:** Special Inspections and test reports are not required for approved assemblies with an established sound transmission class (STC) rating.

**Reason:** Special inspections are not needed on assemblies that have already been tested and have an established sound rating. This is a minor change to this exception to clarify that not only the report is not needed the special inspection is not needed for these already tested assemblies. A similar proposal is submitted for 807.5. This will bring consistency to section 807.

Cost Impact: Will not increase the cost of construction.

GG256-14:807.6-GREIVE1115

## GG257-14 807.6

**Proponent:** John Williams, CBO, Chair, representing ICC Adhoc Health Care Committee (AHC@iccsafe.org)

### Revise as follows:

**807.6 Special inspections for sound transmission.** An approved agency, employed by the building owner, shall furnish report(s) of test findings indicating that the results are in compliance with this section and the construction documents. Discrepancies shall be brought to the attention of the design professional and *code official* prior to the completion of that work. A final testing report documenting required testing and corrections of any discrepancies noted in prior tests shall be submitted at a point in time agreed upon by the building owner, or building owner's agent, design professional, and the *code official* for purposes of demonstrating compliance.

## Exceptions:

- 1. Test reports are not required for *approved* assemblies with an established sound transmission class (STC) rating.
- 2. Group I-2, Condition 2 occupancies that comply with 2010 FGI-ASHE are not required furnishing a report of test findings of the sound transmission results.

**Reason:** Hospitals that follow the 2010 FGI Guidelines are required to be designed and constructed to specific sound transmission and sound level requirements for each particular section of the building. These requirements are specific to the clinical needs of the patients based on the level of care they are receiving. Since the Table 807.3.2 specifically requires the use of the 2010 FGI Guidelines, inspections should follow the requirements in that document.

This proposal is submitted by the ICC Ad Hoc Committee for Healthcare (AHC). The AHC was established by the ICC Board of Directors to evaluate and assess contemporary code issues relating to hospitals and ambulatory healthcare facilities. The AHC is composed of building code officials, fire code officials, hospital facility engineers, and state healthcare enforcement representatives. The goals of the committee are to ensure that the ICC family of codes appropriately addresses the fire and life safety concerns of a highly specialized and rapidly evolving healthcare delivery system. This process is part of a joint effort between ICC and the American Society for Healthcare Engineering (ASHE), a subsidiary of the American Hospital Association, to eliminate duplication and conflicts in healthcare regulation. Since its inception in April, 2011, the AHC has held 11 open meetings and over 162 workgroup calls which included members of the AHC as well as any interested party to discuss and debate the proposed changes. All meeting materials and reports are posted on the AHC website at:http://www.iccsafe.org/cs/AHC/Pages/default.aspx

Cost Impact: Will not increase the cost of construction

GG257-14:807.6-PAARLBERG666

## GG258-14

302.1, 807, 903.1, Appendix E (New)

Proponent: Mark Nowak, representing Steel Framing Alliance

Revise as follows:

### 807 APPENDIX E ACOUSTICS

The provisions contained in this appendix are not mandatory unless specifically referenced in the adopting ordinance.

**807.1 E101.1 Sound transmission and sound levels.** Where required by Table 302.1, Buildings and tenant spaces shall comply with the minimum sound transmission class and maximum sound level requirements of Sections E101.2 807.2 through E101.5.2 807.5.2.

**Exception:** The following buildings and spaces need not comply with this section:

- Building or structures that have the interior environment open to the exterior environment.
- 2. Parking structures.
- 3. Concession stands and toilet facilities in Group A-4 and A-5 occupancies.

**807.2** <u>E101.2</u> **Sound transmission.** Sound transmission classes established by laboratory measurements shall be determined in accordance with ASTM E 413 based on measurements in accordance with ASTM E 90. Sound transmission classes for concrete masonry and clay masonry assemblies shall be calculated in accordance with TMS 0302 or determined in accordance with ASTM E 413 based on measurements in accordance with ASTM E 90. Field measurements of completed construction, if conducted, shall be in accordance with ASTM E 336 where conditions regarding room size and absorption required in ASTM E 336 are met.

807.2.1 E101.2.1 Interior sound transmission. Wall and floor-ceiling assemblies that separate Group A and F occupancies from one another or from Group B, I, M or R occupancies shall have a sound transmission class (STC) of not less than 60 or an apparent sound transmission class (ASTC) of not less than 55 if the completed construction is field tested. Wall and floor-ceiling assemblies that separate Group B, I, M or R occupancies from one another shall have a sound transmission class (STC) of not less than 50 or an apparent sound transmission class (ASTC) of not less than 45 if the completed construction is field tested. Wall and floor-ceiling assemblies that separate Group R condominium occupancies from one another or from other Group B, I, M or R occupancies shall have a sound transmission class (STC) of not less than 55 or an apparent sound transmission class (ASTC) of not less than 50 if the completed construction is field tested.

**Exception:** This section shall not apply to wall and floor-ceiling assemblies enclosing:

- 1. Public entrances to tenants of covered and open mall buildings.
- 2. Concession stands and lavatories in Group A-4 and A-5 occupancies.
- 3. Spaces and occupancies that are accessory to the main occupancy.

807.2.2 E101.2.2 Mechanical and emergency generator equipment and systems. Wall and floor-ceiling assemblies that separate a mechanical equipment room or space from the remainder of the building shall have a sound transmission class (STC) of not less than 50 or an apparent sound transmission class (ASTC) of not less than 45 if the completed construction is field tested, Wall and floor-ceiling assemblies that separate a generator equipment room or space from the remainder of the

building shall have a sound transmission class (STC) of not less than 60 or an apparent sound transmission class (ASTC) of not less than 55 if the completed construction is field tested.

**807.3** <u>E101.3</u> **Sound levels.** The design and construction of mechanical and electrical generator systems and of walls and floor-ceilings separating such equipment from the outdoors or other building space shall achieve sound levels not greater than specified in Sections <u>E101.3.1</u> <u>807.3.1</u> and <u>E101.3.2</u> <u>807.3.2</u> during the normal operation of mechanical equipment and generators. Electrical generators used only for emergencies are exempt from the limits on sound levels within the building and need only meet daytime limits for sound-reaching boundaries. Where necessary, walls and floor-ceiling assemblies with sound transmission class (STC) ratings greater than specified in Section E101.2.2 <u>807.2.2</u> shall be used to meet this requirement.

**807.3.1** E101.3.1 Sound of mechanical and electrical generator equipment outside of buildings. Where mechanical equipment or electrical generators are located outside of the building envelope or their sound is exposed to the exterior environment, the sound reaching adjacent properties shall comply with all applicable ordinances and zoning performance standards. In the absence of an ordinance or zoning performance standard specifying sound limits at the boundary, or a law specifying different limits if limits are imposed, an adjacent property at the boundary shall not be subjected to a sound level greater than indicated in Table E101.3.1 807.3.1 because of the sound of the equipment. Where a generator is used only for providing emergency power and all periodic operational testing is done during the daytime period of Table E101.3.1 807.3.1, the sound of a generator during the night-time hours shall meet the daytime limits.

# TABLE 807.3.1 E101.3.1 MAXIMUM PERMISSIBLE OUTDOOR A-WEIGHTED SOUND LEVELS

(Portions of table not shown remain unchanged.)

**807.3.2** E101.3.2 Sound of HVAC and mechanical systems within buildings. Sound levels within rooms generated by HVAC and mechanical systems within the building, including electrical generators used regularly but excluding emergency generators, for all modes of operation shall not exceed the limits shown in Table E101.3.2 807.3.2.

# TABLE 807.3.2 E101.3.2 MAXIMUM PERMISSIBLE INDOOR BACKGROUND SOUND IN ROOMS

(Portions of table not shown remain unchanged.)

807.4 E101.4 Structure-borne sounds. Floor and ceiling assemblies between dwelling rooms or dwelling units and between dwelling rooms or dwelling units and public or service areas within the structure in occupancies classified as Group A1, A2, A3, B, E, I, M or R shall have an impact insulation classification (IIC) rating of not less than 50 where laboratory-tested and 45 where field-tested when tested in accordance with ASTM E 492. New laboratory tests for impact insulation class (IIC) of an assembly are not required where the IIC has been established by prior tests.

**807.5**-E101.5 Special inspections for sound levels. An approved agency, funded by the building owner, shall furnish report(s) of test findings indicating that the sound level results are in compliance with this section, applicable laws and ordinances, and the construction documents. Discrepancies shall be brought to the attention of the design professional and *code official* prior to the completion of that work. A final testing report documenting required testing and corrections of any discrepancies noted in prior tests shall be submitted at a point in time agreed upon by the building owner, or building owner's agent, design professional, and the *code official* for purposes of demonstrating compliance.

### Add new table as follows:

# TABLE E101.5(1) COMMISSIONING PLAN FOR SOUND TRANSMISSION

SYSTEM REQUIRING VERIFICATION	COMMISSIONING PLAN FOR SOUND TRANSMISSION	PREOCCUPANCY	POST-OCCUPANY METHOD
Mechanical and emergency generator equipment located outside buildings or located where exposed to exterior environment	<u>X</u>	<u>None</u>	Field testing and verification
HVAC background noise	X	<u>None</u>	Field testing and verification

### Revise as follows:

807.5.1 E101.5.1 Testing for mechanical and electrical generator equipment outside of buildings. Special inspections shall be conducted in accordance with Section 903.1 to demonstrate compliance with the requirements of Section E101.3.1 807.3.1. Testing shall be conducted following the complete installation of the equipment or generators, the installation of sound reduction barriers, and balancing and operation of the equipment or generators. Testing shall be at locations representing the four cardinal directions from the face of the project building. Such testing shall demonstrate that the equipment is capable of compliance with the night-time limits under normal night-time operating conditions, and if higher sound levels are possible during the daytime, compliance with the daytime limits shall also be demonstrated.

807.5.2 E101.5.2 Testing for building system background noise. Special inspections shall be conducted in accordance with Section 903.1 to demonstrate compliance with the requirements of Section E101.3.2 807.3.2. Testing shall be executed within not less than 50 percent of the total number of rooms contained in a building or structure of the types listed in Table E101.3.2 807.3.2 for the given occupancy in accordance with Table E101.5 (1) 903.4. Testing shall occur following the complete installation of the equipment and systems, the installation of any sound reduction barriers, and balancing and operation of the equipment and systems.

807.5.3 E101.5.3 Separating assemblies. Wall and floor-ceiling assemblies that separate a mechanical or emergency generator equipment room or space from the remainder of the building shall have a sound transmission class (STC) of not less than 60 determined in accordance with ASTM E 90 and ASTM E 413, or for concrete masonry and clay masonry assemblies as calculated in accordance with TMS 0302 or as determined in accordance with ASTM E 90 and ASTM E 413.

**807.5.4 E101.5.4 HVAC background sound.** HVAC system caused background sound levels for all modes of operation within rooms shall be in accordance with the lower and upper noise criteria (NC) limits as shown in Table <u>E101.3.2</u> 807.3.2. Special inspections shall be required and conducted in accordance with Section 903.1 in order to demonstrate compliance.

**807.6** E101.6 Special inspections for sound transmission. An approved agency, employed by the building owner, shall furnish report(s) of test findings indicating that the results are in compliance with this section and the construction documents. Discrepancies shall be brought to the attention of the design professional and *code official* prior to the completion of that work. A final testing report documenting required testing and corrections of any discrepancies noted in prior tests shall be submitted at a point in time agreed upon by the building owner, or building owner's agent, design professional, and the *code official* for purposes of demonstrating compliance.

**Exception:** Test reports are not required for *approved* assemblies with an established sound transmission class (STC) rating.

**807.6.1** E101.6.1 Testing for mechanical and emergency generator equipment outside of buildings. In accordance with Section E101.3.1 807.3.1, all mechanical and emergency generator equipment shall be field tested in accordance with Table E101.5 (1) 903.1. Testing shall be conducted following the complete installation of the equipment or generators, the installation of sound reduction barriers, and balancing and operation of the equipment or generators. Testing shall be at locations representing the four cardinal directions from the face of the project building. Such testing shall occur on a Tuesday, Wednesday or Thursday at both the day and night times within the periods shown in Table E101.3.1 807.3.1.

**807.6.2** E101.6.2 Testing for building system background noise. Testing shall be executed in accordance with Section E101.3.1 807.3.1 within not less than 50 percent of the total number of rooms contained in a building or structure, exclusive of closets and storage rooms less than 50 square feet  $(4.65 \text{ m}^2)$  in area, and exclusive of toilet facilities in accordance with Table E101.5(1) 903.1. Testing shall occur following the complete installation of the equipment and systems, the installation of any sound reduction barriers, and balancing and operation of the equipment and systems.

TABLE 302.1
REQUIREMENTS DETERMINED BY THE JURISDICTION

CHAPTER 8. INDOOR ENVIRONMENTAL QUALITY AND COMFORT				
804.2	Post-Construction Pre-Occupancy Baseline IAQ Testing	□Yes	□No	
807.1	Sound transmission and sound levels	□Yes	□No	

(Portions of table not shown remain unchanged.)

TABLE 903.1 COMMISSIONING PLAN

CONSTRUCTION				OCCURREN	ICE	
OR SYSTEM REQUIRING VERIFICATION	PREOCCUPANCY	POST- OCCUPANCY	METHOD	Preoccupancy	Post- occupanc y	SECTION/ REFERENCED STANDARD
	Chapter 8	: Indoor Enviro	onmental Qu	uality and Comfort		
	Building constru	ction, features,	operations an	d maintenance facilita	tion	
Air-handling system access	x	X	Field inspection and verification	During construction and prior to occupancy	18 - 24 months	802.2
Air-handling system filters	Х	х	Field inspection and verification	During construction and prior to occupancy	18 - 24 months	802.3

CONSTRUCTION				OCCURREN	ICE	
OR SYSTEM REQUIRING VERIFICATION	PREOCCUPANC	POST- OCCUPANO	XY METHOD	Preoccupancy	Post- occupanc y	SECTION/ REFERENCED STANDARD
		H\	/AC systems			
Temperature and humidity in occupied spaces	_	X	Field inspection and verification	-	18 - 24 months	803.2
	Specific	indoor air qua	ality & pollutar	nt control measures		
Listing, installation and venting of fireplaces and combustion appliances	×	_	Field inspection and verification	During construction and prior to occupancy	_	804.1
		Sour	nd transmissio	<del>on</del>		
Mechanical and emergency generator equipment located outside buildings or located where exposed to exterior environment.		None	Field testing and verification	See Section 807.5.1	None	807.5.1
HVAC background sound	×	None	Field testing and verification	See Section 807.5.2	None	<del>807.5.2</del>

For SI: 1 square foot =  $0.0929 \text{ m}^2$ .

(Portions of table not shown remain unchanged.)

**Reason:** The base IRC and IBC codes already address acoustics issues from a basic health and safety perspective. Higher levels of acoustic protection in the IgCC at present are not related to specific improvements in health or safety compared to the base codes. The requirements simply evolved from an argument that more is better.

In addition, there are significant technical issues with this section that would be problematic if not coordinated with local ordinances. For example, the existing language introduces ownership issues into the code. Implementation of a significant part of the requirements for higher STC ratings relies on the term "condominium occupancies" to trigger application. A condominium is not an occupancy use group in the IBC because it is a form of ownership, not a use group or building type. Different types of buildings can be under condominium ownership and this ownership can change throughout the life of the building. Buildings that are not under condominium ownership can be changed to this type of ownership in the future. Often this is regulated in zoning and planning ordinances and that is where these decisions belong.

While there are certainly unique situations where adjacent buildings are impacted by outdoor noise or mechanical equipment, the existing approach in the IgCC does not adequately address this and consists of vague and inconsistent requirements. For example, existing Section 807.3.1 only requires the code requirements to be met in the absence of local laws or ordinances. It does not specify criteria for the local laws or ordinances. An ordinance could be wholly inadequate yet still be used to comply with the IgCC. This section makes the case that acoustics should be a local decision.

Moving the acoustics section to an appendix will assign decision-making on acoustics to the local jurisdiction where specific local conditions and ordinances can be examined for potential conflicts and acceptable protection.

Cost Impact: Will not increase the cost of construction

GG258-14:807-NOWAK310

## GG259-14 808.2

Proponent: David Collins, Preview Group, representing AIA (dcollins@preview-group.com)

### Revise as follows:

**808.2 Applicability.** Daylighting of building spaces in accordance with Section 808.3 shall be required for the following occupancies:

- 1. A Group A-3 occupancy where the specific use of the room or space is for reading areas in libraries, waiting areas in transportation terminals, exhibition halls, gymnasiums, and indoor athletic areas.
- 2. A Group B occupancy where the specific use of the room or space is for educational facilities for students above the 12th grade, laboratories for testing and research, post offices, print shops, offices, and training and skill development not within a school or academic program.
- 3. Group E, F and S occupancies.
- 4. Those portions of Group M occupancies located directly underneath a roof, where the net floor area of the entire occupancy is 10,000 square feet (929 m<sup>2</sup>) or greater.

**Exception:** Daylighting in Group A-3, B, E, F, M and S occupancies is not required in for any of the following rooms and spaces:

- 1. Building spaces where darkness is required for the primary use of the space, including, but not limited to, light-sensitive material handling and darkrooms.
- 2. Building spaces that are required to be cooled below 50°F (10°C).
- 3. Unconditioned buildings that are equipped with exterior doors that, when opened, provide equivalent daylighting.
- 4. Existing buildings undergoing an alteration, repair, movement, or change of occupancy of existing buildings.

**Reason:** It isn't clear in the code what conditions were exceptions to the requirement for daylighting. With this change it is clear that any of these conditions are allowed to exist and be exempt from the occupancy based requirements in Section 808.2. Removal of the terms "rooms and spaces" clarified that these were conditions not necessarily a specific room or space. Also, as presently worded item 4 was inconsistent with items 1 through 3 in format.

Cost Impact: Will not increase the cost of construction

GG259-14:808.2-COLLINS534

# GG260-14

808.2

**Proponent:** Thomas Culp, representing Birch Point Consulting LLC (culp@birchpointconsulting.com)

### Revise as follows:

**808.2 Applicability.** Daylighting of building spaces in accordance with Section 808.3 shall be required for the following occupancies:

- 1. A Group A-3 occupancy where the specific use of the room or space is for reading areas in libraries, waiting areas in transportation terminals, exhibition halls, <u>convention centers</u>, gymnasiums, and indoor athletic areas.
- 2. A Group B occupancy where the specific use of the room or space is for <u>laboratories for testing and research</u>, <u>post offices</u>, <u>print shops</u>, <u>offices</u>, <u>educational facilities for students above the 12th grade</u>., <u>laboratories for testing and research</u>, <u>post offices</u>, <u>print shops</u>, <u>offices</u>, and training and skill development not within a school or academic program.
- 3. Group E, F and S occupancies.
- 4. Those portions of Group M occupancies located directly underneath a roof, where the net floor area of the entire occupancy is 10,000 square feet (929 m<sup>2</sup>) or greater.

**Exception:** Daylighting is not required in the following rooms and spaces:

- 1. Building spaces where darkness is required for the primary use of the space, including, but not limited to, light-sensitive material handling and darkrooms.
- 2. Building spaces that are required to be cooled below 50°F (10°C).
- 3. Unconditioned buildings that are equipped with exterior doors that, when opened, provide equivalent daylighting.
- 4. Alteration, repair, movement, or change of occupancy of existing buildings.

Reason: This proposal simply updates and clarifies the A-3 and B spaces required to have daylighting. The 2015 IECC requires toplighting in convention centers, and the 2012 IgCC already requires daylighting in exhibition halls. This proposal simply makes the codes consistent by adding convention centers to the list of A-3 spaces where daylighting is required.

Additionally, the space names in group B is reordered to add clarity. For instance, the reordering makes it clear that all lab facilities are included, not just those in educational facilities. This is purely editorial.

Cost Impact: Will not increase the cost of construction

GG260-14:808.2 #2-CULP957

## **GG261-14**

### 808.2

**Proponent:** Julie Ruth, JRuth Code Consulting, representing American Architectural Manufacturers Association (julruth@aol.com)

### Revise as follows:

**808.2 Applicability.** Daylighting of building spaces in accordance with Section 808.3 shall be required for the following occupancies:

- A Group A-3 occupancy where the specific use of the room or space is for reading areas in libraries, waiting areas in transportation terminals, exhibition halls, gymnasiums, and indoor athletic areas.
- 2. A Group B occupancy where the specific use of the room or space is for <u>laboratories for testing and research</u>, <u>post offices</u>, <u>print shops</u>, <u>offices</u>, <u>educational facilities for students above the 12th grade</u>., <u>laboratories for testing and research</u>, <u>post offices</u>, <u>print shops</u>, <u>offices</u>, and training and skill development not within a school or academic program.
- 3. Group E, F and S occupancies.
- 4. Those portions of Group M occupancies located directly underneath a roof, where the net floor area of the entire occupancy is 10,000 square feet (929 m²) or greater.

**Exception:** Daylighting is not required in the following rooms and spaces:

- 1. Building spaces where darkness is required for the primary use of the space, including, but not limited to, light-sensitive material handling and darkrooms.
- 2. Building spaces that are required to be cooled below 50°F (10°C).
- Unconditioned buildings that are equipped with exterior doors that, when opened, provide equivalent daylighting.
- 4. Alteration, repair, movement, or change of occupancy of existing buildings.

Reason: The intent of this proposal is to clarify the mandatory daylighting provisions of the 2015 IgCC and improve the consistency between them and the 2015 IECC with regards to Group B occupancies.

The provisions for daylighting in Use Group B occupancies, as currently stated in the 2012 IgCC, is confusing and could be subject to misinterpretation. As written, they could be interpreted as only applying to offices, post offices, print shops, testing laboratories and research facilities that are within educational facilities. Such an interpretation would be inconsistent with the requirements of the 2015 IECC and there is no reason for such a limitation of these provisions. This proposal simply reorganizes the list of spaces given so it is clear it applies to all testing and research laboratories, all offices, all post offices, all print shops, etc.

These revisions clarify the intent of this section and provides for greater consistency with the 2015 IECC.

Cost Impact: Will not increase the cost of construction. This proposal does not add any spaces to the list of those required to have mandatory daylighting. Therefore it would not increase the cost of construction.

GG261-14:808.2 #1-RUTH227

## GG262-14

### 808.2

**Proponent:** Julie Ruth, JRuth Code Consulting, representing American Architectural Manufacturers Association (julruth@aol.com); Thomas Culp, Birch Point Consulting (culp@birchpointconsulting.com)

### Revise as follows:

**808.2 Applicability.** Daylighting of building spaces in accordance with Section 808.3 shall be required for the following occupancies:

- A Group A-3 occupancy where the specific use of the room or space is for reading areas in libraries, waiting areas in transportation terminals, exhibition halls, gymnasiums, and indoor athletic areas.
- 2. A Group B occupancy where the specific use of the room or space is for educational facilities for students above the 12th grade, laboratories for testing and research, post offices, print shops, offices, and training and skill development not within a school or academic program.
- 3. Group E, F and S occupancies.
- 4. Those portions of Group M occupancies located directly underneath a roof, where the net floor area of the entire occupancy is <u>2500</u> <u>10,000</u> square feet (<u>232929</u> m<sup>2</sup>) or greater.

**Exception:** Daylighting is not required in the following rooms and spaces:

- 1. Building spaces where darkness is required for the primary use of the space, including, but not limited to, light-sensitive material handling and darkrooms.
- 2. Building spaces that are required to be cooled below 50°F (10°C).
- 3. Unconditioned buildings that are equipped with exterior doors that, when opened, provide equivalent daylighting.
- 4. Alteration, repair, movement, or change of occupancy of existing buildings.

### Reason:

Ruth: This proposal reduces the threshold size at which Occupancy Group M spaces are required to have mandatory daylighting from 10,000 sq. ft to 2500 sq. ft. The current threshold of 10,000 sq. ft was based upon the provisions of the 2012 IECC. This threshold size was reduced to 2500 sq. ft in

The 2015 IECC. Energy modeling has shown that significant reduction in lighting load can be achieved for open spaces that are much smaller than the 10,000 sq. ft originally addressed in both the IECC and IgCC. Reducing this threshold to 2500 sq. ft, as it was reduced for the 2015 IECC, is appropriate.

**Culp:** The purpose of this proposal is to update the IgCC to be consistent with the revised 2015 IECC toplighting requirement. The 2012 IECC requires a minimum amount of toplighting for certain spaces over 10,000 ft2, and section 808.2 of the 2012 IgCC used the same 10,000 ft2 threshold to determine when daylighting must be provided in Group M occupancies (although the IgCC allows the daylight area to include both toplighting or sidelighting). Following a cost effectiveness study by PNNL for ASHRAE 90.1, both ASHRAE 90.1-2013 and the 2015 IECC were updated to reduce the size threshold to 2,500 ft2. (An exception was also added to account for both toplighting and sidelighting areas.) Therefore, this proposal simply updates the threshold in section 808.2 for Group M occupancies to ensure the 2015 IgCC is consistent.

Cost Impact: Will increase the cost of construction.

Ruth: This proposal would require daylighting in all Use Group M occupancies that are greater than 2500 sq. ft. in area, regardless of ceiling height. It has the potential to increase cost for those Use Group M occupancies that are greater than 2500 sq. ft. in area with ceilings below 15 ft in height. Such buildings represent a relatively small portion of all Use Group M occupancies.

**Culp:** This proposal will increase the cost of construction for Group M spaces between 2,500 ft2 and 10,000 ft2 with ceiling heights less than 15 ft. (Those spaces with ceiling heights greater than 15 ft are already required to meet this requirement in the 2015 IECC.) The 2,500 ft2 threshold was found to meet ASHRAE 90.1 cost effectiveness criteria for ASHRAE 90.1-2013.

GG262-14:808.2 #2-RUTH228

## GG263-14

202 (New), 202, 808.3.1, 808.3.1.2, 808.3, 808.3.1.1, 808.3.2

**Proponent:** Jack Bailey, One Lux Studio, representing International Association of Lighting Designers (jbailey@oneluxstudio.com)

Add new definition as follows:

**DAYLIGHT ZONE.** That portion of a building's interior floor area that is illuminated by natural light.

**Delete without substitution:** 

**DAYLIT AREA.** That portion of a building's interior floor area that is regularly illuminated by natural light.

### Revise as follows:

**808.3 Daylit area of building spaces.** In buildings not greater than two stories above grade, not less than 50 percent of the net floor area shall be located within a daylit area. In buildings three or more stories above grade, not less than 25 percent of the net floor area shall be located within a daylit area. Buildings required to have more than 25,000 square feet (2323 m<sup>2</sup>) of daylit area shall comply with Section 808.3.2. All other buildings shall comply with either Section 808.3.1 or Section 808.3.2.

**Exception:** For buildings not less than three stories above grade with obstructed exterior walls or shaded roofs, the required daylit area shall be modified in accordance with Equation 8-1.

Required daylit area ≥ 25% × TDP

(Equation 8-1)

The total daylight potential (TDP) is a weighted average of the individual daylight potentials for each floor:

TDP = 
$$\Sigma(DP_1 \times FA_1/TF) + (DP_2 \times FA_2/TF) +$$

For floors with roof area immediately above:

$$DP_{1,2} = 1 - [(OW_1/TW_1) \times (OR_1/TR_1)]$$

For floors without roof area immediately above:

 $DP_{1,2} = 1 - (OW_1/TW_1)$ 

The length of obstructed exterior wall for each floor. <u>A wall shall be considered to be obstructed where the distance from the wall to any building or geological formation that would block access to daylight is less than the height from the top of the finished floor to the</u>

OW<sub>1,2.</sub> = top of the building or geologic formation. that does not face a public way or a yard or court complying with Section 1206 of the *International Building Code* or where the distance to any buildings, structures, or geological formations in front of the wall is less than two times the height of the buildings, structures, or geological formations.

For the purposes of this determination, the maximum allowed heights of buildings or structures on adjacent property under existing zoning regulations is permitted to be considered.

 $TW_{1,2}$  = The total length of exterior wall for each floor.

OR<sub>1,2</sub> = The roof area immediately above each floor that is shaded during the peak sun angle on the summer solstice by permanent features of the building, or by permanent features of adjacent buildings or geologic formations.

 $TR_{1,2}$  = The total roof area immediately above each floor.

 $FA_{1,2}$  = The total floor area of each TF = The total building floor area.

### Delete without substitution:

**808.3.1 Daylight prescriptive requirements.** Daylit areas shall comply with Section 808.3.1.1 or 808.3.1.2. For determining the total daylit area, any overlapping daylit areas shall be counted only once.

The total daylight area shall be the sum of the area of all sidelighting daylight zones and the area of all toplighting zones, except that sidelighting daylight zones shall not be included in the calculation of the area of toplighting daylight areas.

### Revise as follows:

808.3.1 808.3.1.1Sidelighting Daylight prescriptive requirements. The daylit area shall be illuminated by fenestration that complies with Table 808.3.1.1 and Figure 808.3.1.1(4). Where fenestration is located in a wall, the daylit area shall extend laterally to the nearest 56-inch-high (1422 mm) partition, or up to 1.0 times the height from the floor to the top of fenestration facing within 45 degrees (0.785 rad) of east or west or up to 1.5 times the height from the floor to the top of all other fenestration, whichever is less, and longitudinally from the edge of the fenestration to the nearest 56-inch-high (1422 mm) partition, or up to 2 feet (610 mm), whichever is less, as indicated in Figure 808.3.1.1(1). Where fenestration is located in a rooftop monitor, the daylit area shall extend laterally to the nearest 56-inch-high (1422 mm) partition, or up to 1.0 times the height from the floor to the bottom of the fenestration, whichever is less, and longitudinally from the edge of the fenestration to the nearest 56-inch-high (1422 mm) partition, or up to 0.25 times the height from the floor to the bottom of the fenestration, whichever is less, as indicated in Figures 808.3.1.1(2) and 808.3.1.1(3).

### Daylit areas shall comply with the following:

- 1. Each daylit area shall be located within a toplight or sidelight daylight zone, determined in accordance with Section C405 of the International Energy Conservation Code.
- 2. The effective aperture of fenestration for the daylight zone, determined in accordance with Equation 8-2, shall comply with Table 808.3.1.
- 3. Overlapping daylight zones shall be counted only once.

 $EA = (AF \times VT)/DA$  (Equation 8-2)

where:

EA = Effective aperture.

AF = Area of fenestration.

*VT* = Visible transmittance of the fenestration.

DA = Daylit area.

# TABLE 808.3.1 808.3.1.1 MINIMUM EFFECTIVE APERTURE

	MINIMUM EFFECTIVE APERTURE (percentage)						
Sidelighting from fenestration in a wall- <del>[see</del> Figure 808.3.1.1(1)]		Sidelighting from rooftop monitor-[see Figures 808.3.1.1(2) and 808.3.1.1(3)]	Toplighting (see Figure 808.3.1.2)				
A	<del>10.0</del> <u>12.5</u>	5.0	1.0				
В	<del>12.0</del> <u>15.0</u>	6.0	1.2				
C°	<del>16.0</del> <u>20.0</u>	8.0	2.2				

- Sky Type A more than 75 percent mean sunshine, in accordance with the NOAA Annual Mean Sunshine Percentage Table.
- Sky Type B 45 percent to 75 percent mean sunshine, in accordance with the NOAA Annual Mean Sunshine Percentage Table.
- c. Sky Type C less than 45 percent mean sunshine, in accordance with the NOAA Annual Mean Sunshine Percentage Table.

### **Delete without substitution:**

# FIGURE 808.3.1.1(1) DAYLIT AREA ADJACENT TO FENESTRATION IN A WALL

# FIGURE 808.3.1.1(2) DAYLIT AREA ADJACENT UNDER A ROOFTOP MONITOR

# FIGURE 808.3.1.1(3) DAYLIT AREA ADJACENT UNDER A ROOFTOP MONITOR

### FIGURE 808.3.1.1(4) SKY TYPES

**808.3.1.2Toplighting.** The daylit area shall be illuminated by a roof fenestration assembly such as a skylight, sloped glazing or tubular daylighting device that complies with Table 808.3.1.1 and Figure 808.3.1.2. The daylit area extends laterally and longitudinally beyond the glazed opening of the roof fenestration assembly to the nearest 56-inch-high (1422 mm) partition, or up to 0.7 times the height from the floor to the bottom of the rough opening of the daylighting well, whichever is less, as indicated in Figure 808.3.1.2.

# FIGURE 808.3.1.2 DAYLIT AREA UNDER A SKYLIGHT

### Revise as follows:

**808.3.2 Daylight performance** requirements <u>path</u>. Each daylit area shall comply with the requirements of either Section 808.3.2.1 or 808.3.2.2. Daylight analysis shall be conducted in accordance with Section 808.3.2.3.

**Reason:** CE294 AMPC1/3 will add the daylight zone definitions and diagrams from the 2012 IgCC into the 2015 IECC. CE36 AS will require that daylight zones are indicated on floor plans submitted for permit to demonstrate compliance with the lighting controls requirements in the IECC 2015. Taken together, these two code change proposals mean that the IECC 2015 now requires a relatively robust and accurate set of daylight zone determinations for all projects, and there is no reason for the IgCC to retain a duplicate set of prescriptive daylighting requirements. There are several aspects to this proposal:

1. The term "daylit area" should no longer be a defined term in the IGCC since it is so close to the term "daylight zone" in the IECC. Furthermore, the term is only used in this section and has a generally understood meaning.

- 2. In Equation 8-1 the requirements for a wall or roof to be obstructed have been modified to match daylight zone terminology in CE294.
- 3. Minimum effective aperture values for fenestration in a wall have been increased by 25% in Table 808.3.1.1 because the depth of a daylight zone in CE294 is 1.0 times the window head height, compared to 1.0 (east-west) or 1.5 (north-south) times the window head height in the IgCC 2012. This increase in the minimum effective aperture will result in the same amount and type of fenestration being required for buildings complying with the 2015 IgCC as compared to the 2012 IgCC (on average).

Cost Impact: Will not increase the cost of construction

GG263-14:808.3 #2-BAILEY594

## GG264-14

## 808.3.1.1, Figure 808.3.1.1(4)

**Proponent:** Jack Bailey, One Lux Studio, representing International Association of Lighting Designers (jbailey@oneluxstudio.com)

### Revise as follows:

**808.3.1.1 Sidelighting.** The daylit area shall be illuminated by fenestration that complies with Table 808.3.1.1 and Figure 808.3.1.1(4). Where fenestration is located in a wall, the daylit area shall extend laterally to the nearest 56-inch-high (1422 mm) partition, or up to 1.0 times the height from the floor to the top of fenestration facing within 45 degrees (0.785 rad) of east or west or up to 1.5 times the height from the floor to the top of all other fenestration, whichever is less, and longitudinally from the edge of the fenestration to the nearest 56-inch-high (1422 mm) partition, or up to 2 feet (610 mm), whichever is less, as indicated in Figure 808.3.1.1(1). Where fenestration is located in a rooftop monitor, the daylit area shall extend laterally to the nearest 56-inch-high (1422 mm) partition, or up to 1.0 times the height from the floor to the bottom of the fenestration, whichever is less, and longitudinally from the edge of the fenestration to the nearest 56-inch-high (1422 mm) partition, or up to 0.25 times the height from the floor to the bottom of the fenestration, whichever is less, as indicated in Figures 808.3.1.1(2) and 808.3.1.1(3).

 $EA = (AF \times VT)/DA$ 

(Equation 8-2)

where:

EA = Effective aperture.

AF = Area of fenestration.

*VT* = Visible transmittance of the fenestration.

DA = Daylit area.

TABLE 808.3.1.1
MINIMUM EFFECTIVE APERTURE

	MINIMUM EFFECTIVE APERTURE (percentage)					
SKY TYPE	Sidelighting from fenestration in a wall [see Figure 808.3.1.1(1)]	Sidelighting from rooftop monitor [see Figures 808.3.1.1(2) and 808.3.1.1(3)]	Toplighting (see Figure 808.3.1.2)			
A	10.0	5.0	1.0			
В	12.0	6.0	1.2			
C°	16.0	8.0	2.2			

a. Sky type as determined in accordance with Section 808.4.Sky Type A - more than 75 percent mean sunshine, in accordance with the NOAA Annual Mean Sunshine Percentage Table.

### **Delete without substitution:**

FIGURE 808.3.1.1(4) SKY TYPES

b. Sky Type B – 45 percent to 75 percent mean sunshine, in accordance with the NOAA Annual Mean Sunshine Percentage Table.

c. Sky Type C - less than 45 percent mean sunshine, in accordance with the NOAA Annual Mean Sunshine Percentage Table.

**Reason:** Figure 808.3.1.1(4) is not necessary and does not offer an accurate way of determining sky types. Sky types should be determined from Section 808.4. The Figure is good supplemental information for the Commentary but should not be in the code book.

Cost Impact: Will not increase the cost of construction

GG264-14:808.3.1.1-BAILEY600

## GG265-14

### 808.3.1.1

**Proponent:** Helen Sanders, representing SAGE Electrochromics Inc.

(helen.sanders@sageglass.com)

### Revise as follows:

808.3.1.1 Sidelighting. The daylit area shall be illuminated by fenestration that complies with Table 808.3.1.1 and Figure 808.3.1.1(4). Where fenestration is located in a wall, the daylit area shall extend laterally to the nearest 56-inch-high (1422 mm) partition, or up to 1.0 times the height from the floor to the top of fenestration facing within 45 degrees (0.785 rad) of east or west or up to 1.5 times the height from the floor to the top of all other fenestration, whichever is less, and longitudinally from the edge of the fenestration to the nearest 56-inch-high (1422 mm) partition, or up to 2 feet (610 mm), whichever is less, as indicated in Figure 808.3.1.1(1). Where fenestration is located in a rooftop monitor, the daylit area shall extend laterally to the nearest 56-inch-high (1422 mm) partition, or up to 1.0 times the height from the floor to the bottom of the fenestration, whichever is less, and longitudinally from the edge of the fenestration to the nearest 56-inch-high (1422 mm) partition, or up to 0.25 times the height from the floor to the bottom of the fenestration, whichever is less, as indicated in Figures 808.3.1.1(2) and 808.3.1.1(3). Vertical fenestration shall be provided with an automatically controlled method for managing glare. Such methods include automatically controlled shading devices or dynamic glazing capable of modulating in multiple steps the amount of light transmitted into the space in response to daylight levels. Control systems shall contain a manual override that shall reset to automatic control after not more than 4 hours.

 $EA = (AF \times VT)/DA$ 

(Equation 8-2)

### where:

EA = Effective aperture.

AF = Area of fenestration.

*VT* = Visible transmittance of the fenestration.

DA = Daylit area.

Reason: The purpose of this proposal is to add consideration of glare control to the prescriptive daylighting requirements of the IgCC. One goal of the IEQ section is to deliver an environment in which occupants are comfortable. Visual comfort is an important area to consider, as occupants' remedies for dealing with visual discomfort can undermine both the energy and the daylighting benefits of a good daylighting design. As such, good daylighting design will always include a dynamic response for glare. The 2012 IgCC requires daylighting for many spaces, as specified in sections 808.2 and 808.3. Within these requirements, the performance option (section 808.3.2) ensures that both daylighting and glare control are considered by setting both minimum and maximum illumination levels that must be met. However, under the prescriptive daylight option, there is no consideration of glare control, even though higher levels of daylight can exacerbate glare discomfort if not properly accounted for in the building design. In the presence of glare, if manual blinds are present, occupants will pull them or place objects (cardboard, paper etc.) permanently on the opening to control the glare. Once blinds are manually shut to counter a temporary glare condition, they usually remain shut the rest of the day, thus negating much of the daylighting benefit even after the sun has moved and there is no more direct glare. [references 1, 2] Therefore, to ensure the intended daylighting benefits are achieved and maintained, this proposal would add language under the prescriptive option to require vertical fenestration to include automatically controlled blinds or dynamic glazing that would respond to glare conditions. Additionally, the system shall include a manual override to allow for individual control, but is required to be reset after a certain amount of time. Alternately, the performance daylight option may be used to allow any method to achieve the same goal as long as the minimum and maximum illumination levels are met.

### Bibliography:

- D Bourgeois, C Reinhart, I Macdonald, "Adding advanced behavior models in whole building energy simulation: A study on the total energy impact of manual and automated lighting control", Energy and Buildings vol 38, #7, July 2006
- C.F. Reinhart, "Lightswitch 2002: a model for manual control of electric lighting and blinds", Solar Energy 77(1) 2004, 15-28.

Cost Impact: Will increase the cost of construction. This proposal will increase the cost of construction when using the prescriptive daylighting path compared to the 2012 IgCC as it now requires glare control to be addressed. The performance path for daylighting already required glare control to be included (through maximum illumination), so cost is not necessarily increased in that path - it depends on the specific method (internal or external shading, dynamic glazing, etc).

GG265-14:808.3.1.1-SANDERS961

## GG266-14

202 (New), Table 302.1, 809 (New)

**Proponent:** David Kapturowski, representing American Association of Radon Scientists and Technologists (dave@spruce.com)

### Revise as follows:

# TABLE 302.1 REQUIREMENTS DETERMINED BY THE JURISDICTION

Section	Section Title or Description and Directives	Jurisdictional Requirements	
CHA	PTER 8. INDOOR ENVIRONMENTAL QUALITY AND C	OMFORT	
804.2	Post-Construction Pre-Occupancy Baseline IAQ Testing	Yes	No
807.1	Sound transmission and sound levels	Yes	No
<u>809.1</u>	Radon for one and two family dwellings (Section 101.3,		

(Portions of table not shown remain unchanged.)

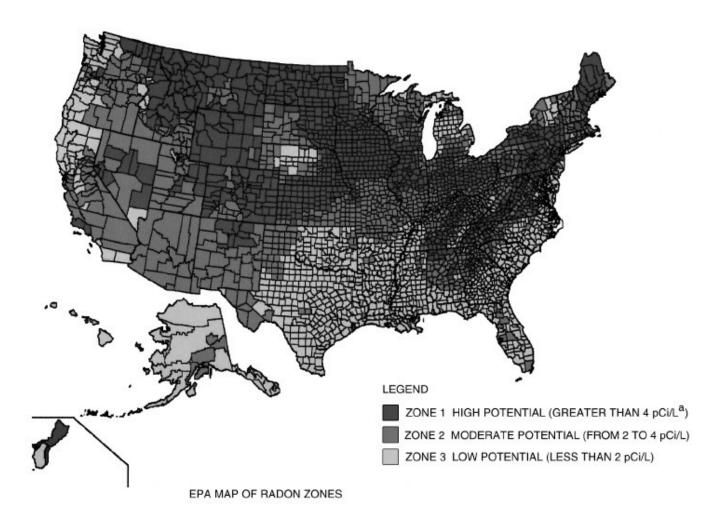
### Add new text as follows:

### SECTION 809 RADON

<u>Mos. 1 General.</u> Where this section is indicated to be applicable in Table 302.1, <u>radon control methods shall be applied to one & two family dwellings not more than three stories in height that are located within geographic areas shown to have a potential for radon gas in the soil. <u>Rough-ins or complete active soil depressurization</u> systems shall be installed to reduce soil gas entry and vapor intrusion so as to establish indoor <u>radon levels</u> below the <u>National Radon Action Level.</u></u>

809.2 Mitigation system required. A rough-in or complete active soil depressurization system shall be installed in accordance with AARST/ANSI CCAH-2013 in dwellings that are located in radon potential zones 1 and 2 in accordance with Section 809.3.

809.3EPA established zones. The radon potential of a building site shall be estimated from the United States Environmental Protection Agency radon potential map as shown in Figure 809.1 or from United States Environmental Protection Agency radon potential by county listing as shown in Table 809.1. Where state or local jurisdictions have published radon potential data, such data shall supersede the information in Figure 809.1 and Table 809.1.



## FIGURE 809.1 EPA MAP OF RADON ZONES

# TABLE 809.1 EPA RADON ZONE 1 and 2 COUNTIES BY STATE<sup>a</sup>

ALABAMA	ALASKA	Zone 2	Gilpin	New Haven
Zone 1	Zone 2	Alameda	Grand	New London
Calhoun	Anchorage Municipality	Alpine	Gunnison	
Clay	Dillingham Census Area	Amador	Huerfano	Zone 2
Cleburne	Fairbanks North Star	Calaveras	Jackson	Litchfield
Colbert	Borough	Contra Costa	Jefferson	Tolland
Coosa	Kenai Peninsula	El Dorado	Kiowa	Windham
Franklin	Borough	Fresno	Kit Carson	
Jackson	Matanuska-Susitna	Inyo	La Plata	DELAWARE
Lauderdale	Borough	Kern	Larimer	Zone 2
Lawrence	Southeast Fairbanks	Los Angeles	Las Animas	New Castle
Limestone	Census Area	Madera	Lincoln	
Madison		Mariposa	Logan	FLORIDA
Morgan	ARIZONA	Mono	Mesa	Zone 2

Talladega	Zone 2	Monterey	Moffat	Alachua
	Apache	Nevada	Montezuma	Citrus
Zone 2	Cochise	Placer	Montrose	Columbia
Autauga	Coconino	Plumas	Morgan	Hillsborough
Barbour	Gila	Riverside	Otero	Leon
Bibb	Graham	San Benito	Ouray	Marion
Blount	Greenlee	San Bernardino	Park	Miami-Dade
Bullock	La Paz	San Francisco	Phillips	Polk
Cherokee	Maricopa	San Luis Obispo	Pitkin	Union
Chilton	Mohave	San Mateo	Prowers	
Cullman	Navajo	Santa Clara	Pueblo	GEORGIA
Dallas	Pima	Santa Cruz	Rio Blanco	Zone 1
DeKalb	Pinal	Sierra	San Miguel	Cobb
Elmore	Santa Cruz	Tulare	Sedgwick	DeKalb
Etowah	Yavapai	Tuolumne	Summit	Fulton
Fayette	Yuma	Yuba	Teller	Gwinnett
Greene			Washington	
Hale	ARKANSAS	COLORADO	Weld	Zone 2
Jefferson	Zone 2	Zone 1	Yuma	Banks
Lamar	Baxter	Adams		Barrow
Lee	Benton	Arapahoe	Zone 2	Bartow
Lowndes	Boone	Baca	Alamosa	Butts
Macon	Carroll	Bent	Archuleta	Carroll
Marion	Fulton	Boulder	Conejos	Catoosa
Marshall	Garland	Broomfield	Costilla	Cherokee
Montgomery	Independence	Chaffee	Eagle	Clarke
Perry	Izard	Cheyenne	Hinsdale	Clayton
Pickens	Marion	Clear Creek	Lake	Coweta
Randolph	Montgomery	Crowley	Mineral	Dawson
Russell	Randolph	Custer	Rio Grande	Douglas
Shelby	Searcy	Delta	Routt	Elbert
St Clair	Sharp	Denver	Saguache	Fannin
Sumter	Stone	Dolores	San Juan	Fayette
Tuscaloosa		Douglas		Floyd
Walker	CALIFORNIA	El Paso	CONNECTICUT	Forsyth
Winston	Zone 1	Elbert	Zone 1	Franklin
	Santa Barbara	Fremont	Fairfield	Gilmer
	Ventura	Garfield	Middlesex	Greene
Habersham	Idaho	Jersey	Hardin	Hendricks
Hall	Kootenai	Jo Daviess	Jackson	Henry
Haralson	Latah	Kane	Jasper	Howard
Harris	Lemhi	Kendall	Jefferson	Huntington
Hart	Shoshone	Knox	Johnson	Jay
Heard	Valley	LaSalle	Kankakee	Jennings
Henry		Lee	Lake	Johnson

Jackson	Zone 2	Livingston	Lawrence	Kosciusko
Jasper	Ada	Logan	Macoupin	LaGrange
Lamar	Bannock	Macon	Madison	Lawrence
Lumpkin	Bear Lake	Marshall	Marion	Madison
Madison	Bingham	Mason	McHenry	Marion
Meriwether	Bonneville	McDonough	Monroe	Marshall
Monroe	Monroe Canyon		Montgomery	Miami
Morgan	Caribou	Menard	Perry	Monroe
Newton	Cassia	Mercer	Pope	Montgomery
Oconee	Franklin	Morgan	Randolph	Noble
Oglethorpe	Jefferson	Moultrie	Richland	Orange
Paulding	Jerome	Ogle	Saline	Putnam
Pickens	Lincoln	Peoria	Shelby	Randolph
Pike	Madison	Piatt	St Clair	Rush
Rabun	Minidoka	Pike	Union	Scott
Richmond	Oneida	Putnam	Wabash	Shelby
Rockdale	Owyhee	Rock Island	Washington	St Joseph
Spalding	Payette	Sangamon	Wayne	Steuben
Stephens	Power	Schuyler	White	Tippecanoe
Talbot	Teton	Scott	Will	Tipton
Towns	Twin Falls	Stark	Williamson	Union
Troup		Stephenson		Vermillion
Union	ILLINOIS	Tazewell	INDIANA	Wabash
Upson	Zone 1	Vermilion	Zone 1	Warren
Walker	Adams	Warren	Adams	Washington
Walton	Boone	Whiteside	Allen	Wayne
White	Brown	Winnebago	Bartholomew	Wells
Whitfield	Bureau	Woodford	Benton	White
	Calhoun		Blackford	Whitley
IDAHO	Carroll	Zone 2	Boone	
Zone 1	Cass	Bond	Carroll	Zone 2
Benewah	Champaign	Christian	Cass	Brown
Blaine	Coles	Clark	Clark	Clay
Boise	De Kalb	Clay	Clinton	Crawford
Bonner	De Witt	Clinton	De Kalb	Daviess
Boundary	Douglas	Cook	Decatur	Dearborn
Butte	Edgar	Crawford	Delaware	Dubois
Camas	Ford	Cumberland	Elkhart	Floyd
Clark	Fulton	DuPage	Fayette	Franklin
Clearwater	Greene	Edwards	Fountain	Gibson
Custer	Grundy	Effingham	Fulton	Greene
Elmore	Hancock	Fayette	Grant	Jackson
Fremont	Henderson	Franklin	Hamilton	Jasper
Gooding	Henry	Gallatin	Hancock	Jefferson
-	Iroquois	Hamilton	Harrison	Knox

Lake	Des Moines	Sac	Lincoln	Elk
LaPorte	Dickinson	Scott	Logan	Franklin
Martin	Dubuque	Shelby	Marion	Greenwood
Morgan	Emmet	Sioux	Marshall	Harper
Newton	Fayette	Story	McPherson	Harvey
Ohio	Ohio Floyd		Meade	Jefferson
Owen	Franklin	Taylor	Mitchell	Labette
Parke	Fremont	Union	Nemaha	Linn
Perry	Greene	Van Buren	Ness	Lyon
Pike	Grundy	Wapello	Norton	Miami
Porter	Guthrie	Warren	Osborne	Montgomery
Posey	Hamilton	Washington	Ottawa	Morris
Pulaski	Hancock	Wayne	Pawnee	Morton
Ripley	Hardin	Webster	Phillips	Neosho
Spencer	Harrison	Winnebago	Pottawatomie	Osage
Starke	Henry	Winneshiek	Pratt	Reno
Sullivan	Howard	Woodbury	Rawlins	Sedgwick
Switzerland	Humboldt	Worth	Republic	Seward
Vanderburgh	Ida	Wright	Rice	Shawnee
Vigo	lowa	g	Riley	Stafford
Warrick	Jackson	KANSAS	Rooks	Stevens
	Jasper	Zone 1	Rush	Sumner
IOWA	Jefferson	Atchison	Russell	Wabaunsee
Zone 1	Johnson	Barton	Saline	Wilson
Adair	Jones	Brown	Scott	Woodson
Adams	Keokuk	Cheyenne	Sheridan	
Allamakee	Kossuth	Clay	Sherman	KENTUCKY
Appanoose	Lee	Cloud	Smith	Zone 1
Audubon	Linn	Decatur	Stanton	Adair
Benton	Louisa	Dickinson	Thomas	Allen
Black Hawk	Lucas	Douglas	Trego	Barren
Boone	Lyon	Ellis	Wallace	Bourbon
Bremer	Madison	Ellsworth	Washington	Boyle
Buchanan	Mahaska	Finney	Wichita	Bullitt
Buena Vista	Marion	Ford	Wyandotte	Casey
Butler	Marshall	Geary		Clark
Calhoun	Mills	Gove	Zone 2	Cumberland
Carroll	Mitchell	Graham	Allen	Fayette
Cass	Monona	Grant	Anderson	Franklin
Cedar	Monroe	Gray	Barber	Green
Cerro Gordo	Montgomery	Greeley	Bourbon	Harrison
Cherokee	Muscatine	Hamilton	Butler	Hart
Chickasaw	O'Brien	Haskell	Chase	Jefferson
Clarke	Osceola	Hodgeman	Chautauqua	Jessamine
Clay	Page	Jackson	Cherokee	Lincoln

Clayton	Palo Alto	Jewell	Clark	Marion
Clinton	Plymouth	Johnson	Coffey	Mercer
Crawford	Pocahontas	Kearny	Comanche	Metcalfe
Dallas	Polk	Kingman	Cowley	Monroe
Davis	Pottawattamie	Kiowa	Crawford	Nelson
Decatur	Poweshiek	Lane	Doniphan	Pendleton
Delaware	Ringgold	Leavenworth	Edwards	Pulaski
Robertson	Letcher	York	Jackson	Douglas
Russell	Lewis	Zone 2	Kalamazoo	Faribault Count
Scott	Livingston	Knox	Lenawee	Fillmore
Taylor	Logan	Sagadahoc	St Joseph	Freeborn
Warren	Lyon	Waldo	Washtenaw	Goodhue
Woodford	Madison	Washington		Grant
	Magoffin		Zone 2	Hennepin
Zone 2	Martin	MARYLAND	Alcona	Houston
Anderson	Mason	Zone 1	Alger	Hubbard
Bath	McCreary	Baltimore	Alpena	Jackson
Bell	McLean	Calvert	Antrim	Kanabec
Boone	Meade	Carroll	Baraga	Kandiyohi
Boyd	Menifee	Frederick	Barry	Kittson
Bracken	Montgomery	Harford	Charlevoix	Lac qui Parle
Breathitt	Morgan	Howard	Clinton	Le Sueur
Breckinridge	Muhlenberg	Montgomery	Dickinson	Lincoln
Butler	Nicholas	Washington	Eaton	Lyon
Caldwell	Ohio		Emmet	Mahnomen
Campbell	Oldham	Zone 2	Genesee	Marshall
Carroll	Owen	Allegany	Gogebic	Martin
Carter	Owsley	Anne Arundel	Houghton	McLeod
Christian	Perry	Baltimore City	Ingham	Meeker
Clay	Pike	Cecil	Ionia	Mower
Clinton	Powell	Charles	Iron	Murray
Crittenden	Rockcastle	Garrett	Kent	Nicollet
Daviess	Rowan	Prince George's	Keweenaw	Nobles
Edmonson	Shelby	Somerset	Lapeer	Norman
Elliott	Simpson		Leelanau	Olmsted
Estill	Spencer	MASSACHUSETTS	Livingston	Otter Tail
Fleming	Todd	Zone 1	Marquette	Pennington
Floyd	Trigg	Essex	Menominee	Pipestone
Gallatin	Trimble	Middlesex	Monroe	Polk
Garrard	Union	Worcester	Montcalm	Pope
Grant	Washington		Montmorency	Ramsey
Grayson	Wayne	Zone 2	Oakland	Red Lake
Greenup	Webster	Barnstable	Otsego	Redwood
Hancock	Whitley	Berkshire	Presque Isle	Renville
Hardin	Wolfe	Bristol	Sanilac	Rice

Harlan		Dukes	Shiawassee	Rock
Henderson	MAINE	Franklin	omawasses	Roseau
Henry	Zone 1	Hampden	MINNESOTA	Scott
Hopkins	Androscoggin	Hampshire	Zone 1	Sherburne
-	Jackson Aroostook		Becker	Sibley
Johnson			Big Stone	Stearns
Kenton	Franklin	Norfolk Plymouth	Blue Earth	Steele
Knott	Hancock		Brown	Stevens
Knox	Kennebec	MICHIGAN	Carver	Swift
Larue	Lincoln	Zone 1	Chippewa	Todd
Laurel	Oxford	Branch	Clay	Traverse
Lawrence	Penobscot	Calhoun	Cottonwood	Wabasha
Lee	Piscataquis	Cass	Dakota	Wadena
Leslie	Somerset	Hillsdale	Dodge	Waseca
Washington	Nodaway	Macon	Beaverhead	Musselshell
Watonwan	Platte	Madison	Big Horn	Petroleum
Wilkin		Maries	Blaine	Sweet Grass
Winona	Zone 2	Marion	Broadwater	Treasure
Wright	Adair	McDonald	Carbon	Wheatland
Yellow Medicine	Audrain	Mercer	Carter	Yellowstone
	Barry	Miller	Cascade	
Zone 2	Barton	Moniteau	Chouteau	NEBRASKA
Aitkin	Bates	Monroe	Custer	Zone 1
Anoka	Benton	Montgomery	Daniels	Adams
Beltrami	Bollinger	Morgan	Dawson	Boone
Benton	Boone	Newton	Deer Lodge	Boyd
Carlton	Caldwell	Oregon	Fallon	Burt
Cass	Callaway	Osage	Fergus	Butler
Chisago	Camden	Ozark	Flathead	Cass
Clearwater	Cape Girardeau	Perry	Gallatin	Cedar
Cook	Carroll	Pettis	Garfield	Clay
Crow Wing	Carter	Phelps	Glacier	Colfax
Isanti	Cedar	Pike	Granite	Cuming
Itasca	Chariton	Polk	Hill	Dakota
Koochiching	Christian	Pulaski	Jefferson	Dixon
Lake	Clark	Putnam	Judith Basin	Dodge
Lake of the Woods	Cole	Ralls	Lake	Douglas
Mille Lacs	Cooper	Randolph	Lewis and Clark	Fillmore
Morrison	Crawford	Ray	Liberty	Franklin
Pine	Dade	Reynolds	Lincoln	Frontier
St Louis	Dallas	Ripley	Madison	Furnas
	Daviess	Saline	McCone	Gage
MISSISSIPPI	DeKalb	Schuyler	Meagher	Gosper
Zone 2	Dent	Scotland	Mineral	Greeley

Alcorn	Alcorn Douglas		Missoula	Hamilton
Chickasaw	Franklin	Shelby	Park	Harlan
Clay	Gasconade	St Charles	Phillips	Hayes
Lee	Gentry	St Clair	Pondera	Hitchcock
Lowndes	Greene	St Francois	Powder River	Jefferson
Noxubee	Grundy	St Louis city	Powell	Johnson
Pontotoc	Harrison	St Louis	Prairie	Kearney
Rankin	Henry	Ste Genevieve	Ravalli	Knox
Union	Hickory	Stone	Richland	Lancaster
Washington	Howard	Sullivan	Roosevelt	Madison
_	Howell	Taney	Rosebud	Nance
MISSOURI	Jasper	Texas	Sanders	Nemaha
Zone 1	Jefferson	Vernon	Sheridan	Nuckolls
Andrew	Johnson	Warren	Silver Bow	Otoe
Atchison	Knox	Washington	Stillwater	Pawnee
Buchanan	Laclede	Wayne	Teton	Phelps
Cass	Lafayette	Webster	Toole	Pierce
Clay	Lawrence	Worth	Valley	Platte
Clinton	Lewis	Wright	Wibaux	Polk
Holt	Lincoln			Red Willow
Iron	Linn	MONTANA	Zone 2	Richardson
Jackson	Livingston	Zone 1	Golden Valley	Saline
Sarpy	Esmeralda	Taos	Putnam	Gaston
Saunders	Humboldt	Zone 2	Rensselaer	Graham
Seward	Nye	Catron	Schoharie	Haywood
Stanton	Storey	Chaves	Schuyler	Iredell
Thayer	Washoe	Cibola	Seneca	Jackson
Thurston		Curry	Steuben	Lincoln
Washington	NEW HAMPSHIRE	De Baca	Sullivan	Macon
Wayne	Zone 1	Dona Ana	Tioga	Madison
Webster	Carroll	Eddy	Tompkins	McDowell
York		Grant	Ulster	Polk
	Zone 2	Guadalupe	Washington	Rutherford
Zone 2	Belknap	Harding	Wyoming	Stokes
Antelope	Cheshire	Hidalgo	Yates	Surry
Banner	Coos	Lea		Swain
Box Butte	Grafton	Lincoln	Zone 2	Vance
Buffalo	Hillsborough	Los Alamos	Clinton	Wake
Chase	Merrimack	Luna	Jefferson	Warren
Cheyenne	Rockingham	McKinley	Lewis	Wilkes
Custer	Strafford	Otero	Monroe	Yadkin
Dawes	Sullivan	Quay	Montgomery	Yancey
Dawson		Roosevelt	Niagara	
Deuel	NEW JERSEY	San Juan	Oneida	NORTH DAKOTA

Dundy	Zone 1	Sandoval	Orleans	Zone 1
Hall	Hunterdon	Sierra	Oswego	Adams
Howard	Mercer	Socorro	Saratoga	Barnes
Keith	Monmouth	Torrance	Schenectady	Benson
Keya Paha	Morris	Union	St Lawrence	Billings
Kimball	Kimball Somerset		Wayne	Bottineau
Merrick	Sussex			Bowman
Morrill	Warren	NEW YORK	NORTH CAROLINA	Burke
Perkins		Zone 1	Zone 1	Burleigh
Scotts Bluff	Zone 2	Albany	Alleghany	Cass
Sheridan	Bergen	Allegany	Buncombe	Cavalier
Sherman	Burlington	Broome	Cherokee	Dickey
Sioux	Camden	Cattaraugus	Henderson	Divide
Valley	Cumberland	Cayuga	Mitchell	Dunn
	Essex	Chautauqua	Rockingham	Eddy
NEVADA	Gloucester	Chemung	Transylvania	Emmons
Zone 1	Hudson	Chenango	Watauga	Foster
Carson City	Middlesex	Columbia		Golden Valley
Douglas	Passaic	Cortland	Zone 2	Grand Forks
Eureka	Salem	Delaware	Alexander	Grant
Lander	Union	Dutchess	Ashe	Griggs
Lincoln		Erie	Avery	Hettinger
Lyon	<b>NEW MEXICO</b>	Genesee	Burke	Kidder
Mineral	Zone 1	Greene	Caldwell	LaMoure
Pershing	Bernalillo	Livingston	Caswell	Logan
White Pine	Colfax	Madison	Catawba	McHenry
	Mora	Onondaga	Clay	McIntosh
Zone 2	Rio Arriba	Ontario	Cleveland	McKenzie
Churchill	San Miguel	Orange	Forsyth	McLean
Elko	Santa Fe	Otsego	Franklin	Mercer
Morton	Huron	Morgan	Adams	Crawford
Mountrail			All a sile a seco	Elk
		Noble	Allegheny	LIK
Nelson	Jefferson Knox	Noble Ottawa	Allegneny Armstrong	Erie
Nelson Oliver				!
	Knox	Ottawa	Armstrong	Erie
Oliver	Knox Licking	Ottawa Paulding	Armstrong Beaver	Erie Fayette
Oliver Pembina	Knox Licking Logan	Ottawa Paulding Portage	Armstrong Beaver Bedford	Erie Fayette Forest
Oliver Pembina Pierce	Knox Licking Logan Madison	Ottawa Paulding Portage Putnam	Armstrong Beaver Bedford Berks	Erie Fayette Forest Greene
Oliver Pembina Pierce Ramsey	Knox Licking Logan Madison Marion	Ottawa Paulding Portage Putnam Sandusky	Armstrong Beaver Bedford Berks Blair	Erie Fayette Forest Greene Jefferson
Oliver Pembina Pierce Ramsey Ransom	Knox Licking Logan Madison Marion Mercer	Ottawa Paulding Portage Putnam Sandusky Scioto	Armstrong Beaver Bedford Berks Blair Bradford	Erie Fayette Forest Greene Jefferson Lawrence
Oliver Pembina Pierce Ramsey Ransom Renville	Knox Licking Logan Madison Marion Mercer Miami	Ottawa Paulding Portage Putnam Sandusky Scioto Trumbull	Armstrong Beaver Bedford Berks Blair Bradford Bucks	Erie Fayette Forest Greene Jefferson Lawrence McKean
Oliver Pembina Pierce Ramsey Ransom Renville Richland	Knox Licking Logan Madison Marion Mercer Miami Montgomery	Ottawa Paulding Portage Putnam Sandusky Scioto Trumbull Vinton	Armstrong Beaver Bedford Berks Blair Bradford Bucks Butler	Erie Fayette Forest Greene Jefferson Lawrence McKean Mercer
Oliver Pembina Pierce Ramsey Ransom Renville Richland Rolette	Knox Licking Logan Madison Marion Mercer Miami Montgomery Morrow	Ottawa Paulding Portage Putnam Sandusky Scioto Trumbull Vinton Washington	Armstrong Beaver Bedford Berks Blair Bradford Bucks Butler Cameron	Erie Fayette Forest Greene Jefferson Lawrence McKean Mercer Pike

Slope	Pike	OKLAHOMA	Clarion	Washington
Stark	Preble	Zone 2	Clearfield	Wayne
Steele	Richland	Adair	Clinton	
Stutsman	Ross	Beaver	Columbia	RHODE ISLAND
Towner	Seneca	Cherokee	Cumberland	Zone 1
Traill	Shelby	Cimarron	Dauphin	Kent
Walsh	Stark	Delaware	Delaware	Washington
Ward	Summit	Ellis	Franklin	
Wells	Tuscarawas	Mayes	Fulton	Zone 2
Williams	Union	Sequoyah	Huntingdon	Newport
	Van Wert	Texas	Indiana	Providence
ОНЮ	Warren		Juniata	
_ ,		005001		SOUTH
Zone 1	Wayne	OREGON	Lackawanna	CAROLINA
Adams	Wyandot	Zone 2	Lancaster	Zone 1
Allen		Baker	Lebanon	Greenville
Ashland	Zone 2	Clatsop	Lehigh	
Auglaize	Ashtabula	Columbia	Luzerne	Zone 2
Belmont	Athens	Crook	Lycoming	Abbeville
Butler	Brown	Gilliam	Mifflin	Anderson
Carroll	Clermont	Grant	Monroe	Cherokee
Champaign	Cuyahoga	Harney	Montgomery	Laurens
Clark	Defiance	Hood River	Montour	Oconee
Clinton	Erie	Jefferson	Northampton	Pickens
Columbiana	Fulton	Klamath	Northumberland	Spartanburg
Coshocton	Gallia	Lake	Perry	York
Crawford	Geauga	Malheur	Schuylkill	
Darke	Henry	Morrow	Snyder	SOUTH DAKOTA
Delaware	Highland	Multnomah	Sullivan	Zone 1
Fairfield	Hocking	Sherman	Susquehanna	Aurora
Fayette	Jackson	Umatilla	Tioga	Beadle
Franklin	Lake	Union	Union	Bon Homme
Greene	Lawrence	Wasco	Venango	Brookings
Guernsey	Lorain	Washington	Westmoreland	Brown
Hamilton	Lucas	Wheeler	Wyoming	Brule
Hancock	Mahoning	Yamhill	York	Buffalo
Hardin	Medina			Campbell
Harrison	Meigs	PENNSYLVANIA	Zone 2	Charles Mix
Holmes	Monroe	Zone 1	Cambria	Clark
Clay	Mellette	Carter	Hutchinson	Wayne
Codington	Pennington	Cheatham	Jeff Davis	Weber
Corson	Shannon	Chester	Lamb	
Davison	Todd	Clay	Lipscomb	VERMONT
Day	Tripp	Cocke	Llano	Zone 2
Deuel	Ziebach	Coffee	Lubbock	Addison

Douglas		Decatur	Lynn	Bennington
Edmunds	TENNESSEE	DeKalb	Mason	Caledonia
Faulk	Zone 1	Dickson	Moore	Essex
Grant	Anderson	Fentress	Ochiltree	Franklin
Hamlin	Bedford	Hamilton	Oldham	Lamoille
Hand	Hand Blount		Parmer	Orange
Hanson			Potter	Orleans
Hughes	Claiborne	Houston	Presidio	Rutland
Hutchinson	Davidson	Johnson	Randall	Washington
Hyde	Giles	Marion	Reeves	Windham
Jerauld	Grainger	McNairy	Roberts	Windsor
Kingsbury	Greene	Montgomery	Sherman	
Lake	Hamblen	Overton	Swisher	VIRGINIA
Lincoln	Hancock	Pickett	Terrell	Zone 1
Lyman	Hawkins	Polk		Alleghany
Marshall	Hickman	Putnam	UTAH	Amelia
McCook	Humphreys	Robertson	Zone 1	Appomattox
McPherson	Jackson	Sevier	Carbon	Augusta
Miner	Jefferson	Stewart	Duchesne	Bath
Minnehaha	Knox	Sumner	Grand	Bland
Moody	Lawrence	Unicoi	Piute	Botetourt
Perkins	Lewis	Van Buren	Sanpete	Brunswick
Potter	Lincoln	Warren	Sevier	Buckingham
Roberts	Loudon	White	Uintah	Campbell
Sanborn	Macon			Chesterfield
Spink	Madison	TEXAS	Zone 2	Clarke
Stanley	Marshall	Zone 2	Beaver	Craig
Sully	McMinn	Armstrong	Box Elder	Cumberland
Turner	Meigs	Bailey	Cache	Dinwiddie
Union	Monroe	Brewster	Daggett	Fairfax
Walworth	Moore	Carson	Davis	Fluvanna
Yankton	Perry	Castro	Emery	Frederick
	Roane	Crosby	Garfield	Giles
Zone 2	Rutherford	Culberson	Iron	Goochland
Bennett	Smith	Dallam	Juab	Henry
Butte	Sullivan	Deaf Smith	Kane	Highland
Custer	Trousdale	Donley	Millard	Lee
Dewey	Union	Floyd	Morgan	Louisa
Fall River	Washington	Garza	Rich	Montgomery
Gregory	Wayne	Gray	Salt Lake	Nottoway
Haakon	Williamson	Hale	San Juan	Orange
Harding	Wilson	Hansford	Summit	Page
Jackson		Hartley	Tooele	Patrick
Jones	Zone 2	Hemphill	Utah	Pittsylvania
Lawrence	Benton	Hockley	Wasatch	Powhatan

Meade	Cannon	Hudspeth	Washington	Pulaski
Roanoke	Pend Oreille	Barbour	Marathon	Oneida
Rockbridge	Skamania	Braxton	Menominee	Outagamie
Rockingham	Spokane	Cabell	Pepin	Ozaukee
Russell	Stevens	Calhoun	Pierce	Polk
Scott	Scott		Portage	Price
Shenandoah	Zone 2	Doddridge	Richland	Racine
Smyth	Adams	Fayette	Rock	Rusk
Spotsylvania	Asotin	Gilmer	Shawano	Sauk
Stafford	Benton	Harrison	St Croix	Sawyer
Tazewell	Columbia	Jackson	Vernon	Sheboygan
Warren	Douglas	Lewis	Walworth	Taylor
Washington	Franklin	Lincoln	Washington	Trempealeau
Wythe	Garfield	Marion	Waukesha	Vilas
-	Grant	Mason	Waupaca	Washburn
Zone 2	Kittitas	Nicholas	Wood	Waushara
Albemarle	Klickitat	Pleasants		Winnebago
Amherst	Lincoln	Putnam	Zone 2	
Arlington	Walla Walla	Raleigh	Adams	WYOMING
Bedford	Whitman	Randolph	Ashland	Zone 1
Buchanan	Yakima	Ritchie	Barron	Albany
Carroll		Roane	Bayfield	Big Horn
Charlotte	<b>WEST VIRGINIA</b>	Taylor	Brown	Campbell
Culpeper	Zone 1	Tucker	Burnett	Carbon
Dickenson	Berkeley	Tyler	Calumet	Converse
Fauquier	Brooke	Upshur	Chippewa	Crook
Floyd	Grant	Wayne	Clark	Fremont
Franklin	Greenbrier	Webster	Columbia	Goshen
Grayson	Hampshire	Wirt	Douglas	Hot Springs
Greene	Hancock	Wood	Dunn	Johnson
Halifax	Hardy		Eau Claire	Laramie
Loudoun	Jefferson	WISCONSIN	Florence	Lincoln
Lunenburg	Marshall	Zone 1	Forest	Natrona
Madison	Mercer	Buffalo	Iron	Niobrara
Mecklenburg	Mineral	Crawford	Jackson	Park
Nelson	Monongalia	Dane	Juneau	Sheridan
Prince Edward	Monroe	Dodge	Kenosha	Sublette
Prince William	Morgan	Door	Kewaunee	Sweetwater
Rappahannock	Ohio	Fond du Lac	La Crosse	Teton
Wise	Pendleton	Grant	Lincoln	Uinta
	Pocahontas	Green	Manitowoc	Washakie
WASHINGTON	Preston	Green Lake	Marinette	
Zone 1	Summers	Iowa	Marquette	Zone 2
Clark	Wetzel	Jefferson	Milwaukee	Platte
Ferry		Lafayette	Monroe	Weston

Okanogan <b>Zone 2</b>	Langlade	Oconto	
------------------------	----------	--------	--

#### Add new definitions as follows:

### SECTION 202 DEFINITIONS

ACTIVE SOIL DEPRESSURIZATION (ASD). A family of radon mitigation systems involving fan-powered soil depressurization, including, but not limited to, sub-slab depressurization and sub-membrane depressurization.

NATIONAL ACTION LEVEL. The indoor radon concentration at which mitigation is recommended. The national action level is defined as the US Environmental Protection Agency's Action Level of 4 pCi/L [148 Bg/m3].

**RADON.** A naturally occurring, chemically inert, radioactive element, Rn-222, that exists as a gas.

**ROUGH-IN.** The installation of all parts and materials of an active soil depressurization system (ASD) that must be completed prior to the placement of concrete, prior to the closure of building cavities and prior to the installation of finish materials. Such parts and materials are gas permeable layers, soil gas retarders, plenums, membranes, piping, suction points, discharge point and wiring.

### Add new standard(s) as follows:

#### AARST/ANSI

CCAH-2013 Reducing Radon in New Construction of 1 & 2 Family Dwellings and Townhouses

Reason: Radon is an important Life/Safety issue which exists in residential construction because of the way homes are constructed and the soil underlying a dwelling's foundation. Occupant sustainability must be the primary goal for Green Building but the IgCC currently only contains provisions for radon in the voluntary Appendix B.

21,000 Americans die each year from radon-induced lung cancer. Geographical areas of the highest radon

21,000 Americans die each year from radon-induced lung cancer. Geographical areas of the highest radon potential in the United States are located in EPA radon zones 1 & 2. This proposal adds radon control features and requires radon testing prior to occupancy to ensure radon levels below the National Radon Action Level of 4 pCi/L.

The EPA estimates that 1 out of 15 of all homes in the US has elevated indoor radon levels. The incidence of elevated radon may be greater than 7 out of 10 homes in some high radon areas. Nonrandomized industry data shows a significant number of homes across the United States have tested high for elevated indoor radon concentrations.

### Radon Test Results Data by State

STATE	STATENAME	TOTAL # TESTS	AVG (pCi/L)	% > EPA Action Level of 4 pCi/L
AL	ALABAMA	11,629	3.8	21.9
AK	ALASKA	432	2.2	13.0
AZ	ARIZONA	7,495	2.1	11.9
AR	ARKANSAS	1,243	2.5	13.7
CA	CALIFORNIA	16,960	2.1	9.1
CO	COLORADO	88,346	6.5	49.0
СТ	CONNECTICUT	41,292	3.4	23.9
DE	DELAWARE	5,539	2.5	17.4
FL	FLORIDA	40,039	1.8	10.2
GA	GEORGIA	27,222	2.6	18.9
HI	HAWAII	94	0.4	2.1
ID	IDAHO	16,138	7.1	40.4
IL	ILLINOIS	84,366	5.1	41.0
IN	INDIANA	18,031	4.7	37.2
IA	IOWA	96,260	6.2	49.3
KS	KANSAS	34,288	5.2	44.0

STATE	STATENAME	TOTAL # TESTS	AVG (pCi/L)	% > EPA Action Level of 4 pCi/L
KY	KENTUCKY	47,575	7.4	43.6
LA	LOUISIANA	786	0.9	3.1
ME	MAINE	5,494	5.9	38.3
MD	MARYLAND	55,949	5.4	33.4
MA	MASSACHUSETTS	29,850	3.8	25.6
MI	MICHIGAN	164,678	3.4	25.4
MN	MINNESOTA	135,419	4.7	42.2
MS	MISSISSIPPI	700	1.2	5.6
MO	MISSOURI	27,771	4.2	31.6
MT	MONTANA	18,082	7.2	46.3
NE	NEBRASKA	27,481	5.7	51.6
NV	NEVADA	1,952	3.0	19.3
NH	NEW HAMPSHIRE	35,974	5.5	34.0
NJ	NEW JERSEY	41,092	4.3	24.1
NM	NEW MEXICO	8,165	3.9	30.2
NY	NEW YORK	66,713	4.8	23.9
NC	NORTH CAROLINA	79,384	3.8	27.5
ND	NORTH DAKOTA	10,887	6.0	50.5
ОН	OHIO	102,352	7.9	49.0
OK	OKLAHOMA	1,356	2.3	9.7
OR	OREGON	13,675	3.5	25.4
PA	PENNSYLVANIA	149,543	8.3	44.3
RI	RHODE ISLAND	8,667	4.2	31.0
SC	SOUTH CAROLINA	38,971	2.7	18.7
SD	SOUTH DAKOTA	4,081	9.8	59.2
TN	TENNESSEE	40,632	4.6	31.8
TX	TEXAS	5,821	2.4	8.7
UT	UTAH	14,636	4.5	33.6
VT	VERMONT	3,231	3.7	23.4
VA	VIRGINIA	62,577	3.5	25.4
WA	WASHINGTON	22,199	7.0	39.3
DC	WASHINGTON DC	6,948	1.6	8.8
WV	WEST VIRGINIA	14,976	6.0	35.0
WI	WISCONSIN	72,694	5.6	41.8
WY	WYOMING	25,090	5.2	39.6
TOTALS		1,834,775		

Source: AARST radon industry test data; published 10/29/2012.

**Cost Impact:** Will increase the cost of construction. This change proposal will slightly increase the cost of construction. Most homes can be built with only a mitigation system Rough-In. If the home tests high for elevated radon then the system can be upgraded with a fan to reduce the indoor radon levels. Cost of mitigation system Rough-In (passive) =\$296\*. Cost of fan driven mitigation system = \$707\* (total cost, not in addition to \$296)

#### \*Source: Annual Builder Practices Report 2011, NAHB Research Center, Inc.

The cost savings for reduced health care resulting from a healthier indoor environment has not been calculated.

**Analysis:** This code change proposal addresses the scope and application of the International Green Construction Code. Therefore, the final action taken on this code change proposal will be limited to an advisory recommendation to the ICC Board of Directors who will determine the final disposition of this code change proposal in accordance with Section 1.3 of CP28, which stipulates that the ICC Board of Directors determines the scope of the I-Codes.

A review of the standard proposed for inclusion in the code, AARST/ANSI #CCAH-2013 with regard to the ICC criteria for referenced standards (Section 3.6 of CP#28) will be posted on the ICC website on or before April 1, 2014.

GG266-14:809 (NEW)-KAPTUROWSKI679

# GG267-14

202, 809 (New), Appendix B

**Proponent:** Jane Malone, National Center for Healthy Housing, representing National Center for Healthy Housing\_(jmalone@nchh.org); Yianice Hernandez (yhernandez@enterprisecommunity.org)

Add new definitions as follows:

### SECTION 202 DEFINITIONS

<u>DRAIN TILE LOOP.</u> A continuous length of drain tile or perforated pipe extending around all or part of the internal or external perimeter of a basement or crawl space footing.

RADON GAS. A naturally occurring, chemically inert, radioactive gas found in soil that is not detectable by human senses.

<u>SOIL-GAS-RETARDER.</u> A continuous membrane of 6-mil (0.15 mm) polyethylene or other equivalent material used to retard the flow of soil gases into a building.

<u>SUBMEMBRANE DEPRESSURIZATION SYSTEM.</u> A system designed to achieve lowersubmembrane air pressure relative to crawl space air pressure by use of a vent drawing air from beneath the soil-gas-retarder membrane.

<u>SUBSLAB DEPRESSURIZATION SYSTEM (Active).</u> A system designed to achieve lower subslab air pressure relative to indoor air pressure by use of a fan-powered vent drawing air from beneath the slab.

<u>SUBSLAB DEPRESSURIZATION SYSTEM (Passive).</u> A system designed to achieve lower subslab air pressure relative to indoor air pressure by use of a vent pipe routed through the conditioned space of a building and connecting the subslab area with outdoor air, thereby relying on the convective flow of air upward in the vent to draw air from beneath the slab.

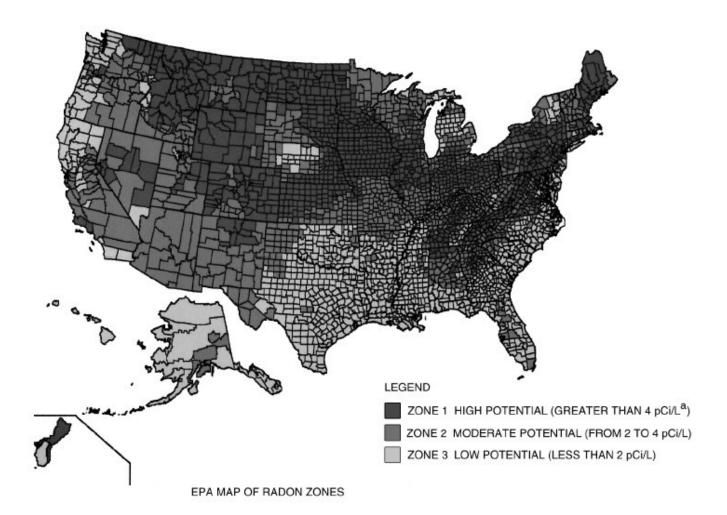
#### Revise as follows:

### B101 809 GENERAL RADON

**B101 809.1 Radon mitigation.** Buildings in areas of High and Moderate Radon Potential (Zone 1 and 2), as determined by Figure 809.1 B101.1 and Table 809.1 B101.1 shall comply with Sections 809.2.1 B201.1 through 809.2.12 B201.10.

TABLE B101809.1
EPA RADON ZONE 1 and 2 COUNTIES BY STATE

(Portions of table not shown remain unchanged.)



# FIGURE B101.1 FIGURE 809.1 EPA MAP OF RADON ZONES

### **Delete without substitution:**

# SECTION B102 DEFINITIONS

**DRAIN TILE LOOP.** A continuous length of drain tile or perforated pipe extending around all or part of the internal or external perimeter of a basement or crawl space footing.

RADON GAS. A naturally occurring, chemically inert, radioactive gas found in soil that is not detectable by human senses.

**SOIL-GAS-RETARDER.** A continuous membrane of 6-mil (0.15 mm) polyethylene or other equivalent material used to retard the flow of soil gases into a building.

**SUBMEMBRANE DEPRESSURIZATION SYSTEM.** A system designed to achieve lower-submembrane air pressure relative to crawl space air pressure by use of a vent drawing air from beneath the soil-gas-retarder membrane.

SUBSLAB DEPRESSURIZATION SYSTEM (Active). A system designed to achieve lower subslab air pressure relative to indoor air pressure by use of a fan powered vent drawing air from beneath the slab.

SUBSLAB DEPRESSURIZATION SYSTEM (Passive). A system designed to achieve lower subslab air pressure relative to indoor air pressure by use of a vent pipe routed through the conditioned space of a building and connecting the subslab area with outdoor air, thereby relying on the convective flow of air upward in the vent to draw air from beneath the slab.

#### Revise as follows:

**B201** <u>809.2</u> **Mitigation procedures.** <u>Radon mitigation features shall be provided in accordance with Sections 809.2.1 through 809.2.12.</u>

**B201.1 809.2.1 Subfloor preparation.** A layer of gas-permeable material shall be placed under all concrete slabs and other floor systems that directly contact the ground and that are within the walls of the occupied spaces of the building, as a prerequisite for passive and active subslab depressurization systems. The gas-permeable layer shall consist of one of the following:

- 1. A uniform layer of clean aggregate, not less than 4 inches (102 mm) in thickness. The aggregate shall consist of material that will pass through a 2-inch (51 mm) sieve and be retained by a <sup>1</sup>/2 -inch (12.7mm) sieve. Size 5, 56 or 6 aggregate shall be used and shall meet the specifications of ASTM C 33. Where compaction is required or practiced, a geotextile fabric or reinforced vapor retarder shall be used beneath the aggregate to prevent fines and soil from being introduced into the aggregate.
- 2. A uniform layer of sand (native or fill), not less than 4 inches (102 mm) in thickness, overlain by a layer or strips of geotextile drainage matting designed to allow the lateral flow of soil gases.
- 3. Geotextile drainage matting, or other materials, systems or floor designs with demonstrated capability to permit depressurization across the entire subfloor area.

**B201.2 809.2.2 Subslab radon suction pit.A** radon suction pit without aggregate shall be installed in the center of each 100,000 square feet (9390 m ) of floor area that is in contact with the earth and that has no subslab barriers. The suction pit void area shall be not less than 4 square feet (0.371 m ) and the pit shall be not less than 8 inches (203 mm) in depth. The resulting suction pit void to aggregate interface shall be 7 square feet (0.65 m ), or 30 times the cross sectional area of a 6-inch (157.4 mm) radon vent pipe. Alternatively, a concrete drainage distribution box or similar structure meeting the 30:1 ratio shall be employed.

The suction pit shall be covered with,  $\frac{3}{4}$  -inch-thick (19.05 mm) pressure-treated plywood or an equivalent material prior to pouring the slab. The section of slab covering the suction pit shall be reinforced.

**B201.3 809.2.3 Radon vent piping.** Radon vent piping shall be not less than 6 inches (157.4 mm) in diameter and constructed of PVC or equivalent gas-tight pipe.

**B201.3.1** Subslab suction pit horizontal vent pipe. A section of vent pipe not less than of 5 feet (1.52 m) in length shall be placed in the aggregate and shall enter the suction pit horizontally. One end of the vent pipe shall be placed so as to terminate midway in the suction pit. The vent pipe shall be supported at the boundary of the aggregate-void space so as to maintain its position. The horizontal pipe run shall provide positive condensation drainage to the suction pit with a pitch of not less than <sup>1</sup>/8 inch per foot (13 mm per meter).

**B201.3.2 809.2.3.2 Subslab suction pit vertical vent pipe.** A 90-degree (1.57 rad) elbow shall be installed on the end of the vent pipe in the aggregate. A section of vent pipe shall be connected to the elbow and shall pass vertically through and above the slab to a height of not less than 2 feet (610 mm), and shall be covered with a temporary cap. A pipe sleeve or coupling extending through the full

depth of the slab shall be used to protect the vent pipe where it passes through the slab, and the slab penetration shall be sealed in accordance with Section 809.2.5 B201.5.

**B201.4**-809.2.4 Soil-gas-retarder. A minimum 6-mil (0.15 mm) [or 3-mil (0.075 mm) cross-laminated] polyethylene or equivalent flexible sheeting material that conforms to ASTM E 1643 shall be placed on top of the gas-permeable layer prior to casting the slab or placing the floor assembly to serve as a soil-gas-retarder by bridging any cracks that develop in the slab or floor assembly and to prevent concrete from entering the void spaces in the aggregate base material. The sheeting shall cover the entire floor area with separate sections of sheeting lapped at least 12 inches (305 mm). The sheeting shall fit closely around any pipe, wire or other penetrations of the material. All punctures or tears in the material shall be sealed or covered with additional sheeting having an overlap of not less than 12 inches (305 mm) on all sides.

**B201.5** 809.2.5 Entry routes. Potential radon entry routes shall be sealed or closed in accordance with Sections 809.2.5.1 B201.5.1 through 809.2.5.10 B201.5.10.

**B201.5.1 Floor openings.** Piping and other penetrations through concrete slabs or other floor assemblies shall be filled or sealed with a polyurethane caulk or equivalent sealant that complies with ASTM C 920 Class 25 or greater and is applied in accordance with the manufacturer's recommendations. Prior to sealing, backer rods shall be used to fill gaps greater than <sup>1</sup>/ inch (12.7 mm).

**B201.5.2 809.2.5.2 Concrete joints.** Slab joints, control saw joints, isolation joints, construction joints, pour joints, floor and wall intersection joints, and any other joints in concrete slabs or between slabs and foundation walls shall be sealed with a caulk or sealant. Gaps and joints shall be cleared of loose material and filled with a polyurethane caulk or other elastomeric sealant that complies with ASTM C 920 Class 25 or greater and is applied in accordance with the manufacturer's recommendations. Prior to sealing, backer rods shall be used to fill gaps that are greater than 1/2 inch (12.7 mm) in depth.

**B201.5.3 B09.2.5.3 Drains.** Where floor, condensate and other drains discharge to the soil and not a sewer, such drains shall be provided with a water-seal trap or shall be water trapped or routed through nonperforated pipe to a point above grade.

**B201.5.4 809.2.5.4 Sumps.** Sump pits open to soil or serving as the termination point for subslab or exterior drain tile loops shall be covered with a gasketed or otherwise sealed lid. Sumps used as a floor drain shall have a lid equipped with a trapped inlet.

B201.5.5 809.2.5.5 Foundation walls. Hollow block masonry foundation walls shall be constructed with either a continuous course of solid masonry, one course of masonry grouted solid, or a solid concrete beam at or above finished ground surface to prevent passage of air from the interior of the wall into the living space. Where a brick veneer or other masonry ledge is installed, the course immediately below that ledge shall be sealed. Joints, cracks and other openings around all penetrations of both exterior and interior surfaces of masonry block or wood foundation walls below the ground surface shall be filled with a polyurethane caulk or other equivalent sealant that complies with ASTM C 920 Class 25 or greater and is applied in accordance with the manufacturer's recommendations. Penetrations of concrete walls shall be filled.

**B201.5.6 809.2.5.6 Dampproofing.** The exterior surfaces of portions of concrete and masonry block walls below the ground surface shall be dampproofed.

B201.5.7 809.2.5.7 Air-handling units. Air-handling units in crawl spaces shall be sealed to prevent air from being drawn into the unit.

**Exception:** Units with gasketed seams or units that are otherwise sealed by the manufacturer to prevent leakage.

**B201.5.8 809.2.5.8 Ducts.** Ductwork for supply or return air shall not be located in crawl spaces or beneath a slab in areas with high or moderate radon potential. Where ductwork passes through or beneath a slab, it shall be of seamless material or sealed water tight. Joints in such ductwork shall be sealed water tight.

**B201.5.9** 809.2.5.9 Crawl space floors. Openings around all penetrations through floors above crawl spaces shall be caulked or otherwise filled to prevent air leakage.

**B201.5.10 809.2.5.10 Crawl space access.** Access doors and other openings or penetrations between basements and adjoining crawl spaces shall be closed, gasketed or otherwise filled to prevent air leakage.

<u>B201.6</u> <u>809.2.6</u> Passive submembrane depressurization system. In buildings with crawl space foundations, the following components of a passive submembrane depressurization system shall be installed during construction.

**Exception:** Buildings in which an *approved* mechanical crawl space ventilation system or other equivalent system is installed.

**B201.6.1 809.2.6.1 Ventilation.** Crawl spaces shall be provided with vents to the exterior of the building.

**B201.6.2 Soil-gas-retarder.** The soil in crawl spaces shall be covered with a continuous layer of minimum 6-mil (0.15 mm) polyethylene soil-gas-retarder that conforms to ASTM E 1643. The ground cover shall be lapped a minimum of 12 inches (305 mm) at joints and shall extend to all foundation walls enclosing the crawl space area.

B201.6.3 809.2.6.3 Vent pipe. A plumbing tee or other approved connection shall be inserted horizontally beneath the sheeting and connected to a 3- or 4-inch-diameter (76 mm or 102 mm) fitting with a vertical vent pipe installed through the sheeting. The vent pipe shall be extended up through the building floors, terminate at least 12 inches (305 mm) above the roof in a location at least 10 feet (3048 mm) away from any window or other opening into the conditioned spaces of the building that is less than 2 feet (610 mm) below the exhaust point, and 10 feet (3048 mm) from any window or other opening in adjoining or adjacent buildings.

**B201.7 809.2.7 Passive subslab depressurization system.** In basement or slab-on-grade buildings, the following components of a passive subslab depressurization system shall be installed during construction.

**B201.7.1 809.2.7.1 Vent pipe.** A minimum 3-inch-diameter (76 mm) ABS, PVC or equivalent gastight pipe shall be embedded vertically into the subslab aggregate or other permeable material before the slab is cast. A "T" fitting or equivalent method shall be used to ensure that the pipe opening remains within the subslab permeable material. Alternatively, the 3-inch (76 mm) pipe shall be inserted directly into an interior perimeter drain tile loop or through a sealed sump cover where the sump is exposed to the subslab aggregate or connected to it through a drainage system.

The pipe shall be extended up through the building floors, terminate at least 12 inches (305 mm) above the surface of the roof in a location at least 10 feet (3048 mm) away from any window or other opening into the conditioned spaces of the building that is less than 2 feet (610 mm) below the exhaust point, and 10 feet (3048 mm) from any window or other opening in adjoining or adjacent buildings.

B201.7.2 809.2.7.2 Multiple vent pipes. In buildings where interior footings or other barriers separate the subslab aggregate or other gas-permeable material, each area shall be fitted with an

individual vent pipe. Vent pipes shall connect to a single vent that terminates above the roof or each individual vent pipe shall terminate separately above the roof.

**B201.8**-809.2.8 Vent pipe drainage. All components of the radon vent pipe system shall be installed to provide positive drainage to a suction pit beneath the slab, or to the ground beneath the slab or soil-qas-retarder. The slope of vent piping shall be not less than <sup>1</sup>/8 unit vertical in 12 units horizontal

**B201.9 809.2.9 Vent pipe accessibility.** Radon vent pipes shall be accessible for future fan installation through an attic or other area outside the habitable space.

**Exception:** The radon vent pipe need not be accessible in an attic space where an *approved* roof- top electrical supply is provided for future use.

**B201.10 809.2.10 Vent pipe identification.** All exposed and visible interior radon vent pipes shall be identified with at least one marking on each floor and in accessible attics. The marking shall read: "Radon Reduction System."

**B201.11 809.2.11 Combination foundations.** Combination basement/crawl space or slab-on-grade/crawl space foundations shall have separate radon vent pipes installed in each type of foundation area. Each radon vent pipe shall terminate above the roof or shall be connected to a single vent that terminates above the roof.

**B201.12 B09.2.12 Power source.** To provide for future installation of an active submembrane or subslab depressurization system, an electrical circuit terminated in an *approved* box shall be installed during construction in the attic or other anticipated location of vent pipe fans. An electrical supply shall also be accessible in anticipated locations of system failure alarms.

#### Add new standard(s) as follows:

\*\*Moving the following standards from Appendix B, Section B202 to Chapter 12\*\*:

#### **ASTM**

C 33/33M-08 Standard Specification for Concrete Aggregate
C 920-11 Standard Specification for Elastomeric Joint Sealants
E 1643-10 Standard Practice for Selection, Design, Installation, and Installation, and Inspection of Water Vapor Retarder Used in Contact with Earth of Granular Fill under Concrete Slabs

**Reason:** Radon is the number one cause of lung cancer among non-smokers. Radon is responsible for about 21,000 lung cancer deaths in the U.S. every year. In 2005, the Surgeon General issued a national health advisory on radon. Studies show definitive evidence of the association between residential radon exposure and lung cancer, leaving no doubt about the risks that radon in the home presents to Americans or its association with lung cancer. Although lung cancer can be treated, the survival rate is one of the lowest for those with cancer. After diagnosis, only 11-15% of lung cancer victims live beyond five years.

Adding radon-resistant new construction (RRNC) provisions to construction codes will ensure that new buildings do not expose occupants to dangerous levels of radon. Excluding radon from buildings prevents lung cancer. Builders can install features during new construction to create either a passive radon-resistance system or an active radon reduction system. An active system includes a fan, while a passive system could be upgraded with a fan if there's an elevated radon level. Radon-resistant new construction (RRNC) is much more cost effective than installing a radon reduction system after the building has been constructed. RRNC is consistent with energy-efficiency standards because tightening the building and sealing openings keep fuel costs down.

Similar language was a requirement in the IGCC's section 804 prior to the 2012 edition of the IGCC. At the 2011 hearings, the language was improved by several modifications but then demoted from the body of the code to Appendix B. With this proposal we seek to add radon resistant construction back as a requirement in Zones 1 and 2. This stretch code should not skip this fundamental green construction practice for ensuring indoor environmental quality.

This proposal is submitted on behalf of American Lung Association, Enterprise Community Partners, National Center for Healthy Housing, and the Environmental Protection Agency.

Cost Impact: Will increase the cost of construction

Analysis: The standards are not new. They are being moved from Appendix B to Chapter 12.

GG267-14:809 (NEW)-MALONE744

# GG268-14

202 (New), 809 (New)

**Proponent:** Jonah Cecil Scheib, Urban Green Council, representing Urban Green Council (cs@urbangreencouncil.org)

Add new text as follows:

# SECTION 809 PUBLIC ACCESS STAIRWAYS

- **809.1 General.** Public access stairways shall be in accordance with Sections 809.1.1 through 809.1.4.
- **809.1.1 Where required.** Not less than one public access stairway shall be provided. All levels within the building shall have access to not less than one public access stairway.
- 809.1.2 Doors in public access stairways. Doors serving a public access stairway shall be open on both sides, except where access to the level from the elevator is restricted to individuals by use of security devices that include, but are not limited to, card keys or codes. Doors serving a public access stairway that are normally locked from the egress side shall be openable by these same security devices.
- **809.1.3** Opening protection. Doors serving a public access stairway shall have fire-protection rated glazing of not less than 7 square feet.
  - **Exception:** Glazing in doors shall not be required where public access stairway door sidelights of not less than the same area are provided on one or both sides of a door serving a public access stairway.
- 809.1.4 Stairway identification. A public access stairway identification sign shall be provided on the occupied side of each door leading to a public access stairway. A public access stairway prompt sign shall be posted and maintained on each wall where an elevator call button is located.

Add new definitions as follows:

# **SECTION 202 DEFINITIONS**

<u>PUBLIC ACCESS STAIRWAY DOOR SIDELIGHTS.</u> Fixed transparent panels, which form part of a fire door assembly and are immediately adjacent to the vertical edge of an opening in which a public access stairway door is located.

STAIRWAY, PUBLIC ACCESS. A continuous interior stairway that enables building occupants to utilize stairs to travel between the building entrance level and other levels.

**Reason:** Green buildings should encourage physical activity and reduce energy expended on elevators by providing accessible, inviting stairways. This proposal would require buildings to have such stairways, and to make them more inviting by putting transparent sections on or near the stairway doors. The proposal would also require buildings to have signs that clearly identify where the stairs are located, and remind people at elevators that stairs are nearby.

Bibliography: NYC Green Codes Task Force, Health and Toxicity Proposals 15, 16, 17, 18.

Cost Impact: Will not increase the cost of construction

GG268-14:809 (NEW)-SCHEIB1150

GG269-14 803.3, 809 (New)

**Proponent:** Brenda Thompson, Clark County Development Services, Las Vegas, NV, representing Chair, Sustainability, Energy and High Performance Code Action Committee (SEHPCAC)

Revise as follows:

# SECTION 809 ENVIRONMENTAL TOBACCO SMOKE CONTROL

**803.3** <u>809.1</u> <u>Environmental tobacco smoke control.</u> <u>General.</u> Smoking shall not be allowed inside of buildings. Any exterior designated smoking areas shall be located not less than 25 ft (7.5 m) away from building entrances, outdoor air intakes, and operable windows.

**Reason:** Section 803 is titled HVAC Systems. The environmental tobacco smoke control requirements, though they are currently located as a subsection of Section 803, are not related to HVAC system requirements. In previous public versions of the IgCC there were HVAC requirements related to environmental smoke control that required separate systems to isolate or separate and provide special features for HVAC systems in spaces where smoking was permitted. This is no longer the case. Simply prohibiting smoking in buildings and near building entrances, outdoor air intakes and operable windows, as the 2012 IgCC does, is not related to HVAC systems.

This proposal was submitted by the ICC Sustainability Energy and High Performance Code Action Committee (SEHPCAC). The SEHPCAC was established by the ICC Board of Directors to pursue opportunities to improve and enhance International Codes with regard to sustainability, energy and high performance as it relates to the built environment included, but not limited to, how these criteria relate to the International Green Construction Code (IgCC) and the International Energy Conservation Code (IECC). This includes both the technical aspects of the codes as well as the code content in terms of scope and application of referenced standards. In 2012 and 2013, the SEHPCAC has held six two-day open meetings and 50 workgroup calls, which included members of the SEHPCAC as well as any interested parties, to discuss and debate proposed changes and public comments. Related documentation and reports are posted on the SEHPCAC website at: <a href="http://www.iccsafe.org/cs/SEHPCAC/Pages/default.aspx">http://www.iccsafe.org/cs/SEHPCAC/Pages/default.aspx</a>.

Cost Impact: Will not increase the cost of construction

GG269-14:809 (NEW)-THOMPSON352

GG270-14

901, 902, 903, 904

**Proponent:** Craig Conner, self, representing self (craig.conner@mac.com)

**Delete without substitution:** 

901 GENERAL

902 APPROVED AGENCY

903 COMMISSIONING

# 904 BUILDING OPERATIONS AND MAINTENANCE

**Reason:** This chapter is covered better elsewhere. It is overly complex and being deleted by some who adopt the IgCC, such as Dallas.

**Cost Impact:** Will not increase the cost of construction

GG270-14: CHAPTER 9-CONNER1203

# GG271-14

202 (New), 901, 901.1, 901.2 (New), 902.1, 902.1.1, 902.1.2, 902.1.3, 903.1, 903.2 (New), 903.3 (New), 903.1.1, 903.4.1 (New), 903.1.2, 903.5.1 (New), 903.6 (New), 903.6.2 (New), 903.7 (New), 904.1, 904.2, 904.2.1 (New), 904.3

**Proponent:** Brenda Thompson, Clark County Development Services, Las Vegas, NV, Chair, Sustainability, Energy and High Performance Code Action Committee (SEHPCAC)

#### Revise as follows:

# CHAPTER 9 COMMISSIONING, INSPECTIONS, OPERATIONS AND MINTENANCE

#### SECTION 901 GENERAL

- **901.1 Scope.** The provisions of this chapter are intended to facilitate contain the pre- and post-certificate of occupancy commissioning, inspection, operation and maintenance requirements for of-buildings and building sites, including constructed in accordance with this code in a manner that is consistent with the intent of other provisions of this code, and to further that goal through the education of information for building owners and maintenance personnel with regard to related best operating and maintenance requirements management practices.
- **901.2 Operations and maintenance.** Buildings, structures and building sites and parts thereof shall be operated and maintained in accordance with the code applicable at the time of construction. The requirements of this chapter shall not provide the basis for removal or abrogation of fire protection or safety systems and devices in existing buildings or structures or on existing building sites.

### SECTION 902 APPROVED AGENCY

- **902.1 Approved agency.** An approved agency shall be qualified, demonstrate competence and provide all of the information necessary for the *code official* to determine that the agency meets the applicable requirements. The *code official* shall be permitted to be the approved agency. The registered design professional in responsible charge and the engineers of record involved in the design of the project shall be permitted to act as the approved agency provided those personnel meet the qualification requirements of this section to the satisfaction of the *code official*.
- **902.1.1 Independence.** An approved agency shall be objective, competent and independent from the contractor responsible for the work being inspected. The agency shall also disclose possible conflicts of interest so that objectivity can be confirmed.
- **902.1.2 Equipment.** An approved agency shall have adequate equipment to perform the required commissioning. The equipment shall be periodically calibrated in accordance with manufacturer's specifications.
- **902.1.3 Personnel.** An approved agency shall employ experienced personnel educated in conducting, supervising and evaluating tests, inspections and commissioning.

# SECTION 903 COMMISSIONING

**903.1 General.** Where application is made for construction as described in this section, the construction documents shall indicate that the registered design professional in responsible charge or approved agency shall perform commissioning during construction and after issuance of the certificate of occupancy as required by this code and Table 903.1. Where Table 903.1 specifies that commissioning is to be done on a periodic post-certificate of occupancy basis, the registered design professional in responsible charge shall provide a schedule of periodic commissioning with the submittal documents that shall be reviewed and approved by the code official.

The approved agency shall be qualified and shall demonstrate competence, to the satisfaction of the code official, for the commissioning of the particular type of construction or operation. The registered design professional in responsible charge and engineers of record involved in the design of the project are permitted to act as the approved agency provided those personnel meet the qualification requirements of this section to the satisfaction of the code official. The approved agency shall provide written documentation to the code official demonstrating competence and relevant experience or training. Experience or training shall be considered relevant where the documented experience or training is related in complexity to the same type of commissioning activities for projects of similar complexity and material qualities.

#### Add new test as follows:

<u>903.2 The commissioning process</u>. The commissioning process shall consist of a sequence of activities, each with acceptance criteria as applicable, and shall conform to industry commissioning standards.

<u>903.3 The commissioning plan.</u> A commissioning plan shall be developed by a registered design professional or approved agency for all systems to be commissioned or inspected and shall include all of the following:

- 1. An overview of the commissioning process developed specifically for the project.
- 2. The roles and responsibilities for the commissioning and inspection providers throughout the project. The responsibilities shall delineate the duties of the commissioning providers, inspectors and other agencies.
- 3. Documentation of communication channels including the distribution of the commissioning plan, logs and reports during the design and construction process.
- 4. A detailed description of commissioning process activities, a schedule of activities, and the list of operations, systems and assemblies that will be commissioned or inspected. Performance criteria shall be included where not shown on the construction documents.
- 5. Project design documentation and submittal review procedures and reports.
- 6. Inspection checklists and testing forms, issues and resolution log, and commissioning and inspection process information.
- 7. The procedures to follow where commissioning evaluation does not meet the project requirements.
- 8. Required reports including format, approvals and distribution.

### Revise as follows:

<u>903.4</u> <u>903.1.1</u> Pre-certificate of occupancy <u>commissioning</u> report requirement. The approved agency shall keep records of the <u>pre-certificate of occupancy</u> commissioning required by Table 903.1. The approved agency shall <u>furnish</u> <u>issue logs and</u> commissioning reports to the owner <u>or the owner's authorized agent</u> and the registered design professional in responsible charge and, upon request, to the <u>code official</u>. Reports shall indicate that work was or was not completed in conformance to <u>approved</u> construction documents. Discrepancies shall be brought to the <u>immediate</u> attention of the contractor for correction. Where discrepancies are not corrected, they shall be brought to the attention of the owner <u>or the owner's authorized agent, code official</u> and to the registered design professional in responsible charge and, <u>where requested</u>, to the code official, prior to the completion of that phase of the work. Prior to the issuance of a Certificate of Occupancy, a <u>final</u> pre-certificate of occupancy commissioning report

shall be submitted to and accepted by the <u>building owner or the owner's authorized agent and, where</u> <u>requested, to</u> the <u>code official</u>.

#### Add new text as follows:

<u>903.4.1 Pre-certificate of occupancy commissioning report.</u> The pre-certificate of occupancy commissioning report shall include the following:

- 1. Performance of commissioned operations, equipment, systems and assemblies.
- 2. Issue logs including itemization of deficiencies found during testing and commissioning required by this section that have not been corrected at the time of the preparation of this report.
- 3. Deferred tests that cannot be performed at the time of report preparation because of climatic or other conditions.
- 4. Climatic and other conditions required for performance of the deferred tests and a plan for their completion.

903.1.2 903.5 Post-occupancy report requirement-Final commissioning report. The commissioning activities included in the commissioning plan, including delayed testing, shall be accomplished and documented before project completion. Equipment, systems and assemblies repaired or replaced and adjustments to calibration and stings, shall be documented in final sequence of operation and in the systems manual. This documentation shall be provided to and accepted by the building owner or the owner's authorized agent and Post-occupancy commissioning shall occur as specified in the applicable sections of this code. A post-occupancy commissioning report shall be provided to the owner within 30 months after the Certificate of Occupancy is issued for the project and shall be made available to the code official upon request.

#### Add new text as follows:

**903.5.1 Final commissioning report.** A final commissioning report shall be submitted to the owner or the owners authorized agent prior to project completion and shall include the following:

- 1. A copy of the final commissioning plan, including functional and performance test procedures used during the commissioning process and measurable criteria for test acceptance.
- 2. A copy of the final *owner's project requirements, basis of design*, and design and submittal reviews as required by the commissioning plan.
- 3. The results of all evaluations, start-up data, functional and performance tests, and reports by suppliers, contractors, inspectors, and commissioning providers. Reports demonstrating compliance with the requirements of Table 903.1 shall be included.
- 4. Issue logs and disposition of all deficiencies found during testing, including details of corrective measures used or proposed.
- 5. A resolution plan approved by the owner or the owner's authorized agent identifying the issues that are unresolved or incomplete at the end of the project.

903.6 Systems manual. A complete systems manual shall be submitted to the owner or the owner's authorized agent prior to project completion. Materials in Item 1 to Section 903.6.2, except final record documents that are not yet available, and materials in Items 2 and 3 to Section 903.6.2, shall be provided. At least one copy of the systems manual shall be in the possession of the owner or the owner's authorized agent and at least one additional copy shall remain with the building throughout the life of the facility.

- **903.6.1 Updates.** The systems manual shall be updated and maintained by the owner or the owner's authorized agent for the life of the building such that the building information is current.
- <u>903.6.2 Required information.</u> The cover sheet for the systems manual shall indicate that at least one copy of the manual shall be in the possession of the owner or the owner's authorized agent and at least

one copy shall remain with the building throughout the life of the facility. The systems manual shall include the following:

- 1. Facility design and construction, including:
  - 1.1 Owners project requirements or current facility requirements and basis of design available for the project.
  - 1.2 Construction record documents in accordance with Section 903.7.1, including specifications and approved submittals.
- 2. Facility, systems and assemblies information including:
  - 2.1 Manufacturer's operation and maintenance data for installed equipment systems and assemblies.
  - 2.2 Warranties and certificate of occupancy.
  - 2.3 Contractor and supplier listing and contact information.
- 3. A facility operations guide, including an operating plan, building and equipment operating schedules, setpoints and ranges, sequences of operation, system and equipment limitations and emergency procedures.
- 4. Where training is provided, training plans, materials and records shall be provided.
- 5. A final commissioning report in accordance with Section 903.5.1.

903.7 Record documents. The cover sheet of the record documents for the project shall clearly indicate that at least one copy of the record documents shall be in the possession of the owner or the owner's authorized agent and at least one copy shall remain in the building. The building owner shall file a letter with the code official certifying the receipt of the record documents and building systems manual and commissioning documents at the completion of the project. The record documents shall include all of the following:

- 1. Copies of the approved construction documents, including plans and specifications.
- 2. Record plans, specifications, approved submittals and coordination drawings indicating the actual locations of equipment, systems and assemblies such as piping, ductwork, valves, controls, equipment, access panels, electrical equipment, plumbing equipment, lighting and other operating components and systems where they are visible or concealed, or are installed in locations other than those indicated on the approved construction documents.
- 3. For sites that have previously been a brownfield, or required environmental corrective action, remediation or restoration at the federal, state or local level, copies of engineering and institutional control information shall be provided.
- 4. Building operations and maintenance documents in accordance with Section 904.

#### Revise as follows:

TABLE 903.1
COMMISSIONING AND INSPCETION PLAN REQUIREMENTS

CONSTRUCTION				occ	SECTION/	
OR SYSTEM REQUIRING VERIFICATION	PRE OCCUPANCY	POST- OCCUPANCY	METHOD	Pre- certificate of occupancy	Post- <u>certificate of</u> occupancy	REFERENCED STANDARD
		Chapter 4: Si	te Development and La	and Use		
Natural resources and base line conditions of building site	×	None	Inspection and report	With permit submittal	None	401.2
Landscape irrigation systems	×	None	Field inspection and commissioning testing and report	Installation and testing	None	404.1, 405.1.1
Topsoil and vegetation protection	×	None	Field inspection and report	Installation of measures, prior to other	None	405.1.1

CONSTRUCTION				осс	URRENCE	SECTION/
OR SYSTEM REQUIRING VERIFICATION	PRE OCCUPANCY	POST- OCCUPANCY	METHOD	Pre- certificate of occupancy	Post- <u>certificate of</u> occupancy	REFERENCED STANDARD
measures; setbacks from protected areas				site disturbance		
Imported soils	×	None	Field inspection and report	With permit submittal; after all-fill operations complete	None	405.1.3
Soil restoration and reuse	*	None	Field inspection and report	During preparation and replacement of soils	None	405.1.4
Stormwater management system operation	None	×	Field inspection and report	During construction	24 months See maintenance plan	403.1
Erosion and sediment control	×	×	Field inspection and report	During construction activities	Periodic for 24 months See maintenance plan	405.1.1
Hardscape and shading provided by structures and vegetation	*	X	Field inspection and report	During construction and installation	24 months See maintenance plan	408.2
Vegetative roofs	×	×	Field inspection and report	During installation of protective membranes, base materials, soils and vegetation	24 months-See maintenance plan	408.3.2
Site lighting	×	None	Commissioning testing and report	During installation and testing	None	409
	C	hapter 5: Material F	Resource Conservation	and Efficience	у	
		Moistu	re control (Section 507.1	<u> </u>		
Foundation subsoil drainage system.	×	None	Field inspection and report verification	Periodic inspection for entire sub- soil drainage system	None	507.1 and IBC Ch 18
Foundation     waterproofing	×	None	Field inspection and report verification	Periodic inspection for the entire foundation	None	507.1 and IBC Ch 18
3. Foundation dampproofing	×	None	Field inspection and report verification	Periodic inspection for the entire foundation	None	507.1 and IBC Ch 18
Under slab water vapor protection	×	None	Field inspection and report verification	Periodic inspection for entire slab footprint	None	507.1, IBC Ch 19 and ASTM E 1643
5. Flashing at: exterior windows, doors, skylights, wall flashing and drainage systems	×	None	Field inspection and report verification	Periodic inspection for not less than 25 percent of all flashing locations.	None	507.1 and IBC Ch 14

CONSTRUCTION				ОСС	URRENCE	CECTION/
OR SYSTEM REQUIRING VERIFICATION	PRE OCCUPANCY	POST- OCCUPANCY	METHOD	Pre- certificate of occupancy	Post- <u>certificate of</u> occupancy	SECTION/ REFERENCED STANDARD
Exterior wall coverings	×	None	Field inspection and report verification	Periodic inspection for not less than 25 percent of exterior wall cladding systems.	None	507.1 and IBC Ch 14
7. Roof coverings, roof drainage, and flashings	×	None	Field inspection and report verification	Periodic inspection for not less than 25 percent of roof covering, roof drainage and flashings.	None	507.1 and IBC Ch 15
			Chapter 6: Energy			
		Energy consumption	n, monitoring, targeting		<u> </u>	
a. Monitoring system	×	None	Commissioning inspection, and verification and report	During construction and prior to occupancy	None	603, 610.5
b. Calibration	X	×	Commissioning testing and review and evaluation or test reports	During testing and commissionin g	Annually <u>where</u> required in maintenance plans	603, 610.5
c. Dynamic window systems and automatic shading systems			Commissioning plan review and field inspection and report	Periodic inspection during construction	<u>None</u>	
		Mechanical sy	stems completion – all b	ouildings		
a. Air system balancing – provide the means for system balancing	×	None	Commissioning inspection and report verification	During construction and prior to occupancy	None	611.1.2.1 and through reference to IECC
b. Hydronic system balancing – provide means for system balancing	×	None	Commissioning inspection and report verification	During construction and prior to occupancy	None	611.1.2.2 and through reference to IECC
c. Mechanical system manuals – construction documents to require O&M systems manual	×	None	Commissioning verification of construction documents	Plan review	None	611.1.5.2
	Mechanic	cal systems – building	gs over 5,000 square fee	t total building	floor area	
a. Commissioning required and noted in plans and specifications	×	None	Commissioning verification of construction documents	Plan review	None	611.1
b. Documentation of required commissioning outcomes	×	None	Commissioning verification with the building owner or owner's authorized agent	During construction and subsequent to completion of all commissionin g activities	None	611.1
c. Preparation and availability of a	×	None	Commissioning verification with the	Between plan review and	None	611.1.1

CONSTRUCTION				осс	URRENCE	SECTION/
OR SYSTEM REQUIRING VERIFICATION	PRE OCCUPANCY	POST- OCCUPANCY	METHOD	Pre- certificate of occupancy	Post- <u>certificate of</u> occupancy	REFERENCED STANDARD
commissioning plan			RDP er commissioning agent	commissionin g initiation		
d. Balance HVAC systems (both air and hydronic)	×	×	HVAC system installer, <u>TAB</u> /contractor er and commissioning agent provider	After installation of HVAC systems and prior to occupancy	Where required in maintenance plans TBD	611.1.2
e. Functional <u>and</u> performance testing of HVAC equipment	×	×	HVAC system installer/contractor <u>and</u> er commissioning agent provider	During construction, after installation of HVAC systems and prior to occupancy	Where required in maintenance plans TBD	611.1.3
f. Functional <u>and</u> performance testing of HVAC controls and control systems	×	×	HVAC system installer/contractor <u>and</u> er commissioning <u>agent provider</u>	After installation of HVAC systems and prior to occupancy	Where required in maintenance plans TBD	611.1.3.2
g. Preparation of preliminary commissioning report	None	×	HVAC system installer/contractor and or commissioning agent provider	Prior to final inspection None	None Subsequent to commissioning	611.1.4
h. Acceptance of HVAC systems and equipment/system verification report	None	×	Building owner <u>or</u> <u>owner's authorized</u> <u>agent</u>	Letter verifying receipt of the commissioni ng report None	None Letter verifying receipt of the commissioning report	611.1.4.1
i. Preparation and distribution of final HVAC system completion—Documentation that construction documents require drawings, manuals, balancing reports and commissioning report be provided to the owner or owner's authorized agent and that they have been provided	None	×	RDP, contractor <u>and</u> er-commissioning authority	Before project completion None	None 90 days after final certificate of occupancy	611.1.5
		C	hapter 6: Lighting			
Auto demand reduction control system functionality	X	×	Commissioning and functional testing	Final inspection	None 18-24 months	604.4
Plug load controls	×	None	Commissioning and functional testing	Final inspection	None	608.6
Connection of appliances to switched receptacles	_	×	Field inspection	None	18-24 months	608.6
Specified transformer nameplate efficiency rating	×	None	Field inspection	Final inspection	None	608.8.1.1

CONSTRUCTION				ОСС	URRENCE	05051011/
OR SYSTEM REQUIRING VERIFICATION	PRE OCCUPANCY	POST- OCCUPANCY	METHOD	Pre- certificate of occupancy	Post- <u>certificate of</u> occupancy	SECTION/ REFERENCED STANDARD
Verification of lamp	×	×	Field inspection	Final inspection	18-24 months	608.10
Verification of ballast	×	None	Field inspection	Final inspection	None	608.10
			Lighting controls			
a. Installation	×	None	Field inspection	Post- installation	None	608.11
b. Calibration	×	×	System installer/contractor <u>and</u> er-commissioning <u>provider</u> agent	Post- installation prior to final inspection	18-24 months Where required in maintenance plans	611.3.3
	Cha	pter 7: Water Resou	rce Conservation, Qua	ality and Effici	ency	
Appliances	X	None	<u>Inspection</u>	_	<u>None</u>	702.6
Hot water distribution	×	None	Field testing and commissioning verification	Prior to final inspection	<u>None</u>	702.8
Cooling tower performance	_	×	Field testing and commissioning verification	Prior to final inspection	<u>None</u>	703.7.7
Metering	×	None	Field testing and commissioning verification	Prior to final inspection	<u>None</u>	705.1.1
Rainwater system water quality	None	×	Field testing and verification	None	<u>None</u> <del>707.15.1</del>	707.15.1
Gray water system water quality	None	×	Field testing and verification	None	<u>None</u> <del>707.15.1</del>	708.13.8
Soil percolation test	×	None	Field inspection and report	Prior to installation of gray water irrigation system	None	708.14.2
		Chapter 8: Indoor	<b>Environmental Quality</b>	and Comfort		
	Buildi	ng construction, feat	ures, operations and ma	intenance facil	itation	
Air-handling system access	×	×	Field inspection and commissioning verification	During construction and prior to occupancy	None 18 - 24 months	802.2
Air-handling system filters	×	×	Field inspection and commissioning verification	During construction and prior to occupancy	None 18 - 24 months	802.3
			HVAC systems			
Temperature and humidity in occupied spaces	_	×	Field inspection and commissioning verification	Prior to project completion	None 18 - 24 months	803.2
		Specific indoor air	quality & pollutant contr	rol measures		
Listing, installation and venting of fireplaces and combustion appliances	×	_	Field inspection and verification	During construction and prior to occupancy	_	804.1
		5	Sound transmission	T		
Mechanical and emergency generator equipment located outside buildings or located where	×	None	Field testing and verification	See Section 807.5.1	None	807.5.1

CONSTRUCTION				occ	OCCURRENCE		
OR SYSTEM REQUIRING VERIFICATION	PRE OCCUPANCY	POST- OCCUPANCY	METHOD	Pre- certificate of occupancy	Post- <u>certificate of</u> occupancy	SECTION/ REFERENCED STANDARD	
exposed to exterior environment.							
HVAC background sound	×	None	Field testing and verification	See Section 807.5.2	None	807.5.2	

For SI: 1 square foot = 0.0929 m<sup>2</sup>

# SECTION 904 BUILDING OPERATIONS AND MAINTENANCE DOCUMENTATION

#### **Delete without substitution:**

**904.1 General.** Building operations and maintenance documents in accordance with Section 904.3 shall be submitted to the owner prior to the issuance of the Certificate of Occupancy. Record documents shall be in accordance with Section 904.2. The building owner shall file a letter with the code official certifying the receipt of record documents and building operations and maintenance documents. At least one copy of these materials shall be in the possession of the owner and at least one additional copy shall remain with the building throughout the life of the structure.

**904.2 Record documents.** The cover sheet of the record documents for the project shall clearly indicate that at least one copy of the materials shall be in the possession of the owner. Record documents shall include all of the following:

- 1. Copies of the approved construction documents, including plans and specifications.
- As built plans and specifications indicating the actual locations of piping, ductwork, valves, controls, equipment, access panels, lighting and other similar components where they are concealed or are installed in locations other than those indicated on the approved construction documents
- For sites that have previously been a brownfield, or required environmental corrective action, remediation or restoration at the federal, state or local level, copies of engineering and institutional control information shall be provided.
- 4. A copy of the Certificate of Occupancy.

### Revise as follows:

<u>904.1</u> <u>904.3</u> **Building operations and maintenance documents.** The building operations and maintenance documents shall consist of manufacturer's <u>information</u>, specifications and recommendations, programming procedures and data points, narratives, and other means of illustrating to the owner how the building, site, <u>equipment</u> and systems are intended to be <u>installed</u>, maintained and operated.

**<u>904.2 Required information.</u>** The following information shall be included in the <u>operations and maintenance documents, materials,</u> as applicable to the specific project:

- 1. Directions to the owner or occupant on the manual cover sheet indicating that at least one copy of the materials shall be in the possession of the owner or occupant.
- 2.1. Operations and maintenance manuals for equipment, products and systems installed under or related to the provisions of Chapter 4 including, but not limited to, the following, as applicable:
  - 1.1-2.1 Vegetative shading, vegetative roofs and Natural resource protections and setbacks.
  - 2.2 Water-conserving landscape and irrigation systems.
  - 2.3 Stormwater management systems.
  - 2.4 Permanent erosion control measures.
  - 1.2 2.5 Landscape or tree management plans.

- <u>23.</u> Operations and maintenance documents for materials, products, assemblies and systems installed under or related to the provisions of this code for material resource conservation in accordance with Chapter 5 including, but not limited to, the following, as applicable:
  - 3.12.1 Care and maintenance instructions and recommended replacement schedule for flooring, including, but not limited to, carpeting, walk-off mats and tile.
  - 3.22.2 Care and maintenance instructions for natural materials including, but not limited to, wood, bio-based materials and stone.
  - 3.32.3 Available manufacturer's instructions on maintenance for:
    - 3.3.1 2.3.1 Exterior wall finishes.
    - 3.3.2 Roof coverings.
    - 3.3.32.3.2 Exterior doors, windows and skylights.
  - 3.4 2.4 Information and recommended schedule for required routine maintenance measures, including, but not limited to, painting and refinishing.
- 43. Operations and maintenance documents for equipment, products and systems installed under or related to the provisions of this code for energy conservation in accordance with Chapter 6 including, but not limited to, the following:
  - 4.13.1 Heating, ventilating and air-conditioning systems including:
    - 4.1.13.1.1 Recommended equipment maintenance schedule and procedures.
    - 4.1.23.1.2 Air filters and fluid filters, including recommended replacement schedule and materials.
    - 4.1.3 Time clocks, including settings determined during commissioning.
    - 4.1.4 Programmable controls and thermostats, including settings determined during commissioning.
  - 4.23.2 Domestic hot water systems including performance criteria and controls.
  - 4.33.3 Building thermal envelope systems including:
    - 4.3.13.3.1 Glazing systems inspection schedule.
    - 4.3.23.3.2 Performance criteria for replacements and repairs.
    - 4.3.33.3.3 Information and recommended schedule on required routine maintenance measures, including but not limited to, sealants, mortar joints and screens.
  - 4.13.1 Electrical and lighting systems including:
    - 4.1.1 Technical specifications and operating instructions for installed lighting equipment.
    - 4.1.23.1.1 Luminaire maintenance and cleaning plan.
    - 4.1.33.1.2 Lamp schedule, recommended re\_lamping plan, and lamp disposal information.
    - 4.1.4 Programmable and automatic controls documentation, including settings determined during commissioning.
    - 4.1.5 Occupant sensor and daylight sensors documentation, including settings determined during commissioning.
  - 4.2 Automatic demand reduction systems.
- <u>5.4.</u> Operations and maintenance documents for equipment, products and systems installed under or related to the provisions of this code for water conservation in accordance with Chapter 7, including, but not limited to the following:
  - 5.1 Domestic fixtures.
  - 5.2-Water-regulating devices including faucets and valves, and water heating systems maintenance procedures.
  - 5.3 Irrigation and rainwater and gray water catchment.
- 6.5. Operations and maintenance documents for equipment products and systems under or related to the provisions of this code for indoor environmental quality in accordance with Chapter 8, including, but not limited to, the following:
  - 6.15.1 Humidification/dehumidification systems maintenance.
  - 6.25.2 Green cleaning products, procedures and techniques.
  - 6.3 Recommended window cleaning schedule.
  - 6.4 Ventilation controls.
  - 6.5 Floor finishes.
  - 6.6 Fireplaces and combustion appliances.

#### SECTION 202 DEFINITIONS

BASIS OF DESIGN. A document that records the concepts, calculations, decisions and product selections used to meet the owner's project requirements and to satisfy applicable regulatory requirements, standards and guidelines. The document includes both narrative descriptions and lists of individual items that support the design process. Also see the definition of owner's project requirements.

OWNER'S PROJECT REQUIREMENTS. A written document that details the functional requirements of a project and the expectations of how it will be used and operated. These include project goals, measurable performance criteria, cost considerations, benchmarks, success criteria and supporting information.

Reason: This proposal was submitted by the ICC Sustainability Energy and High Performance Code Action Committee (SEHPCAC). The SEHPCAC was established by the ICC Board of Directors to pursue opportunities to improve and enhance International Codes with regard to sustainability, energy and high performance as it relates to the built environment included, but not limited to, how these criteria relate to the International Green Construction Code (IgCC) and the International Energy Conservation Code (IECC). This includes both the technical aspects of the codes as well as the code content in terms of scope and application of referenced standards. In 2012 and 2013, the SEHPCAC has held six two-day open meetings and 50 workgroup calls, which included members of the SEHPCAC as well as any interested parties, to discuss and debate proposed changes and public comments. Related documentation and reports are posted on the SEHPCAC website at: http://www.iccsafe.org/cs/SEHPCAC/Pages/default.aspx.

Chapter 9 is revised for clarification of commissioning, inspection, and operations processes. The report detail items in chapter 6 and chapter 9 are combined to provide clarity and completeness. With these changes all the commissioning report requirements are in one chapter. The revisions particularly to Table 903.1also separate the pre-certificate of occupancy requirements and the operation phase testing and reporting as is currently performed in the industry.

The changes to Section 904 remove the redundancies with Section 903 and Table 903.1.

The proposed new definitions for "basis of design" and "owner's project requirements" are derived from ASHRAE 202.

A separate companion proposal related to the commissioning requirements of Chapter 6 has also been submitted by the SEHPCAC.

Cost Impact: Will increase the cost of construction.

GG271-14: CHAPTER 9-THOMPSON1094

# GG 272-14 901.1, 903

**Proponent:** Maureen Traxler, City of Seattle Dept of Planning & Development, representing City of Seattle Dept of Planning & Development (maureen.traxler@seattle.gov)

#### Revise as follows:

#### 901.1 Scope.

The provisions of this chapter are intended to facilitate the pre- and postoccupancy <u>special inspection</u>, commissioning, operation and maintenance of buildings constructed in accordance with this code in a manner that is consistent with the intent of other provisions of this code, and to further that goal through the education of building owners and maintenance personnel with regard to related best operating and management practices.

# SECTION 903 SPECIAL INSPECTION AND COMMISSIONING

**903.1 General.** Where application is made for construction as described in this section, the registered design professional in responsible charge or approved agency shall perform <u>special inspection and</u> commissioning during construction and after occupancy as required by Tables 903.1 <u>and 903.2</u>. Where <u>a</u> Table 903.1 specifies that <u>special inspection or</u> commissioning is to be done on a periodic basis, the registered design professional in responsible charge shall provide a schedule of <u>periodic commissioning</u> with the submittal documents that shall be reviewed and approved by the code official.

The approved agency shall be qualified and shall demonstrate competence, to the satisfaction of the *code official*, for the <u>special inspection or</u> commissioning of the particular type of construction or operation. The registered design professional in responsible charge and engineers of record involved in the design of the project are permitted to act as the approved agency provided those personnel meet the qualification requirements of this section to the satisfaction of the *code official*. The approved agency shall provide written documentation to the code *official demonstrating* competence and relevant experience or training. Experience or training shall be considered relevant where the documented experience or training is related in complexity to the same type of <del>commissioning</del> activities for projects of similar complexity and material qualities.

# TABLE 903.1 COMMISSIONING PLAN

CONSTRUCTION				OCCURRENCE		
OR SYSTEM REQUIRING VERIFICATION	PREOCCUPANCY	POST- OCCUPANCY	METHOD	Preoccupancy	Post- occupancy	SECTION/ REFERENCED STANDARD
	Chapter	4: Site Develop	ment and Land Us	е		
Natural resources- and base line- conditions of- building site	×	None	Report	With permit- submittal	None	<del>401.2</del>
Landscape irrigation systems	X	None	Field inspection	Installation	None	404.1, 405.1.1
Topsoil and vegetation protection measures; setbacks from protected areas	×	None	Field inspectionand report	Installation of measures, prior to other site-disturbance	None	405.1.1
Imported soils	×	None	Field inspection and report	With permit- submittal; after- all-fill operations complete	None	405.1.3
Soil restoration and reuse	X	None	Field inspection and report	Preparation and replacement of	None	405.1.4

CONSTRUCTION				OCCUR	SECTION/	
OR SYSTEM REQUIRING VERIFICATION	PREOCCUPANCY	POST- OCCUPANCY	METHOD	Preoccupancy	Post- occupancy	REFERENCED STANDARD
				soils		
Stormwater management system operation	None	Х	Field inspection	l	24 months	403.1
Erosion and sediment control	×	X	Field inspection	During construction activities	Periodic for 24 months	405.1.1
Hardscape and shading provided by structures and vegetation	X	Х	Field inspection and report	During construction and installation	24 months	408.2
Vegetative roofs	Х	Х	Field inspection and report	Installation of protective membranes, base materials, soils and vegetation	24 months	408.3.2
Site lighting	X	None	Testing and report	Installation	None	409
	Chapter 5: Mate	rial Resource (	Conservation and E	fficiency		
	₩	loisture control (	Section 507.1)			
1. Foundation subsoil drainagesystem.	X	None	Field inspection and verification	Periodic- inspection for- entire sub-soil- drainage- system	None	507.1 and IBC Ch 18
2. Foundation waterproofing	X	None	Field inspection and verification	Periodic- inspection for- the entire- foundation	None	507.1 and IBC Ch 18
3. Foundation dampproofing	X	None	Field inspection and verification	Periodic- inspection for- the entire- foundation	None	507.1 and IBC- Ch 18
4. Under slab- water vapor- protection	X	None	Field inspectionand verification	Periodic- inspection for- entire slab- footprint	None	507.1, IBC Ch 19 and ASTM E 1643
5. Flashing at: exterior windows, doors, skylights, wall flashing and drainage systems	×	None	Field inspection and verification	Periodic- inspection for- not less than- 25 percent of- all flashing- locations.	None	507.1 and IBC Ch 14
6. Exterior wall- coverings	×	None	Field inspection and verification	Periodic- inspection for- not less than- 25 percent of- exterior wall- cladding- systems.	None	507.1 and IBC Ch 14
7. Roof coverings, roof drainage, and flashings	×	None	Field inspection and verification	Periodic inspection for- not less than- 25 percent of- roof covering, roof drainage and flashings.	None	507.1 and IBC Ch 15
		Ch	apter 6: Energy			
	Ener	gy consumption,	monitoring, targeting	g and reporting		
a. Monitoring system	Х	None	Inspection and verification	During construction and prior to occupancy	None	603, 610.5
			Testing and review	During	Annually	603, 610.5

CONSTRUCTION				OCCUR	RENCE	
OR SYSTEM REQUIRING VERIFICATION	PREOCCUPANCY	POST- OCCUPANCY	METHOD	Preoccupancy	Post- occupancy	SECTION/ REFERENCED STANDARD
			and evaluation or	commissioning		
		Machanical eyet	test reports ems completion – all	huildinge		
a. Air system		Mechanical syst		bullulings		
balancing – provide the means for system balancing	X	None	Inspection and verification	During construction and prior to occupancy	None	611.1.2.1 and through reference to IECC
b. Hydronic system balancing – provide means for system balancing	Х	None	Inspection and verification	During construction and prior to occupancy	None	611.1.2.2 and through reference to IECC
c. Mechanical system manuals – construction documents to require O&M manual	X	None	Verification of construction documents	Plan review	None	611.1.5.2
	Mechanical syst	ems – buildings	over 5,000 square fe	et total building f	loor area	
a. Commissioning required and noted in plans and specifications	X	None	Verification of construction documents	Plan review	None	611.1
b. Documentation of required commissioning outcomes	Х	None	Verification with the building owner	Subsequent to completion of all commissioning activities	None	611.1
c. Preparation and availability of a commissioning plan	Х	None	Verification with the RDP or commissioning agent	Between plan review and commissioning initiation	None	611.1.1
d. Balance HVAC systems (both air and hydronic)	Х	×	HVAC system installer/contractor or commissioning agent	After installation of HVAC systems and prior to occupancy	TBD	611.1.2
e. Functional performance testing of HVAC equipment	×	Х	HVAC system installer/contractor or commissioning agent	After installation of HVAC systems and prior to occupancy	TBD	611.1.3
f. Functional performance testing of HVAC controls and control systems	×	X	HVAC system installer/contractor or commissioning agent	After installation of HVAC systems and prior to occupancy	TBD	611.1.3.2
g. Preparation of preliminary commissioning report	None	Х	HVAC system installer/contractor or commissioning agent	None	Subsequent to commissioning	611.1.4
h. Acceptance of HVAC systems and equipment/system verification report	None	Х	Building owner	None	Letter verifying receipt of the commissioning report	611.1.4.1
i. Preparation and distribution of final HVAC system completion—Documentation that construction documents require drawings, manuals, balancing reports and commissioning	None	X	RDP, contractor or commissioning authority	None	90 days after final certificate of occupancy	611.1.5

CONSTRUCTION	OCCURRENCE					
OR SYSTEM REQUIRING VERIFICATION	PREOCCUPANCY	POST- OCCUPANCY	METHOD	Preoccupancy	Post- occupancy	SECTION/ REFERENCED STANDARD
report be provided to the owner and that they have been provided						
		Cha	apter 6: Lighting			ı
Auto demand reduction control system functionality	Х	×	Functional testing	Final inspection	18-24 months	604.4
Plug load controls	Х	None	Functional testing	Final inspection	None	608.6
Connection of appliances to switched receptacles	_	Х	Field inspection	None	18-24 months	608.6
Specified transformer nameplate efficiency rating	Х	None	Field inspection	Final inspection	None	608.8.1.1
Verification of lamp	Х	X	Field inspection	Final inspection	18-24 months	608.10
Verification of ballast	Х	None	Field inspection	Final inspection	None	608.10
		L	ighting controls	,		·
a. Installation	Х	None	Field inspection	Post- installation	None	608.11
b. Calibration	Х	Х	System installer/contractor or commissioning agent	Post- installation	18-24 months	611.3.3
		Water Resourc	e Conservation, Qu	uality and Efficie	ency	Ī
Appliances	X	None	_	_	_	702.6
Hot water- distribution	X	None	_	_	_	702.8
Cooling tower performance	Ī	X	Ī	_	1	703.7.7
Metering	X	None	_	_	_	<del>705.1.1</del>
Rainwater system water quality	None	X	Field testing and verification	None	707.15.1	707.15.1
Gray water system water quality	None	X	Field testing and verification	None	708.13.8	708.13.8
Soil percolation- test	×	None	Field inspection and report	Prior to- installation of- gray water- irrigation- system	None	<del>708.14.2</del>
	Chap	ter 8: Indoor En	vironmental Qualit	y and Comfort		
	Building con	struction, feature	es, operations and m	aintenance facilit	ation	
Air-handling system access	X	×	Field inspection and verification	During construction and prior to occupancy	18 - 24 months	802.2
Air-handling system filters	Х	Х	Field inspection and verification	During construction and prior to occupancy	18 - 24 months	802.3
		ŀ	HVAC systems	,		·
Temperature and humidity in occupied spaces	_	Х	Field inspection and verification	_	18 - 24 months	803.2
	Spe	cific indoor air qu	uality & pollutant con	trol measures		
Listing, installation and venting of fireplaces and	×	_	Field inspection and verification	During- construction- and prior to-	_	<del>804.1</del>

CONSTRUCTION				OCCUR	RENCE	
OR SYSTEM REQUIRING VERIFICATION	PREOCCUPANCY	POST- OCCUPANCY	METHOD	Preoccupancy	Post- occupancy	SECTION/ REFERENCED STANDARD
combustion- appliances				occupancy		
		Soi	und transmission			
Mechanical and emergency generator equipment located outside buildings or located where exposed to exterior environment.	×	None	Field testing and verification	See Section 807.5.1	None	807.5.1
HVAC background sound	Х	None	Field testing and verification	See Section 807.5.2	None	807.5.2

For SI: 1 square foot =  $0.0929 \,\mathrm{m}^2$ .

## Add new table as follows:

# TABLE 903.2 REQUIRED SPECIAL INSPECTIONS

CONSTRUCTION OR SYSTEM REQUIRING SPECIAL INSPECTION	METHOD AND FREQUENCY	SECTION
1.Landscape irrigation systems	Periodic inspection during Installation	404.1, 405.1.1
2. Foundation sub- soil drainage system.	Periodic inspection for entire sub-soil drainage system	507.1 and IBC Ch 18
3. Foundation waterproofing	Periodic inspection for the entire foundation	507.1 and IBC Ch 18
4. Foundation dampproofing	Periodic inspection for the entire foundation	507.1 and IBC Ch 18
5.Under slab water vapor protection	Periodic inspection for entire slab footprint	507.1, IBC Ch 19 and ASTM E 1643
6. Flashing at: exterior windows, doors, skylights, wall flashing and drainage systems	Periodic inspection for not less than 25 percent of all flashing locations.	507.1 and IBC Ch 14
7. Exterior wall coverings	Periodic inspection for not less than 25 percent of exterior wall cladding systems.	507.1 and IBC Ch 14

CONSTRUCTION OR SYSTEM REQUIRING SPECIAL INSPECTION	METHOD AND FREQUENCY	<u>SECTION</u>
8. Roof coverings, roof drainage, and flashings	Periodic inspection for not less than 25 percent of roof covering, roof drainage and flashings.	507.1 and IBC Ch 15

#### Revise as follows:

# 903.1.1 Preoccupancy report requirement.

The approved agency shall keep records of the special <u>inspection and</u> commissioning required by Tables 903.1 and 903.2. The approved agency shall furnish commissioning reports to the owner and the registered design professional in responsible charge and, upon request, to the code official. Reports shall indicate that work was or was not completed in conformance to approved construction documents. Discrepancies shall be brought to the immediate attention of the contractor for correction. Where discrepancies are not corrected, they shall be brought to the attention of the owner, code official and to the registered design professional in responsible charge prior to the completion of that phase of the work. Prior to the issuance of a Certificate of Occupancy, a final commissioning report shall be submitted to and accepted by the code official.

**Reason:** This proposal clarifies Table 903 by removing items that are not part of commissioning. Table 903 contains three separate types of items—some are part of a commissioning plan, some are special inspections not related to building commissioning, and some fall within the scope of the code official's responsibility. In this proposal, some of those items are moved to a new table for special inspections, and some are simply deleted.

The items that remain either test the actual performance of equipment or systems, or are actions taken after the Certificate of Occupancy has been issued. For example, inspection of storm water management and erosion control systems (Chapter 4 in the table) continues for 24 months after occupancy. In most cases, the code official's authority ceases after a building is approved for occupancy, so those items are appropriately done by another agency. Testing and verification of rainwater system water quality (Chapter 7) is left in Table 903.1 because it is outside the expertise of code officials. Similarly, testing and verifying sound transmission (Chapter 8) is also outside the code official's expertise. The Chapter 6 portion of the table remains in the table because it lists items that are part of commissioning done for compliance with Section 611.

The new Table 903.2 includes inspection items that are beyond the scope of usual building inspections. The IBC defines special inspection, in part, as "requiring the expertise of an approved special inspector." Inspection of landscape irrigation systems fits that description. The other items in Table 903.2 are inspections required by Section 507 which adds inspection requirements to existing IBC provisions. These inspections are performed during construction of the building elements in order to add assurance that the building envelope will be dry and healthy. Even though the construction requirements of Section 507 are IBC provisions, the extra inspections should be done by an approved agency to provide the extra attention intended by Section 507.

The deleted items are within the scope of tasks routinely done by code officials. For example, the first item in the table is submittal of a report on baseline site conditions. The report is neither commissioning nor special inspection; it's simply one of the construction documents for the project. It isn't necessary to require an approved agency to check for the report. Similarly, inspecting soil isn't commissioning and it doesn't require a special inspector. In the chapter 7 section of Table 903.1, code officials routinely check the ratings of equipment; water quality testing will be done by a specialized organization that will provide a report to the owner and the code official.

Cost Impact: Will not increase the cost of construction

GG 272-14: 901.1-TRAXLER935

## GG273-14

902, 903.1, 903.1.1 (New), 903.1.1.1 (New), 903.1.1.2 (New), 903.1.1.3 (New), 903.1.1.4 (New), 903.1.1, 903.1.2

**Proponent:** Maureen Traxler, representing City of Seattle Dept of Planning & Development (maureen.traxler@seattle.gov)

Delete without substitution:

# 902 APPROVED AGENCY

**902.1 Approved agency.** An approved agency shall provide all of the information necessary for the code official to determine that the agency meets the applicable requirements. The code official shall be permitted to be the approved agency.

#### Revise as follows:

903.1 General. Where application is made for construction as described in this section, the The registered design professional in responsible charge or approved agency shall perform commissioning during construction and after occupancy as required by Table 903.1. The code official is permitted to be the approved agency. Where Table 903.1 specifies that commissioning is to be done on a periodic basis, the registered design professional in responsible charge shall provide a schedule of periodic commissioning with the submittal construction documents that shall be reviewed and approved by the code official.

#### Add new text as follows:

<u>903.1.1 Approved agencies.</u> Approved agencies shall comply with Sections 903.1.1.1 through 903.1.1.3.

#### Revise as follows:

**903.1.1.1 Qualification of approved agencies.** The approved agency shall be qualified and shall demonstrate competence, to the satisfaction of the *code official*, for the commissioning of the particular type of construction or operation. The registered design professional in responsible charge and engineers of record involved in the design of the project are permitted to act as the approved agency provided they those personnel meet the qualification requirements of this section to the satisfaction of the *code official*. The approved agency shall provide written documentation to the *code official* demonstrating competence and relevant experience or training. Experience or training shall be considered relevant where the documented experience or training is related in complexity to the same type of commissioning activities for projects of similar complexity and material qualities.

<u>903.1.1.2</u> <u>902.1.1</u> Independence. An approved agency <u>Approved agencies</u> shall be objective, competent and independent from the contractor responsible for the work being inspected. The agency shall also disclose possible conflicts of interest so that objectivity can be confirmed.

<u>903.1.1.3</u> <u>902.1.2</u> Equipment. An approved agency <u>Approved agencies</u> shall have adequate equipment to perform the required commissioning. The equipment shall be periodically calibrated.

<u>903.1.1.4</u> <u>902.1.3</u> Personnel. An approved agency <u>Approved agencies</u> shall employ experienced personnel educated in conducting, supervising and evaluating tests and commissioning.

**903.1.1 903.2 Preoccupancy report requirement.** The approved agency shall keep records of the commissioning required by Table 903.1. The approved agency shall furnish commissioning reports to the owner and the registered design professional in responsible charge and, upon request, to the *code official*. Reports shall indicate that work was or was not completed in conformance to *approved* construction documents. Discrepancies shall be brought to the immediate attention of the contractor for correction. Where discrepancies are not corrected, they shall be brought to the attention of the owner, *code official* and to the registered design professional in responsible charge prior to the completion of that phase of the work. Prior to the issuance of a Certificate of Occupancy, a final commissioning report shall be submitted to and accepted by the *code official*.

**903.1.2 903.3 Post-occupancy report requirement.** Post-occupancy commissioning shall occur as specified in the applicable sections of this code. A post-occupancy commissioning report shall be provided to the owner within 30 months after the Certificate of Occupancy is issued for the project and shall be made available to the *code official* upon request.

Reason: This proposal combines Sections 902 and 903, eliminating redundancy and putting all the provisions for approved agencies in one section.

Cost Impact: Will not increase the cost of construction

GG273-14:902-TRAXLER923

# **GG274-14** 507.1, 903.1

Proponent: Laverne Dalgleish, representing BEMMI (Idalgleish@airbarrier.org)

#### Revise as follows:

**507.1 Moisture control preventative measures.** Moisture preventative measures shall be inspected in accordance with Sections 902 and 903 for the categories listed in Items 1 through 7. Inspections shall be executed in a method and at a frequency as listed in Table 903.1.

- 1. Foundation sub-soil drainage system.
- 2. Foundation waterproofing.
- 3. Foundation dampproofing.
- 4. Under slab water vapor protection.
- 5. Flashings: Windows, exterior doors, skylights, wall flashing and drainage systems.
- 6. Exterior wall coverings and drainage systems.
- 7. Roof coverings, roof drainage, and flashings.

#### Revise as follows:

**903.1 General.** Where application is made for construction as described in this section, the registered design professional in responsible charge or approved agency shall perform commissioning during construction and after occupancy as required by Table 903.1. Where Table 903.1 specifies that commissioning is to be done on a periodic basis, the registered design professional in responsible charge shall provide a schedule of periodic commissioning with the submittal documents that shall be reviewed and *approved* by the *code* official.

The approved agency shall be qualified and shall demonstrate competence, to the satisfaction of the *code official*, for the commissioning of the particular type of construction or operation. The registered design professional in responsible charge and engineers of record involved in the design of the project are permitted to act as the approved agency provided those personnel meet the qualification requirements of this section to the satisfaction of the *code official*. The approved agency shall provide written documentation to the *code official* demonstrating competence and relevant experience or training. Experience or training shall be considered relevant where the documented experience or training is related in complexity to the same type of commissioning activities for projects of similar complexity and material qualities.

TABLE 903.1 COMMISSIONING PLAN

CONSTRUCTION	PRE	DOST		OCCURRENCE		SECTION/	
OR SYSTEM REQUIRING VERIFICATION	OCCUPANCY	POST- OCCUPANCY	METHOD	Preoccupancy	Post- occupancy	REFERENCED STANDARD	
Chapter 5: Material Resource Conservation and Efficiency							
		Moisture	control (Sect	ion 507.1)			
Foundation sub-soil drainage system.	x	None	Field inspection and verification	Periodic inspection for entire sub-soil drainage system	None	507.1 and IBC Ch	
Foundation waterproofing	х	None	Field inspection and verification	Periodic inspection for the entire foundation	None	507.1 and IBC Ch	

3. Foundation dampproofing	х	None	Field inspection and verification	Periodic inspection for the entire foundation	None	507.1 and IBC Ch
Under slab water vapor protection	Х	None	Field inspection and verification	Periodic inspection for entire slab footprint	None	507.1, IBC Ch 19 and ASTM E 1643
5. Flashing at: exterior windows, doors, skylights, wall flashing and drainage systems	×	None	Field inspection and verification	Periodic inspection for not less than 25 percent of all flashing locations.	None	507.1 and IBC Ch 14
Exterior wall coverings	Х	None	Field inspection and verification	Periodic inspection for not less than 25 percent of exterior wall cladding	None	507.1 and IBC Ch 14
6a Exterior wall drainage system	X	<u>None</u>	Field inspection and verification	Periodic inspection of wall drainage system	<u>None</u>	507.1 and IBC Ch
7. Roof coverings, roof drainage, and flashings	X	None	Field inspection and verification	Periodic inspection for not less than 25 percent of roof covering, roof drainage and	None	507.1 and IBC Ch 15

For SI: 1 square foot = 0.0929 m.

(Portions of table not shown remain unchanged.)

**Reason:** The inspection of the drainage and ventilation system will result in a wall that will drain water efficiently and then dry. This will improve the performance of the wall assemblies and will add to the building's longevity.

Cost Impact: Will increase the cost of construction. There will be an increased cost of inspection as this inspection needs to be done at a different time then the cladding system.

GG274-14:903.1 #1 -DALGLEISH1126

## **GG275-14**

903.1, Table 903.1

THIS CODE CHANGE PROPOSAL IS ON THE AGENDA OF THE IgCC ENERGY/WATER CODE DEVELOPMENT COMMITTEE. SEE THE HEARING ORDER FOR THE IgCC ENERGY/WATER CODE DEVELOMPENT COMMITTEE.

**Proponent:** Laverne Dalgleish, representing Air Barrier Association of America (Idalgleish@airbarrier.org)

#### Revise as follows:

**903.1 General.** Where application is made for construction as described in this section, the registered design professional in responsible charge or approved agency shall perform commissioning during construction and after occupancy as required by Table 903.1. Where Table 903.1 specifies that commissioning is to be done on a periodic basis, the registered design professional in responsible charge shall provide a schedule of periodic commissioning with the submittal documents that shall be reviewed and *approved* by the *code* official.

The approved agency shall be qualified and shall demonstrate competence, to the satisfaction of the *code official*, for the commissioning of the particular type of construction or operation. The registered design professional in responsible charge and engineers of record involved in the design of the project are permitted to act as the approved agency provided those personnel meet the qualification requirements of this section to the satisfaction of the *code official*. The approved agency shall provide written documentation to the *code official* demonstrating competence and relevant experience or training. Experience or training shall be considered relevant where the documented experience or training is related in complexity to the same type of commissioning activities for projects of similar complexity and material qualities.

TABLE 903.1 COMMISSIONING PLAN

					OCCURREN	ICE	
	ONSTRUCTION OR SYSTEM REQUIRING VERIFICATION	PREOCCUPANCY	POST- OCCUPANCY	METHOD	Preoccupancy	Post- occupancy	SECTION/REFERENCED STANDARD
			C	Chapter 6: Energy			
		Ener	gy consumption	ı, monitoring, targetin	g and reporting		
a.	Monitoring system	Х	None	Inspection and verification	During construction and prior to occupancy	None	603, 610.5
b.	Calibration	Х	x	Testing and review and evaluation or test reports	During commissioning	Annually	603, 610.5
Me	echanical systems comp	letion – all buildir	ngs				
a.	Air system balancing – provide the means for system balancing	Х	None	Inspection and verification	During construction and prior to occupancy	None	611.1.2.1 and through reference to IECC
b.	Hydronic system balancing – provide means for system balancing	Х	None	Inspection and verification	During construction and prior to occupancy	None	611.1.2.2 and through reference to IECC

					OCCURRENCE			
	ONSTRUCTION OR SYSTEM EQUIRING VERIFICATION	PREOCCUPANCY	POST- OCCUPANCY	METHOD	Preoccupancy	Post- occupancy	SECTION/REFERENCED STANDARD	
C.	Mechanical system manuals – construction documents to require O&M manual	Х	None	Verification of construction documents	Plan review	None	611.1.5.2	
Me	echanical systems – buil	dings over 5,000	square feet to	otal building floor a	area			
a.	Commissioning required and noted in plans and specifications	×	None	Verification of construction documents	Plan review	None	611.1	
b.	Documentation of required commissioning outcomes	x	None	Verification with the building owner	Subsequent to completion of all commissioning activities	None	611.1	
C.	Preparation and availability of a commissioning plan	х	None	Verification with the RDP or commissioning agent	Between plan review and commissioning initiation	None	611.1.1	
d.	Balance HVAC systems (both air and hydronic)	х	Х	HVAC system installer/contract or or commissioning agent	After installation of HVAC systems and prior to occupancy	TBD	611.1.2	
e.	Functional performance testing of HVAC equipment	х	Х	HVAC system installer/contract or or commissioning agent	After installation of HVAC systems and prior to occupancy	TBD	611.1.3	
f.	Functional performance testing of HVAC controls and control systems	х	Х	HVAC system installer/contract or or commissioning agent	After installation of HVAC systems and prior to occupancy	TBD	611.1.3.2	
g.	Preparation of preliminary commissioning report	None	Х	HVAC system installer/contract or or commissioning agent	None	Subseque nt to commission ning	611 1 4	
h.	Acceptance of HVAC systems and equipment/system verification report	None	х	Building owner	None	Letter verifying receipt of the commission	011.1.4.1	
i.	Preparation and distribution of final HVAC system completion— Documentation that construction documents require drawings, manuals, balancing reports and commissioning report	None	X	RDP, contractor or commissioning authority	None	90 days after final certificate of occupancy		

				OCCURREN	CE	
CONSTRUCTION OR SYSTEM REQUIRING VERIFICATION	PREOCCUPANCY	POST- OCCUPANCY	METHOD	Preoccupancy	Post- occupancy	SECTION/REFERENCED STANDARD
be provided to the owner and that they have been provided						
Building Envelope Air Leakage						
Air barrier system	<u>X</u>	<u>None</u>	Whole building test	After completion of the air barrier system	<u>None</u>	<u>605.1.2</u>
		С	hapter 6: Lighting			
Auto demand reduction control system functionality	х	х	Functional testing	Final inspection	18-24 months	604.4
Plug load controls	×	None	Functional testing	Final inspection	None	608.6
Connection of appliances to switched receptacles	_	Х	Field inspection	None	18-24 months	608.6
Specified transformer nameplate efficiency rating	х	None	Field inspection	Final inspection	None	608.8.1.1
Verification of lamp	×	Х	Field inspection	Final inspection	18-24 months	608.10
Verification of ballast	Х	None	Field inspection	Final inspection	None	608.10
Lighting controls						
a. Installation	X	None	Field inspection	Post-installation	None	608.11
b. Calibration	x	х	System installer/contract or or commissioning agent	Post-installation	18-24 months	611.3.3

(Portions of table not shown remain unchanged)

**Reason:** The commissioning process needs to include the commissioning of the air barrier system. The requirement for whole building testing is already included.

Cost Impact: Will not increase the cost of construction. Whole building testing and building commissioning is already included.

GG275-14: 903.1 #2-DALGLEISH1145

### **GG276-14**

## 903.1, 903.1.2, Appendix E (New), E101.1 (New)

**Proponent:** Brenda Thompson, Clark County Development Services, Las Vegas, NV, representing Chair, Sustainability, Energy & High Performance Building Code Action Committee (SEHPCAC) (SEHPCAC@iccsafe.org)

#### Revise as follows:

**903.1 General.** Where application is made for construction as described in this section, the registered design professional in responsible charge or approved agency shall perform commissioning during construction and after occupancy as required by Table 903.1. Where Table 903.1 specifies that commissioning is to be done on a periodic basis, the registered design professional in responsible charge shall provide a schedule of periodic commissioning with the submittal documents that shall be reviewed and *approved* by the *code official*.

The approved agency shall be qualified and shall demonstrate competence, to the satisfaction of the *code official*, for the commissioning of the particular type of construction or operation. The registered design professional in responsible charge and engineers of record involved in the design of the project are permitted to act as the approved agency provided those personnel meet the qualification requirements of this section to the satisfaction of the *code official*. The approved agency shall provide written documentation to the *code official* demonstrating competence and relevant experience or training. Experience or training shall be considered relevant where the documented experience or training is related in complexity to the same type of commissioning activities for projects of similar complexity and material qualities.

# TABLE 903.1 COMMISSIONING PLAN

CONSTRUCTION OR SYSTEM REQUIRING	PRE OCCUPANCY	POST- OCCUPANCY	METHOD	occui	RRENCE	SECTION/ REFERENCED STANDARD
VERIFICATION	OCCUPANCE	OCCOPANCI		Preoccupancy	Post- occupancy	
		Chapter 4: Si	te Development and	Land Use		
Natural resources and base line conditions of building site	×	None	Report	With permit submittal	None	401.2
Landscape irrigation systems	×	None	Field inspection	Installation	None	404.1, 405.1.1
Topsoil and vegetation protection measures; setbacks from protected areas	×	None	Field inspection and report	Installation of measures, prior to other site disturbance	None	405.1.1
Imported soils	×	None	Field inspection and report	With permit submittal; after all-fill operations complete	None	405.1.3
Soil restoration and reuse	×	None	Field inspection and report	Preparation and replacement of soils	None	405.1.4
Stormwater management system operation	None	×	Field inspection	_	24 months	403.1
Erosion and sediment control	X	×	Field inspection	During construction activities	Periodic for 24 months	405.1.1
Hardscape and shading provided by structures and vegetation	×	*	Field inspection and report	During construction and installation	24 months	408.2

CONSTRUCTION OR SYSTEM	PRE	POST-	OCCURRE NY METHOD		RRENCE	SECTION/ REFERENCED STANDARD
REQUIRING VERIFICATION	OCCUPANCY	OCCUPANCY		Preoccupancy	Post- occupancy	
Vegetative roofs	×	×	Field inspection and report	Installation of protective membranes, base materials, soils and vegetation	24 months	408.3.2
Site lighting	X	None	Testing and report	Installation	None	409
			Resource Conservation			
	T	Moistu	re control (Section 507	, <i>'</i>		
Foundation subsoil drainage system.	×	None	Field inspection and verification	Periodic inspection for entire sub-soil drainage system	None	507.1 and IBC Ch 18
Foundation waterproofing	X	None	Field inspection and verification	Periodic inspection for the entire foundation	None	507.1 and IBC Ch 18
3. Foundation dampproofing	×	None	Field inspection and verification	Periodic inspection for the entire foundation	None	507.1 and IBC Ch 18
Under slab     water vapor     protection	×	None	Field inspection and verification	Periodic inspection for entire slab footprint	None	507.1, IBC Ch 19 and ASTM E 1643
5. Flashing at: exterior windows, doors, skylights, wall flashing and drainage systems	×	None	Field inspection and verification	Periodic inspection for not less than 25 percent of all flashing locations.	None	507.1 and IBC Ch 14
6. Exterior wall coverings	×	None	Field inspection and verification	Periodic inspection for not less than 25 percent of exterior wall cladding systems.	None	507.1 and IBC Ch 14
7. Roof coverings, roof drainage, and flashings	×	None	Field inspection and verification	Periodic inspection for not less than 25 percent of roof covering, roof drainage and flashings.	None	507.1 and IBC Ch 15
			Chapter 6: Energy			
	T	Energy consumption	on, monitoring, targetin	1		
a. Monitoring system	×	None	Inspection and verification	During construction and prior to occupancy	None	603, 610.5
b. Calibration	×	×	Testing and review and evaluation or test reports	During commissioning	Annually	603, 610.5
	T	Mechanical sy	stems completion – al	II buildings		1
a. Air system balancing – provide the means for system balancing	×	None	Inspection and verification	During construction and prior to occupancy	None	611.1.2.1 and through reference to IECC
b. Hydronic system balancing – provide means for system balancing	X	None	Inspection and verification	During construction and prior to occupancy	None	611.1.2.2 and through reference to IECC
c. Mechanical	X	None	Verification of	Plan review	None	611.1.5.2

CONSTRUCTION OR SYSTEM REQUIRING	PRE OCCUPANCY	POST- OCCUPANCY	METHOD	occu	RRENCE	SECTION/ REFERENCED STANDARD
VERIFICATION	OCCOPANO	OCCUPANO!		Preoccupancy	Post- occupancy	
system manuals – construction documents to require O&M manual			construction documents			
	Mechan	ical systems – building	gs over 5,000 square f	eet total building fl	oor area	•
a. Commissioning required and noted in plans and specifications	×	None	Verification of construction documents	Plan review	None	611.1
b. Documentation of required commissioning outcomes	×	None	Verification with the building owner	Subsequent to completion of all commissioning activities	None	611.1
c. Preparation and availability of a commissioning plan	×	None	Verification with the RDP or commissioning agent	Between plan review and commissioning initiation	None	611.1.1
d. Balance HVAC systems (both air and hydronic)	×	×	HVAC system installer/contractor or commissioning agent	After installation of HVAC systems and prior to occupancy	TBĐ	611.1.2
e. Functional performance testing of HVAC equipment	×	×	HVAC system installer/contractor or commissioning agent	After installation of HVAC systems and prior to occupancy	TBD	611.1.3
f. Functional performance testing of HVAC controls and control systems	×	×	HVAC system installer/contractor or commissioning agent	After installation of HVAC systems and prior to occupancy	TBD	611.1.3.2
g. Preparation of preliminary commissioning report	None	X	HVAC system installer/contractor or commissioning agent	None	Subsequent to commissioning	611.1.4
h. Acceptance of HVAC systems and equipment/system verification report	None	×	Building owner	None	Letter verifying receipt of the commissioning report	611.1.4.1
i. Preparation and distribution of final HVAC system completion—Documentation that construction documents require drawings, manuals, balancing reports and commissioning report be provided to the owner and that they have been provided	None	×	RDP, contractor or commissioning authority	None	90 days after final certificate of occupancy	611.1.5
		C	hapter 6: Lighting			
Auto demand reduction control system functionality	×	×	Functional testing	Final inspection	18-24 months	604.4
Plug load controls	X	None	Functional testing	Final inspection	None	608.6
Connection of	_	X	Field inspection	None	18-24 months	608.6

CONSTRUCTION OR SYSTEM	PRE	POST-	METHOD	OCCUR	RENCE	SECTION/ REFERENCED STANDARD
REQUIRING VERIFICATION	OCCUPANCY	OCCUPANCY		Preoccupancy	Post- occupancy	
appliances to switched receptacles						
Specified transformer nameplate efficiency rating	×	None	Field inspection	Final inspection	None	608.8.1.1
Verification of lamp	X	X	Field inspection	Final inspection	18-24 months	608.10
Verification of ballast	X	None	Field inspection	Final inspection	None	608.10
			Lighting controls			
a. Installation	X	None	Field inspection	Post-installation	None	608.11
b. Calibration	×	×	System installer/contractor or commissioning agent	Post-installation	18-24 months	611.3.3
		-	ırce Conservation, Q	uality and Efficien	су	
Appliances	X	None	_	_	_	702.6
Hot water distribution	X	None	_	_	_	702.8
Cooling tower performance	_	X	_	_	_	703.7.7
Metering	X	None	—	_	_	705.1.1
Rainwater system water quality	None	¥	Field testing and verification	None	<del>707.15.1</del>	707.15.1
Gray water system water quality	None	X	Field testing and verification	None	708.13.8	708.13.8
Soil percolation test	X	None	Field inspection and report	Prior to installation of gray water irrigation system	None	708.14.2
		Chapter 8: Indoor	<b>Environmental Quali</b>	ty and Comfort		-
	Build	ling construction, feat	ures, operations and n		tion	
Air-handling system access	×	×	Field inspection and verification	During construction and prior to occupancy	18 - 24 months	802.2
Air-handling system filters	X	×	Field inspection and verification	During construction and prior to occupancy	18 - 24 months	802.3
			HVAC systems	prior to occupancy		
Temperature and humidity in occupied spaces	_	×	Field inspection and verification	_	18 - 24 months	803.2
		Specific indoor air	r quality & pollutant cor	ntrol measures	•	1
Listing, installation and venting of fireplaces and combustion appliances	×	_	Field inspection and verification	During construction and prior to occupancy	_	804.1
		,	Sound transmission			_
Mechanical and emergency generator equipment located outside buildings or located where exposed to exterior environment.	×	None	Field testing and verification	See Section 807.5.1	None	807.5.1
HVAC background sound	×	None	Field testing and verification	See Section 807.5.2	None	807.5.2

For SI: 1 square foot = 0.0929 m

#### Delete and substitute as follows:

**903.1.2 Post-occupancy report requirement.** Post-occupancy commissioning shall occur as specified in the applicable sections of this code. A post-occupancy commissioning report shall be provided to the owner within 30 months after the Certificate of Occupancy is issued for the project and shall be made available to the *code official* upon request.

# APPENDIX E POST-OCCUPANCY COMMISSIONING REPORTING

The provisions contained in this appendix are not mandatory unless specifically referenced in the adopting ordinance.

E101.1 Post-occupancy report requirement. Post-occupancy commissioning reporting shall be provided in accordance with Table E101.1 The post-occupancy commissioning reports shall be provided to the owner and shall be made available to the code official upon request. Any actions taken to address deficiencies cited in the post-occupancy commissioning reporting shall be solely at the discretion of the owner or the owner's authorized agent, except where other more restrictive requirements exist in the jurisdiction.

# TABLE E101.1 (1) POST-OCCUPANCY COMMISSIONING REPORTING

CONSTRUCTION OR SYSTEM REQUIRING VERIFICATION	METHOD	OCCURRENCE	GOVERNING SECTION		
Chapter 4: Site Development and Land Use					
Stormwater management system	Field inspection	24 months	<u>403.1</u>		
<u>operation</u>					
Erosion and sediment control	Field inspection	Periodic for 24 months	<u>405.1.1</u>		
Hardscape and shading provided by	Field inspection and	24 months	<u>408.2</u>		
structures and vegetation	<u>report</u>				
Vegetative roofs	Field inspection and	24 months	<u>408.3.2</u>		
	<u>report</u>				
Chapter 6: Energy					
Energy consumption, monitoring, targeting and reporting					
<u>Calibration</u>	Testing and review	<u>Annually</u>	<u>603, 610.5</u>		
	and evaluation or				
	test reports				
Mechanical systems – buildings over 5,000 square feet total building floor area					
a. Balance HVAC systems (both air and	HVAC system	<u>TBD</u>	<u>611.1.2</u>		
<u>hydronic)</u>	installer/contractor				
	or commissioning				
	<u>agent</u>				
<ul> <li>b. Functional performance testing of</li> </ul>	HVAC system	<u>TBD</u>	<u>611.1.3</u>		
HVAC equipment	installer/contractor				
	or commissioning				
	<u>agent</u>				
<ul> <li>c. Functional performance testing of</li> </ul>	HVAC system	<u>TBD</u>	<u>611.1.3.2</u>		
HVAC controls and control systems	installer/contractor				
	or commissioning				
	<u>agent</u>				
d. Preparation of preliminary	HVAC system	Subsequent to	<u>611.1.4</u>		
commissioning report	installer/contractor	<u>commissioning</u>			
	or commissioning				
	<u>agent</u>				
e. Acceptance of HVAC systems and	Building owner	Letter verifying	<u>611.1.4.1</u>		
equipment/system verification report		receipt of the			

	1				
		commissioning			
f Description and distribution of final	DDD somtrooten en	report	C44.4.F		
f. Preparation and distribution of final	RDP, contractor or	90 days after final	<u>611.1.5</u>		
HVAC system completion—	commissioning	certificate of			
Documentation that construction	<u>authority</u>	<u>occupancy</u>			
documents require drawings, manuals,					
balancing reports and commissioning					
report be provided to the owner and that					
they have been provided					
	hapter 6: Lighting	T			
Auto demand reduction control system	Functional testing	18-24 months	<u>604.4</u>		
<u>functionality</u>					
Connection of appliances to switched	Field inspection	<u>18-24 months</u>	<u>608.6</u>		
<u>receptacles</u>					
Verification of lamp	Field inspection	18-24 months	<u>608.10</u>		
<u>Calibration</u>	<u>System</u>	18-24 months	<u>611.3.3</u>		
	installer/contractor				
	or commissioning				
	<u>agent</u>				
Chapter 7: Water Resource Conservation, Quality and Efficiency					
Rainwater system water quality	Field testing and	707.15.1	707.15.1		
	verification		' <u></u>		
Gray water system water quality	Field testing and	708.13.8	708.13.8		
	verification		·		
Chapter 8: Indoor Environmental Quality and Comfort					
Building construction, features, operations and maintenance facilitation					
Air-handling system access	Field inspection and	18 - 24 months	802.2		
	verification		<u></u>		
Air-handling system filters	Field inspection and	18 - 24 months	802.3		
	verification		<del></del>		
HVAC systems					
Temperature and humidity in occupied	Field inspection and	18 - 24 months	803.2		
spaces	verification	.5 21 1110111110	<u> </u>		
ορασσο	<u> vormoution</u>	l .			

Reason: This proposal was submitted by the ICC Sustainability Energy and High Performance Code Action Committee (SEHPCAC). The SEHPCAC was established by the ICC Board of Directors to pursue opportunities to improve and enhance International Codes with regard to sustainability, energy and high performance as it relates to the built environment included, but not limited to, how these criteria relate to the International Green Construction Code (IgCC) and the International Energy Conservation Code (IECC). This includes both the technical aspects of the codes as well as the code content in terms of scope and application of referenced standards. In 2012 and 2013, the SEHPCAC has held six two-day open meetings and 50 workgroup calls, which included members of the SEHPCAC as well as any interested parties, to discuss and debate proposed changes and public comments. Related documentation and reports are posted on the SEHPCAC website at: http://www.iccsafe.org/cs/SEHPCAC/Pages/default.aspx.

This proposal removes all of the post-certificate of occupancy commissioning requirements from Table 903.1 and places them in a separate new appendix. That leaves only the commissioning that occurs at or prior to certificate of occupancy in Chapter 9.

Many jurisdictions find the post-certificate of occupancy commissioning requirements excessive and hesitate to adopt the IgCC on that basis. This proposal will improve adoptions, but leave an alternative in the code for those jurisdictions that find the post-certificate of occupancy requirements valuable.

Cost Impact: Will not increase the cost of construction

**GG276-14: TABLE903.1-THOMPSON938** 

## GG277-14 904.2

**Proponent:** Jason Wilen, representing National Roofing Contractors Association (NRCA) (jwilen@nrca.net)

#### Revise as follows:

**904.2 Record documents.** The cover sheet of the record documents for the project shall clearly indicate that at least one copy of the materials shall be in the possession of the owner. Record documents shall include all of the following:

- 1. Copies of the approved construction documents, including plans and specifications.
- 2. As-built plans and specifications indicating the actual locations of piping, ductwork, valves, controls, equipment, access panels, lighting, air barriers, and other similar components where they are concealed or are installed in locations other than those indicated on the approved construction documents.
- 3. For sites that have previously been a *brownfield*, or required environmental corrective action, remediation or restoration at the federal, state or local level, copies of engineering and institutional control information shall be provided.
- A copy of the Certificate of Occupancy.

**Reason:** This code change proposal is intended to add air barriers to the list of items required on as-built plans and specifications. Determining the components serving as air barriers and their location within the building envelope is critical when future repairs or restorations are done so the air barrier can remain continuous.

**Cost Impact:** Will increase the cost of construction. The increase should be nominal if the air barriers are well documented in the approved construction documents.

GG277-14: 904.2-WILEN776

# GG278-14

#### 904.3

**Proponent:** Jason Wilen, representing National Roofing Contractors Association (NRCA) (jwilen@nrca.net)

#### Revise as follows:

**904.3 Building operations and maintenance documents.** The building operations and maintenance documents shall consist of manufacturer's specifications and recommendations, programming procedures and data points, narratives, and other means of illustrating to the owner how the building, site and systems are intended to be maintained and operated. The following information shall be included in the materials, as applicable to the specific project:

- 1. Directions to the owner or occupant on the manual cover sheet indicating that at least one copy of the materials shall be in the possession of the owner or occupant.
- 2. Operations and maintenance manuals for equipment, products and systems installed under or related to the provisions of Chapter 4 including, but not limited to, the following, as applicable:
  - 2.1. Vegetative shading, <u>plantings associated with vegetative roofs</u> and natural resource protections and setbacks.
  - 2.2. Water-conserving landscape and irrigation systems.
  - 2.3. Stormwater management systems.
  - 2.4. Permanent erosion control measures.
  - 2.5. Landscape or tree management plans.
- 3. Operations and maintenance documents for materials, products, assemblies and systems installed under or related to the provisions of this code for material resource conservation in accordance with Chapter 5 including, but not limited to, the following, as applicable:
  - 3.1. Care and maintenance instructions and recommended replacement schedule for flooring, including, but not limited to, carpeting, walk-off mats and tile.
  - 3.2. Care and maintenance instructions for natural materials including, but not limited to, wood, bio-based materials and stone.
  - 3.3. Available manufacturer's instructions on maintenance for:
    - 3.3.1. Exterior wall finishes.
    - 3.3.2. Roof coverings.
    - 3.3.3. Exterior doors, windows and skylights.
  - 3.4. Information and recommended schedule for required routine maintenance measures, including, but not limited to, painting and refinishing.
- 4. Operations and maintenance documents for equipment, products and systems installed under or related to the provisions of this code for energy conservation in accordance with Chapter 6 including, but not limited to, the following:
  - 4.1. Heating, ventilating and air-conditioning systems including:
    - 4.1.1. Recommended equipment maintenance schedule.
    - 4.1.2. Air filters and fluid filters, including recommended replacement schedule and materials.
    - 4.1.3. Time clocks, including settings determined during commissioning.
    - 4.1.4. Programmable controls and thermostats, including settings determined during commissioning.
  - 4.2. Domestic hot water systems including performance criteria and controls.
  - 4.3. Building thermal envelope systems including:
    - 4.3.1. Glazing systems inspection schedule.
    - 4.3.2. Performance criteria for replacements and repairs.
    - 4.3.3. Information and recommended schedule on required routine maintenance measures, including but not limited to, sealants, mortar joints and screens.
    - 4.3.4. Roof covering inspection schedule.
  - 4.4. Electrical and lighting systems including:

- 4.4.1. Technical specifications and operating instructions for installed lighting equipment.
- 4.4.2. Luminaire maintenance and cleaning plan.
- 4.4.3. Lamp schedule, recommended relamping plan, and lamp disposal information.
- 4.4.4. Programmable and automatic controls documentation, including settings determined during commissioning.
- 4.4.5. Occupant sensor and daylight sensors documentation, including settings determined during commissioning.
- 4.5. Automatic demand reduction systems.
- 4.6. Solar photovoltaic systems.
- 5. Operations and maintenance documents for equipment, products and systems installed under or related to the provisions of this code for water conservation in accordance with Chapter 7, including, but not limited to the following:
  - 5.1. Domestic fixtures.
  - 5.2. Water-regulating devices including faucets and valves.
  - 5.3. Irrigation and rainwater and gray water catchment.
- 6. Operations and maintenance documents for equipment products and systems under or related to the provisions of this code for indoor environmental quality in accordance with Chapter 8, including, but not limited to, the following:
  - 6.1. Humidification/dehumidification.
  - 6.2. Green cleaning products, procedures and techniques.
  - 6.3. Recommended window cleaning schedule.
  - 6.4. Ventilation controls.
  - 6.5. Floor finishes.
  - 6.6. Fireplaces and combustion appliances.

**Reason:** This code change proposal is intended to clarify the Code's intent and to add two items to the list of required building operations and maintenance documents.

The change in Section 904.3, 2, 2.1 is to clarify that the section applies to plantings and not the roof covering. Text related to the roof covering is proposed for section 4.3. Information about Solar photovoltaic systems is proposed for section 4.1.

Documents related to planting material, roof coverings and photovoltaic systems are typically available from manufacturers and should be included with the document package provided to an owner.

Cost Impact: Will not increase the cost of construction.

GG278-14: 904.3-WILEN841

## GG279-14 904.4 (New)

**Proponent:** Jonah Cecil Scheib, Urban Green Council, representing Urban Green Council (cs@urbangreencouncil.org); Ryan Meres (ryan@imt.org)

#### Add new text as follows:

**904.4 Building staff training.** The building superintendent, building manager or other person who has primary responsibility for on-site supervision of building maintenance shall be required to hold a valid certificate or certification in energy efficient building operation from a recognized program in this area. Prior to the issuance of the Certificate of Occupancy, and every three years after the date of the Certificate of Occupancy, the building owner shall provide to the code official a letter stating the name of such person, the name of the program issuing such certificate, the expiration date of such certificate, and a number or code that uniquely identifies the individual holding such certificate.

**Reason:** Buildings can substantially reduce energy use if they are run by people who understand energy efficient building operations. Studies have shown that, after building personnel are provided with energy efficiency training, energy use in a building can be reduced as much as 15%. This proposal would require all buildings to have a person with such training in a supervisory role. A similar regulation is pending in New York City.

#### Bibliography:

Urban Green Council, Green Codes Task Force, Energy Operations Proposal 3 (<u>Proposal</u>) Green Supers: The Critical Role of Energy Efficiency Training, 1199 SEIU Local 32BJ, 2013 (<u>Website</u>)

Cost Impact: Will not increase the cost of construction.

GG279-14:904.4 (NEW)-SCHEIB1153

**GG 280-14**1001, 1002, 1003, 1004, 1005, 1006, 1007, 1101, 1102, 1103, 1104, 1105

Proponent: Craig Conner, self, representing self (craig.conner@mac.com)

**Delete without substitution:** 

SECTION 1001 GENERAL

SECTION 1002 ADDITIONS

SECTION 1003
ALTERATIONS TO EXISTING BUILDINGS

SECTION 1004
HANGE OF OCCUPANCY

SECTION 1005 HISTORIC BUILDINGS

SECTION 1006
DEMOLITION

SECTION 1007
JURISDICTIONAL REQUIREMENTS

SECTION 1101
GENERAL

SECTION 1102
ADDITIONS

SECTION 1103-ALTERATIONS TO EXISTING BUILDING SITES

> SECTION 1104 CHANGE OF OCCUPANCY

1105
HISTORIC BUILDING SITES

Reason: The IGCC needs to be made more useable. Focusing on new buildings will make it more usable.

Cost Impact: Will not increase the cost of construction

GG 280-14 : CHAPTER 10-CONNER1205

# GG281-14

**Proponent:** Susan Gitlin, U.S. Environmental Protection Agency, representing US Environmental Protection Agency (gitlin.susan@epa.gov)

#### Revise as follows:

**1001.1 Scope.** The provisions of this chapter shall control the alteration, repair, addition, maintenance and operation and change of occupancy of existing buildings and structures. Relocated existing buildings shall comply with Chapter 10 <u>and Chapter 4</u>. Existing building sites shall comply with Chapter 11.

**Reason:** The relocation of buildings will require a new site. There is nothing in Chapter 10 that provides protection for the site, but the site deserves protection to the same level as required for new construction. The intent of this code change proposal is to add that protection.

Cost Impact: Will increase the cost of construction. The code change proposal would increase the cost of construction for relocated buildings.

GG281-14: 1001.1-GITLIN859

# GG282-14

**Proponent:** Marcelo Hirschler, gbh International, representing North American Flame Resistant Alliance (gbhint@aol.com)

#### Revise as follows:

**1001.1 Scope.** The provisions of this chapter <u>and the International Existing Building Code®</u> shall control the alteration, repair, addition, maintenance and operation and change of occupancy of existing buildings and structures. Relocated existing buildings shall comply with Chapter 10. Existing building sites shall comply with Chapter 11.

**Reason:** Compliance with the IEBC is not mentioned anywhere in the IgCC. In fact, there are only 2 references to the IEBC in the code, sections 102.4 and 102.6. Neither section mandates that existing buildings (and changes thereto) must comply with the IEBC. This code proposal clarifies this.

Section 102.4 states as follows (before the proposed modification):

102.4 Referenced codes and standards. The following codes shall be considered part of the requirements of this code: the International Building Code, the International Code Council Performance Code® (ICCPC®), the International Energy Conservation Code® (IECC®), the International Existing Building Code® (IEBC®), the International Fire Code® (IFC®), the International Fuel Gas Code® (IFGC®), the International Mechanical Code® (IMC®), the International Plumbing Code® (IPC®), International Property Maintenance Code® (IPMC®), and the International Residential Code® (IRC®).

Section 102.6 states as follows:

102.6 Existing structures. The legal occupancy of any structure existing on the date of adoption of this code shall be permitted to continue without change, except as is specifically covered in this code, the International Building Code, the International Existing Building Code, the International Property Maintenance Code or the International Fire Code, or as is deemed necessary by the code official for the general safety and welfare of building occupants and the public.

It is sort of implicit by the wording of the references to the IEBC that changes to an existing building must comply with the IEBC but it needs to be made explicit.

Cost Impact: Will not increase the cost of construction

GG282-14: 1001.1-HIRSCHLER952

# GG283-14

**Proponent:** Marcelo Hirschler, gbh International, representing North American Flame Resistant Alliance (gbhint@aol.com)

#### Revise as follows:

**1001.2 Building operation and maintenance.** Previously commissioned buildings and parts thereof, shall be operated and maintained in conformance to the code edition applicable at the time of construction. The owner shall be responsible for the operation and maintenance of existing buildings. The requirements of this chapter shall not provide the basis for removal or abrogation of fire protection and safety systems and devices or for the lowering of fire safety requirements associated with building elements, insulation, interior finish or other materials contained in existing structures.

Reason: The code proposal clarifies that the intent of this section is to apply to both active and passive fire protection features. The present wording focuses exclusively on the fire protection systems (such as sprinklers, smoke alarms, smoke control systems and so on). Clearly they must remain in place when an existing building comes into compliance with the IgCC. However other fire safety features must also remain in place. In other words, it is not appropriate for changes to be made in order to comply with the IgCC that would lower fire safety features such as fire resistance ratings of building elements, fire ratings of roofs, flame spread and smoke development of interior finish, flame spread across exterior insulation systems, and so on.

Cost Impact: Will not increase the cost of construction

GG283-14:1001.2-HIRSCHLER953

### GG284-14

1001.3, 1001.3.1 (New), 1001.3.2 (New), 1001.3.3 (New), 1003.2

**Proponent:** Brenda Thompson, Chair, Sustainability, Energy and High Performance Code Action Committee (SEHPCAC)

#### Revise as follows:

**1001.3 Compliance.** Alterations, repairs, additions and changes of occupancy to existing structures shall comply with the provisions of this chapter. Where such work is undertaken, compliance with Sections 1001.3.1, 1001.3.2 and 1001.3.3 shall be required.

#### Exceptions:

- Where the application of the requirements of Sections 1001.3.1, 1001.3.2 and 1001.3.3 to the unaltered spaces are determined by the code official to be infeasible based upon the existing configuration of spaces.
- 2. Materials, assemblies and components regulated by Sections 1001.3.1, 1001.3.2 and 1001.1.3.3 that are dependent upon properties of other concealed materials, assemblies or system components to function properly and where the properties of the concealed materials, assemblies or components are unknown or insufficient and will not be revealed during construction.
- 3. Where a tenant in a multi-tenant *building* does not have control within that tenant space of a complete system or item, compliance for that complete system or item shall not be required.

#### Add new text as follows:

1001.3.1 Heating, ventilation and air conditioning. Heating, ventilation and air conditioning systems and equipment shall be in accordance with the following:

- 1. Non-functioning thermostats shall be repaired or replaced.
- 2. Leaking accessible supply air and return ducts shall be sealed in accordance with Section 606.3 with approved sealants.
- 3. Outside air dampers, damper controls and linkages controlled by HVAC units shall be in good repair and adjustment.
- 4. Hot water and steam leaks, defective steam traps and radiator control, relief, and vent valves in accessible piping shall be repaired or replaced.
- 5. Leaking accessible chilled water lines and equipment shall be repaired or replaced.
- 6. The programming of the building management systems (BMS) shall be tested and verified to confirm that schedules, alarms, lockouts and other performance algorithms operate as intended for the building.
- 7. Furnace combustion units shall have been cleaned and tuned within one year prior to the alteration. Filters shall be replaced in accordance with the furnace manufacturer's recommendations.
- 8. Chiller systems shall have been cleaned and tuned within one year prior to the alteration.
- 9. For motor-driven systems and equipment, filters shall be cleaned or replaced, and belts and other coupling systems shall be repaired.

1001.3.2 Service water systems. Defective hot and cold water piping and equipment within service water systems shall be repaired or replaced as follows:

1. The water supply shall meet the minimum flow and temperature requirements of the *International Plumbing Code* or the code in force at the time the building was constructed.

2. Leaking pipes, valves and equipment shall be repaired or replaced.

**1001.3.3 (New) Motor-driven equipment.** Leaking compressed air or pumped water systems shall be repaired or replaced.

#### Revise as follows:

**1003.2 Requirements for alterations.** Alterations of portions or components of buildings shall comply with Sections 1001.3 and 1003.2.1 through 1003.2.7.

#### **Exceptions:**

- 1. The total cost of improvements required by Sections 1003.2.1 through 1003.2.7 shall not be required to exceed 10 percent of the costs of the alterations exclusive of land and building site improvements. The costs of alterations shall include costs related to Section 1001.3, but shall not limit its application.
- 2. This section shall not require compliance that exceeds that required for systems regulated by Chapters 6 through 8 of this code.
- 3. Materials, assemblies and components regulated by Sections 1003.2.1 through 1003.2.7 that are dependent upon properties of other concealed materials, assemblies or system components to function properly and where the properties of the concealed materials, assemblies or components are unknown or insufficient and will not be revealed during construction.
- 4. Alterations are not required to comply with the requirements of Sections 1003.2.1 through 1003.2.7 where the *code official* determines the alterations to be *infeasible based* upon the existing configuration of spaces, unless those spaces or portions thereof will be reconfigured as part of the alteration project.
- 5. Where a tenant in a multi-tenant building does not have control within that tenant space of a complete system or item, compliance for that complete system or item shall not be required.
- 6. Where the total cost of the alteration to the existing building is less than the percent of the value of the building as indicated in Table 1003.2, compliance with Sections 1003.2.1 through 1003.2.7 4003.2 shall not be required. The percent value of the building shall be determined by the original construction cost plus completed improvement costs of the building.

**Reason:** Proponents in the 2011 IgCC code development cycle unintentionally deleted the basic minimum requirements for existing buildings that were required to be complied with whenever buildings were altered or added to. Those proponents, the Preview Group and AIA, were attempting to move these requirements in GG708 and assumed that deleting them in GG719 would be coordinated with that action. However, deletions overrule in the ICC code development process and, therefore, these provisions were not included in the 2012 IgCC.

This proposal reinstates the "minimum energy, HVAC and water requirements" for existing buildings that were contained in IgCC PV 2.0 and were unintentionally deleted by GG719. This proposal retains the reorganization proposed by GG708 and GG719. It also adds clarification to proposed Sections 1001.3.2 and 1001.3.3, as compared to the equivalent section in PC 2.0, that improves its enforceability. These provisions address basic minimum and relatively minor items, including requirements to repair plumbing and duct leakages and verify that thermostats are functioning, etc. The proposed provisions require that these items be addressed whenever existing buildings are altered, repaired, added to, or change occupancy. These provisions are generally beneficial to owners that intend to continue to operate their building in an efficient and cost effective manner over the buildings life. These provisions pose no hardship.

This proposal also includes changes to these sections other than those proposed by GG719 that were approved in the 2011 code development process and which, were it not for the unintended deletion of these requirements by GG719, would have become part of the 2012 IgCC.

This proposal was submitted by the ICC Sustainability Energy and High Performance Code Action Committee (SEHPCAC). The SEHPCAC was established by the ICC Board of Directors to pursue opportunities to improve and enhance International Codes with regard to sustainability, energy and high performance as it relates to the built environment included, but not limited to, how these criteria relate to the International Green Construction Code (IgCC) and the International Energy Conservation Code (IECC). This includes both the technical aspects of the codes as well as the code content in terms of scope and application of referenced standards. In 2012 and 2013, the SEHPCAC has held six two-day open meetings and 50 workgroup calls, which included members of the SEHPCAC as well as any interested parties, to discuss and debate proposed changes and public comments. Related

documentation and reports are posted on the SEHPCAC website at:  $\underline{\text{http://www.iccsafe.org/cs/SEHPCAC/Pages/default.aspx}}.$ 

Cost Impact: Will increase the cost of construction. This proposal may increase the cost of construction.

GG284-14: 1001.3-THOMPSON321

### GG285-14

1001.3.1 (New), 1001.5 (New), 1001.6 (New), 1001.7 (New), 1003.2.2, 1004.1

**Proponent:** David Collins, The Preview Group, Inc., representing American Institute of Architects (dcollins@preview-group.com)

#### Add new text as follows:

**1001.3.1 Compliance.** Where permitted work other than a change of occupancy is undertaken, the items noted in Sections 1001.5, 1001.6 and 1001.7 shall be performed in accordance with the requirements of those sections.

1001.5 Heating, ventilation and air conditioning. Heating, ventilation and air conditioning systems and equipment shall be in accordance with the following:

- 1. Non-functioning thermostats shall be repaired or replaced.
- 2. Leaking accessible supply air and return ducts shall be sealed with approved sealants. Although the presence of existing duct tape shall not be deemed to indicate noncompliance where a duct is not leaking, duct tape shall not be acceptable for repair of such a leak.
- 3. Outside air dampers, damper controls and linkages controlled by HVAC units shall be in good repair and adjustment.
- 4. Hot water and steam leaks, defective steam traps, radiator controls, relief, and vent valves shall not be permitted in any accessible piping.
- 5. Leaking accessible chilled water lines and equipment shall be repaired or replaced.

1001.6 Service water systems. Defective hot and cold water piping and equipment within service water systems shall be repaired or replaced.

<u>1001.7 Motor-driven equipment</u>. Leaking equipment in compressed air or pumped water systems shall be repaired or replaced.

#### Revise as follows:

**1003.2.2 Heating, ventilating and air-conditioning.** Heating, ventilating and air-conditioning systems and equipment shall be in accordance with the following:

1. <u>Furnace systems shall be cleaned and tuned as part of the alteration work.</u> <u>Filters shall</u> be replaced in accordance with the furnace manufacturer's recommendations.

**Exception:** Furnace combustion units that have been cleaned and tuned within one year prior to the alteration.

42. Each heating and cooling system shall be provided with thermostatic controls. Time clock and automatic time switch controls that can turn systems off and on according to building occupancy requirements shall be provided and connected to the following HVAC equipment: chillers and other space-cooling equipment, chilled water pumps, boilers and other space-heating devices, hot water pumps, heat exchanger circulation pumps, supply fans, return fans, and exhaust fans. Where occupant override is provided, it shall be designed with a timer to automatically revert to time clock and automatic time switch controls in not longer than 12 hours.

**Exception:** A time clock or automatic time switch controls shall not be required for spaces where any of the following conditions exist:

- 1. A time clock is not required by Section C403.2.4.3 of the *International Energy Conservation Code*.
- 2. There is 24-hour occupancy materials with special atmospheric requirements dependent on 24-hour space conditioning.
- A majority of the areas of the building served by the system are under setback thermostat control.
- 4. Manufacturer's specifications stipulate that the system must not be shut off.
- 23. Functional outside air economizers shall be provided on all cooling systems of more than 4  $\frac{1}{2}$  tons total cooling capability, 54,000 Btu/h, or more than 1800 cfm (9,144 m  $^3$ / $_s$  @ m $^2$ ) air flow, provided manufacturer's guidelines are available for adding the economizer to the existing system.

**Exception:** An outside air economizer shall not be required for buildings or special uses where 100 percent outside air for ventilation is required or where any of the following conditions exist:

- 1. Section C403.3.1 of the *International Energy Conservation Code* would not require an economizer.
- 2. The existing system has a water-based economizer.
- 3. The existing system does not have an outside air intake.
- 4. Special economizer operations such as, but not limited to, carefully controlled humidity would require more energy use than is conserved.
- 5. There is insufficient space to install necessary equipment.
- 6. Installation of an economizer would require major modifications to the building's life safety system.
- 7. The existing system is a multi-zone system where the same intake air is used at the same time for either heating or cooling in different parts of the building.
- <u>34</u>. HVAC piping and ducts, including those located above suspended ceilings, shall comply with Sections 606.3 and 606.4.

**Exception:** Additional insulation shall not be required for piping where any of the following conditions exist:

- Additional insulation shall not be required for piping where any of the following conditions exist:
  - 1.1. It is located within HVAC equipment;
  - 1.2. It is located within conditioned space that conveys fluids between 60°F (15.6°C) and 105°F (40.6°C);
  - 1.3. Piping that is already insulated and the insulation is in good condition; or
- 2. Where HVAC ducts and piping are installed in a building cavity or interstitial framing space of insufficient width to accommodate the duct or pipe and the insulation required by Section 606.3 and Table 606.4, the insulation thickness shall be permitted to have the maximum thickness that the wall can accommodate, but shall not be less than ½ inch (12.7 mm) thick.
- 4<u>5</u>. Where central heat is intended to be replaced with individual electric space heaters, the application for the electrical permit shall include documentation demonstrating that the new electric heaters will not consume more energy than the existing nonelectric heaters.
- 56. Boiler systems shall have been cleaned and tuned within one year prior to the alteration. Boilers shall be equipped with an outdoor air lock-out thermostat or a temperature reset control.
- 67. Chiller systems shall be cleaned and turned as part of the alteration work. Chillers shall be equipped with an outdoor air lockout thermostat and chilled water reset control.

**Exception:** Chiller systems that have been cleaned and tuned within one year prior to the alteration shall not be required to be cleaned and tuned.

- 78. A maximum 5-year phase out plan shall be provided for buildings with existing systems that use CFC-based refrigerants.
- 8<u>9</u>. Where mechanical and electrical systems and equipment are joined with microprocessors that communicate with each other or to a computer, a properly integrated building automation system shall be installed to optimize energy, operations, and indoor comfort. The building automation system shall:
  - 8.19.1. Allow the owner to set up schedules of operation for the equipment and provide equipment optimal start with adaptive learning;
  - 8.29.2. Provide trim and respond capabilities based on zone demand;
  - 8.39.3. Offer the ability to monitor energy usage, including the ability to meter electric, gas, water, steam, hot water, chilled water, and fuel oil services;
  - 8.49.4. Offer economizing based on enthalpy calculation and/or CO<sub>2 set</sub> point control;
  - 8.59.5. Offer load shedding when power companies are at peak demand and need; and
  - <u>8.69.6</u>. Offer the ability to send alarms to alert building owner, manager, or operator when problems occur due to system failures.

#### Revise as follows:

**1004.1 Change of occupancy.** Where a change in occupancy of a building or tenant space places it in a different division of the same group of occupancy or in a different group of occupancies, as determined in accordance with the provisions of the *International Building Code*, compliance with Sections 1001.5, 1001.6 and 1001.7 1001.3 and 1001.4 shall be required.

**Exception:** Historic buildings in accordance with Section 1005 shall not be required to comply with Section 1004.

**Reason:** The intent of the existing building provisions in the IgCC should require that any work done on an existing building results in an incremental improvement in the sustainable performance of the building. These proposed revisions will further that goal.

This first part of this proposed change adds to Section 1001 a set of readily undertaken improvements to existing buildings that would be triggered by any permitted work done on the building. These relatively simple and low-cost measures will result in improved building performance for existing buildings. The requirements are simple and rational and will yield measurable building performance improvements for minimal investments. The work would be done at a time when other permitted work is occurring on the building. The measures basically involve repairing deferred maintenance items like broken thermostats, replacing filters and verifying that ducts are sealed.

There are also additional requirements for alterations added to Section 1003.2.2. These items are somewhat more far reaching than the basic measures proposed in 1001 and are located in this section so that they would only be triggered by alteration work, not by minor work such as repairs or changes of occupancy.

This code change proposal also corrects references in the change of occupancy requirements in Section 1004.1 as a trigger for the basic work proposed to be included in Section 1001. Due to a mix-up in the adoption process for the last code edition the language in the current code in Section 1004.1 points to two irrelevant sections; 1001.3 and 1001.4. This reference needs to be revised.

The basic work in Section 1001 could also be triggered by a building sale. But since that measure is more controversial than the basic measures in this proposal we have addressed that trigger in a separate code change proposal.

Cost Impact: Will not increase the cost of construction.

GG285-14: 1001.3.1 (NEW)-COLLINS760

## GG286-14 1001.4

**Proponent:** Richard Miller, International Association of Fire Chiefs, representing FLSS IAFC (rmiller@iafc.org)

#### Revise as follows:

**1001.4 Existing materials, assemblies, configurations and systems.** Materials, assemblies, configurations and systems already in use that conform to requirements or approvals in effect at the time of their erection or installation shall be permitted to remain in use unless determined by the code official to be dangerous to life, health or safety. Where such conditions are determined to be dangerous to the environment, life, health or safety, they shall be mitigated or made safe.

**Reason:** This existing language sets up a direct conflict with the scope, intent and applicability of the IFC due to a lack of determination, clarity or guidance on the code official's perspective of what may constitute a danger to life, safety or health. "This proposal is approved by the Fire-CAC, but not reviewed by the SEHP-CAC"

Cost Impact: Will not increase the cost of construction.

GG286-14:1001.4-MILLER446

# GG287-14

**Proponent:** Maureen Traxler, City of Seattle Dept of Planning & Development, representing City of Seattle Dept of Planning & Development (maureen.traxler@seattle.gov)

#### Revise as follows:

**1001.4 Existing materials, assemblies, configurations and systems.** Materials, assemblies, configurations and systems already in use that conform to requirements or approvals in effect at the time of their erection or installation shall be permitted to remain in use unless determined by the *code official* to be dangerous to the environment, life, health or safety. Where such conditions are determined to be dangerous to the environment, life, health or safety, they shall be mitigated or made safe.

**Reason:** This proposal removes an internal inconsistency from Section 1001.4. The first sentence says the existing conditions may remain unless determined to be dangerous to life, health or safety. The next sentence requires those conditions to be corrected if they are unsafe to the environment in addition to life, health and safety. Section 101.5 states that the intent of the IgCC is to "safeguard the environment...and increase the positive impacts of the built environment on the natural environment..."

Note also that this proposal makes Section 1001.4 consistent with Section 1101.4.1 (numbered 1104.4.1 in 1st printing). Including harm to the environment is important and appropriate in the Green Construction Code.

Cost Impact: Will not increase the cost of construction.

GG287-14:1001.4-TRAXLER479

# GG288-14

**Proponent:** Susan Gitlin, US Environmental Protection Agency, representing US Environmental Protection Agency (gitlin.susan@epa.gov)

#### Revise as follows:

**1002.1 General.** Additions to any site-built building or structure shall comply with the requirements of this code for new construction. Any addition to a modular building that is relocated within or into a jurisdiction that is in compliance with requirements or approvals in effect at the time of its construction shall comply with Section 1002 of this code. For modular buildings that are in compliance with the requirements or approvals in effect at the time of their construction and relocated within or into the jurisdiction, additions shall comply with Section 1003 and Chapter 4 of this code.

Reason: There are a few unclear and perhaps erroneous pieces to this section.

For example, the section is self-referential, referring the user to Section 1002. As 1002.1 is the entirety of Section 1002, this cannot be what the authors had intended. We assume that the authors intended to refer the user to Section 1003.

Also, the second sentence is a bit unwieldy. It contains multiple clauses that create confusion regarding which noun is being described. (Does "that is relocated" refer to "any addition" or to "a modular building"? Does "that is in compliance" refer to "jurisdiction or to "a modular building"?) In combination, a user is forced to read the section multiple times before it becomes semi-comprehensible.

Finally, as Section 1003 focuses on alterations and not on additions, it is not entirely clear whether such alterations would be required to comply with Chapter 4 (Site Development) of IgCC. In most alterations, the site may not be significantly affected, but if additions to modular structures are to be built in accordance with Section 1003, it is possible that additions could be built of significant size to affect the site. Therefore, it is appropriate that such additions be required to be built in accordance with Chapter 4.

This proposal aims to clarify the section and to require that additions to modular buildings that are newly moved into the jurisdiction comply with the Sites chapter of the code.

Cost Impact: Will not increase the cost of construction

GG288-14: 1002.1-GITLIN861

## GG289-14

1003.2, 1003.2.8 (New)

**Proponent:** Garrett Stone, Brickfield, Burchette, Ritts & Stone, representing Brickfield, Burchette, Ritts & Stone (gas@bbrslaw.com); Brian Dean (Brian.Dean@icfi.com); William Prindle (william.prindle@icfi.com); Maureen Guttman (mguttman@ase.org); Harry Misuriello (misuriello@verizon.net)

#### Revise as follows:

**1003.2 Requirements for alterations.** Alterations of portions or components of buildings shall comply with Sections 1003.2.1 through 1003.2.7<u>8.</u>

#### **Exceptions:**

- 1. The total cost of improvements required by Sections 1003.2.1 through 1003.2.7 shall not be required to exceed 10 percent of the costs of the alterations exclusive of land and building site improvements.
- 2. This section shall not require compliance that exceeds that required for systems regulated by Chapters 6 through 8 of this code.
- 3. Materials, assemblies and components regulated by Sections 1003.2.1 through 1003.2.7 that are dependent upon properties of other concealed materials, assemblies or system components to function properly and where the properties of the concealed materials, assemblies or components are unknown or insufficient and will not be revealed during construction.
- 4. Alterations are not required to comply with the requirements of Sections 1003.2.1 through 1003.2.7 where the *code official* determines the alterations to be *infeasible* based upon the existing configuration of spaces, unless those spaces or portions thereof will be reconfigured as part of the alteration project.
- 5. Where a tenant in a multi-tenant building does not have control within that tenant space of a complete system or item, compliance for that complete system or item shall not be required.
- 6. Where the total cost of the alteration to the existing building is less than the percent of the value of the building as indicated in Table 1003.2, compliance with Section 1003.2 shall not be required. The percent value of the building shall be determined by the original construction cost plus completed improvement costs of the building.

#### Add new text as follows:

<u>1003.2.8 Insulation and fenestration criteria.</u> New building thermal envelope components installed as alterations to existing buildings shall meet the applicable prescriptive requirements for U-factor, C-factor, F-factor and SHGC in Section 605.1.1.

Reason: This proposal applies a consistent set of prescriptive requirements to new thermal envelope components, regardless of whether they are installed in new construction or as part of an addition or alteration to an existing building. Section 1002: Additions already applies the requirements of the IgCC (including thermal envelope requirements) to the new portion of the building. However, there is not currently a provision that specifies thermal envelope requirements for alterations to existing buildings.

The scope of the IgCC is intended to cover "the design, construction, addition, alteration, change of occupancy, relocation, replacement, repair, equipment, building site, maintenance, removal and demolition of every building or structure or any appurtenances connected or attached to such buildings or structures ..." See Section 101.3. Although Section 1003.1 specifies that "Alterations to existing buildings and building systems shall be in accordance with the provisions of this code for those assemblies, systems and components being altered," and although there are several specific requirements for systems and lighting, there are no specific requirements for thermal envelope components in Section 1003. While it is reasonable to interpret the current code to require that new envelope components in an alteration must meet the same envelope requirements as in new construction, an additional section would clarify that requirement and bring more consistency to implementation.

To address any concerns that certain components would be infeasible based on the configuration of the existing building, Section 1003.2(4) already provides an exception for those situations. However, when an existing building is undergoing alteration, and new components are being installed, it is reasonable to require those components to achieve the same level of energy conservation as would be required for new construction or additions.

Cost Impact: Will increase the cost of construction

GG289-14:1003.2 #1-STONE912

## GG290-14

### 1003.2, 1003.2.8 (New)

**Proponent:** Garrett Stone, Brickfield, Burchette, Ritts & Stone, representing Brickfield, Burchette, Ritts & Stone (gas@bbrslaw.com); Brian Dean (Brian.Dean@icfi.com); William Prindle (william.prindle@icfi.com); Maureen Guttman (mguttman@ase.org); Harry Misuriello (misuriello@verizon.net)

#### Revise as follows:

**1003.2 Requirements for alterations.** Alterations of portions or components of buildings shall comply with Sections 1003.2.1 through 1003.2.7.8

#### **Exceptions:**

- 1. The total cost of improvements required by Sections 1003.2.1 through 1003.2.7 shall not be required to exceed 10 percent of the costs of the alterations exclusive of land and building site improvements.
- 2. This section shall not require compliance that exceeds that required for systems regulated by Chapters 6 through 8 of this code.
- 3. Materials, assemblies and components regulated by Sections 1003.2.1 through 1003.2.7 that are dependent upon properties of other concealed materials, assemblies or system components to function properly and where the properties of the concealed materials, assemblies or components are unknown or insufficient and will not be revealed during construction.
- 4. Alterations are not required to comply with the requirements of Sections 1003.2.1 through 1003.2.7 where the *code official* determines the alterations to be *infeasible* based upon the existing configuration of spaces, unless those spaces or portions thereof will be reconfigured as part of the alteration project.
- 5. Where a tenant in a multi-tenant building does not have control within that tenant space of a complete system or item, compliance for that complete system or item shall not be required.
- 6. Where the total cost of the alteration to the existing building is less than the percent of the value of the building as indicated in Table 1003.2, compliance with Section 1003.2 shall not be required. The percent value of the building shall be determined by the original construction cost plus completed improvement costs of the building.

#### Add new text as follows:

<u>1003.2.8 Replacement fenestration.</u> Where some or all of an existing fenestration unit is replaced with a new fenestration product, including sash and glazing, the replacement fenestration unit shall meet the applicable prescriptive requirements for U-factor and SHGC in Section 605.1.1.

Reason: This proposal adds a simple requirement similar to the requirement that has been in the residential chapter of the IECC for a decade and was recently added to the 2015 IECC commercial chapter. See CE75-13. Window replacement is one of the most common and effective opportunities to significantly improve the energy efficiency of an existing building. While we believe the current Section 1003.1 already requires envelope components such as windows to meet the energy conservation requirements of Chapter 6 (among other requirements in the code), because window replacements are so common, it is important to clarify this by specifically calling out replacement fenestration in its own section.

There are already specific requirements outlined for other common alterations to the building, such as lighting (1003.2.4), insulation of unconditioned attics (1003.2.6), and roof replacement insulation (1003.2.7). This section does not require the replacement of windows. Where windows are replaced, however, the new windows will be required to meet the same level of efficiency as windows used in new construction. This is a simple clarification of code requirements that will lead to improved energy savings.

Cost Impact: Will increase the cost of construction

GG290-14:1003.2 #2-STONE914

### GG291-14 1003.2

**Proponent:** Maureen Traxler, City of Seattle Dept of Planning & Development, representing City of Seattle Dept of Planning & Development (maureen.traxler@seattle.gov)

#### Revise as follows:

**1003.2 Requirements for alterations.** Alterations of portions or components of buildings shall comply with Sections 1003.2.1 through 1003.2.7.

#### **Exceptions:**

- 1. The total cost of improvements required by Sections 1003.2.1 through 1003.2.7 shall not be required to exceed 10 percent of the costs of the alterations exclusive of land and building site improvements.
- 2. This section shall not require compliance that exceeds that required for systems regulated by Chapters 6 through 8 of this code.
- 3. Materials, assemblies and components <u>are not required to comply with regulated by</u>
  Sections 1003.2.1 through 1003.2.7 <u>that where they</u> are dependent upon properties of other concealed materials, assemblies or system components to function properly, and where the <u>properties of the</u> concealed materials, assemblies or components <u>are unknown or insufficient and</u> will not be revealed during construction.
- 4. Alterations are not required to comply with the requirements of Sections 1003.2.1 through 1003.2.7 where the *code official* determines the alterations to be *infeasible* based upon the existing configuration of spaces, unless those spaces or portions thereof will be reconfigured as part of the alteration project.
- 5. Where a tenant in a multi-tenant building does not have control within that tenant space of a complete system or item, compliance for that complete system or item shall not be required.
- 6. Where the total cost of the alteration to the existing building is less than the percent of the value of the building as indicated in Table 1003.2, compliance with Section 1003.2 shall not be required. The percent value of the building shall be determined by the original construction cost plus completed improvement costs of the building.

**Reason:** This proposal clarifies exception 3, and makes it a complete sentence like the other exceptions to Section 1003.2. The proposal also makes a slight change so materials that won't be revealed during construction are not required to comply.

Cost Impact: Will not increase the cost of construction

GG291-14:1003.2-TRAXLER111

## GG292-14

#### 1003.2.1

**Proponent:** Karen Hobbs, Natural Resources Defense Council, representing Natural Resources Defense Council (khobbs@nrdc.org)

#### Revise as follows:

**1003.2.1 Metering devices.** Dedicated individual utility or private metering devices that measure and verify energy and water use within the building or space shall be provided for <u>electrical energy</u> and <u>water consumption for individual tenant spaces and</u> at least one of the following:

- 1. Electrical energy consumption for individual tenant spaces.
- 2. Water consumption for individual tenant spaces.
- 13. Natural gas or fuel oil consumption for individual tenant spaces.
- 24. Lighting loads.
- 35. Motor and drive loads.
- 46. Chiller part-load efficiency.
- <u>5</u>7. Cooling loads.
- <u>68</u>. Economizer and heat recovery loads.
- 79. Boiler efficiencies.
- 810. Building process systems and equipment loads.
- <u>911</u>. Water consumption for landscape irrigation.

**Reason:** When an existing building is undergoing sufficient alteration, repair, addition, maintenance and operation to trigger this code, the installation of energy and water meters for each individual tenant space should be required, not an option.

Meters provide building residents, owners and operators with critical data to: reduce energy/water/utility use; reduce energy/water/utility costs; improve overall building operations, including targeting of needed repairs; and improves equipment operations.

Metering electric and water use is the single most effective conservation measure. Unmetered water consumption is reduced 15-30 percent when metering and commodity rates are implemented. Metering individual tenant spaces for water supports the early detection and repair of leaks and damaged fixtures which can contribute to hazardous and unsafe conditions such as mold growth, bathroom slip and fall, and ice accumulation.

#### Bibliography:

Alliance for Water Efficiency, http://www.allianceforwaterefficiency.org/1Column.aspx?id=708&terms=metering

"Release 3.0: Operations and Maintenance Best Practices, A Guide to Achieving Operational Efficiency," U.S. Department of Energy, Federal Energy Management Program, August, 2010. <a href="http://www1.eere.energy.gov/femp/pdfs/omguide\_complete.pdf">http://www1.eere.energy.gov/femp/pdfs/omguide\_complete.pdf</a>

Cost Impact: Will increase the cost of construction. According to the U.S. Department of Energy, the average installed cost of an electric meter is \$1,500; the Alliance for Water Efficiency estimates that installed water meters meeting standards set by the American Water Works Association and state regulatory requirements cost \$220-800. Other issues, including the location of the service line, affected hardscapes, and the possible need for rewriting, could increase or decrease those costs.

GG292-14:1003.2.1-HOBBS808

# GG293-14

#### 1003.2.1

**Proponent:** Steven Rosenstock, Edison Electric Institute, representing Edison Electric Institute (srosenstock@eei.org)

#### Revise as follows:

**1003.2.1 Metering devices.** Dedicated individual utility or private metering devices that measure and verify energy <u>and or</u> water use within the building or space shall be provided for at least one of the following <u>for each type of energy used in the building:</u>

- 1. Electrical energy consumption for individual tenant spaces.
- 2. Water consumption for individual tenant spaces.
- 3. Natural gas, propane, or fuel oil consumption for individual tenant spaces.
- 4. Lighting loads.
- 5. Motors and drives loads.
- 6. Chiller part-load efficiency.
- 7. Cooling system loads.
- 8. Economizer and heat recovery system loads.
- 9. Boiler <u>/ furnace-efficiencies</u> efficiency.
- 10. Building process systems and equipment loads.
- 11. Water consumption for landscape irrigation.
- 12. Heating system.
- 13. Water consumption for heating and cooling equipment.
- 14. Water consumption for building process systems and equipment.

**Exception:** Metering devices are not required for buildings that are less than 25,000 square feet (2323 m<sup>2</sup>) in total building floor area.

**Reason:** The proposed changes will ensure that all forms of energy used in a building, not just one form of energy (that could represent less than 10% of the total energy usage of the building), are covered by this requirement.

The changes will help to close loopholes in the current requirement.

In addition, edits are made to clarify the intent of the metering provision. For example, metering equipment measures efficiency at all loads, not just at part load. Also, a meter would measure the efficiency of the cooling system, not the cooling load.

There are also additions that will provide more options and more flexibility to the building owner to meet this provision. The language on buildings that are less than 25,000 square feet is consistent with the philosophy of the submetering requirements shown in Chapter 6. New buildings under 25,000 square feet are required to have the infrastructure to be submetered at a later date, but are not required to install submetering equipment.

**Cost Impact:** Will increase the cost of construction. Costs will be increased for buildings equal to or greater than 25,000 square feet that use two types of energy (e.g., electricity and natural gas). However, costs will be decreased for buildings that are less than 25,000 square feet.

GG293-14:1003.2.1-ROSENSTOCK526

### GG294-14 1003.2.2

**Proponent:** John Williams, CBO, Chair, representing ICC Adhoc Health Care Committee (AHC@iccsafe.org)

#### Revise as follows:

**1003.2.2 Heating, ventilating and air-conditioning.** Heating, ventilating and air-conditioning systems and equipment shall be in accordance with the following:

1. Time clock and automatic time switch controls that can turn systems off and on according to building occupancy requirements shall be provided and connected to the following HVAC equipment: chillers and other space-cooling equipment, chilled water pumps, boilers and other space-heating devices, hot water pumps, heat exchanger circulation pumps, supply fans, return fans, and exhaust fans. Where occupant override is provided, it shall be designed with a timer to automatically revert to time clock and automatic time switch controls in not longer than 12 hours.

**Exception:** A time clock or automatic time switch controls shall not be required for spaces where any of the following conditions exist:

- 1. A time clock is not required by Section C403.2.4.3 of the *International Energy Conservation Code*.
  - 2. There is 24-hour occupancy materials with special atmospheric requirements dependent on 24-hour space conditioning.
- 3. A majority of the areas of the building served by the system are under setback thermostat control.
- 4. Manufacturer's specifications stipulate that the system must not be shut off.
- 5. Group I-2, Condition 2 occupancies
- 2. Functional outside air economizers shall be provided on all cooling systems of more than 4<sup>1</sup>/<sub>2</sub> tons total cooling capability, 54,000 Btu/h, or more than 1800 cfm (9,144 m³/<sub>s</sub> @ m²) air flow, provided manufacturer's guidelines are available for adding the economizer to the existing system.

**Exception:** An outside air economizer shall not be required for buildings or special uses where 100 percent outside air for ventilation is required or where any of the following conditions exist:

- 1. Section C403.3.1 of the International *Energy Conservation Code* would not require an economizer.
- 2. The existing system has a water-based economizer.
- 3. The existing system does not have an outside air intake.
- 4. Special economizer operations such as, but not limited to, carefully controlled humidity would require more energy use than is conserved.
- 5. There is insufficient space to install necessary equipment.
- 6. Installation of an economizer would require major modifications to the building's life safety system.
- 7. The existing system is a multi-zone system where the same intake air is used at the same time for either heating or cooling in different parts of the building.
- 3. HVAC piping and ducts, including those located above suspended ceilings, shall comply with Sections 606.3 and 606.4.

**Exception:** Additional insulation shall not be required for piping where any of the following conditions exist:

- Additional insulation shall not be required for piping where any of the following conditions exist:
  - 1. It is located within HVAC equipment;
  - 2. It is located within conditioned space that conveys fluids between 60°F (15.6°C) and 105°F (40.6°C);
  - 3. Piping that is already insulated and the insulation is in good condition; or
- 2. Where HVAC ducts and piping are installed in a building cavity or interstitial framing space of insufficient width to accommodate the duct or pipe and the insulation required by Section 606.3 and Table 606.4, the insulation thickness shall be permitted to have the maximum thickness that the wall can accommodate, but shall not be less than ½ inch (12.7 mm) thick.
- 4. Where central heat is intended to be replaced with individual electric space heaters, the application for the electrical permit shall include documentation demonstrating that the new electric heaters will not consume more energy than the existing nonelectric heaters.
- 5. Boiler systems shall have been cleaned and tuned within one year prior to the alteration. Boilers shall be equipped with an outdoor air lock-out thermostat or a temperature reset control.
- Chillers shall be equipped with an outdoor air lockout thermostat and chilled water reset control.
- 7. A maximum 5-year phase out plan shall be provided for buildings with existing systems that use CFC-based refrigerants.
- 8. Where mechanical and electrical systems and equipment are joined with microprocessors that communicate with each other or to a computer, a properly integrated building automation system shall be installed to optimize energy, operations, and indoor comfort. The building automation system shall:
  - 8.1. Allow the owner to set up schedules of operation for the equipment and provide equipment optimal start with adaptive learning;
  - 8.2. Provide trim and respond capabilities based on zone demand;
  - 8.3. Offer the ability to monitor energy usage, including the ability to meter electric, gas, water, steam, hot water, chilled water, and fuel oil services:
  - 8.4. Offer economizing based on enthalpy calculation and/or CO<sub>2</sub> set point control;
  - 8.5. Offer load shedding when power companies are at peak demand and need; and
  - 8.6. Offer the ability to send alarms to alert building owner, manager, or operator when problems occur due to system failures.

**Reason:** Hospitals are operational 24 hours a day, 365 day per year and are required to maintain air pressure relationships continuously. Air pressure relationships are essential for maintaining hygienic conditions and preventing the airborne transmission of disease within these facilities. The HVAC system is primary means for maintaining these systems. The air handlers must resupply fresh air, exhaust systems must remove contaminated air 24/7. Putting a time switch or automatic clock control on these systems would create and unacceptable risk of infection. This would also directly conflict with state licensing and certification requirements in most states.

This proposal is submitted by the ICC Ad Hoc Committee for Healthcare (AHC). The AHC was established by the ICC Board of Directors to evaluate and assess contemporary code issues relating to hospitals and ambulatory healthcare facilities. The AHC is composed of building code officials, fire code officials, hospital facility engineers, and state healthcare enforcement representatives. The goals of the committee are to ensure that the ICC family of codes appropriately addresses the fire and life safety concerns of a highly specialized and rapidly evolving healthcare delivery system. This process is part of a joint effort between ICC and the American Society for Healthcare Engineering (ASHE), a subsidiary of the American Hospital Association, to eliminate duplication and conflicts in healthcare regulation. Since its inception in April, 2011, the AHC has held 11 open meetings and over 162 workgroup calls which included members of the AHC as well as any interested party to discuss and debate the proposed changes. All meeting materials and reports are posted on the AHC website at: <a href="http://www.iccsafe.org/cs/AHC/Pages/default.aspx">http://www.iccsafe.org/cs/AHC/Pages/default.aspx</a>

Cost Impact: Will not increase the cost of construction

GG 294-14: 1003.2.2-PAARLBERG667

## GG295-14

#### 1003.2.2

**Proponent:** Margaret Padgitt, representing Midwest Chimney Safety Council (margepadgitt@comcast.net)

#### Revise as follows:

**1003.2.2 Heating, ventilating and air-conditioning.** Heating, ventilating and air-conditioning systems and equipment shall be in accordance with the following:

Time clock and automatic time switch controls that can turn systems off and on according to building occupancy requirements shall be provided and connected to the following HVAC equipment: chillers and other space-cooling equipment, chilled water pumps, boilers and other space-heating devices, hot water pumps, heat exchanger circulation pumps, supply fans, return fans, and exhaust fans. Where occupant override is provided, it shall be designed with a timer to automatically revert to time clock and automatic time switch controls in not longer than 12 hours.

**Exception:** A time clock or automatic time switch controls shall not be required for spaces where any of the following conditions exist:

- 1. A time clock is not required by Section C403.2.4.3 of the *International Energy Conservation Code*.
- 2. There is 24-hour occupancy materials with special atmospheric requirements dependent on 24-hour space conditioning.
- 3. A majority of the areas of the building served by the system are under setback thermostat control.
- 4. Manufacturer's specifications stipulate that the system must not be shut off.
- 2. Functional outside air economizers shall be provided on all cooling systems of more than  $4^{1}/_{2}$  tons total cooling capability, 54,000 Btu/h, or more than 1800 cfm (9.144 m  $_{8}$  @ m ) air flow, provided manufacturer's guidelines are available for adding the economizer to the existing system.

**Exception:** An outside air economizer shall not be required for buildings or special uses where 100 percent outside air for ventilation is required or where any of the following conditions exist:

- 1. Section C403.3.1 of the *International Energy Conservation Code* would not require an economizer.
- 2. The existing system has a water-based economizer.
- 3. The existing system does not have an outside air intake.
- 4. Special economizer operations such as, but not limited to, carefully controlled humidity would require more energy use than is conserved.
- 5. There is insufficient space to install necessary equipment.
- 6. Installation of an economizer would require major modifications to the building's life safety system.
- 7. The existing system is a multi-zone system where the same intake air is used at the same time for either heating or cooling in different parts of the building.
- 3. HVAC piping and ducts, including those located above suspended ceilings, shall comply with Sections 606.3 and 606.4.
  - **Exception:** Additional insulation shall not be required for piping where any of the following conditions exist:

- Additional insulation shall not be required for piping where any of the following conditions exist:
  - 1.1. It is located within HVAC equipment;
  - 1.2. It is located within conditioned space that conveys fluids between 60°F (15.6°C) and 105°F (40.6°C);
  - 1.3. Piping that is already insulated and the insulation is in good condition; or
- 2. Where HVAC ducts and piping are installed in a building cavity or interstitial framing space of insufficient width to accommodate the duct or pipe and the insulation required by Section 606.3 and Table 606.4, the insulation thickness shall be permitted to have the maximum thickness that the wall can accommodate, but shall not be less than ½ inch (12.7 mm) thick.
- 4. Where central heat is intended to be replaced with individual electric space heaters, the application for the electrical permit shall include documentation demonstrating that the new electric heaters will not consume more energy than the existing nonelectric heaters.
- 5. Boiler systems shall have been cleaned and tuned within one year prior to the alteration. Boilers shall be equipped with an outdoor air lock-out thermostat or a temperature reset control.
- 6. Chillers shall be equipped with an outdoor air lockout thermostat and chilled water reset control.
- 7. A maximum 5-year phase out plan shall be provided for buildings with existing systems that use CFC-based refrigerants.
- 8. Where mechanical and electrical systems and equipment are joined with microprocessors that communicate with each other or to a computer, a properly integrated building automation system shall be installed to optimize energy, operations, and indoor comfort. The building automation system shall:
  - 8.1. Allow the owner to set up schedules of operation for the equipment and provide equipment optimal start with adaptive learning;
  - 8.2. Provide trim and respond capabilities based on zone demand;
  - 8.3. Offer the ability to monitor energy usage, including the ability to meter electric, gas, water, steam, hot water, chilled water, and fuel oil services;
  - 8.4. Offer economizing based on enthalpy calculation and/or CO<sub>2 set</sub> point control;
  - 8.5. Offer load shedding when power companies are at peak demand and need; and
  - 8.6. Offer the ability to send alarms to alert building owner, manager, or operator when problems occur due to system failures.
- 9. Where chimney flues serving heating appliances or decorative appliances are uncapped, a stainless steel or aluminum chimney cover shall be installed to keep damaging rain, leaves, twigs, debris, birds and animals out of the flue.

Reason: As chimney sweeps servicing chimney flues we have long noticed the impact that the lack of a chimney cover has on chimney flues venting heating and decorative wood and gas-burning appliances. Without a proper chimney cover installed rain, birds, nests, twigs, animals, and debris can enter a chimney and can cause expensive damage and dangerous blockages that restrict the flow of flue gasses. Rain washes out mortar joints, allowing toxic heated flue gasses to escape the flue and enter the home. Bird nests and twigs are fire hazards. Debris and dead animals and birds can clog chimneys, causing toxic Carbon Monoxide to back up. Chimney sweeps from all over the country report these same issues. If a chimney cover were required on all chimney flues, it would save thousands of dollars in repairs, and help prevent dangerous blockages. The photos attached show washed out mortar joints in vitreous clay tile flue liners.

The NFPA 211 Standard for Chimneys, Vents, and Solid Fuel Burning Appliances Section 4.6.4.2 states "Where part of a listed chimney termination system, spark arresters shall be constructed and installed in accordance with the listing." The chimney liner and chimney manufacturers obviously know the impact an exposed chimney has and require a cover with their product.

The NFPA 211 Standard also mentions Caps and Spark Arrestors for Chimneys and vents in section 4.6.1, 4.6.2, 4.6.3 and 4.6.4 regarding deign, rain cap height, screening, and spark arrestors. However, there is no requirement that a cap must be installed (this will be proposed soon). It is clear that the NFPA has been considering the effects of chimney covers.

#### Bibliography:

Chimney Safety Institute of America <u>www.csia.org</u> Midwest Chimney Safety Council <u>www.mcsc-net.org</u> Cost Impact: Will increase the cost of construction. The cost impact would be less than \$200 for each flue in most cases. For chimneys with multiple flues a custom-made chimney cover may be necessary at a cost of \$300 - \$2,000 depending on the size of the chimney and number of flues covered.

GG295-14:1003.2.2-PADGITT902

## GG296-14 1003.2.5

**Proponent:** Jennifer Hatfield, Association of Pool & Spa Professionals, representing Association of Pool & Spa Professionals (jhatfield@apsp.org)

#### Revise as follows:

**1003.2.5 Swimming pools** and spas. Swimming pools and spas and their equipment shall be in accordance with the following:

1. Outdoor heated swimming pools and outdoor permanent spas shall be equipped provided with a vapor retardant cover listed and labeled in accordance with ASTM F 1346, or a liquid pool cover feed system, for unoccupied hours or other approved vapor retardant means in accordance with Section 105.1.

**Exception:** A cover shall not be required for indoor pools or spas in which water temperature is less than 80°F (26.7°C) during time of nonuse. Where more than 70 percent of the energy for heating, computed over an operating season, is from site-recovered energy such as from a heat pump or solar energy source, covers or other vapor retardant means shall not be required.

- 2. Backwash systems shall be based on pressure drop and shall not be based on a timer.
- 3. Pool and spa recirculation pumps shall be under timeclock control.

**Exception:** Filtration pumps where the public health standard requires 24-hour pump operation.

4. Heaters shall have been cleaned and tuned for efficiency within one year prior to the alteration. Where this has not been done, the heaters shall be cleaned and tuned as part of the alteration work.

**Reason:** The ASTM F 1346 Standard applies to safety pool covers, which is covered under Section 305 of the International Swimming Pool & Spa Code. A vapor retardant cover used to reduce heat loss and evaporation may not qualify as a safety cover. Section 303.3 of the ISPSC addresses covers for energy efficiency purposes.

This code change ensures consistency with the ISPSC requirements found in Section 303.3, as well as the cover requirements found in Sections C404.7.3 and R403.9.3 of the IECC.

If a consumer chooses to purchase a cover that complies with both the safety and energy provisions than it will be a cover that complies with ASTM F 1346. However, if they have chosen another means of barrier protection, per Section 305 of the ISPSC, they can than utilize a vapor retardant cover that is not meant for barrier protection but that provides the intent of the energy efficiency and water conservation requirements of this section of the IgCC.

Cost Impact: Will not increase the cost of construction

GG 296-14: 1003.2.5-HATFIELD1063

# **GG297-14** 1003.2.7, 605.2.

**Proponent:** Mike Fischer, Kellen Company, representing Center for the Polyurethanes Industry (mfischer@kellencompany.com)

#### Revise as follows:

**605.2. Roof replacement.** Above-deck insulation for roof replacement on an existing building <u>where</u> the existing roof assembly is part of the <u>building thermal envelope</u> and <u>contains</u>—with insulation entirely above the deck and where the roof slope is less than two units vertical in 12 units horizontal (17 percent slope) shall be in accordance with Section 1003.2.7.

#### Revise as follows:

**1003.2.7 Roof replacement** insulation. For roof replacement, where the existing roof assembly is part of the building thermal envelope and contains insulation entirely above deck, roof replacement shall include compliance with the requirements of Table C402.1.2 or Table C402.2 of the International Energy Conservation Code.

For roof replacement on an existing building with insulation entirely above the deck and where the roof slope is less than two units vertical in 12 units horizontal (16-percent slope), the insulation shall conform to the energy conservation requirements for insulation entirely above deck in the *International Energy Conservation Code*.

**Exception:** Where the required R-value cannot be provided due to thickness limitations presented by existing rooftop conditions, including heating, ventilating and air-conditioning equipment, low door or glazing heights, parapet heights, proper roof flashing heights, the maximum thickness of insulation compatible with the available space and existing uses shall be installed.

**Reason:** The 2012 IgCC contains provisions for roof replacement that differ from the recently approved clarification language in the 2015 IECC (see CE15-13). This proposal is necessary to align the two codes. The exceptions for slope and technical feasibility are removed since those options are not part of the base code and to remove a conflict because compliance to the IECC for envelope requirements is required by Section 605.1.

This proposal modifies the current Chapter 6 requirements and also inserts the new language in the 2015 IECC that directly addresses roof replacement.

The base technical requirement for the 2012 IgCC's thermal envelope requirements is a 10% reduction (improvement) in U-factor, but roof replacement in the IgCC is required only to upgrade to the current IECC code level for R Value or U-Factor. This consideration is an important acknowledgement of issues facing roofing contractors when reroofing. Furthermore, the IgCC Section 605.1.1 does not include instructions for R-Value increases to achieve a 10% improvement over the IECC. While that distinction is important because of the difficulty in applying a 1.1 multiplier to R-Values for assemblies where framing factors and other variables affect the installed thermal resistance of the assembly, roof replacement for insulation entirely above deck is considered to be a continuous insulation material. By retaining Table C402.2 (R- Value) of the IECC in the new language in Section 1003.2.7, this proposal will keep compliance for reroofing under the IgCC a simpler process while maintaining equivalent energy efficiency. Reroofing is one of the most common commercial building renovations; it is critical that compliance be streamlined for those projects.

Cost Impact: Will not increase the cost of construction

GG297-14: 1003.2.7#1-FISCHER872

# GG298-14

1003.2.7, 605.1.1, 605.2.

**Proponent:** Mike Fischer, Kellen Company, representing The Asphalt Roofing Manufacturers Association (mfischer@kellencompany.com)

#### Revise as follows:

**605.1.1 Insulation and fenestration criteria.** The *building thermal envelope* shall exceed the requirements of Tables C402.1.2 and C402.3 of the *International Energy Conservation Code* by not less than 10 percent. Specifically, for purposes of compliance with this code, each U-factor, C-factor, F-factor and SHGC in the specified tables shall be reduced by 10 percent to determine the prescriptive criteria for this code. In Sky Type "C" locations specified in Section 808.4, the skylights shall not exceed 5 percent of the building roof area.

**Exception:** For *roof replacement*, where the existing roof assembly is part of the *building* thermal envelope and contains insulation entirely above deck, roof replacement shall include compliance with the requirements of the *International Energy Conservation Code*.

**605.2. Roof replacement.** Above-deck insulation for roof replacement on an existing building with insulation entirely above the deck and where the roof slope is less than two units vertical in 12 units horizontal (17-percent slope) shall be in accordance with Section 1003.2.7.

#### Delete without substitution:

**1003.2.7 Roof replacement insulation.** For roof replacement on an existing building with insulation entirely above the deck and where the roof slope is less than two units vertical in 12 units horizontal (16-percent slope), the insulation shall conform to the energy conservation requirements for insulation entirely above deck in the *International Energy Conservation Code*.

**Exception:** Where the required R-value cannot be provided due to thickness limitations presented by existing rooftop conditions, including heating, ventilating and air-conditioning equipment, low door or glazing heights, parapet heights, proper roof flashing heights, the maximum thickness of insulation compatible with the available space and existing uses shall be installed.

**Reason:** This proposal corrects a discrepancy between the IgCC and recently approved changes to the IECC. The IgCC contains exceptions and limitations governing insulation for roof replacement which are not contained in the IECC. The proposal ensures that the IgCC is at least as efficient as the IECC, but maintains the option that roof replacement projects meet only the base IECC requirements; not a 10% higher level of efficiency.

Cost Impact: Will not increase the cost of construction

GG298-14: 1003.2.7#2-FISCHER1104

## GG299-14 202 (New), 1003.2.7

**Proponent:** Jason Wilen, National Roofing Contractors Association, representing National Roofing Contractors Association (NRCA) (jwilen@nrca.net)

#### Revise as follows:

**1003.2.7 Roof replacement insulation.** For roof replacement on an existing building with insulation entirely above the deck and where the roof slope is less than two units vertical in 12 units horizontal (16-percent slop e), the insulation shall conform to the energy conservation requirements for insulation entirely above deck in the *International Energy Conservation Code*. Roof recover and roof repair shall not be subject to the provisions of this section.

**Exception:** Where the required R-value cannot be provided due to thickness limitations presented by existing rooftop conditions, including heating, ventilating and air-conditioning equipment, low door or glazing heights, parapet heights, proper roof flashing heights, the maximum thickness of insulation compatible with the available space and existing uses shall be installed.

#### Add new definitions as follows:

#### SECTION 202 DEFINITION

**ROOF RECOVER.** The process of installing an additional roof covering over a prepared existing roof covering without removing the existing roof covering.

**ROOF REPAIR.** Reconstruction or renewal of any part of an existing roof for the purposes of its maintenance.

**Reason:** The proposed added text for section 1003.2.7 clarifies the Code's intent. Section 1003.2.7 currently applies to "roof replacement", a term already defined in IgCC and requires new insulation to be installed to current R-value or U-factor requirements. "Roof Recover" and "Roof Repair" include activities such as fixing a roof leak, installing a reflective coating or other measures to allow an existing roof assembly to reach its intended useful life or to improve its sustainable attributes.

The proposed definitions will also appear in IECC 2015 (per proposal CE56-13 that was part of the consent agenda during the Group B Public Comment Hearing) and the inclusion of the terms in IgCC 2015 will ensure the terms are defined the same way in each document.

Cost Impact: Will not increase the cost of construction.

GG299-14:1003.2.7 #1-WILEN844

# **GG300-14** 605.2, 1003.2.7

**Proponent:** Jason Wilen, National Roofing Contractors Association, representing National Roofing Contractors Association (NRCA) (jwilen@nrca.net)

#### Revise as follows:

**605.2. Roof replacement.** Above-deck insulation for roof replacement on an existing building with insulation entirely above the deck and where the roof slope is less than two units vertical in 12 units horizontal (17-percent slope) shall be in accordance with Section 1003.2.7.

**1003.2.7 Roof replacement insulation.** For roof replacement on an existing building with insulation entirely above the deck and where the roof slope is less than two units vertical in 12 units horizontal (16-percent slope), the insulation shall conform to the energy conservation requirements for insulation entirely above deck in the *International Energy Conservation Code*.

**Exception:** Where the required R-value cannot be provided due to thickness limitations presented by existing rooftop conditions, including heating, ventilating and air-conditioning equipment, low door or glazing heights, parapet heights, proper roof flashing heights, the maximum thickness of insulation compatible with the available space and existing uses shall be installed.

Reason: The existing code text for section 1003.2.7 was approved as a public comment for proposal GG722-11 at the 2011 IgCC Final Action Hearings. In the reason statement for the approved public comment cited a peer reviewed document: The Energy and Environmental Potential of Commercial Buildings: Implications for Energy Policy and Industry Growth through Green Building Market Transformation by Phalan, J., Hoff, J., and Pavolvich, G (2010). In the report, it states only low-slope roofing was included in the market analysis. The report also acknowledges production figures compiled from the Polyisocyanurate Insulation Manufacturers Association (PIMA) were used to determine the extent of the commercial roof replacement market and for impact assessment calculations. The report makes clear the existing text in section 1003.2.7 primarily benefits the polyisocyanurate insulation industry. The report is included with this proposal as a reference.

The purpose of this code change is to ensure replacement roof systems comply with IECC roof insulation minimums in all cases and configurations. The proposed change preserves the exception so flexibility can be exercised by the code official when appropriate.

Cost Impact: Will increase the cost of construction.

GG300-14: 1003.2.7#2-WILEN860

# **GG301-14** 1003.2.7, 605.2.

**Proponent:** Jason Wilen, National Roofing Contractors Association, representing National Roofing Contractors Association (NRCA) (jwilen@nrca.net)

#### Delete without substitution:

**605.2.** Roof replacement. Above-deck insulation for roof replacement on an existing building with insulation entirely above the deck and where the roof slope is less than two units vertical in 12 units horizontal (17-percent slope) shall be in accordance with Section 1003.2.7.

1003.2.7 Roof replacement insulation. For roof replacement on an existing building with insulation entirely above the deck and where the roof slope is less than two units vertical in 12 units horizontal (16-percent slope), the insulation shall conform to the energy conservation requirements for insulation entirely above deck in the *International Energy Conservation Code*.

**Exception:** Where the required R-value cannot be provided due to thickness limitations presented by existing rooftop conditions, including heating, ventilating and air-conditioning equipment, low door or glazing heights, parapet heights, proper roof flashing heights, the maximum thickness of insulation compatible with the available space and existing uses shall be installed.

**Reason:** The purpose of this code change is to eliminate section 1003.2.7. "ROOF REPLACMENT" is currently defined in IgCC and is limited to situations where the existing roof covering is removed, repairs to damaged substrate are completed and a new roof covering installed. In these cases IECC 2015 will already require the new roof system to comply with minimum insulation requirements within the code. The addition of definitions for "REROOFING", "ROOF RECOVER" and "ROOF REPAIR" (added to IECC for the 2015 edition via Proposal CE56-13 that was part of the consent agenda during the Group B Public Comment Hearings) add additional clarity for reroofing situations.

The existing section 1003.2.7 is equivalent to IECC 2015 requirements and therefore is not needed.

Cost Impact: Will not increase the cost of construction

GG301-14: 1003.2.7#3-WILEN862

### GG302-14

1003.2.8 (New), 605.3 (New)

**Proponent:** Amy Dickie, Global Cool Cities Alliance, representing Global Cool Cities Alliance (amy@globalcoolcities.org)

#### Add new text as follows:

<u>605.3 Roof recovering and roof replacement.</u> Roof products used to recover or replace roofs on an existing building where the roof slope is less than two units vertical in 12 units horizontal (17-percent slope) shall be in accordance with Section 1003.2.8.

1003.2.8 Roof solar reflectance and thermal emittance. Roof products used to recover or replace roofs on an existing building with roof slope of less than two units vertical in 12 units horizontal shall be in accordance with Section C402.3 of the *International Energy Conservation Code*.

**Reason:** This proposal adds a section to Ch 10 to require that roof products used for recovering and replacing roofs adhere to the solar reflectance and thermal emittance requirements in the International Energy Conservation Code (IECC).

There is evidence that installing cool roofs on low-sloped roofs in climate zones 1 through 3 provide significant net energy savings and net energy cost savings, as is evidence by their inclusion in IECC and ASHRAE 90.1. Additionally, reflective roofs provide benefits of reducing the urban heat island. These benefits are not currently captured for existing buildings. These proposed modifications to Chapter 10 ensure that when existing buildings with low-sloped roofs in climate zones 1 through 3 have an opportunity to recover or replace roofs, that they realize the multiple benefits of increased roof reflectivity.

This proposal also adds a new section (Section 605.3), which reference a new section of Chapter 10, so that roof recovering and roof replacements are required to adopt reflective roofs.

Cost Impact: Will not increase the cost of construction

GG302-14: 1003.2.8(NEW)-DICKIE804

## GG303-14 1004.1, 1104.1

**Proponent:** Jonathan Siu, City of Seattle Dept of Planning & Development, representing City of Seattle Dept of Planning & Development (jon.siu@seattle.gov)

#### Revise as follows:

**1004.1 Change of occupancy.** Where a change in occupancy of a building or tenant space places it in a different <u>division group</u> of the same <u>group of occupancy classification</u> or in a different <u>group of occupancies occupancy classification</u>, as determined in accordance with the provisions of the *International Building Code*, compliance with Sections 1001.3 and 1001.4 shall be required.

**Exception:** Historic buildings in accordance with Section 1005 shall not be required to comply with Section 1004.

**1104.1 Conformance.** Where a change in the use or occupancy of a building or tenant space places it in a different division group of the same group or occupancy classification or in a different group of occupancies occupancy classification, as determined in accordance with the provisions of the International Building Code, compliance with Section 1104.2 shall be required. Altered portions of, and additions to, existing buildings and existing building sites that are not a result of change of occupancy requirements, shall comply with Chapter 10 and this chapter.

Reason: The intent of this proposal is to align the terminology regarding occupancy classification and group between the IgCC and the IEBC.

In the Group B cycle in 2013, the ICC voting membership approved Item EB52-13, as modified by the public comment (AMPC). As part of this code change to the IEBC, a hierarchy of how the various descriptors of occupancy are referred to was set up as follows:

- Classification (A, B, E, etc.)
   Group (Numbered subset within some classifications: A-1, F-2, etc.)
- Use (B animal hospital versus B post office)

Based on that change, the I-codes can now refer to a change of occupancy classification (e.g., from B to M), a change of group within the same occupancy classification (e.g., R-2 to R-1), or a change of use (e.g., A-3 exhibition hall to A-3 library). This proposal makes the language in the IgCC consistent with the change approved to the IEBC through EB52-13.

Cost Impact: Will not increase the cost of construction. This is an editorial change and does not affect how the regulations are applied.

GG303-14:1004.1-SIU967

## GG304-14 1004.1

**Proponent:** Maureen Traxler, City of Seattle, representing City of Seattle (maureen.traxler@seattle.gov)

#### Revise as follows:

**1004.1 Change of occupancy.** Where a change in occupancy of a building or tenant space places it in a different division of the same group of occupancy or in a different group of occupancies, as determined in accordance with the provisions of the *International Building Code*, compliance with Sections 1001.3 and 1001.41003.2 shall be required.

**Exception:** Historic buildings in accordance with Section 1005 shall not be required to comply with Section 1004.

**Reason:** This proposal contains incorrect citations to Sections 1001.3 and 1001.4. Section 1004 of IgCC PV2 referenced Section 1003.2; Section 1003.2 is the comparable section in the 2012 IgCC.

Cost Impact: Will not increase the cost of construction.

GG304-14:1004.1-TRAXLER323

# GG305-14

**Proponent:** Jack Applegate, Jack Applegate Code Consulting, representing Jack Applegate Code Consulting (japplegate@astoria.or.us)

#### Revise as follows:

**1005.1 Historic buildings.** The provisions of this code relating to the construction, repair, alteration, addition, restoration and movement of structures, and change of occupancy, where each individual provision is evaluated separately on its own merit, shall not be mandatory for historic buildings for any of the following conditions:

- 1. Where implementation of such provisions would require a change in the visible configuration of building components in a manner that is not in keeping with the building's historic nature, as determined by the *code official*; or
- 2. Where compliance with such provisions would produce a conflict with a building function that is fundamental to the historic nature of the building.
- 3. Where non historic unregistered buildings have additions of decorative interior or exterior features, glazing, decorative glazing, antique or replica lighting or plumbing fixtures consistent with the buildings historic character that are added to existing structures that are located in a city, state, or National Historic District where authorized by the code official, provided:
  - a. The restored building or structure will not be more hazardous based on life safety, fire safety and sanitation than the existing building and:
  - b. The building official seeks the advice of the local, state or national historic preservation officer.

**Reason:** Many Building Owners in local Historic Districts are challenged with the task of slowly refurbishing historic age buildings but do not have the full resources to perform a complete renovation compliant with Local, State and National regulations to qualify for full Historic Designation.

This change would keep within the intent of the code and encourage Green practices by using existing buildings which may otherwise be left unused due to prohibitive costs of meeting all the new energy code requirements for things as simple as even window replacements.

This provision would allow the Building Officials to make exceptions for this type of Building when they have set up a short term improvement plan with the developer to work towards historic designation.

Cost Impact: Will not increase the cost of construction

GG305-14: 1005.1-APPLEGATE913

# **GG306-14** 1005.1, 202

**Proponent:** Jim Edelson, New Buildings Institute, representing New Buildings Institute; Ric Cochrane (ric cochrane@nthp.org)

Delete and substitute as follows:

### SECTION 202 DEFINITIONS

HISTORIC BUILDINGS. Buildings that are listed in or eligible for listing in the National Register of Historic Places, or designated as historic under an appropriate state or local law.

Any building or structure that is one or more of the following:

- 1. <u>Listed, or certified as eligible for listing by the State Historic Preservation Officer or the Keeper of the National Register of Historic Places, in the National Register of Historic Places</u>
- 2. Designated as historic under an applicable state or local law; or
- 3. <u>Certified as a contributing resource within a National Register listed, state designated, or locally designated historic district.</u>

#### Revise as follows:

**1005.1 Historic buildings.** The provisions of this code relating to the construction, repair, alteration, addition, restoration and movement of structures, and change of occupancy, where each individual provision is evaluated separately on its own merit, shall not be mandatory for historic buildings for any of the following conditions provided a report has been submitted to the code official and signed by a *registered design professional*, or a representative of the State Historic Preservation Office or the historic preservation authority having jurisdiction, demonstrating that compliance with that provision would threaten, degrade or destroy the historic form, fabric or function of the *building*.

- 1. Where implementation of such provisions would require a change in the visible configuration of building components in a manner that is not in keeping with the building's historic nature, as determined by the code official; or
- 2. Where compliance with such provisions would produce a conflict with a building function that is fundamental to the historic nature of the building.

Reason: In the 2015 cycle of the I-Codes, the definition of "historic building" has been revised in the IEBC, the IPMC, and the commercial and residential sections of the IECC. Those four codes had four inconsistent and confusing definitions for "historic building." All of the 2015 editions will have a consistent and clear definition of "historic building" that reflects how historic buildings are actually designated or determined to be eligible for listing in the US, at either the national, state or local level - and either individually or as part of a district.

This proposal brings that same definition that was adopted in the IECC, IEBC and IPMC for historic buildings to the

The proposal also changes the charging language for historic buildings in the IgCC. The existing charging language seeks to limit the extent to which historic buildings would be exempted from the provisions of the IgCC. It makes historic buildings subject to the current IgCC with two exemptions. However, those two exemptions require the code official to make a determination of impact on historic nature or function. Similar approaches were considered during the 2013 hearings for the 2015 edition of the IECC, but were rejected by the ICC voting body because such determinations generally do not fall under the authority of the building department, but rather national, state and local designation authorities.

This proposal parallels the approach adopted in Section C101.4.2 of the commercial section of the 2015 IECC. Historic buildings are exempt from provisions of the code when a report is provided explaining why compliance would be detrimental to the historic form, fabric or function of the building. To provide flexibility while ensuring the report's credibility, the proposal provides that can the report be signed by any of:

1. A registered design professional

IgCC, making it consistent with the other I-Codes.

2. A representative of the State Historic Preservation Office or

3. A representative of any other preservation authority having jurisdiction over the building.

This removes building officials from having to make historic determinations that are the province of other authorities. With this proposal, the IgCC also avoids giving a blanket exemption to energy savings in historic buildings, while exempting historic buildings only from those provisions that could be detrimental to the historic nature of the building.

Cost Impact: Will not increase the cost of construction

GG306-14:1005.1-EDELSON627

# GG307-14

**Proponent:** Jonathan Siu, City of Seattle, representing City of Seattle Dept of Planning & Development (jon.siu@seattle.gov)

#### Delete and substitute as follows:

**1005.1 Historic buildings.** The provisions of this code relating to the construction, repair, alteration, addition, restoration and movement of structures, and change of occupancy, where each individual provision is evaluated separately on its own merit, shall not be mandatory for historic buildings for any of the following conditions:

- 1. Where implementation of such provisions would require a change in the visible configuration of building components in a manner that is not in keeping with the building's historic nature, as determined by the code official; or
- 2. Where compliance with such provisions would produce a conflict with a building function that is fundamental to the historic nature of the building.

Provisions of this code relating to the construction, repair, alteration, restoration and movement of structures, and change of occupancy shall not be mandatory for historic buildings provided a report has been submitted to the code official and signed by a registered design professional, or a representative of the State Historic Preservation Office or the historic preservation authority having jurisdiction, demonstrating that compliance with that provision would threaten, degrade or destroy the historic form, fabric or function of the building.

**Reason:** The intent of this proposal is to align the IgCC with the IECC's provisions regarding historic buildings. A separate but related proposal has been submitted to similarly align Section 1105 for building sites.

The intent of this section of the IgCC is to require compliance with the code, to the extent feasible, given the historic fabric and function of the building.

In the Group B cycle in 2013, the ICC voting membership approved Item CE7-13, as modified by a Public Comment (AMPC), which addressed this same issue. The public comment was put forward by a coalition of representatives of several groups, including the Washington Association of Building Officials Technical Code Development Committee and the American Institute of Architects. This proposal replaces the existing IgCC text with text identical to that approved in CE7-13. This will accomplish the same intent, as far as how the code is applied to historic buildings, and creates consistency between the

One difference between the current IgCC and this proposal is there are three entities that are allowed to substantiate the determination of the impacts of the code requirements on the historic nature of the site. This provides both flexibility and reliability for the reporting requirement. As in CE7-13, the code official receives the report, but the report is created by one of the three entities listed—a registered design professional, someone from the State Historic Preservation Office, or the entity who has authority over historic preservation in the jurisdiction.

Cost Impact: Will increase the cost of construction. Possible increase in cost to procure the required report.

GG307-14: 1005.1-SIU970

### GG308-14 1006.1

Proponent: Brenda Thompson, representing SEHPCAC (SEHPCAC@iccsafe.org)

#### Revise as follows:

1006.1 Deconstruction and demolition material and waste management plan. Where buildings, structures or portions thereof are deconstructed or demolished, a minimum of 50 percent of materials shall be diverted from landfills. A construction material and waste management plan shall be developed that is in accordance with Section 503.1, that includes procedures for deconstruction, and that documents the total materials in buildings, structures and portions thereof to be deconstructed or demolished and the materials to be diverted.

#### **Exceptions:**

- 1. Where the scope of work is not adequate to feasibly separate materials
- 2. Where recycling facilities do not exist within 75 miles of a facility

Reason: This proposal was submitted by the ICC Sustainability Energy and High Performance Code Action Committee (SEHPCAC). The SEHPCAC was established by the ICC Board of Directors to pursue opportunities to improve and enhance International Codes with regard to sustainability, energy and high performance as it relates to the built environment included, but not limited to, how these criteria relate to the International Green Construction Code (IgCC) and the International Energy Conservation Code (IECC). This includes both the technical aspects of the codes as well as the code content in terms of scope and application of referenced standards. In 2012 and 2013, the SEHPCAC has held six two-day open meetings and 50 workgroup calls, which included members of the SEHPCAC as well as any interested parties, to discuss and debate proposed changes and public comments. Related documentation and reports are posted on the SEHPCAC website at: http://www.iccsafe.org/cs/SEHPCAC/Pages/default.aspx.

Some projects are so small there is not financially feasible way to recycle. Exception 1 -

Exception 2 -Portions of the country have no recycling service and at some point the cost in fuel to transport

demolished materials offsets that cost of landfill impact.

This proposal is a companion to the SEHPCAC proposal 5-1 (From AHHC).

Cost Impact: Will not increase the cost of construction. Costs will be reduced for building sites which qualify for the exceptions.

GG308-14: 1006.1-THOMPSON1081

# GG309-14

**Proponent:** Maureen Traxler, City of Seattle, representing City of Seattle Dept of Planning & Development (maureen.traxler@seattle.gov)

#### Delete without substitution:

1007.2 Evaluation and certification of existing buildings and building sites. Where a permit application is accepted by a jurisdiction for the evaluation of an existing building and building site in accordance with the requirements of this code as applicable to a new project, and this code does not otherwise require compliance, evaluation shall be in accordance with the requirements of this section.

**Reason:** We are proposing to delete Section 1007.2 because it is difficult to understand, and seems unnecessary. It reads like scoping language but Section 1007 is scoped in Section 1007.1--buildings are required to be evaluated according to Section 1007.2 when the jurisdiction chooses in Chapter 3 to make such evaluations mandatory.

There are several confusing things in the current language. It requires an evaluation according to Section 1007.2 when there is a building permit application for evaluation of an existing building according to the requirements of this code for new construction, and this code doesn't otherwise require compliance. First, evaluating a building doesn't require a permit. Second, it isn't clear what is it that the code doesn't require compliance with.

Cost Impact: Will not increase the cost of construction

GG309-14:1007.2-TRAXLER325

## GG310-14 1007.2.2

**Proponent:** Maureen Traxler, City of Seattle, representing City of Seattle (maureen.traxler@seattle.gov)

#### Revise as follows:

**1007.2.2 Specific exclusions.** Where evidence of compliance is not available Existing buildings evaluated under Section 1007.2 shall are not be subject to the following requirements:

- 1. of Section 806.
- 2. Provisions of this code related to the project's construction phase, including Sections 401.2, 406.1, 406.2, 502, 503.1 and 803.1, those portions of Section 405 related to the construction phase, and other sections as approved by the code official, shall not be required for buildings evaluated under Section 1007.2.

Where buildings do not comply with the aforementioned sections, The certification shall specifically list the any sections for which compliance has not been required or verified.

**Reason:** This proposal revises the existing text of this section in order to make it easier to understand. "Where evidence of compliance is not available" is deleted because of its circular logic. It seems to say that buildings aren't required to comply if they can't show that they comply.

Cost Impact: Will not increase the cost of construction

GG310-14:1007.2.2-TRAXLER324

### GG311-14

Table 302.1, 1007.3, 1007.3.3, 1007.3.3.1, 1007.3.3.2, 1007.3.3.3

**Proponent:** Brenda Thompson, Chair, SEHPCAC, representing ICC Sustainability Energy and High Performance Code Action Committee (SEHPCAC)

#### Revise as follows:

**1007.3** Post certificate of occupancy **zEPI** <u>annual net energy use</u>, energy demand, and  $CO_2e$  <u>emissions reporting</u>. Where the jurisdiction indicates in Table 302.1 that ongoing post certificate of occupancy <del>zEPI</del> <u>annual net energy use</u>, energy demand and  $CO_2e$  emissions reporting is required, and where the jurisdiction has indicated in Table 302.1 that enhanced energy performance in accordance with Section 302.1 or  $CO_2e$  emissions in accordance with Section 602.2 are is required, <del>zEPI</del> <u>annual net energy use</u>, energy demand, and  $CO_2e$  emissions reporting shall be provided in accordance with this section.

#### Delete and substitute as follows:

**1007.3.3 Reporting.** Reports in accordance with Sections 1007.3.3.1 through 1007.3.3.3 shall be generated.

1007.3.3 Reporting. The construction documents shall include procedures for the building owner to enter the building annual net energy consumption data from Section 603 into an approved tracking program to track building performance. For building parameters including, but not limited to number of occupants, hours of operation and number of computers, use actual average values.

The tracking program output, including annual energy use and CO<sub>2</sub>e emissions, shall be reported by the building owner or the building owner's authorized agent to the [INSERT NAME OF APPROPRIATE STATE OR LOCAL GOVERNMENT AGENCY RESPONSIBLE FOR COLLLECTING REPORTED INFORMATION].

Where there are multiple buildings on a building site, each building shall have its energy and  $CO_2e$  emissions reported separately. Where there are energy uses associated with the building's site other than the buildings on the site, the site energy and  $CO_2e$  emissions reports shall be reported separately. The report shall be based upon the energy use of the previous year and shall be reported on, or before, March  $1^{\underline{st}}$  of the following year.

#### Delete without substitution:

1007.3.3.1 Annual net energy use. The zEPI associated with the operation of the building and the buildings on the site, as determined in accordance with Section 602.1, shall be reported by the building owner or the owner's registered agent to the [INSERT NAME OF APPROPRIATE STATE OR LOCAL GOVERNMENT AGENCY RESPONSIBLE FOR COLLECTING REPORTED INFORMATION]. Where there are multiple buildings on a building site, each building shall have its zEPI reported separately.

Where there are energy uses associated with the building site other than the buildings on the site, the zEPI for the building site shall be reported separately.

Energy use for the previous year shall cover the complete calendar year and be reported

1007.3.3.2 Peak monthly energy demand reporting. The peak demand of all energy forms serving each building and the building site shall be reported by the building owner or the owner's registered agent to the [INSERT NAME OF APPROPRIATE STATE OR LOCAL GOVERNMENT AGENCY RESPONSIBLE FOR COLLECTING REPORTED INFORMATION].

Where there are multiple buildings on a building site, each building shall have its energy demand reported separately. Where there are energy uses associated with the building site other than the buildings on the site, the energy demand for the building site shall be reported separately. Monthly energy demand data for the previous year shall cover the complete calendar year and be reported on, or before, March 1st of the following year.

1007.3.3.3 Annual CO<sub>2</sub>e emissions reporting. The annual emissions associated with the operation of the building and its systems, as determined in accordance with Section 602.2, shall be reported by the building owner or the owner's registered agent to the [INSERT NAME OF APPROPRIATE STATE OR LOCAL GOVERNMENT AGENCY RESPONSIBLE FOR COLLECTING REPORTED INFORMATION]. Where there are multiple buildings on a building site, each building shall have its annual emissions reported separately. Where there are energy uses associated with the building site other than the buildings on the site, the annual CO2e emissions for the building site shall be reported separately. Emissions reported for the previous year shall cover the complete calendar year and be reported on, or before, March 1st of the following year.

# TABLE 302.1 REQUIREMENTS DETERMINED BY THE JURISDICTION

Chapter 10. Existing Buildings				
1007.3	Post Certificate of Occupancy <del>ZEPI</del> annual net energy use, energy demand, and CO <sub>2</sub> e Emissions Reduction	Yes	No	

(Portions of table not shown remain unchanged)

Reason: The current energy reporting method does not provide a method for reporting building energy use. Current reporting requires annual energy consumption in the zEPI format. But the current code language is unclear on how to do the measurement and reporting. The current zEPI figure is a ratio of two energy models. Each model is a design-phase estimate of the building energy use: the baseline, code-minimum building vs the design building. Chapter 10 does not include a methodology to input the actual energy use of the building (electricity, gas and other fuels) into the zEPI calculation. As written, Section 1007.3.3.1 would have the same result every year: the figure would be the design phase zEPI, not a zEPI that reports the current year energy use.

The SEHPCAC has proposed clarification and simplification of annual energy use reporting. This proposal requires that whenever a jurisdiction adopts the post-occupancy reporting portion of the IgCC, reporting of annual energy use and emissions shall be via the reporting program selected by the local jurisdiction. To require post-occupancy energy use reporting, most jurisdictions have needed to pass local regulations/ordinances in order to gain the authority to require reporting. Most of the jurisdictions that passed ordinances (New York City, Chicago, Boston, Seattle, San Francisco, and others) selected the US EPA's Energy Star Portfolio Manager program. The USGBC's LEED program and ASHRAE 189.1 also require the use of Portfolio Manager for post-occupancy energy reporting. Portfolio Manager returns integrated site- and source-energy use, as well as CO2e reporting.

Portfolio Manager is expected to be the most required reporting method. However, some jurisdictions have locally-developed energy reporting programs (Austin, TX). So this proposal defaults to the locally-selected reporting program. Given the complex regulatory issues surrounding energy use reporting, most locations that currently require post-occupancy reporting have had to adopt regulation beyond their building codes.

Therefore, since a jurisdiction will adopt a reporting program when they adopt any energy reporting regulation (outside of building codes), defaulting to the local reporting requirement selected by the jurisdiction should be included in the IgCC. There is no need for the IgCC to create a reporting methodology within this code that might conflict with locally adopted reporting ordinances. The cities and states that currently rely on Portfolio Manager would be less likely to consider the IgCC for adoption without this flexibility to select their own reporting method.

Section 1007.3.3 has been further simplified to combine 1007.3.3.1 through 10007.3.3.3 into a single paragraph. This deletes redundancy of reporting requirements.

Cost Impact: Will not increase the cost of construction. This proposal will reduce the cost of construction.

GG311-14: 1007.3.3.1-THOMPSON745

## GG312-14 1007.4 (New)

**Proponent:** David Collins, The Preview Group, Inc., representing American Institute of Architects (dcollins@preview-group.com)

#### Add new text as follows:

1007.4 Post occupancy mechanical system re-commissioning. The commissioning activities specified for mechanical systems in Sections 611.1.2 through 611.1.3 shall be repeated 18 to 24 months after certificate of occupancy. Systems and control devices that are not functioning properly shall be repaired or replaced. Adjustments to calibration settings shall be documented. This documentation shall be provided to the building owner.

**Reason:** As soon as a new building is completed and occupied it becomes an "existing building". The intent of the existing building provisions in the IgCC is that the sustained performance of the building be in accordance with the building's design and anticipated operation. This proposed revision will further that goal by requiring post-occupancy re-commissioning of buildings after they have been occupied and in use for 18-24 months.

The items noted in the pre-occupancy commissioning criteria for mechanical equipment are susceptible to changes over time due to equipment malfunction or operational changes made by the building users as they learn how to use the building. By requiring that the building be "tuned up" based on the original equipment commissioning criteria after it has been "broken in" this proposal would result in improved building efficiency and provide for improved occupant comfort as well.

Cost Impact: Will not increase the cost of construction

GG312-14:1007.4 (NEW) #1-COLLINS395

### GG313-14

1007.4 (New), 1007.4.1 (New), 1007.4.2 (New)

**Proponent:** David Collins, The Preview Group, Inc., representing American Institute of Architects (dcollins@preview-group.com)

#### Add new text as follows:

1007.4 Sale of existing buildings and portions of buildings. Buildings or portions of buildings that are sold shall comply with Sections 1001.5, 1001.6 and 1001.7 within 1 year of sale.

1007.4.1 Responsibility for compliance. The buyer and seller shall share responsibility for compliance. Allocation of responsibility for compliance shall be by agreement between buyer and seller. Upon completion of the work the responsible party shall file a notice of compliance with the jurisdiction.

1007.4.2 Certificate of non-compliance. If the building is not in compliance with this section at the end of the compliance period the jurisdiction shall file in the office of the recorder, a certificate describing the property and certifying that the building is not in compliance with this section and that the owner has been so notified at least 14 days prior. If the building is brought into compliance with this section, the jurisdiction shall, within 14 days, file a new certificate with the county recorder certifying that the building is in compliance with this section.

**Reason:** The intent of the existing building provisions in the IgCC should require that any work done on an existing building, or any major change to the building's condition, results in an incremental improvement in the sustainable performance of the building. This proposed revision will further that goal for buildings which are sold.

This proposal assumes that additional basic requirements will be added to Section 1001 which are to be triggered by any permitted work. This proposal extends the requirement to make those basic improvements upon the sale of the building.

The additional requirements proposed in another code change for Section 1001 add a set of readily undertaken improvements to existing buildings. These relatively simple and low-cost measures will result in improved building performance for existing buildings. The requirements are simple and rational and will yield measurable building performance improvements for minimal investment. The measures could readily be done at the time of building sale. The measures basically involve repairing deferred maintenance items like broken thermostats, replacing filters and verifying that ducts are sealed. The work could be done at a time when the original owner is moving out and the new owner moving in. Even if the building sale resulted in only a change of ownership, without a change of occupant, as in tenancy situations, the work can be readily done with minimal interruption to occupants. The required work would result in improved building efficiency and very likely provide for improved occupant comfort as well.

Cost Impact: Will not increase the cost of construction

GG313-14:1007.4 (NEW) #2-COLLINS759

### GG314-14

Table 302.1, 1007.4 (New)

Proponent: Jim Edelson, New Buildings Institute, representing New Buildings Institute

#### Add new text as follows:

1007.4 Post occupancy minimum energy performance. Where the jurisdiction indicates in Table 302.1 that post occupancy minimum energy performance is required, buildings of the occupancies listed in Table 302.1 shall be maintained and operated to achieve a source energy use index (EUI) less than or equal to the value from Table 302.1 based on the occupancy. Where a building has multiple occupancies from Table 302.1, the maximum allowable energy use shall be based on the total gross floor area of each occupancy in relation to the total gross floor area of all occupancies within the building. The source energy use index (EUI) shall cover the complete calendar year and include energy consumed by the building and building site from all forms of energy defined in Sections 603.3.1 through 603.3.6, converted to source Btus in accordance with Sections 602.1.2.2 and 602.1.2.3, and shall be reported on, or before, March 1 of the following year.

#### Revise as follows:

TABLE 302.1
REQUIREMENTS DETERMINED BY THE JURISDICTION

	RECORDINENTO DE LERIMINED DE TILE CORTODIOTION					
Section	Section Title or Description and Directives	Jurisdictional Requirements				
CHAPTER 10. EXISTING BUILDINGS						
1007.2	Evaluation of existing buildings	Yes	No			
1007.3	Post Certificate of Occupancy zEPI, energy demand, and CO2e	Yes	No			
<u>1007.4</u>	Post Certificate of Occupancy Minimum Energy Performance - The jurisdiction shall indicate a source EUI in each occupancy for which it intends to require Post Certificate of Occupancy Minimum Energy Performance.	Occupanc	y: EUI:			

(Portions of table not shown remain unchanged.)

**Reason:** According to the Urban Land Institute, New Construction and Major Renovations impact only 1-2% of the building stock in a typical year. For the larger population of existing buildings, building codes' primary means of improving energy efficiency are through alterations. However, as current codes are formulated, the scope of that impact is generally limited to the scope of the alteration. Code requirements generally apply only to the alterations and not to the energy efficiency of the whole building. This highlights the inability of a jurisdiction's energy code to improve the energy efficiency of its whole building stock.

With its existing buildings chapter and jurisdictional electives, the IgCC provides a unique opportunity to move beyond the limitations of traditional codes. This proposal adds an additional jurisdictional elective that would allow a jurisdiction to set a performance "floor," a minimum performance threshold, for its building stock. This would allow a jurisdiction to make egregious inefficiency a code violation, subject to the standard violation mechanisms already used by jurisdictions. Setting aspirational targets can be complicated because the targets must account for usage variables such as occupancy schedule, occupancy density, etc. However, setting a threshold for the "floor" does not suffer this problem, because it is a level of performance that no building, regardless of how it is being used, should fall below

Setting a minimum performance threshold is not appropriate for every jurisdiction since not every jurisdiction has the authority or the will to do so. Therefore, this proposal utilizes the jurisdictional electives so that it will only apply to those jurisdictions that desire such a provision and can enforce it. Following the precedent of the "zEPI of jurisdictional choice" the actual EUI threshold is left for the jurisdiction to apply, so that the threshold is appropriate for that jurisdiction's building stock and truly represents the very worst performing buildings.

This jurisdictional elective will give the IgCC that national leadership for jurisdictions looking for ways to have their entire building stock contribute to policy goals, not just the new buildings.

Cost Impact: Will not increase the cost of construction

GG314-14:1007.4 (NEW) -EDELSON1044

# **GG 315-14**

**Proponent:** Craig Conner, self, representing self (craig.conner@mac.com)

**Delete without substitution:** 

SECTION 1101 GENERAL

SECTION 1102 ADDITIONS

SECTION 1103
ALTERATIONS TO EXISTING BUILDING SITES

SECTION 1104 CHANGE OF OCCUPANCY

SECTION 1105
HISTORIC BUILDING SITES

**Reason:** The section on existing sites is not useful and unduly complicates the code.

Cost Impact: Will not increase the cost of construction.

**GG 315-14 : CHAPTER 11-CONNER1208** 

# GG316-14

**Proponent:** Richard Miller, representing IAFC FLSS (rmiller@iafc.org)

#### Revise as follows:

**1101.4.1 Existing materials, assemblies, configurations and systems.** Materials and systems already in use on a building site in compliance with the requirements or approvals in effect at the time of their installation shall be permitted to remain in use unless determined by the code official to be dangerous to the environment, life, health or safety. Where such conditions are determined to be dangerous to the environment, life, health or safety, they shall be mitigated or made safe.

Existing buildings and site improvements located within or located closer to protected areas than permitted by Section 402.1 but that are in compliance with the requirements or approvals in effect at the time of their installation shall be permitted to remain in use unless determined by the *code official* to be dangerous to the environment, life, health and safety of the community and the occupants of the building site. Where such conditions are determined to be dangerous to the environment, life, health or safety, they shall be mitigated or made safe.

**Reason:** This existing language sets up a direct conflict with the scope, intent and applicability of the IFC due to a lack of determination, clarity or guidance on the code official's perspective of what may constitute a danger to life, safety or health. "This proposal is approval by the Fire-CAC, but not reviewed by SEHP-CAC"

Cost Impact: Will not increase the cost of construction.

GG316-14:1101.4.1-MILLER551

# **GG317-14** 1101.4.1, 1101.4.2

**Proponent:** Brenda Thompson, Chair, representing Sustainability, Energy and High Performance Code Action Committee (SEHPCAC@iccsafe.org)

#### Revise as follows:

**1101.4.1 Existing materials, assemblies, configurations and systems.** Materials and systems already in use on a building site in compliance with the requirements or approvals in effect at the time of their installation shall be permitted to remain in use unless determined by the *code official* to be unsafe or dangerous to the environment, life, health or safety. Where such conditions are determined to be dangerous to the environment, life, health or safety unsafe, they shall be mitigated or made safe.

Existing buildings and site improvements located within or located closer to protected areas than permitted by Section 402.1 but that are in compliance with the requirements or approvals in effect at the time of their installation shall be permitted to remain in use unless determined by the *code official* to be <u>unsafe or</u> dangerous to the environment, life, health and safety of the community and the occupants of the building site. Where such conditions are determined to be <u>unsafe or</u> dangerous to the environment, life, health or safety, they shall be mitigated or made safe.

**1101.4.2** New and replacement materials, assemblies, configurations and systems. Except as otherwise required or permitted by this code, materials, assemblies, configurations and systems permitted by the applicable code for new construction shall be used. Like materials shall be permitted for repairs and alterations provided no hazard to the environment, life, health or property is created. Hazardous materials shall not be used where the code for new construction would not permit their use at building sites of similar occupancy, purpose and location.

**Reason:** The proposed change resolves a conflict between Sec. 1104.4. and Sec. 102.6, Existing Structures, which states that, "The legal occupancy of any structure existing on the date of adoption of this code shall be permitted to continue without change, except as is specifically covered in this code, the International Building Code, the International Existing Building Code, the International Property Maintenance Code or the International Fire Code, or as is deemed necessary by the code official for the general safety and welfare of building occupants and the public."

The current language of Sec. 1101.4.1 lacks the specificity necessary to correlate with Sec. 102.6.; it gives far too much authority to the code official without providing any guidance on how to use that authority. How is a local code official to decide exactly what "dangerous to the environment" means? Could a code official order the replacement of a dark colored roof covering with a roof covering with better solar reflectance and thermal emittance on the basis of the darker roof being dangerous to the environment because of its increased contribution to global warming? Could a code official order removal of a windmill or turbine for being dangerous to the environment because of its hazard to birds? Could a code official order the removal of all landscaping that was not xeriscaped?

Sec 1104.1.4.2 is similarly murky. Every material is potentially hazardous to some aspect of the environment. The code should specifically identify materials that are not to be used if there is a concern with those materials.

The code cannot tolerate such subjectivity. The IEBC provides definitions of "dangerous" and "unsafe." It is appropriate to refer to the IEBC for those definitions when a code official is considering ordering mitigation of existing conditions.

This proposal was submitted by the ICC Sustainability Energy and High Performance Code Action Committee (SEHPCAC). The SEHPCAC was established by the ICC Board of Directors to pursue opportunities to improve and enhance International Codes with regard to sustainability, energy and high performance as it relates to the built environment included, but not limited to, how these criteria relate to the International Green Construction Code (IgCC) and the International Energy Conservation Code (IECC). This includes both the technical aspects of the codes as well as the code content in terms of scope and application of referenced standards. In 2012 and 2013, the SEHPCAC has held six two-day open meetings and 50 workgroup calls, which included members of the SEHPCAC as well as any interested parties, to discuss and debate proposed changes and public comments. Related SEHPCAC documentation and reports are posted on website http://www.iccsafe.org/cs/SEHPCAC/Pages/default.aspx.

Cost Impact: Will not increase the cost of construction

GG317-14: 1101.4.1-THOMPSON741

# GG318-14

**Proponent:** Barry Greive, Target Corporation, representing Target Corporation (barry.greive@target.com)

#### Revise as follows:

**1103.2** Changes to hardscapes and surface vehicle parking. Where existing hardscapes are altered, the alterations shall comply with the provisions of this code.

#### **Exceptions:**

- 1. Existing hardscapes and vegetation are permitted to be replaced with materials shown in previously *approved* construction documents.
- 2. Where existing vehicle surface parking lots are altered without changing parking space configuration or increasing the number of parking spaces, the altered parking lot shall not be required to comply with Section 407.4.
- 3. <u>Alterations to accessible parking spaces shall not be required to comply with Section 407.4.</u>

**Reason:** For many businesses and also as a jurisdictional requirement if there is a restriping project happening the accessible parking spaces are many times upgraded to meet the new regulations for size and aisle widths, this can change the parking layout and sometimes involves losing a space or two. An owner should not be penalized for making an upgrade for accessibility purposes.

Cost Impact: Will not increase the cost of construction.

GG318-14:1103.2-GREIVE1124

# GG319-14

**Proponent:** Jonathan Siu, City of Seattle, representing City of Seattle Dept of Planning & Development (jon.siu@seattle.gov)

#### Delete and substitute as follows:

1105.1 Historic building sites. The provisions of this code relating to the construction, repair, alteration, addition and restoration of building sites and site improvements, where each individual provision is evaluated separately on its own merit, shall not be mandatory for historic building sites for any of the following conditions:

- Where implementation of that provision would change the visible configuration of building site improvements in a manner that is not in keeping with the building site's historic nature, as determined by the code official, in consultation with the authority having jurisdiction over historic buildings or sites;
- 2. Where compliance with that provision would produce a conflict with a building site function that is fundamental to the historic nature of the building site, as determined by the code official, in consultation with the authority having jurisdiction—over historic buildings or sites; or
- 3. Where such building sites are judged by the *code official* in consultation with the authority having jurisdiction over historic buildings or sites to not constitute a distinct environmental hazard.

Provisions of this code relating to the construction, repair, alteration, addition and restoration of building sites and site improvements shall not be mandatory for historic building sites, provided a report has been submitted to the code official and signed by a registered design professional, or a representative of the State Historic Preservation Office, or the historic preservation authority having jurisdiction, demonstrating compliance with that provision would threaten, degrade or destroy the historic nature of the building site. This section shall not apply where the authority having jurisdiction for environmental safety determines the building site constitutes a distinct environmental hazard.

**Reason:** The intent of this proposal is to align the IgCC with the IECC's provisions regarding historic buildings. A separate but related proposal has been submitted to similarly align Section 1005.

The intent of this section of the IgCC is to require compliance with the code, to the extent feasible, given the historic nature of the building site. The only consideration that could override the needs of historic preservation is if the site is a "distinct environmental hazard."

In the Group B cycle in 2013, the ICC voting membership approved Item CE7-13, as modified by a Public Comment (AMPC), which addressed this same issue. The public comment was put forward by a coalition of representatives of several groups, including the Washington Association of Building Officials Technical Code Development Committee and the American Institute of Architects. This proposal replaces the existing IgCC text with text similar to that approved in CE7-13. This will accomplish the same intent, as far as how the code is applied to historic building sites, and creates consistency between the codes.

One difference between the current IgCC and this proposal is there are three entities that are allowed to substantiate the determination of the impacts of the code requirements on the historic nature of the site. This provides both flexibility and reliability for the reporting requirement. As in CE7-13, the code official receives the report, but the report is created by one of the three entities listed—a registered design professional, someone from the State Historic Preservation Office, or the entity who has authority over historic preservation in the jurisdiction.

In addition, it is likely that another entity, such as the Federal Environmental Protection Agency, will be the agency with the expertise to determine whether the site is a "distinct environment hazard"--it is much less likely that expertise will reside in the code official's office or in that of the historical preservation authority. However, if the code official does have the authority and expertise, the proposed text is broad enough to allow them to make the determination.

Cost Impact: Will increase the cost of construction. Possible extra cost to procure the required report.

GG319-14: 1105.1-SIU1015

### GG 320-14

### Appendix A (New)

**Proponent:** Craig Conner, self, representing self (craig.conner@mac.com); Gary Klein, Affiliated International Management, LLC, representing self (gary@aim4sustainability.com); Hope Medina, representing self (HMedina@coloradocode.net); Terry Cobb, Director of Development Services, Metropolitan Nashville & Davidson County, TN, representing self (terry.cobb@nashville.gov)

#### Add new text as follows:

# APPENDIX A ALTERNATIVE IgCC

The provisions contained in this appendix are not mandatory unless specifically referenced in the adopting ordnance. This appendix is intended to be a standalone green code to be used as an overlay to the International Codes as an alternative to the requirements of Chapters 1 through 12 of this code.

# SCOPE AND ADMINISTRATION

#### PART 1—SCOPE AND APPLICATION

#### SECTION A101 GENERAL

- <u>A101.1 Title.</u> These regulations shall be known as the Green Construction Code of [NAME OF JURISDICTION] hereinafter referred to as "this code."
- A101.2 General. This code is an overlay document to be used in conjunction with the other codes and standards adopted by the jurisdiction. This code is not intended to be used as a standalone construction regulation document and permits are not to be issued under this code.
- A101.3 Scope. The provisions of this code shall apply to the design, construction, addition, alteration, change of occupancy, relocation, replacement, repair, equipment, building site, maintenance, removal and demolition of buildings or structures or appurtenances connected or attached to such buildings or structures. Occupancy classifications shall be determined in accordance with the International Building Code<sup>®</sup> (IBC<sup>®</sup>).

### **Exceptions:**

- 1. Equipment or systems used primarily for industrial processes or manufacturing.
- 2. Temporary structures approved under Section 3103 of the International Building Code.
- Detached one- and two-family dwellings and multiple single-family dwellings
   (townhouses) as well as Group R-2, R-3 and R-4 buildings three stories or less in height above grade plane.
- <u>A101.3.1 Alternate compliance.</u> Compliance with ASHRAE 189.1 shall be an alternative to compliance with the provisions of this code.
- <u>A101.4 Other provisions of this code.</u> Chapters and provisions of this code other than this appendix shall not apply unless specifically adopted.
- A101.5 Intent. This code is intended to safeguard the environment, public health, safety and general welfare through the establishment of requirements to reduce the negative impacts and increase the positive impacts of the built environment on the natural environment and building occupants. This code is not intended to abridge or supersede safety, health or environmental requirements under other codes or ordinances.

#### SECTION A102 APPLICABILITY

- A102.1 Code conflicts. Where there is a conflict between a general requirement and a specific requirement of this code, the specific requirement shall be applicable. Where, in any specific case, different sections of the code specify different materials, methods of construction or other requirements, the most restrictive shall govern.
- <u>A102.2 Other laws.</u> The provisions of this code shall not nullify the provisions of local, state or federal law.
- <u>A102.3 Application of references.</u> References to section numbers, or to provisions not specifically identified by number, shall be construed to refer to such sections or provisions of this code.
- A102.4 Referenced codes and standards. The following codes shall be considered part of the requirements of this code: the International Building Code® (IBC®), the International Code Council Performance Code® (ICCPC®), the International Energy Conservation Code® (IECC®), the International Existing Building Code® (IEBC®), the International Fire Code® (IFC®), the International Fuel Gas Code® (IFGC®), the International Mechanical Code® (IMC®), the International Plumbing Code® (IPC®), International Property Maintenance Code® (IPMC®), and the International Residential Code® (IRC®).
- A102.4.1 Conflicting provisions. Where the extent of the reference to a referenced code or standard includes subject matter that is within the scope of this code or the International Codes listed in Section A102.4, the provisions of this code or the International Codes listed in Section A102.4 shall take precedence over the provisions in the referenced code or standard.
- A102.5 Partial invalidity. In the event that a part or provision of this code is held to be illegal or void, this shall not have the effect of making other parts or provisions of this code void or illegal.
- A102.6 Existing structures. The legal occupancy of a structure existing on the date of adoption of this code shall continue without change, except as is specifically covered in this code, the International Building Code, the International Existing Building Code, the International Property

  Maintenance Code or the International Fire Code, or as is deemed necessary by the code official for the general safety and welfare of building occupants and the public.
- A102.7 Mixed occupancy buildings. In mixed occupancy buildings, each portion of a building shall comply with the specific requirements of this code applicable to each specific occupancy.

#### PART 2 – ADMINISTRATION AND ENFORCEMENT

# SECTION A103 DUTIES AND POWERS OF THE CODE OFFICIAL

- A103.1 General. The code official established in the International *Building Code* is hereby authorized and directed to enforce the provisions of this code. The code official shall have the authority to render interpretations of this code and to adopt policies and procedures in order to clarify the application of its provisions and how this code relates to other applicable codes and ordinances. Such interpretations, policies and procedures shall be in compliance with the intent and purpose of this code and other applicable codes and ordinances. Such policies and procedures shall not have the effect of waiving requirements specifically provided for in this code or other applicable codes and ordinances.
- A103.2 Applications and permits. The code official shall enforce compliance with the provisions of this code as part of the enforcement of other applicable codes and regulations, including the referenced codes listed in Section A102.4.
- A103.3 Notices and orders. The code official shall issue all necessary notices or orders to ensure compliance with this code.

A103.4 Inspections. The code official shall make inspections, as required, to determine code compliance, or the code official shall have the authority to accept reports of inspection by approved agencies or individuals. The code official is authorized to engage such expert opinion as deemed necessary to report on unusual technical issues that arise, subject to the approval of the appointing authority.

# SECTION A104 CONSTRUCTION DOCUMENTS

<u>A104.1 Information on construction documents</u>. <u>The content and format of construction documents</u> shall comply with the International *Building Code*.

### SECTION A105 APPROVAL

- A105.1 General. This code is not intended to prevent the use of any material, method of construction, design, system, or innovative approach not specifically prescribed herein, provided that such construction, design, system or innovative approach has been approved by the code official as meeting the intent of this code and all other applicable laws, codes and ordinances.
- <u>A105.2 Approved materials and equipment.</u> Materials, equipment, devices and innovative approaches approved by the code official shall be constructed, installed and maintained in accordance with such approval.
- A105.2.1 Used materials, products and equipment. Used materials, products and equipment shall meet the requirements of this code for new materials.

  The reuse of used equipment and devices shall be subject to the approval of the code official.
- A105.3 Modifications. Wherever there are practical difficulties involved in carrying out the provisions of this code, the code official shall have the authority to grant modifications for individual cases, upon application of the owner or owner's representative, provided the code official shall first find that special individual reason makes the strict letter of this code impractical and that the modification is in compliance with the intent and purpose of this code and that such modification does not lessen the minimum requirements of this code. The details of granting modifications shall be recorded and entered in the files of the department.
- A105.4 Alternative materials and methods. The provisions of this code are not intended to prevent the installation of any material or to prohibit any design, innovative approach, or method of construction not specifically prescribed by this code, provided that any such alternative has been approved. An alternative material, design, innovative approach or method of construction shall be reviewed and approved where the code official finds that the proposed design is satisfactory and complies with the intent of the provisions of this code, and that the material, design, method or work offered is, for the purpose intended, at least the equivalent of that prescribed in this code. The details of granting the use of alternative materials, designs, innovative approach and methods of construction shall be recorded and entered in the files of the department.
- A105.4.1 Research reports. Supporting data, where necessary to assist in the approval of materials or assemblies not specifically provided for in this code, shall consist of valid research reports from approved sources.
- A105.4.2 Tests. Wherever there is insufficient evidence of compliance with the provisions of this code, or evidence that a material or method does not conform to the requirements of this code, or in order to substantiate claims for alternative materials or methods, the code official shall have the authority to require tests as evidence of compliance to be made at no expense to the jurisdiction. Test methods shall be as specified in this code or by other recognized test standards. In the absence of recognized and accepted test methods, the code official shall approve the testing procedures. Tests shall be performed by an approved agency. Reports of such tests shall be retained by the code official for the period required for retention of public records.
- A105.5 Compliance materials. The code official shall have the authority to approve specific

computer software, worksheets, compliance manuals and other similar materials that meet the intent of this code.

<u>A105.6 Approved programs.</u> The code official or other authority having jurisdiction shall have the authority to deem a national, state or local program to meet or exceed this code. Buildings approved in writing by such a program shall be considered to be in compliance with this code.

A105.6.1 Specific approval. The code official shall have the authority to approve programs or compliance tools for a specified application, limited scope or specific locale. For example, a specific approval shall be permitted to apply to a specific section or chapter of this code.

### SECTION A106 PERMITS

A106.1 Required. An owner or owner's authorized agent who intends to construct, enlarge, alter, repair, move, demolish, or change the occupancy of a building or structure, or to erect, install, enlarge, alter, repair, remove, convert or replace any energy, electrical, gas, mechanical or plumbing system, the installation of which is regulated by this code, or to cause any such work to be done, shall first make application to the code official and obtain the required permit under the applicable code or regulation relevant to the intended work. Separate permits shall not be issued under this code. Exemptions from permit requirements shall not be deemed to grant authorization for work to be done in any manner in violation of the provisions of this code or other laws, codes or ordinances of this jurisdiction.

### SECTION A107 FEES

<u>A107.1 Fees.</u> Fees for permits shall be paid as required, in accordance with the schedule as established by the applicable governing authority for the intended work prescribed in an application.

### SECTION A108 BOARD OF APPEALS

A108.1 General. Appeals of orders, decisions or determinations made by the code official relative to the application and interpretation of this code shall be made to the Board of Appeals created under the applicable International Code®.

A108.2 Limitations on authority. An application for appeal shall be based on a claim that the true intent of this code or the rules legally adopted there under have been incorrectly interpreted, the provisions of this code do not fully apply or an equivalent or better form of construction is proposed. The board shall have no authority to waive requirements of this code.

A108.3 Qualifications. The members of the board of appeals related to interpretation of this code shall be qualified by experience and training in the matters covered by this code and shall not be employees of the jurisdiction.

### SECTION A109 CERTIFICATE OF OCCUPANCY

A109.1 Violations. Issuance of a certificate of occupancy shall not be construed as an approval of a violation of the provisions of this code or of other ordinances of the jurisdiction.

### SECTION A200 DEFINITIONS

### **SECTION A201 GENERAL**

**A201.1 Scope.** Unless otherwise expressly stated, the following words and terms shall, for the purposes of this code, have the meanings shown in this section.

<u>A201.2 Interchangeability.</u> Words used in the present tense shall include the future; words stated in the masculine gender shall include the feminine and neuter; the singular number shall include the plural and the plural, the singular.

A201.3 Terms defined in other codes. International Energy Conservation Code. (IECC.), International Fire Code. (IFC.), International Fuel Gas Code. (IFGC.), International Mechanical Code. (IMC.), International Plumbing Code. (IPC.) or International Residential Code. (IRC.), such terms shall have the meanings ascribed to them as in those codes.

A201.4 Terms not defined. Where terms are not defined through the methods authorized by this section, such terms shall have ordinarily accepted meanings such as the context implies.

### SECTION A202 DEFINITIONS

**ENVIRONMENTAL PRODUCT DECLARATION.** A report for a product or material based on a product's life cycle and other information relevant to its environmental impact.

RENEWABLE ENERGY CREDIT. The property rights to the environmental, social, and other nonpower qualities of renewable electricity generation. A renewable energy credit is sold separately from the electricity associated with a renewable energy source.

PREFERRED PLANT SPECIES. Species of trees, grasses, shrubs and other plants that are recognized by the jurisdiction as being preferred for use, or a specific use, within the jurisdiction based on considerations such as water use, drought tolerance, fire, shade, cooling effect and usefulness in specific applications. The species shall be native species, adapted species, or species that are otherwise judged beneficial by a jurisdiction.

# SECTION A300 SITE DEVELOPMENT AND LAND USE

### SECTION A301 GENERAL

A301.1 Scope and intent. This section provides requirements for the development and maintenance of buildings and building sites to minimize negative environmental impacts and to protect, restore and enhance the natural features and environmental quality of the site.

# SECTION A302 PRESERVATION OF NATURAL RESOURCES

A302.1 Protected areas. Agricultural lands, flood hazard areas, conservation areas, greenfields, brownfields, sites adjacent to surface water bodies and wetlands. Construction documents shall show the location of the protected areas on, or adjacent to the building site. Construction documents shall show the required buffer zones around protected areas.

A302.2 Vegetation and soil protection. Construction documents shall identify existing vegetation and soils located on a building site that are to be preserved and protected. Protected areas and plants with undisturbed soils shall be provided with a physical barrier, such as temporary fencing or other physical barrier. Perimeters around trees shall be identified as a circle with a radius of not less than 1 foot (305 mm) for every inch (25.4 mm) of tree diameter, with a minimum radius of 5 feet (1524 mm). Perimeters around shrubs shall be not less than twice the radius of the shrub.

**Exception:** Approved alternative perimeters appropriate to the location and the species of the trees and shrubs shall not be prohibited.

<u>A302.3 Topsoil protection.</u> <u>Topsoil that potentially could be damaged by construction activities or equipment shall be removed from areas to be disturbed and stockpiled for future reuse on the <u>building site</u> or other <u>approved</u> location. <u>Topsoil stockpiles</u> shall be protected throughout the project with soil stabilization measures to prevent erosion or compaction.</u>

A302.4 Soil reuse and restoration. Soils that are being placed or replaced on a building site shall be prepared, amended and placed in a manner that establishes or restores the ability of the soil to support the vegetation that has been protected and that will be planted.

A302.5 Pervious and permeable pavement. Pervious and permeable pavements including open grid paving systems and open-graded aggregate systems shall not be prohibited where these *hardscapes* do not interfere with fire and emergency apparatus or vehicle or personnel access and egress, utilities, or telecommunications lines. Aggregate used in the base shall be of uniform size. The percolation rate of the pavement and the base shall not be less than 1.25 gallons per hour per square foot (100 L/min x m<sup>2</sup>).

<u>A302.6 Stormwater</u>. Stormwater management for the building *site or* complex of building sites *within* the development shall address the potential increase in runoff that would occur resulting from construction and shall either:

- 1. Manage rainfall on-site to retain, use or infiltrate at a minimum, the volume of a single storm which is equal to the *95th percentile rainfall event*; or
- 2. Improve, maintain or restore the pre-development stable, runoff hydrology of the site in an approved manner. Runoff rate and volume shall not exceed predevelopment rates.

<u>A302.6.1 Rainwater catchment.</u> Where allowed by the jurisdiction, rainwater catchment shall be permitted to be used as part of stormwater management.

A302.6.2 Site infiltration. Infiltration into the site or development shall not be required to be used as part of stormwater management. Site infiltration shall include drainage of impermeable surfaces onto vegetated areas or permeable hardscapes.

<u>A302.6.3 Adjoining lots.</u> The stormwater management system shall not cause increased erosion or other drainage related damage to adjoining *lots* or public property.

**A302.7 Plant selection**. Plants selected for use on the building site shall comply with the following:

- 1. To the extent defined by the jurisdiction, *preferred plant species* shall be used in accordance with the guidelines established by the jurisdiction.
- 2. Invasive plant species, as defined by the jurisdiction, shall not be permitted.
  Existing invasive plant species on the site shall be contained or removed based on either the jurisdiction's recommendations or guidance by a qualified professional.

# SECTION A303 BUILDING SITE WASTE MANAGEMENT.

<u>A303.1 Building site waste management.</u> Land-clearing debris shall be reused or otherwise diverted from landfills and other forms of disposal. Land-clearing debris includes rock, trees, stumps and associated vegetation. Storage of site waste shall be in compliance with the combustible waste material requirements of Section 304 of the *International Fire Code*.

Exception: Compliance with Section 303 shall not be required where it is in conflict with jurisdictional, state or Federal regulation; or where deemed impractical by the code official.

### SECTION A304 BICYCLES

A304.1 Walkways and bicycle paths. Walkways and bicycle paths shall connect to existing paths or sidewalks, and shall be designed to connect to planned future paths. Walkways and bicycle paths shall be designed to support stormwater management. Walkways and bicycle paths shall not interfere with fire and emergency apparatus, vehicle or personnel access.

A304.2 Bicycle parking. Bicycle parking shall comply with Sections A304.2.1 through A304.2.3.

A304.2.1 Number of spaces. The minimum number of bicycle parking spaces shall be one per hundred occupant load, and not less than four bicycle parking spaces shall be provided. Occupant load shall be determined based upon Section 1004 of the International Building Code. Accessory occupancy areas shall be included in the calculation of primary occupancy area.

### **Exceptions:**

- 1. Bicycle parking shall not be required where the conditioned space is less than 2,000 square feet (232 m2).
- Subject to the approval of the code official, the number of bicycle parking spaces shall be permitted to be reduced due to building site characteristics including, but not limited to, isolation from other development.
- 3. Bicycle parking shall not be required for Group R occupancies.

Combining bicycle parking spaces for multiple buildings shall not be prohibited, provided that the spaces are sufficient for the combined occupant load of the buildings.

### A304.2.2 Description of spaces. Bicycle parking spaces shall comply with the following:

- 1. Shall have an area of not less than 18 inches (457 mm) by 60 inches (1524 mm) per bicycle;
- 2. Shall be provided with a rack or other facility for locking or securing each bicycle.

A304.2.3 Location of spaces. The location of bicycle parking shall be designated on the site plan.

Bicycle parking shall comply with the following:

- 1. Bicycle parking spaces shall be located indoors or outdoors within 100 feet of the main entrance to the building.
- 2. Bicycle parking spaces shall be located at the same grade as the sidewalk, or at a location accessed by a ramp or an accessible route.
- 3. Bicycle parking spaces shall be visible from the main entrance to the building or directional signage shall be provided at the main entrance indicating the location of such parking spaces.
- 4. Bicycle parking spaces shall not occupy vehicle parking spaces required by local zoning ordinances and those accessible parking spaces required by the International Building Code.

## SECTION A400 MATERIAL RESOURCE CONSERVATION AND EFFICIENCY

### SECTION A401 GENERAL

<u>A401.1 Scope.</u> The provisions of this section shall govern matters related to building material conservation, resource efficiency and environmental performance.

# SECTION A402 CONSTRUCTION WASTE MANAGEMENT

<u>A402.1 Waste amount.</u> Construction waste shall meet one of the following criteria for non-hazardous waste:

- Construction waste sent to disposal shall not exceed 3 lb/square foot of gross floor area.
   The materials sent to disposal shall be documented.
- 2. Not less than fifty percent of the waste shall be diverted from disposal by reuse, recycle, salvage or sale. The fifty percent shall be determined by weight or volume, but not both. Both the materials diverted from disposal and the materials sent to disposal shall be documented.

A402.1.1 Waste management plan. A plan for reuse, recycle, salvage, donation or sale by type of

materials shall be included with construction documents. The approved plan shall include the intended disposition of construction waste materials. Waste materials shall be sorted on site or stored on site for sorting at another location.

- A402.1.2 Waste not covered. For the purpose of this section, construction and waste materials shall not include land clearing debris, excavated soils and fill and base materials such as, but not limited to, topsoil, sand and gravel. Hazardous waste shall be handled in accordance with laws, rules and ordinances applicable in the jurisdiction.
- <u>A402.1.3 Waste storage.</u> Storage of construction waste shall be in compliance with the combustible waste material requirements of Section 304 of the International *Fire Code*.
- <u>A402.1.4 Hazardous waste.</u> <u>Hazardous waste shall be handled in accordance with laws, rules and ordinances applicable in the *jurisdiction*.</u>

### SECTION A403 BUILDING MATERIAL AND PRODUCT ENVIRONMENTAL DECLARATION

A403.1 Building material and product environmental declaration. Not less than 10 different permanently installed materials or products shall include an Environmental Product Declaration. The Environmental Product Declaration shall be based on externally verified data. The Environmental Product Declaration shall be certified by an approved agency or third party in accordance with CAN/CSA-ISO 14025 and ISO 21930.

**Exception:** Buildings with an area of less than 10,000 square feet.

### SECTION A500 ENERGY EFFICIENCY

### SECTION A501 GENERAL

- <u>A501.1 Scope.</u> The provisions of this section regulate the design, construction, commissioning, and operation of buildings and their associated building sites for the effective use of energy.
- <u>A501.2 Intent.</u> This section is intended to provide flexibility to allow the use of innovative approaches and techniques to achieve the effective use of energy.
- <u>A501.3 Application.</u> Buildings shall be designed and constructed in accordance with the International <u>Energy Conservation Code.</u>

# SECTION A600 WATER CONSERVATION AND EFFICIENCY

### SECTION A601 GENERAL

<u>A601.1 Scope.</u> The provisions of this section shall govern the means of conserving water, protecting water quality, and providing for safe water consumption.

### SECTION A602 FIXTURES, FITTINGS, EQUIPMENT AND APPLIANCES

<u>A602.1 Fitting and fixture consumption.</u> Plumbing fixtures and fixture fittings shall comply with the maximum flow rates specified in Table A602.1.

**Exceptions:** The following fixtures and devices shall not be required to comply with the reduced flow rates in Table A602.1:

1. Service sinks, bath valves, pot fillers, laboratory faucets, utility faucets, and

other fittings designated primarily for filling operations.

2. Fixtures, fittings, and devices whose primary purpose is safety.

TABLE A602.1
MAXIMUM FLOW RATES AND FLUSH VOLUMES

FIXTURE OR FIXTURE FITTING TYPE	MAXIMUM FLOW RATE OR FLUSH VOLUME
<u>Showerhead</u> <sup>a</sup>	<u>2.0 gpm</u>
Lavatory faucet and bar sink-private	<u>1.6 gpm</u>
Lavatory faucet-public (metering)	<u>0.25 gpc</u> ⁵
Lavatory faucet-public (non-metering)	<u>0.5 gpm</u>
Kitchen faucet-private	<u>2.2 gpm</u>
Kitchen and bar sink faucets in other than dwelling units	<u>2.2 gpm</u>
and guest rooms	
<u>Urinal</u>	0.5 gpf or nonwater urinal
Water closet	<u>1.28 gpf<sup>c.d</sup></u>
Prerinse Spray Valves	<u>1.3 gpm</u>
<u>Drinking Fountains (manual)</u>	<u>0.7 gpm</u>
<u>Drinking Fountains (metered)</u>	<u>0.25 gpc<sup>b</sup></u>

- a. Includes hand showers, body sprays, rainfall panels and jets.
- b. Gallons per cycle.
- c. Dual flush water closets in public bathrooms shall have a maximum full flush of 1.28.
- d. The flush volume for water closets that are located at least 30 feet upstream of other drain line connections or fixtures and having less than 1.5 fixture units upstream of the water closet's connection to the drain line shall be not more than 1.6 gpf.

A602.1.1 Showerhead compensating valves. Showerhead(s) shall be supplied by automatic compensating valves that comply with ASSE 1016 or ASME A112.18.1/CSA B125.1 and are designed to function at the flow rate of the showerheads being used.

A602.2 Multiple water outlet showers. For showers with multiple water outlets, the maximum shower flow rate shall apply to the combined flow of all water outlets that are capable of being operated simultaneously. The combined flow rate shall include, but shall not be limited to, hand showers, rain systems, waterfalls, body sprays, and jets. Multiple water outlet showers shall comply with at least one of the following flow rate limits:

- 1. Shower compartment 2.0 gpm, or 2.0 gpm per 2600 in 2 Of shower compartment floor area.
- 2. Gang shower 2.0 gpm per shower position
- 3. Shower compartment complying with Chapter 11 of the International *Building Code -* 4.0 gpm or 4.0 gpm / 2600 in 2 of shower compartment floor area.

A602.3 Combination tub and shower valves. Tub spout leakage from combination tub and shower valves that occurs where the outlet flow is diverted to the shower shall be not more than 0.1 gpm, measured in accordance with ASME A112.18.1/CSA B125.1.

<u>A602.4 Nonwater urinal connection.</u> The fixture drain for nonwater urinals shall connect to a branch drain that serves one or more lavatories, water closets or water-using urinals that discharge upstream of nonwater urinals.

A602.5 Trap priming water. Trap primers that allow continuous water flow shall be prohibited. Trap primers shall use not more than 30 gallons per year per trap.

<u>A602.5.1 Trap primer filtration.</u> *Non-potable* water utilized by pressurized trap primer devices shall be filtered by a 100 micron or finer filter.

A602.6 Appliances and other equipment. Appliances and equipment specified and present at the time of final inspection shall be in compliance with the requirements of Section A602.6.1 through A602.6.

A602.6.1 Once-through cooling for appliances and equipment. Once-through or single-pass cooling shall be prohibited.

A602.6.2 Clothes washers. Clothes washers rated with a water factor shall have a water factor of not

more than 6.0. Clothes washers rated with a modified energy factor shall have a modified energy factor of not less than 2.0.

A602.6.3.1 Dipper Wells. The water supply to a dipper well shall have a shutoff valve and flow control valve. The flow shall not exceed 1 gpm (3.78 lpm) at a supply pressure of 60 psi (413.7 kPa).

A602.6.3.2 Food waste disposal. The disposal of food wastes that are collected as part of preparing ware for washing shall be accomplished by one or more of the following:

- 1. A food strainer (scrapper) basket that is emptied into a trash or compost.
- 2. A garbage grinder where the water flow into the food waste disposer is controlled by a load sensing device such that the water flow does not exceed 1 gpm under no-load operating conditions and 8 gpm under full-load operating conditions.
- 3. A pulper or mechanical strainer that uses not more than 2 gpm.

A602.6.3.3 Pre-rinse spray heads. Food service pre-rinse spray heads shall have a maximum flow rate in accordance with Table A602.1 and shall shut off automatically when released.

A602.6.3.4 Hand washing faucets. Faucets for hand washing sinks in food service preparation and serving areas shall be of the self-closing type.

### SECTION A700 INDOOR ENVIRONMENTAL QUALITY

# SECTION A701 GENERAL

<u>A701.1 Scope.</u> The provisions of this chapter shall govern the impact of the interior environment on human health and well-being.

# AT02 AIR CIRCULATION SYSTEM

- A702.1 Air circulation requirements. Air circulation systems shall meet the requirements of Sections A702.2 through A702.5.
- A702.2 Duct protection during construction. Duct and other air distribution component openings shall be covered with tape, plastic, sheet metal or other approved method from the time of rough-in installation until startup of the heating and cooling equipment. Dust and debris shall be cleaned from duct openings prior to building occupancy.
- A702.3 Sealed air handler. Air handlers with a flow rate of less than 3000 cfm shall have a manufacturer's designation of air leakage. The air handler air leakage shall be not more than 2 percent of the design air flow rate when tested in accordance with ASHRAE 193.
- <u>A702.4 Air handling system access.</u> Air handlers, air filters, fans, coils and condensate pans shall be provided with access for purposes of cleaning, *repair*, and replacement.

A702.5 Filters. Filters for air-conditioning systems that serve occupied spaces shall be rated at MERV 11 or higher, in accordance with ASHRAE Standard 52.2, and system equipment shall be designed to be compatible. The air-handling system design shall account for pressure drop across the filter. The pressure drop across clean MERV 11 filters shall be not greater than 0.45 in. w.c. at 500 FPM (412 Pa at 2.54 m/s) filter face velocity. Filter performance shall be shown on the filter manufacturer's data sheet.

# SPECIFIC INDOOR AIR QUALITY MEASURES

<u>A703.1 Fireplaces and appliances.</u> Where located within *buildings, fireplaces*, solid fuel-burning appliances, vented decorative gas appliances, vented gas *fireplace* heaters and decorative gas

<u>appliances for installation in *fireplaces* shall comply with Sections A703.1.1 through A703.1.3.</u>

<u>Unvented room heaters and unvented decorative appliances, including alcohol burning appliances, shall be prohibited.</u>

A703.1.1 Venting and combustion air. Fireplaces and fuel-burning appliances shall be vented to the outdoors and shall be provided with combustion air from the outdoors in accordance with the International Mechanical Code and the International Fuel Gas Code. Solid-fuel-burning fireplaces shall be provided with combustion air directly from the outdoors and shall be provided with a means to tightly close off the chimney flue and combustion air outlets when the fireplace is not in use.

A703.3 Wood-fired appliances. Wood stoves and wood-burning fireplace inserts shall be listed.

A703.4 Biomass appliances. Biomass fireplaces, stoves and inserts shall be *listed* and labeled in accordance with ASTM E1509 or UL 1482. Biomass furnaces shall be *listed* and labeled in accordance with CSA B366.1 or UL391. Biomass boilers shall be *listed* and labeled in accordance with CSA B366.1 or UL 2523.

# SECTION A800 REFERENCED STANDARDS

#### **ASHRAE**

193-2010 Method of Test for Determining the Air Tightness of HVAC Equipment

#### **CSA**

CAN/CSA-ISO 14025:07(R2012) Environmental Labels and Declarations - Type III Environmental

Declarations - Principles and Procedures (Adopted ISO
14025:2006, first edition, 2006-07-01)

#### ISO

<u>21930:2007 – Sustainability in building construction – Environmental declaration of building products</u>

### UL

391-2006 Solid-fuel and Combination-fuel Central and Supplementary Furnaces-with Revisions through March 2010

All other standards referenced by this Appendix are identified in the Referenced Standards chapter of the 2012 IgCC.

Reason: This "Alternative IgCC" is intended to be a standalone, usable green code. It provides an option that some will find more practical

The addition of the full IgCC, or even trying to decide what part of the existing IgCC to start with, is daunting. The Alternative IgCC can answer requests from top elected and appointed officials for "green", where the city councils and elected officials want to become green, preferably now. These may be jurisdictions that have adopted a stringent energy code, but perhaps are not really enforcing it. The price of complexity and ambiguity in the code is a lack of compliance. If there is no compliance, there is no impact. Simple works.

Most Building Departments are understaffed and underfunded and don't have the resources to enforce a complicated green code. The Alternative IgCC is a place to start for some, and an end point for others. It is intended to be achievable in a typical jurisdiction without a major training and staffing effort. The Alternative IgCC is intended to be usable for all the buildings, including small buildings in small jurisdictions. Green experts may understand the IgCC, but most building officials don't have time to study and understand the entire IGCC as it currently exists.

Ratings, complexity, and new and initially untested requirements belong in rating systems, not codes. LEED is a leading edge program. The IgCC is not LEED. The IgCC and LEED have different roles and are not mutually exclusive.

Let's be honest...the IGCC is seeing very little adoption and, therefore, use. When adopted by a jurisdiction, it is often limited in what it applies to, perhaps to a list of options, is made "voluntary", or is applied only to the jurisdiction's buildings. For a specific example, Dallas adopted the IgCC as a code and deleted five entire chapters, including the entire energy chapter. Dallas deleted Chapters 2 (definitions), 6 (energy), 9 (commissioning), 10 (existing buildings) and 11 (existing sites). Dallas also deleted parts of Chapters 4 (site), 5 (materials), and 8 (indoor environment). This Alternative IgCC is very similar to what Dallas did. (An overview of what Dallas did is at http://www.dallascityhall.com/building\_inspection/pdf/Overview.pdf.) To have a chance of broad use we need a much more usable green code.

The order of this Alternative IgCC follows roughly that of the IgCC. Parts are deleted, clarified and/or condensed. An overview follows. Note that section numbers starting with "A" are the new Alternative IgCC. Section numbers without the "A" are the existing IgCC.

Section A100 - Scope and Administration (existing Chapter 1).

Much of what is in the existing Chapter 1 is retained in the new Section 100. The changes clarify and simplify the code. -- Choice of IgCC or ASHRAE 189.1 (new A101.3.1). The choice between the IgCC and ASHRAE 189.1 is fundamental to the IgCC. However the existing IgCC makes it hard to even find that choice. The existing ASHRAE 189.1 reference is spread over two chapters; as item #4 of section 101.3's exceptions and in section 301.1.1. The proposed section (new A101.3.1) places it in one sentence on the first page.

--Residential text is removed. The IgCC is fundamentally a commercial code. The existing IgCC spreads the residential option into Section 101.3 in exception #1's three subparts, Section 302.1 item #1 and Table 302.1's first three rows. The confusing residential option is removed. Jurisdictions can still adopt the ICC 700 National Green Building Standard or another program for residential construction as a separate action. The exception for residential buildings uses the IECC definition of residential buildings (new A101.3 item #3).

- -- IgCC provisions outside the Alternative IgCC must be specifically adopted (new A101.4). This allows a jurisdiction to add back provisions, if desired. "Provisions shall not apply unless specifically adopted" is handled like the existing section 101.4 that states that IgCC appendices apply only if specifically adopted.
- -- Remove redundant sentence. The last sentences in existing sections 101.2 and 101.5 are identical. This proposal leaves the sentence only in section A101.5.
- --Most restrictive governs (new A102.1, existing 102.1). Where code sections have different requirements the existing Section 102.1 says "the most practical requirement" shall govern. Who decides the practicality and how? Is that term used in any other code? The new section specifies "the most restrictive" shall govern, matching the language of Section 102.1 of the IBC. The term "most restrictive" is easier to enforce than "most practical requirement".

#### Part 2 - Administration and Enforcement.

--The existing Sections 103 to 109 are retained as in the new A103 to A109. A few editorial changes improve readability.

**Section A200, definitions**, are mentioned below where they apply. Most IgCC terms are not used in the Alternative IgCC or are covered in other I-codes. An overlay code requires that the main I-codes have been adopted, so definitions in other I-codes do not need to be repeated.

The **existing Chapter 3** (jurisdictional requirements, building lifecycle analysis) is not included in the Alternative IgCC. The variety of combinations of jurisdictional requirements encourages differences between jurisdictions, moving away from the I-code principal of "one code".

- --Existing Table 302.1 is removed. Reasons for not including parts of the table, in order of the items in the existing table:
- --Residential items are out of scope. The Alternative IGCC is commercial only. Also, the existing requirements are confusing and spread over two chapters in the IgCC.
- --Zoning requirements are not helpful. The first six options under "Chapter 4" in the existing table are zoning-related, usually handled by a different department, will often conflict with the jurisdiction's existing zoning regulations, and are often set by state or Federal law.
- --High occupancy vehicle parking is unenforceable. Will there be parking lot police to check incoming vehicles, funded by the building department?
- --Parking for "Low-emission, hybrid and electric vehicle" is out of date or undefined. The definition says "EPA Tier 2, California LEV-II, or a minimum of EPA LEV standards". EPA Tier II and California LEV-II have been requirements since 2010. If the IgCC targeted the next levels, it should have referenced EPA and California Tier III, which will also probably be required in the near future. "EPA LEV standards" does not describe a specific standard, nor is such a standard in the IgCC references.
- (See "Implementation Schedule" at http://www.epa.gov/otaq/standards/light-duty/tier2stds.htm and http://www.arb.ca.gov/msprog/levprog/levii/factsht.pdf. Also <a href="http://www.epa.gov/otaq/documents/tier3/420f13018a.pdf">http://www.epa.gov/otaq/documents/tier3/420f13018a.pdf</a>). --zEPI is not the calculation used by the IECC or ASHRAE 189.1 and is inappropriate for an overlay code. Any IgCC energy calculations should be based on the IECC energy calculation.
- --Post construction IAQ and acoustical requirements are excessive and are well beyond what jurisdictions can or will enforce.
- --Existing buildings section/requirement is too complicated. We need to get a code that works for new buildings before taking on existing buildings.
- --Anything post occupancy is removed. It is beyond the scope of the code. If post occupancy requirements are adopted, they should use a separate document.
- --Whole Building Life Cycle Assessment (LCS) is removed (existing section 303). It is complex, vaguely defined, and lacks a minimum or base case. The LCA requires a complex report, but has nothing to compare the report to, no "baseline". How is the code user going to demonstrate that the project has a "20% improvement in environmental performance" without a minimum or base case? The LCA referenced standard, ISO 14044 states in its Section 1 (Scope) "This International Standard is not intended for contractual or regulatory purposes or registration and certification." Section 303 is mentioned only once in the IgCC, as an alternative in 505.1.

### Section A300 - Site Development And Land Use (was Chapter 4)

The Alternative IgCC simplifies most site and land development requirements, and makes them more enforceable. Zoning is not included. Inventories and plans in the Alternative IgCC are eliminated in favor of just stating the requirement(s).

As contrasted to the existing IgCC:

- --Zoning is not in the Alternative IgCC (eliminated most of existing 402.2 through 402.8). Most jurisdictions already have their own zoning requirements. Zoning is not usually handled by the departments that would enforce a green code. --Stormwater management is simplified, but retains many of the existing requirements (new A302.6, existing 403). Storm water management is a key aspect of green site design, limits construction damage, and potentially enhances the environmental quality of the site. Existing rules on storm water run off to adjacent lots are retained (new A302.6.3, existing 403.1.2).
- --Management of soil and vegetation simplifies 3 pages of IgCC (existing 405) into new A302.2 to A302.4.
- --Practical rules for protection of soil, vegetation, and reuse of soil are proposed (new A302.2, A302.3 and A302.4), replacing three pages of IgCC requirements on the same subjects in Section 405.

- --The list of "invasive plant species" and "preferred plant species" is to be provided by the jurisdiction (new A302.7, existing 202, 401.2, 405.2.2, 408.3.2). The existing definitions are not clear enough to define specific plants. The list of preferred plants will usually be more inclusive than just "native" and will likely include plants that are not "native" but are well adapted to the climate. Preferred plants need to be more than just native plants; for example, plants that have adapted well and grasses that don't require extensive watering. A new definition of "preferred plant species" is given.
- --Landscape irrigation and outdoor fountains are not included in the Alternative IGCC (existing 404). Some of this topic is now in the IPC. The existing requirement in the IgCC is also overly complicated; for example, requiring calculation of a "mid summer baseline (existing 404.1.2).
- --Building waste management is simplified (new A303, existing 406). There is no percentage calculation, but exceptions for jurisdictional, state, or Federal regulations; or those deemed impractical by the code official.
- -Shading hardscape is complex and not specific to cooling climates (existing 408.2.1, 408.2.2, 408.2.3) where it is beneficial.
- --Cool roofs are now in the IECC and are not in the Alternative IgCC (existing 408.3). Heat island mitigation (existing Section 404) is best handled in the IECC, where cool roof requirements reside.
- --Pervious and permeable pavement is retained (new A302.5, existing 408.2.4)
- --Bicycle parking requirements are simplified (new A303, existing 407.2, 407.3)
- This removes the distinction between long-term and short-term parking, as the bike parking equipment will be the same. The number of required spaces is based on occupant load, as defined in the IBC, rather than the existing table (existing Table 407.3). The cost of showers and changing facilities required in the existing IgCC is excessive and is removed (existing 407.2).
- --Parking for High Occupancy Vehicles is not enforceable (existing 407.4.1).
- --Parking for "Low-emission, hybrid and electric vehicle" is out of date or undefined.
- --High Occupancy Vehicle parking is not enforceable (existing 407.4.1).
- --Parking for "Low-emission, hybrid and electric vehicle" is out of date or undefined (existing 407.4.1, 407.4.2). See discussion above under Chapter 3.
- --Light pollution control doesn't belong in IgCC (existing 409.1). Examples of inappropriate content includes uplighting, backlighting, and lighting in national parks.

### Section A400 - Material Resource Conservation and Efficiency (was Chapter 5).

The Alternative IgCC has two main material elements, limiting construction waste and providing information on the impacts of products used in the building.

- --Waste management and recycling is somewhat simpler, but retains most content (new A402, existing 503). A plan is specified with simpler code language. Hazardous waste should count as waste. Hazardous waste is counted as waste rather than being exempted by the existing IgCC (existing 503, first sentence). Off-site sorting is specifically recognized, as is often a cost-effective option to manage construction waste. The existing IgCC does not preclude it, but doesn't specifically recognize it.
- --Waste not exceeding 3 lb/ft2 of floor area is a new option (new A402.1 item #1). This option is lower than the average building, but within the range of what is currently seen in the field. The overall goal is to limit waste to a low level. Good design can eliminate much of the waste without having to divert it.
- --Reference to IFC's combustible waste material requirements is added (new A402.2).
- --Requirements for post occupancy recycling storage are vague or unenforceable (existing 504). Storage areas for "recycled materials", post occupancy, lack specific enforceable requirements. In other words, would any storage do, regardless of size or composition? Should one find a bin or shelf and hang a sign that says "put recyclables here"?
- --Provision for used materials is kept but redundant section is removed (new A105.2.1, existing 105.2.1, 505.2.1). Existing section 505.2.1 roughly duplicates existing 105.2.1.
- --Single attribute materials characteristic requirements are eliminated (existing section 505) The requirement to meet one of the product attributes is unnecessary, as the attributes are so common that buildings usually comply without any change, making this section "busy work". The single-attribute requirements are: used, recycled, recyclable, bio-based, and/or indigenous. For example, consider concrete and steel, two common heavy materials. Steel averaged 88% recycled content in 2012 (http://www.recycle-
- steel.org/Recycling%20Resources/~/media/Files/SRI/Releases/003%20Steel%20Recycling%20Rates%20Graphs.pdf). Common steel products, such as rebar, include more than 95% recycled content. Concrete is typically 60% to 75% aggregate. (http://www.cement.org/cement-concrete-basics/how-concrete-is-made) The concrete aggregate, stone and sand, will always be local, certainly well within the 500 mile radius allowed for "indigenous" materials. Many buildings would get to 55% by weight based on the use of steel and concrete alone.
- --Replaced single-attribute options with a requirement for statements on the environmental impacts of products in the building (new A402).

Environmental Product Declarations (EPDs) are emerging as a way to compare the environmental performance of competing products, including a product's impact from its manufacture to ultimate disposal. EPDs encourage manufacturers to reduce their environmental impacts by making it more likely that product buyers will compare competing products based on a broad set of environmental attributes.

Enforcing the new section is simple for the building official. No calculations are required. If there are 10 EPDs for products in the building, the criteria would be met.

- --Redundant section on used materials is eliminated. (existing 505.2.1 roughly duplicates existing105.2.1, new section is A105.2.1.)
- --Lamp section is not included (existing 506). Some IgCC requirements are exceeded by industry voluntary standards http://www.nema.org/Policy/Environmental-Stewardship/Lamps/Pages/CFL-Mercury.aspx Because industry does not mark mercury content of lamps, this is also hard to enforce.
- --Moisture sections are not included in the Alternative IgCC (existing 507 and 502.1.2). The existing sections are not specific enough to enforce this. Moisture is covered better elsewhere in the I-codes.

### Section A500 - Energy (was Chapter 6)

The Alternative IgCC is simply a reference to the IECC. Enforceability of the existing IgCC energy chapter is the largest complaint for those looking at the IgCC. Many code officials and builders want to just use the IECC. Few could read

through the chapter and understand it. Even catching up with all the accumulated changes in the 2015 IECC will be a challenge to some.

--The main calculations in the energy chapter, the zEPI and CO2 emission calculations, are not the same as the IECC or ASHRAE 90.1 (existing 602). This is not an overlay to the IECC. The IECC and ASHRAE 90.1 compare options based on energy cost, but the IgCC does not. The IgCC energy chapter does not have the same scope as the IECC. The IGCC says "The annual energy use shall include all energy used for building functions and its anticipated occupancy" (existing 602.1.2) which includes energy use outside the scope of the IECC. The zEPI is not defined in a usable way, as the zEPI definition says the zEPI is compared to the "average energy performance of buildings relative to a benchmark year". Average of which buildings? Why not compare it to the IECC requirements for the building under consideration? For what benchmark year?

--IgCC calculations are not even in the same units as the IECC or ASHRAE 90.1. The IECC energy calculation is based on limiting energy costs, a concept close to the heart of building owners and operators. Likewise, ASHRAE 90.1 and ASHRAE 189.1 are also based on energy costs. None of the calculations in the IgCC are based on energy costs.

--If jurisdictions want energy savings beyond the IECC, then that level of efficiency should be based on the existing calculation in the IECC. For example, require an additional 5% in energy savings beyond the IECC based on the calculation and scope of the existing IECC. This would take only one sentence and would be understandable by all.
--Many parts of the IGCC energy chapter are already in the IECC. For example, much of the building envelope (existing 605), building mechanical (existing 606), water heating (existing 607) and commissioning (existing 611) sections are in the IECC.

#### Section 600 - Water (was Chapter 7)

Large parts of IgCC's water-related requirements were moved into the IPC this code cycle as part of the Group A changes and therefore do not appear in the Alternative IGCC (existing 706 through 710). These included requirements for graywater, reclaimed water, rainwater and other onsite nonpotable. Those same requirements will likely be removed from Chapter 7 in the IGCC as well.

Comparing the Alternative IgCC to the existing IgCC:

- --Fitting and fixture maximum flow rates and flush volumes are retained (new A602.1, existing 702.1). Table footnotes were rewritten to be more understandable. The showerhead compensating value requirement was moved from a footnote to part of the code body (new A602.1.1, existing Table 702.1 footnote "a"). Flow rate exceptions were added for fixtures where the purpose is safety or filling operations (new A602.1).
- --Text for showers with multiple water outlets was simplified to be more readable and given its own section (new A602.2, existing 702.1 items #1, #2, #3).
- --Some sections were unchanged: combination tube and shower valves (new A602.3, existing 702.2); non-water urinal connection (new A602.4, existing 702.5); dipper wells (new A602.6.3.1, existing 702.12); food service hand washing faucets (new A602.6.3.4, existing 702.11,)
- --References to Energy Star, a non-consensus standard, were replaced with specific technical requirements (new A602.6.2, existing 702.6.1)
- --Options were added for the food waste disposers (new A602.6.3.2, existing 702.16). This added compost, trash, pulper, or mechanical strainer options.
- --Efficient hot and tempered water distribution now exists in the IECC and was removed (existing 702.8).
- --Trap primer requirements were simplified (new A602.5, existing 702.9). A requirement for a trap primer filter was added for non-potable water.
- --Some of the more complicated items were not included in the Alternative IgCC (cooling towers, condensate related requirements, vehicle wash facilities, some equipment in the existing 702 and 703 (xxx), water powered pumps (existing 702.10), exhaust scrubbers (existing 703.8) evaporative cooling (existing 703.9), water treatment devices (existing 704), and water sub metering (existing 705).

### Section 700 - Indoor Environmental Quality (existing Chapter 8)

The Alternative IgCC includes requirements for air movement systems and combustion devices.

- --Ducts are to be protected and cleaned prior to occupancy (new A702.2). This is similar to the IgCC (existing 803.1.1).
- --Adds a requirement that air handlers be sealed (new 702.3) which is the same requirement as in the residential IECC (2012 IECC section R403.2.2.1). This provides a specification for the existing commercial IECC requirement that air handlers be sealed (2012 IECC section C403.2.7). The referenced ASHRAE standard for air handler air tightness is in common use in the industry for air handlers less than 3000 cfm.
- --Retains the requirement that parts of the air moving system be provided with access for cleaning, repair and replacement (new 702.4, existing 802.2).
- --Retains the requirement for a high quality air filter (new A702.5, existing 803.5).
- --Retains the same requirements for fireplace and appliance venting and combustion air (new 703.1, existing 804.1). The only change is the elimination of the non-consensus EPA woodstove standard (existing 804.1.2).
- --Alternative IgCC does not include the extensive VOC requirements (existing 806), energy wasting construction phase air quality requirements (803.1.2, 803.1.3), or acoustics requirements (existing 807).
- --Daylighting requirements reside in the IECC (existing 808). Duplication in the Alternative IGCC would be confusing.

### Existing Chapters 9, 10 and 11 (commissioning, existing buildings, existing sites) are not included in the Alternative IGCC.

--Commissioning. Much of the commissioning for energy is now in the IECC. Post occupancy commissioning elements are outside the scope of the IgCC. Many of the commissioning requirements deal with topics that are not in the Alternative IgCC. Enforcement of other I-codes will effectively provide some of the commissioning elements in the existing Chapter 9. --Existing buildings and existing sites are not included in the Alternative IgCC (existing Chapters 10 and 11). The IgCC needs to get new buildings working prior to adding existing buildings or existing sites.

### Please help us create a usable Alternative IgCC within the IgCC.

Cost Impact: Will not increase the cost of construction.

**Analysis:** This code change proposal addresses the scope and application of the International Green Construction Code. Therefore, the final action taken on this code change proposal will be limited to an advisory recommendation to the ICC Board of Directors who will determine the final disposition of this code change proposal in accordance with Section 1.3 of CP28, which stipulates that the ICC Board of Directors determines the scope of the I-Codes.

GG 320-14: APPENDIX A (NEW)-CONNER1196

### GG321-14

Appendix A

Proponent: Hope Medina, representing self (hmedina@coloradocode.net)

Delete without substitution:

### APPENDIX A PROJECT ELECTIVES

Reason: The IgCC does not need more complexity and variability in the form of project electives. Understanding all of the options in Appendix A adds to the burden of adopting jurisdictions as they try to understand all the options, including the requirement to decide specifically how many electives in each of the five Appendix A tables of options to require (Section A102.2). Where adopted, Appendix A increases the complexity of the IgCC as code staff needs to learn all the 40+ electives. Maintaining the IgCC as a overlay code document is made more difficult by the need to maintain the individual sections in Appendix A as those Appendix A sections reference other parts of the IgCC or other I-codes. Deleting Appendix A helps move towards a more usable IgCC.

Cost Impact: Will not increase the cost of construction.

GG321-14: APPENDIX A- MEDINA1213

### GG322-14

A101.1, A102, A102.1, A103, A103.1, A102.2, A103, Table A103.2, A104, A104.1, A105, A105.2, A106, A106.1, A106.2, A107, A108

**Proponent:** Brenda Thompson, Clark County Development Services, Las Vegas, NV, Chair, ICC Sustainability, Energy & High Performance Building Code Action Committee (SEHPCAC)

#### Revise as follows:

**A101.1 Scope.** The provisions of this appendix are designed to <u>effer encourage and recognize the implementation of environmentally beneficial conservation</u> practices that achieve greater benefit than the minimum requirements of the *International Green Construction Code*.

### SECTION <u>A102</u> A103 DEFINITIONS

PROJECT ELECTIVE. A provision that becomes mandatory and enforceable only where selected by the owner by indication in Table A103.2. The minimum total number of *project electives* that must be selected and complied with as indicated in Section A102.2 and Tables A104, A105, A106, A107 and A108.

## SECTION A103 A102 APPLICABILITY AND CONFORMANCE

<u>A103.1</u> <u>A102.1</u> **General.** Project electives shall be applicable to buildings, structures and building sites constructed under the provisions of this code.

A103.2 Required number of and selection of project electives. The jurisdiction shall indicate the number of project electives required in the blank provided in the row that references Section A102.2 in Tables A104, A105, A106, A107 and A108. Each project constructed in the jurisdiction shall be required to comply with this number of project electives. A total of not less than 3 this number of project electives shall be selected by the owner from Table A103.2 each table. Selected project electives shall be applied as mandatory requirements for the project. Selected project electives shall be communicated to the code official by means of checking the appropriate boxes in the table and providing a copy of the tables, or by inclusion of a list of selected project electives, with the construction documents. A completed copy of Table A103.2 shall be provided to the owner by the jurisdiction at the time of the issuance of the Certificate of Occupancy.

#### Add new table as follows:

# TABLE A103.2 PROJECT ELECTIVES

Section	<u>Description</u>	Owner Selections
A104.1.1 A101.1.2 A101.1.3	Flood hazard area preservation Flood hazard area minimization Flood hazard area, existing building	□Yes □No
A104.2	Wildlife corridor	<u> □Yes □No</u>
A104.3	<u>Infill site</u>	□Yes □No
A104.4	Brownfield site	□Yes □No
A104.5	Site restoration	□Yes □No

A104.6	Mixed use development	□Yes □No
A104.7	Changing and shower facilities	□Yes □No
A104.8	Long term bicycle parking and storage	□Yes □No
A104.9 A104.9.1 A104.9.2 A104.9.3 A104.9.4	Heat island Site hardscape project elective 1 Site hardscape project elective 2 Site hardscape project elective 3 Roof covering project elective	□Yes □No
A105.1	Waste management	<u>□Yes □No</u>
A105.2	Construction waste landfill maximum	<u>□Yes □No</u>
A105.3(1)	Reused, recycled content, recyclable, bio-based and indigenous materials (70%)	<u>□Yes □No</u>
A105.3(2)	Reused, recycled content, recyclable, bio-based and indigenous materials (85%)	□Yes □No
A105.4	Service life plan	□Yes □No
A105.5	Design for deconstruction and building reuse	□Yes □No
A105.6	Existing building reuse	□Yes □No
A105.7	Historic building reuse	□Yes □No
A106.1	Project zEPI is at least 5 points lower than required by Table 302.1  Project zEPI is at least 10 points lower than required by Table 302.1  Project zEPI is at least 15 points lower than required by Table 302.1  Project zEPI is at least 20 points lower than required by Table 302.1  Project zEPI is at least 25 points lower than required by Table 302.1  Project zEPI is at least 30 points lower than required by Table 302.1  Project zEPI is at least 35 points lower than required by Table 302.1  Project zEPI is at least 35 points lower than required by Table 302.1  Project zEPI is at least 40 points lower than required by Table 302.1  Project zEPI is at least 45 points lower than required by Table 302.1	□Yes □No  □Yes □No
	required by Table 302.1  Project zEPI is at least 51 points lower than required by Table 302.1	□Yes □No
A106.2	Mechanical systems project elective	□Yes □No
A106.3	Service Water Heating	□Yes □No
A106.4	<u>Lighting Systems</u>	□Yes □No

A106.5	Passive Design	□Yes □No
A106.6	Renewable Energy Systems - 5 Percent	□Yes □No
A106.6	Renewable Energy Systems - 10 Percent	□Yes □No
A106.6	Renewable Energy Systems - 20 Percent	□Yes □No
A107.2	On-site wastewater treatment	□Yes □No
A107.3	Alternate on-site non-potable water for outdoor hose connections	□Yes □No
A107.4	Alternate on-site non-potable water for plumbing fixture flushing	□Yes □No
A107.5	Automatic fire sprinkler system	□Yes □No
A107.6	Alternate on-site non-potable water to fire pumps	□Yes □No
A107.7	Alternate on-site non-potable water for industrial process makeup water	□Yes □No
A107.8	Alternate on-site non-potable water for cooling tower makeup water	□Yes □No
A107.9	Graywater collection	□Yes □No
A108.2	VOC emissions - flooring	□Yes □No
A108.3	VOC emissions – ceiling systems	□Yes □No
A108.4	VOC emissions- wall systems	□Yes □No
A108.5	Total VOC limit	□Yes □No
A108.6	Views to building exterior	□Yes □No

Delete the following without substitution:

# TABLE A104 SITE PROJECT ELECTIVES

### Revise as follows:

**A104.1 Flood hazard area project elective.** Where Section 402.2.1 is not listed in Table 302.1 as a mandatory requirement, and in specific flood hazard areas if Section 402.2.2 is not a mandatory requirement, projects seeking *flood hazard area project electives* in accordance with Section A102.2 shall comply with one of the *project electives* identified in Sections A104.1.1 through A104.1.3.

Delete the following without substitution:

# TABLE A105 MATERIAL RESOURCE CONSERVATION AND EFFICIENCY

### Revise as follows:

**A105.2 Construction waste landfill maximum project elective.** Projects seeking a construction waste landfill maximum *project elective* in accordance with Table A105 and Section A102.2 shall comply with Section 503.1 except that not more than 4 pounds of construction waste, excluding *hardscape*, per square foot of building area shall be disposed of in a landfill. Building construction waste and *hardscape* waste shall be measured separately.

Delete the following without substitution:

### TABLE A106 ENERGY CONSERVATION AND EFFICIENCY

#### Revise as follows:

**A106.1 zEPI reduction project electives.** *Project electives* for *buildings* pursuing performance-based compliance in accordance with Section 601.3.1 shall be in accordance with the portions of Table <u>A103.2</u> A106.1 that reference Section A106.1, Equation 6-1 and the calculation procedures specified in Section 602.1.2.1.

**A106.2 Mechanical systems project elective.** *Buildings* seeking a mechanical systems project elective in accordance with Sections A102.2 and A106 shall comply with Sections A106.2.1 through A106.2.5.

Delete the following without substitution:

### TABLE A107 WATER RESOURCE CONSERVATION AND EFFICIENCY

## TABLE A108 INDOOR ENVIRONMENTAL QUALITY AND COMFORT

**Reason:** Many of the tables in Appendix A allow jurisdictions to choose to require compliance with a relatively large number of project electives that may be unrealistic and pose hardships for owner and designers.

Where jurisdictions adopt the provisions of Appendix A, they are required to select a minimum number of project electives that must be satisfied on each project from each of the following Tables: A104, A105, A106, A107 and A108. However, the high end of the range of recommended values in many cases is extremely difficult for most projects to comply with. For example, requiring that 10 of the 17 energy related project electives from Table A106 be satisfied would come close to requiring that all buildings in a jurisdiction be net-zero energy buildings. Though that may be an admirable long term goal, it may pose a significant hardship for most projects and create a negative market reaction to the code. This proposal remedies that situation by combining all project electives back into one table, as they were in IgCC Public Versions 1 and 2. The proposal no longer requires jurisdictions to select a value as the number of project electives that must be satisfied on each project. It sets that number at 3 for all projects. This is a relatively minimal value that will not pose a hardship for owners, yet will encourage them to explore and become familiar with the environmentally beneficial practices that project electives encourage. Furthermore, the new table has been structured to show all project electives that have not only been selected by the owner, but also that they have been verified and approved by the code official. This recognizes building performance that exceeds the minimum requirements in the body of the IgCC, and simultaneously encourages the implementation of these practices. The jurisdiction is required to indicate all project electives it has verified and approved in the far right column of the table. The jurisdiction is also required to attach a copy of Table A102 to the Certificate of Occupancy. Thus building owners can advertise the verified high performance attributes of their building, use these attributes to possibly reduce insurance premiums. This further encourages the implementation of project electives, while avoiding the pitfalls inherent in rating systems, virtually all of which are, in reality, poor indicators of building performance.

The following are a few examples of how the current recommended values in the current tables are difficult to comply with:

Section and Table A104 contains 13 project electives related to site development and land use. Table A104 requires that the jurisdiction indicate a number between 0 and 6 as the minimum total number of site related project electives that must be satisfied on each project. Jurisdictions should note that, although the first impulse may be that 6 is not an aggressive number of site related project electives given that 13 are available, few of these electives will actually be available to most projects.

Section A105 contains 7 project electives related to material resource conservation and efficiency. Table A105 requires that the jurisdiction indicate a number between 0 and 4 as the minimum total number of material resource conservation and efficiency related project electives that must be satisfied on each project. Jurisdictions should note that, as 2 of the Section A105 project electives are available only for existing and historic buildings, 4 may be an overly aggressive number of material resource conservation related project electives to expect most buildings to comply with.

Section A106 contains 17 project electives related to material resource conservation and efficiency. Table A106 requires that the jurisdictions indicate a number between 0 and 10 as the minimum total number of material resource conservation and efficiency related project electives that must be satisfied on each project. Jurisdictions should note that 10 electives from this table may be very challenging to implement for most projects.

The definitions were moved forward from Section A103 to Section A102 because the definition of "Project elective" is critical to the understanding of the provisions of this appendix.

Cost Impact: Will not increase the cost of construction.

GG322-14: A101.1-THOMPSON347

### GG323-14 202, A105.4.1

Proponent: Dru Meadows, representing the Green Team, Inc. (dmeadows@thegreenteaminc.com)

Revise as follows:

### A103 DEFINITIONS

**DESIGNLIFE.** The intended service life or the period of time <u>targeted for that</u> a building or its component parts <del>are expected</del> to meet or exceed the performance requirements.

Add new definition as follows:

### A103 DEFINITIONS

REFERENCE SERVICE LIFE. The period of time after installation during which a building or its component parts are expected to meet or exceed the performance requirements.

#### Revise as follows:

**A105.4.1 Plan and components.** The building service life plan (BSLP) shall indicate the intended length in years of the design service life for the building as determined by the building owner or registered design professional, and shall include a maintenance, repair, and replacement schedule for each of the following components. The maintenance, repair and replacement schedule shall be based on manufacturer's reference service life data or other approved sources for the building components. The manufacturer's reference service life data or data from other approved sources shall be included in the documentation.

- 1. Structural elements and concealed materials and assemblies.
- 2. Materials and assemblies where replacement is cost prohibitive or impractical.
- 3. Major materials and assemblies that is replaceable.
- 4. Roof coverings.
- 5. Mechanical, electrical and plumbing equipment and systems.
- 6. Site hardscape.

**Reason:** The definitions for "Design Life" and "Service Life" were approved for inclusion in the 2012 IgCC. The proposed revision to the definition of "Design Life" and the proposed new definition for "Reference Service Life" are intended to coordinate better with the use of these terms by industry professionals. Essentially,

- Design Life: How long you want it to last.
- Service Life: How long it really does last.
- Reference Service Life: How long it should last.

These terms are used in Section A105.4 and need to be included in the definitions.

Cost Impact: Will not increase the cost of construction

GG323-14:202-DESIGN LIFE-MEADOWS687

### GG324-14

### A104, A104.10 (New), A104.10.1 (New), A104.10.2 (New)

**Proponent:** Jack Bailey, One Lux Studio, representing self (jbailey@oneluxstudio.com); Christine Sheppard, representing American Bird Conservancy (csheppard@abcbirds.org); Guy Maxwell, representing Ennead Architects, LLP

#### Revise as follows:

### TABLE A104 SITE PROJECT ELECTIVES

		MINIT NUMBI ELECT REQUIR ELECT SELECT	ER OF TIVES ED AND TIVES
A102.2	The jurisdiction shall indicate a number between and including 0 and up to and including 6 to establish the minimum total number of project electives that must be satisfied.	_	-
A104.1.1 A101.1.2 A101.1.3	Flood hazard area preservation Flood hazard area minimization Flood hazard area, existing building	□Yes	□No
A104.2	Wildlife corridor	□Yes	□No
A104.3	Infill site	□Yes	□No
A104.4	Brownfield site	□Yes	□No
A104.5	Site restoration	□Yes	□No
A104.6	Mixed use development	□Yes	□No
A104.7	Changing and shower facilities	□Yes	□No
A104.8	Long-term bicycle parking and storage	□Yes	□No
A104.9 A104.9.1 A104.9.2 A104.9.3 A104.9.	Heat island Site hardscape project elective 1 Site hardscape project elective 2 Site hardscape project elective 3 Roof covering project elective	□Yes	□No
A104.10	Bird collision deterrence	□Yes	□No

### Add new text as follows:

<u>A104.10 Bird Collision Deterrence.</u> Where projects are intended to qualify for a bird collision deterrence project elective, exterior wall materials shall be selected so that the total building bird collision threat rating shall not exceed 15. The total bird collision threat rating for buildings three stories or less

above grade shall be calculated in accordance with equation A-1.For all other buildings the total bird collision threat rating shall be calculated in accordance with equation A-2.

$\underline{BCTR}_{TB}$	= BCTR <sub>A</sub>	(Equation A-1)
BCTR <sub>TB</sub>	$= [(2 \times BCTR_A) + BCTR_B] / 3$	(Equation A-2)
	:-	
where:		
BCTR <sub>TB</sub>	total building bird collision threat rating	
BCTR <sub>A</sub> =	bird collision threat rating for façade zone A determined in accordance	e with Section
	A104.10.1	
BCTR <sub>B</sub> =	bird collision threat rating for façade zone B determined in accordance	e with Section
<del>_</del>	A104.10.2	

# TABLE A104.10 BIRD COLLISION THREAT FACTORS

Material Type	Threat Factor
Opaque surfaces that do not transmit light	0
Fiberglass panels	<u>0</u>
Insect screens installed not less than 2 inches from exterior surface of fenestration	<u>0</u>
External horizontal louvers spaced not more than 2 inches on center	<u>0</u>
External vertical louvers spaced not more than 4 inches on center	<u>0</u>
Frit pattern: not less than 1/8-inch thickness horizontal opaque lines spaced not more than 2 inches on center	<u>13</u>
Frit pattern: not less than 1/8-inch thickness horizontal opaque lines spaced not more than 1.5 inches on center	<u>9</u>
Frit pattern: not less than 1/8-inch thickness horizontal opaque lines spaced not more than 4 inches on center	<u>22</u>
Frit pattern: not less than 1/4-inch thickness vertical opaque lines spaced not more than 4 inches on center	<u>13</u>
Frit pattern: not less than 1/8-inch thickness horizontal or vertical opaque lines spaced not more than 1/2" on center	<u>8</u>
Frit pattern: not less than 1/8-inch diameter opaque dot array, not less than 20% coverage	<u>41</u>
Frit pattern: not less than 1/8-inch diameter opaque dot array, not less than 40% coverage	<u>34</u>
Frit pattern: not less than 1/4-inch x 1/4" opaque squares spaced not more than 2 inches on center vertically and horizontally	<u>29</u>
Frit pattern: not less than 3/8-inch x 3/8-inch opaque squares spaced not more than 2 inches on center vertically and horizontally	<u>15</u>
All Other	<u>100</u>

A104.10.1 Façade Zone A. Façade zone A shall consist of the first three stories of above grade exterior wall. The bird collision threat rating for façade zone A shall be a weighted average of the individual threat factors for each material used in this façade zone, as determined in accordance with equation A-3.

 $\underline{BCTR}_{A} \Sigma (TF_{1} \times WA_{1}/TA_{A}) + (TF_{2} \times WA_{2}/TA_{A}) + (Equation A-3)$ 

### where:

BCTR<sub>A</sub> = bird collision threat rating for façade zone A

<u>TF<sub>1,2</sub></u> = The threat factor for each material type, as determined in accordance with Table A104.10.

WA<sub>1.2</sub> = The wall area of each material type.

TA<sub>A</sub> = The total above grade wall area for façade zone A.

A104.10.2 Façade Zone B. Façade zone B shall consist of all above grade exterior wall that is not part of façade zone A. The bird collision threat rating for façade zone B shall be a weighted average of the individual threat factors for each material used in this façade zone, determined in accordance with equation A-4.

Reason: Collision with buildings is the single biggest known killer of birds in the United States. Collisions occur in virtually every environment, from urban to rural. The most recent estimate, based on a meta-analysis of data from across the country, is that 635 million birds die each year in collisions with buildings. Biologists consider this to be a significant factor in the decline of populations of wild birds. Birds have intrinsic value but also provide irreplaceable ecological services, including habitat regeneration and pest control

Research has shown that glass located between ground level and treetops is responsible for most collisions. Glass is invisible to both birds and humans, but humans learn to "see" glass, through a combination of experience and contextual cues. Unfortunately, most birds' first encounter with glass is fatal. They collide at full speed when they try to fly to sky, trees or other objects seen through glass or reflected from its surface. Death from collisions is frequently not instantaneous and may occur as a result of internal hemorrhaging days after impact, far away from the original collision site.

Where humans are usually looking in the direction they're moving, birds must also be alert to possible predators coming from behind, so their eyes are on the sides of their heads. They have limited depth perception and poor contrast sensitivity. Patterns placed on glass to alert birds don't cause birds to understand that glass is there – a single decal to them is something they could fly around. To be perceived as a barrier, patterns must treat entire surfaces and preferably be integral to the glass.

For several years the glass industry has been collaborating with wildlife advocates to introduce "bird friendly" glass options, and to finance research into reducing bird collisions. However, far too many buildings are built without considering these products. Research in the U.S. and Austria has shown that effective visual signals should be based on the body size of small songbirds. Birds are reluctant to fly between vertical lines less than 4" apart. They also avoid flying between horizontal lines less than 2" apart. These dimensions are the basis for recommendations for creating bird-friendly fenestration patterns or screen materials. Common patterns have been tested and are represented, with relative "threat factor" scores, in the proposed table. Testing of proposed solutions started in the early 1990's, using field trials which scored the relative number of birds killed or injured by glass with different treatments placed near feeders, and through aviary trials, where birds were presented with the choice of two flight paths, one invisible clear glass, the other modified by a test pattern. A major testing program developed in Austria in 2003 took the concept of the aviary choice trials and expanded it to what is now called "tunnel testing", incorporating a net so that birds are not injured, using large sample sizes of diverse species and controlling factors such as light intensity. This test is now an official standard for bird-friendly glass evaluation in Austria. (See annotated bibliography, including bird tunnel testing protocols, at http://collisions.abcbirds.org/research.html)

The first tunnel in the U.S. was constructed in Pennsylvania in 2009 and has been used both for research and to provide relative threat ratings for commercial materials, including fritted glass, window films, decals, tapes and coatings. These ratings were used in the development of LEED Pilot Credit #55: Reducing Bird Collisions. Minnesota incorporated a bird-friendly design requirement in their Sustainable Building Guidelines, starting in May 2013. San Francisco adopted Bird-safe Building Standards in 2011 and Oakland followed suit in 2013. In 2009, the Toronto City Council passed a motion making parts of the Toronto Green Standard – which includes bird-friendly design and applies to all new construction in the city – mandatory. As of 2013, building owners in Ontario, Canada are held legally responsible for bird deaths caused by collisions with glass.

Glass is a critically important building material, connecting people in a building to the environment outside while bringing warmth and daylight inside. Using bird-friendly glass in priority applications will enhance sustainable design, benefitting both birds and humans.

Cost Impact: Will increase the cost of construction. Projects choosing this elective may incur additional costs for frit patterns applied to fenestration.

GG324-14: A104.10 (NEW)-BAILEY705

### GG325-14 A105.4.1

**Proponent:** Dru Meadows, theGreenTeam, Inc., representing theGreenTeam, Inc. (dmeadows@thegreenteaminc.com)

**A105.4 Building service life plan project electives.** Projects seeking a building service life plan project elective shall comply with this section. The building service life plan (BSLP) in accordance with Section A105.4.1 shall be included in the construction documents.

#### Revise as follows:

**A105.4.1 Plan and components.** The building service life plan (BSLP) shall indicate the intended length in years of the design service life for the building as determined by the building owner or registered design professional, and shall include a maintenance, repair, and replacement schedule for each of the following components. The maintenance, repair and replacement schedule shall be based on manufacturer's reference service life data or other approved sources for the building components. The manufacturer's reference service life data or data from other approved sources shall be included in the documentation.

- 1. Structural elements and concealed materials and assemblies.
- 2. Materials and assemblies where replacement is cost prohibitive or impractical.
- 3. Major materials and assemblies that are replaceable.
- 4. Roof coverings.
- 5. Mechanical, electrical and plumbing equipment and systems.
- 6. Site hardscape.

**Reason:** "design service life" is not a recognized term in the industry. This may be an editorial issue. It seems to be a merge of the term "design life" and the term "service life"

As used in this context (i.e. the "intended" life), the appropriate term is "design life" "Design life" refers to the targeted or intended lifespan; "service life" refers to the actual lifespan.

Cost Impact: Will not increase the cost of construction

GG325-14: A105.4-MEADOWS685

# **GG326-14** A105, A105.8 (New)

**Proponent:** Kathleen Petrie, City of Seattle, Department of Planning and Development, representing Regional Code Collaboration (kathleen.petrie@seattle.gov)

#### Add new text as follows:

A105.8 Deconstruction project elective. Projects seeking a deconstruction project elective shall comply with Section 503.1 and this section. Buildings, structures or portions thereof that are to be demolished shall be systematically disassembled by means of deconstruction.

TABLE A105
MATERIAL RESOURCE CONSERVATION AND EFFICIENCY

SECTION	DESCRIPTION	MINIMUM NUMBER OF ELECTIVES REQUIRED AND ELECTIVES SELECTED	
A102.2	The jurisdiction shall indicate a number between and including 0 and up to and including 4 to establish the minimum total number of project electives that must be satisfied.	□Yes	□No
A105.1	Waste management	□Yes	□No
A105.2	Construction waste landfill maximum	□Yes	□No
A105.3(1)	Reused, recycled content, recyclable, bio-based and indigenous materials (70%)	□Yes	□No
A105.3(2)	Reused, recycled content, recyclable, bio-based and indigenous materials (85%)	□Yes	□No
A105.4	Service life plan	□Yes	□No
A105.5	Design for deconstruction and building reuse	□Yes	□No
A105.6	Existing building reuse	□Yes	□No
A105.7	Historic building reuse	□Yes	□No
A105.8	Deconstruction project elective	□Yes	□No

**Reason:** Choosing to deconstruct a structure as an alternative to demolition is a more labor intensive building removal method, but it yields a higher rate of salvage and material reuse. Preserving our virgin materials is a high priority in the IgCC, and there for taking the greater effort to deconstruct should be rewarded and allowed to achieve project elective credit.

Cost Impact: Will not increase the cost of construction.

GG326-14: A105.8 (NEW)-PETRIE1185

### **GG327-14**

A103, A106.2.2.1, A106.2.5, A106.3.3

THIS CODE CHANGE PROPOSAL IS ON THE AGENDA OF THE IgCC ENERGY/WATER CODE DEVELOPMENT COMMITTEE. SEE THE HEARING ORDER FOR THE IgCC ENERGY/WATER CODE DEVELOMPENT COMMITTEE.

**Proponent:** Charles Foster, Steffes Corporation, representing Steffes Corporation (cfoster20187@yahoo.com)

#### Revise as follows:

**A106.2.2.1 Heating equipment.** For heating equipment, the part-load efficiency of the equipment shall be not less than 10 percent greater than the part-load efficiencies shown in the applicable tables of the *International Energy Conservation Code*, or ASHRAE 90.1, or the equipment shall be ENERGY STAR qualified, as applicable. <u>Grid-interactive electric thermal storage heating systems shall be deemed to meet the requisites of this section where they are directly regulated by the grid operator to store energy during off-peak hours, to utilize available renewable energy or to provide balancing services for management of the electric grid.</u>

A106.2.5 Service water heating equipment. The efficiency of the service water heating equipment shall be not less than 10 percent greater than the efficiencies shown in the *International Energy Conservation Code* and ASHRAE 90.1 or the service water heating equipment shall be ENERGY STAR qualified. <u>Grid-interactive electric thermal storage heating systems shall be deemed to meet the requisites of this section where they are directly regulated by the grid operator to store energy during off-peak hours, to utilize available renewable energy or to provide balancing services for management of the electric grid.</u>

A106.3.3 Service water heating efficiency. The efficiency of the service water heating equipment shall be at least 10 percent greater than the efficiencies shown in the *International Energy Conservation Code* and ASHRAE 90.1 or the service water heating equipment shall be ENERGY STAR qualified. <u>Grid-interactive electric thermal storage heating systems shall be deemed to meet the requisites of this section where they are directly regulated by the grid operator to store energy during off-peak hours, to utilize available renewable energy or to provide balancing services for management of the electric grid.</u>

#### Add new definition as follows:

# SECTION A103 DEFINITIONS

<u>GRID-INTERACTIVE ELECTRIC THERMAL STORAGE (GETS)</u>. An electric-powered <u>heat storage</u> system for space heating units and service water heating units that is <u>controlled by electric system grid operators such as utilities, independent system operators (ISOs) and regional transmission organizations (RTOs).</u>

**Reason:** During the first set of hearings for the first edition of the IGCC, there was much interest in Grid-Interactive Thermal Energy Storage and one of the panelist suggested that it sounded like GETS would be a good fit for the Project Electives section of the IGCC. Likewise, during the IECC code hearings in Atlantic City last fall, a number of the panelists expressed interest in GETS and stated they also thought GETS would be a good fit somewhere in the IGCC.

With that background, and without imposing any additional mandatory requirements, this proposal would add Grid-Interactive Electric Thermal Storage as one of the specifically identified means of meeting the requisites for project electives. Section 601.2 of the IGCC states, "([t]his chapter is intended to provide flexibility to permit the use of innovative approaches and techniques to achieve the effective use of energy."

Grid-Interactive Electric Thermal Storage is such an innovative approach with a growing reputation among market participants as a solution to some of today's most pressing energy issues.

- Building owners like GETS because it provides affordable and dependable space and service water heating for their structures.
- Electric grid operators like GETS because it helps them balance energy supply and demand in real time, thereby increasing grid stability while simultaneously reducing costs, energy and emissions. Maintaining grid stability becomes more challenging

- as the output of renewable energy generation (like wind and solar) is added to electric grids which explains why grid operators across the country (as well as the Federal Energy Regulatory Commission and the U.S. Department of Energy) have expressed their support for energy storage.
- 3. Renewable energy developers like GETS because it complements their projects by providing cost-effective energy storage when renewable energy production exceeds demand. Without adequate energy storage, these projects are often curtailed.

### What is a Grid-Interactive Electric Thermal System ("GETS")?

For building owners and operators, GETS serve as traditional space and service water heating systems. GETS provide affordable and dependable space conditioning and domestic hot water. Nonetheless, GETS have significantly different operational and energy consumption characteristics from traditional space and service water heating systems as described in more detail below.

**Thermal battery.** Electric utilities dispatch their generators in the order from the most cost efficient (base load generation) to the least cost efficient (peaking load generation). GETS complements the efficient dispatch of generation by utilities by allowing the storage of energy that is produced more efficiently for use later, and by avoiding the requirement to operate less efficient generators at peak load conditions. GTS accomplishes this feat by charging (heating bricks, water, or other storage media) at times when utilities have excess capacity. Often this is at night but it can vary between utilities. Because the system is grid-interactive, an GTS can charge at times that are optimum for the utility, allowing utilities to efficiently manage their peak demands and their customer costs. Heat that is stored for later use effectively makes GETS a thermal battery.

**Renewable energy.** GETS is a unique complement to the generation of electricity from renewable energy like wind and solar. Many times peak power production from renewable energy sources does not coincide with a utility's demand for electricity. As an example, wind generation usually peaks at night when demand for energy is not usually the greatest. For that reason, Bonneville Power last year was forced to curtail the generation from wind generators at certain times because it didn't need all the electricity the wind generators were producing! GETS is a good fit for storing excess renewable energy and has been successfully deployed in Bonneville's service territory as well as the service territory of other electric utilities.

**Reduces winter peak.** When electrical demands on a utility's system grow, it is forced to dispatch less efficient generators to meet that demand, so to the extent demand is reduced the utility avoids costs (that would ultimately be passed on to customers) and saves energy. GETS allows the storage of energy produced by more efficient generators.

Replaces fossil fuel in utility grid control. When electrical demand on a utility's grid changes (up or down), the most immediate system response is for the grid's frequency to drift away from ideal (60 cycles per second). To control these frequency excursions, utilities have traditionally operated fossil fuels generators to add voltage to the grid to raise the frequency as it falls away from 60 cycles. Grid-interactive GETS can be dispatched in lieu of fossil fuel generators to remedy frequency excursions, thereby saving energy and costs. According to a Kema report, usage of a non-carbon emitting resource such as GETS for providing regulation services can reduce carbon emissions for regulation by nearly 65%.

GETS offer significant benefits to customers, including the ability to store renewable energy, the ability to reduce utility costs, and the ability to reduce the consumption of fossil fuel by utilities in the regulation of system frequency.

### Bibliography:

### See article at

http://www.pjm.com/about-pjm/exploring-tomorrows-grid/electricity-storage.aspx?p=1 for information on the value of ETS in the PJM Interconnection service territory.

#### See article at

http://www.sustainablebusinessoregon.com/articles/2012/04/bonneville-power-calls-for-first-wind.html?page=all for information on Bonneville Power curtailment of wind generation amounting to almost 100,000 MWH's in 2011.

See Kema Consulting report (Commissioned by the U.S. Department of Energy under the supervision of Sandia National Laboratory) noting significant reduction in carbon emissions at http://prod.sandia.gov/techlib/access-control.cgi/2008/088229.pdf.

See http://www.steffes.com/off-peak-heating/ets.html for more information on utility benefits of WTS, including energy savings associated with thermal storage and frequency regulation.

See Sandia National Laboratory website at http://www.sandia.gov/ess/ for information on the contributions of energy storage to electric grid stability.

For a detailed description of frequency regulation in North America see Department of Energy / National Energy Technology Laboratory Report Frequency Instability Problems in North American Interconnections, DOE/NETL-2011/1473, Final Report dated May 1, 2011 found at http://www.netl.doe.gov/energy-analyses/pubs/TransmissionFreqProb.pdf

Cost Impact: Will not increase the cost of construction.

GG327-14: A106.2.2.1-FOSTER999

### GG328-14

A106.2.2.1, A106.2.2.2

THIS CODE CHANGE PROPOSAL IS ON THE AGENDA OF THE IgCC ENERGY/WATER CODE DEVELOPMENT COMMITTEE. SEE THE HEARING ORDER FOR THE IgCC ENERGY/WATER CODE DEVELOMPENT COMMITTEE.

**Proponent:** Steven Rosenstock, Edison Electric Institute, representing Edison Electric Institute (srosenstock@eei.org)

### Revise as follows:

**A106.2.2.1 Heating equipment.** For heating equipment, the part-load efficiency of the equipment shall be not less than 40 5 percent greater than the part-load, full-load, annual, or seasonal efficiencies shown in the applicable tables of the *International Energy Conservation Code* or ASHRAE 90.1, or the equipment shall be ENERGY STAR qualified, as applicable.

**A106.2.2.2 Cooling equipment.** For cooling equipment, the part-load efficiency of the equipment shall be not less than 40 5 percent greater than the part-load, full load, annual, or seasonal efficiencies shown in the applicable tables of the *International Energy Conservation Code*, or ASHRAE 90.1, or the equipment shall be ENERGY STAR qualified.

Reason: This change will improve the IgCC for the following reasons:

The minimum energy efficiency requirements for many types of heating and cooling equipment have been increased significantly in the latest versions of ASHRAE 90.1 and the IECC. Some of the increases have already taken place, and other increases will take effect by January 1, 2016. In addition, federal efficiency standards have increased for NAECA covered heating and cooling products (e.g., boiler efficiencies were increased in September 2012, and heat pumps and air conditioners will have efficiency increases by early 2015).

For many types of heating or cooling equipment shown in the ASHRAE / IECC tables, there is no information on "part load" efficiency. The only efficiency metric provided is on a full load basis (e.g., EER), seasonal basis (SEER, HSPF, COP), or annual basis (AFUE). Therefore, there is no way for a code official to enforce the provision of part load efficiency being increased for equipment that has no part load efficiency metric or value. This revision will allow building owners to specify equipment that will meet the increased threshold based on the actual efficiency rating of the product, and it will allow code officials to enforce such a provision.

Cost Impact: Will not increase the cost of construction.

GG328-14: A106.2.2.1-ROSENSTOCK515

### GG329-14

A106.2.2.3, Table A106.2.2.3, A106.2.2.4

THIS CODE CHANGE PROPOSAL IS ON THE AGENDA OF THE IgCC ENERGY/WATER CODE DEVELOPMENT COMMITTEE. SEE THE HEARING ORDER FOR THE IgCC ENERGY/WATER CODE DEVELOMPENT COMMITTEE.

**Proponent:** Steven Rosenstock, Edison Electric Institute, representing Edison Electric Institute (srosenstock@eei.org)

### Revise as follows:

A106.2.2.3 Ground source or geothermal heat pumps. Ground source or geothermal heat pumps with a rated cooling capacity of 65,000 Btu/h or less shall meet the provisions of Table A106.2.2.3 based on the applicable referenced test procedure.

# TABLE A106.2.2.3 ENERGY-EFFICIENCY CRITERIA FOR GROUND SOURCE OR GEOTHERMAL HEAT PUMPS

PRODUCT TYPE <sup>a</sup>	MINIMUM EER	MINIMUM COP
Water-to-Air Closed loop TEST PROCEDURE - ISO 13256-1	<del>14.1</del> <u>17.1</u>	<del>3.3</del> <u>3.6</u>
Water-to-Air Open loop TEST PROCEDURE - ISO 13256-1	<del>16.2</del> 21.1	<del>3.6</del> <u>4.1</u>
Water-to-Water Closed loop TEST PROCEDURE - ISO 13256-2	<del>15.1</del> <u>16.1</u>	3.0 3.1
Water-to-Water Open loop TEST PROCEDURE - ISO 13256-2	<del>19.1</del> <u>20.1</u>	3.4 3.5
Direct Expansion (DX) or Direct GeoExchange (DGX) TEST PROCEDURE - AHRI 870	<del>15.0</del> <u>16.0</u>	<del>3.5</del> 3.6

EER = energy-efficiency ratio; COP = coefficient of performance

**A106.2.2.4 Multi-stage ground source or <u>geothermal</u> heat pumps.** The efficiency of multi-stage ground source <u>or geothermal</u> heat pumps shall meet the provisions of Table A106.2.2.3 based on the applicable referenced test procedure.

**Reason:** This proposal updates the values in Table A106.2.2.3 to match the Tier 3 values for Energy Star geothermal heat pumps that went into effect in 2012. Information about these values can be found at the following web site: <a href="http://www.energystar.gov/index.cfm?c=geo">http://www.energystar.gov/index.cfm?c=geo</a> heat.pr crit geo heat pumps

In addition, there is the following language on the Energy Star web site: "Commercial (i.e., 3-phase) units are not eligible for qualification under the ENERGY STAR specification at this time." To make this table more technically accurate, there is new wording to show that these values are only for units that have capacities that are usually associated with single family homes.

Also, the web site only contains a definition for a geothermal heat pump, not a "ground source" heat pump, as shown below. To avoid market place confusion, the word geothermal has been added back in to this section.

a. Efficiency values apply to units with a maximum rated cooling capacity of 65,000 Btu/h or less.

#### Geothermal Heat Pump

A geothermal heat pump uses the thermal energy of the ground or groundwater to provide residential space conditioning and/or domestic water heating. A geothermal heat pump model normally consists of one or more factory-made assemblies that include indoor conditioning and/or domestic water heat exchanger(s), compressors, and a ground-side heat exchanger. A geothermal heat pump model may provide space heating, space cooling, domestic water heating, or a combination of these functions and may also include the functions of liquid circulation, thermal storage, air circulation, air cleaning, dehumidifying or humidifying. A geothermal heat pump system generally consists of one or more geothermal heat pump models, the ground heat exchanger(s), the air and/or hydronic space conditioning distribution system(s), temperature controls, and thermal storage tanks.

Cost Impact: Will increase the cost of construction. Products with higher efficiency values tend to have higher initial costs.

GG329-14: A106.2.2.3-ROSENSTOCK516

### GG330-14

A106.2.2.3, Table A106.2.2.3, A106.2.2.4

THIS CODE CHANGE PROPOSAL IS ON THE AGENDA OF THE IgCC ENERGY/WATER CODE DEVELOPMENT COMMITTEE. SEE THE HEARING ORDER FOR THE IgCC ENERGY/WATER CODE DEVELOMPENT COMMITTEE.

**Proponent:** Brenda Thompson, Chair, representing Sustainability, Energy, High Performance Code Action Committee (SEHPCAC@iccsafe.org)

#### **Delete without substitution:**

**A106.2.2.3 Ground source heat pumps.** Ground source heat pumps shall meet the provisions of Table A106.2.2.3 based on the applicable referenced test procedure.

A106.2.2.4 Multi-stage ground source heat pumps. The efficiency of multi-stage ground source heat pumps shall meet the provisions of Table A106.2.2.3 based on the applicable referenced test procedure.

TABLE A106.2.2.3
ENERGY-EFFICIENCY CRITERIA FOR GROUND SOURCE HEAT PUMPS

PRODUCT TYPE	MINIMUM EER	MINIMUM COP
Water-to-Air Closed loop TEST PROCEDURE - ISO 13256-1	14.1	<del>3.3</del>
Water-to-Air Open loop TEST PROCEDURE - ISO 13256-1	<del>16.2</del>	<del>3.6</del>
Water to Water Closed loop TEST PROCEDURE - ISO 13256-2	<del>15.1</del>	<del>3.0</del>
Water-to-Water Open loop TEST PROCEDURE - ISO 13256-2	19.1	3.4
Direct Expansion (DX) or Direct GeoExchange (DGX) TEST PROCEDURE - AHRI 870	<del>15.0</del>	<del>3.5</del>

EER = energy-efficiency ratio; COP = coefficient of performance

Reason: The project electives in Appendix A are intended to recognize performance that exceeds the minimum requirements in the body of the IgCC

As the project electives related to ground source heat pumps in Appendix A simply repeat the mandatory requirements in the body of the code (in Sections 606.2.2.1 and 606.2.2.2 and Table 606.2.2.1), and do not exceed the performance required in the body of the code, they should be deleted.

This proposal was submitted by the ICC Sustainability Energy and High Performance Code Action Committee (SEHPCAC). The SEHPCAC was established by the ICC Board of Directors to pursue opportunities to improve and enhance International Codes with regard to sustainability, energy and high performance as it relates to the built environment included, but not limited to, how these criteria relate to the International Green Construction Code (IgCC) and the International Energy Conservation Code (IgCC). This includes both the technical aspects of the codes as well as the code content in terms of scope and application of referenced standards. In 2012 and 2013, the SEHPCAC has held six two-day open meetings and 50 workgroup calls, which included members of the SEHPCAC as well as any interested parties, to discuss and debate proposed changes and public comments. Related documentation and reports are posted on the SEHPCAC website at: http://www.iccsafe.org/cs/SEHPCAC/Pages/default.aspx.

Cost Impact: Will not increase the cost of construction.

GG330-14: A106.2.2.3-THOMPSON357

### **GG331-14**

### A107.5.3

THIS CODE CHANGE PROPOSAL IS ON THE AGENDA OF THE IgCC ENERGY/WATER CODE DEVELOPMENT COMMITTEE. SEE THE HEARING ORDER FOR THE IgCC ENERGY/WATER CODE DEVELOMPENT COMMITTEE.

Proponent: Richard Miller, representing FLSS IAFC (rmiller@iafc.org)

#### Revise as follows:

**A107.5.3 Quality of water used for** automatic fire suppression sprinkler system. The required quality and treatment of the nonpotable water stored and used for automatic fire suppression sprinkler system shall be determined by authority(s) having jurisdiction in accordance with the International Fire Code.

**Reason:** This section should be consistent with A107.5 for fire sprinkler systems elective. Having "suppression" in A107.5.3 adds in another type of system that the charging language in A107.5 doesn't provide for. The term "automatic fire sprinkler system" is also a defined term in the IBC/IFC.

As "determined by authority(s) having jurisdiction" is subjective and has the potential of non-uniform enforcement. While there are several ways to treat water, the water for automatic fire sprinklers systems must be treated in a way to be non-detrimental to the fire sprinkler system and as an agent.

The reference to the IFC is consistent with other sections of Appendix A. The IFC would require the sprinkler system to be installed according to NFPA 13. NFPA 13, Section 24.2.1 (below) has criteria in place for how treated water is reused in the sprinkler system. \*A source of recycled or reclaimed water where the building owner (or their agent) has analyzed the source of the water and the treatment process (if any) that the water undergoes before being made available to the sprinkler system and determined that any materials, chemicals, or contaminants in the water will not be detrimental to the components of the sprinkler system it comes in contact with.

This proposal is approved by the Fire-CAC, but not reviewed by the SEHPCAC.

Cost Impact: Will not increase the cost of construction.

GG331-14: A107.5.3-MILLER444

### GG332-14 A107.6, A107.6.1

THIS CODE CHANGE PROPOSAL IS ON THE AGENDA OF THE IgCC ENERGY/WATER CODE DEVELOPMENT COMMITTEE. SEE THE HEARING ORDER FOR THE IgCC ENERGY/WATER CODE DEVELOMPENT COMMITTEE.

Proponent: Richard Miller, representing FLSS IAFC (rmiller@iafc.org)

#### Revise as follows:

**A107.6** Alternate onsite nonpotable water to fire pumps project elective. Where projects are intended to qualify for an *alternate onsite nonpotable water* to fire pumps project elective in accordance with Sections A107.6, one or more fire pumps shall be located within 200 feet (60 960 mm) of a nonpotable water collection system of sufficient quality, pressure, and capacity for fire pump applications and the fire pumps shall be connected to such source of nonpotable water. The connections shall be in accordance with Section 403.3.2 913 of the *International Building-Fire* Code.

**A107.6.1 Quality of water <del>used for fire suppression.</del>** The required quality and treatment of the nonpotable water stored and used <u>by fire pumps</u> for fire suppression <u>and automatic fire sprinkler systems</u> shall be <del>determined by the authority having jurisdiction</del> <u>in accordance with the *International Fire Code*</u>.

**Reason:** Section 403.3 of the IBC is for high rise fire pump connections and requires connections to water mains. What of other buildings that are not high rise? If redundancy is desired, then a reference to 913 of the IFC would reference to NFPA 20 which has redundancy requirements for water supply in high rise buildings. NFPA 20 also has connection requirements for non-high rise buildings.

The quality of the nonpotable water used by fire pumps should be compatible with all systems (suppression and fire sprinklers) supplied by the fire pump. The water for a standpipe system may be treated differently than a combined system of standpipe and fire sprinklers. This change helps the user be aware of what the fire pump supplies.

"This proposal is approved by the Fire-CAC, but not reviewed by the SEHPCAC"

Cost Impact: Will not increase the cost of construction.

GG332-14: A107.6-MILLER445

### GG333-14

Table A108, A108.1, A108.5 (New)

Proponent: Timothy Serie, representing American Coatings Association

(tserie@paint.org)

#### Revise as follows:

# TABLE A108 INDOOR ENVIRONMENTAL QUALITY AND COMFORT

SECTION	MINIMUM NUMBER OF ELECTIVES REQUIRED AF ELECTIVES SELECTED	
A102.2	The jurisdiction shall indicate a number between and including 0 and up to and including 3 to establish the minimum total number of project electives that must be satisfied.	_
A108.2	VOC emissions—flooring	□Yes □No
A108.3	VOC emissions—ceiling systems	□Yes □No
A108.4	VOC emissions—wall systems	□Yes □No
A108.5	Architectural paints and coatings project elective	□Yes □No
A108.5 A108.6	Total VOC limit	□Yes □No
A108.6 A108.7	Views to building exterior	□Yes □No

#### Revise as follows:

**A108.1 VOC emissions project electives.** Sections A108.2 through A108.56 shall be considered to be separate project electives. The electives shall be cumulative and compliance with each project elective shall be recognized individually.

#### Add new text as follows:

A108.5 Architectural paints and coatings project elective. Where projects are intended to qualify for an architectural paints and coatings project elective, a minimum of 85 percent by weight or volume, of site-applied interior architectural coatings applied to walls, floors, and ceilings shall comply with the alternate emissions limits in Table 806.3(2). Compliance with Table 806.3(2) for architectural coating alternate emissions shall be determined utilizing test methodology incorporated by reference in CDPH/EHLB/Standard Method V.1.1. The alternative emissions testing shall be performed by a laboratory that has the CDPH/EHLB/Standard Method V.1.1 test methodology in the scope of its ISO 17025 accreditation.

**Reason:** This proposal rewards projects that specify architectural paint and coatings that meet both the VOC content requirements and the product emissions testing evaluations in IgCC section 806.3, instead of either/or. This new project elective in the IgCC will encourage and recognize a greater level of performance, where feasible, by addressing both VOC content and product emissions. This proposed section is fitting as a project elective since product emission testing evaluation is costly and impractical for all coating lines and types. According to the project elective description, "Green and sustainable practices that are seldom or never appropriate as mandatory

requirements for all projects in all regions, or where they are intended to encourage and recognize, but not necessarily require, higher building performance, are typically more appropriately integrated in the code as project electives." Including this provision as a project elective encourages performance testing that exceeds the mandatory provisions of the IgCC, while acknowledging that it is not practically or technically feasible for all coatings products and building projects to meet these more demanding requirements.

Cost Impact: Will increase the cost of construction

GG333-14: A108.5 (NEW)-SERIE1169

### GG334-14

### Appendix B

**Proponent:** Gary Klein, Affiliated International Management, LLC, representing self (gary@aim4sustainability.com); Craig Conner, self (craig.conner@mac.com)

### **Delete without substitution:**

# APPENDIX B RADON MITIGATION

Reason: The provisions almost exactly duplicate the radon requirements in the IRC.

Cost Impact: Will not increase the cost of construction. The proposal removes provisions.

**GG 334-14 : APPENDIX B- KLEIN1220** 

### GG335-140 Appendix C

**Proponent:** Hope Medina, Colorado Code Consulting, LLC, representing self (hmedina@coloradocode.net)

**Delete without substitution:** 

## APPENDIX C OPTIONAL ORDINANCE

**Reason:** The Appendix C is not required since a model ordinance is already located in the main body of the IgCC. **Cost Impact:** Will not increase the cost of construction

GG335-14 : APPENDIX C-MEDINA1222

### GG334-14 Appendix D

**Proponent:** Gary Klein, Affiliated International Management, LLC, representing self (gary@aim4sustainability.com); Craig Conner, self (craig.conner@mac.com)

**Delete without substitution:** 

## APPENDIX D ENFORCEMENT PROCEDURES

Reason: Appendix D further diverges from being an overlay by duplicating some of the administrative functions outside of the IBC.

Cost Impact: Will not increase the cost of construction. The proposal removes provisions.

GG 336-14:APPENDIX D-KLEIN1224

### GG337-14

### Appendix E (New), Chapter 12

THIS CODE CHANGE PROPOSAL IS ON THE AGENDA OF THE IgCC ENERGY/WATER CODE DEVELOPMENT COMMITTEE. SEE THE HEARING ORDER FOR THE IgCC ENERGY/WATER CODE DEVELOMPENT COMMITTEE.

**Proponent:** Michael Cudahy, representing Plastic Pipe and Fittings Association (mikec@cmservices.com)

Add new appendix as follows:

### APPENDIX E PIPING STANDARDS FOR VARIOUS APPLICATIONS

#### E101 PLASTIC PIPING.

**E101.1 Plastic piping standards.** Table E101.1 provides a list of plastic piping product standards for various applications.

TABLE E101.1
PLASTIC PIPING STANDARDS FOR VARIOUS APPLICATIONS

a.b.

ADDITION					TYPE		TIC PIPING			
APPLICATION	LOCATION	ABS	CPVC	<u>PE</u>	PE-AL-PE	PE-RT	<u>PEX</u>	PEX-AL-PEX	<u>PP</u>	PVC
CENTRAL VACUUM	SYSTEM PIPING	Ξ	=	=	<u>-</u>	Ξ	Ξ	=	<u>-</u>	<u>ASTM</u> <u>F2158</u>
FOUNDATION DRAINAGE	SYSTEM PIPING	<u>ASTM</u> <u>F628</u>	Ξ	<u>ASTM</u> <u>F405</u>	=	-	Ξ	=	Ξ	ASTM D2665 ASTM D2729 ASTM D3034
GEOTHERMAL GROUNDLOOP	SYSTEM PIPING	<u>-</u>	ASTM F441 ASTM F442 ASTM F2855 ASTM D2846 CSA B137.6	ASTM D2239 ASTM D2737 ASTM D3035	<u>ASTM</u> <u>F1282</u>	ASTM F2623 ASTM F2769	<u>ASTM</u> <u>F876</u> <u>CSA</u> <u>B137.5</u>	<u>ASTM F1281</u>	ASTM F2389 CSA B137.11	ASTM D1785 ASTM D2241 CSA B137.3

APPLICATION	LOCATION	ABS	CPVC	PE	TYPE PE-AL-PE	OF PLAS	TIC PIPING PEX	PEX-AL-PEX	PP	PVC
	LOOP PIPING	<u>-</u>	=	ASTM D2239 ASTM D2737 ASTM D3035 NSF358 -1	ASTM F1282	ASTM F2623 ASTM F2769	ASTM F876 CSA B137.5	<u>-</u>	ASTM F2389 CSA B137.11	<u>-</u>
<u>GRAY WATER</u>	NON-PRESSURE DISTRIBUTION / COLLECTION	<u>ASTM</u> <u>F628</u>	=	ASTM D2239 ASTM D2737 ASTM D3035 ASTM F2306	=	=	TO TO	-1	ASTM F2389 CSA B137.11	ASTM F891 ASTM D2949 ASTM D1785 ASTM D2729 ASTM D3034 ASTM F1760 CSA B137.3
	PRESSURE / DISTRIBUTION	=	ASTM F441 ASTM F442 ASTM F2855 ASTM D2846 CSA B137.6	ASTM D2239 ASTM D2737 ASTM D3035	<u>ASTM</u> F1282	ASTM F2623 ASTM F2769	ASTM F876 CSA B137.5	ASTM F1281	ASTM F2389 CSA B137.11	ASTM D1785 ASTM D2241 CSA B137.3
RADIANT COOLING	LOOP PIPING	=	ASTM F441 ASTM F442 ASTM F2855 ASTM D2846	ASTM D2239 ASTM D2737 ASTM D3035	ASTM F1282	ASTM F2623 ASTM F2769	ASTM F876 CSA B137.5	<u>ASTM</u> F1281	ASTM F2389 CSA B137.11	Ξ

APPLICATION	LOCATION						TIC PIPING			
AFFLICATION	LUCATION	ABS	CPVC	<u>PE</u>	PE-AL-PE	PE-RT	PEX	PEX-AL-PEX	<u>PP</u>	PVC
RADIANT HEATING	LOOP PIPING	Ξ	ASTM F441 ASTM F442 ASTM F2855 ASTM D2846	Ξ	<u>ASTM</u> F1282	ASTM F2623 ASTM F2769	ASTM F876 CSA B137.5	<u>ASTM F1281</u>	ASTM F2389 CSA B137.11	П
RAINWATER HARVESTING	NON-PRESSURE / COLLECTION	<u>ASTM</u> <u>F628</u>	=	<u>ASTM</u> F1901	П	Ξ	Ξ	=	ASTM F2389 CSA B137.11	ASTM F891 ASTM D2949 ASTM D1785 ASTM D2729 ASTM F1760 CSA B137.3
	PRESSURE / DISTRIBUTION	Ξ	ASTM F441 ASTM F442 ASTM F2855 ASTM D2846 CSA B137.6	ASTM D2239 ASTM D2737 ASTM D3035	<u>ASTM</u> F1282	ASTM F2623 ASTM F2769	ASTM F876 CSA B137.5	<u>ASTM</u> F1281	ASTM F2389 CSA B137.11	ASTM D1785 ASTM D2241 CSA B137.3
RADON VENTING	SYSTEM PIPING	<u>ASTM</u> <u>F628</u>	=	=	Ξ	=	Ξ	Ξ	Ξ	ASTM F891 ASTM D1785 ASTM F1760

APPLICATION	LOCATION						TIC PIPING			
ALTEICATION	LOCATION	ABS	CPVC	<u>PE</u>	PE-AL-PE	PE-RT	PEX	PEX-AL-PEX	<u>PP</u>	PVC
RECLAIMED WATER	MAIN TO BUILDING SERVICE	Ξ	ASTM F441 ASTM F442 ASTM F2855 ASTM D2846 CSA B137.6	ASTM D3035 AWWA C901 CSA B137.1	<u>ASTM</u> <u>F1282</u>	ASTM F2623 ASTM F2769	ASTM F876 AWWA C904 CSA B137.5	<u>=</u>	<u>ASTM</u> <u>F2389</u> <u>CSA</u> <u>B137.11</u>	ASTM D1785 ASTM D2241 AWWA C905 CSA B137.3
	PRESSURE / DISTRIBUTION / IRRIGATION	=	ASTM F441 ASTM F442 ASTM F2855 ASTM D2846 CSA B137.6	ASTM D2239 ASTM D2737 ASTM D3035	<u>ASTM</u> <u>F1282</u>	ASTM F2623 ASTM F2769	ASTM F876 CSA B137.5	<u>ASTM</u> F1281	ASTM F2389 CSA B137.11 AWWA C900	ASTM D1785 ASTM D2241 AWWA C900
RESIDENTIAL FIRE SPRINKLERS <sup>©</sup>	SPRINKLER PIPING	=	ASTM F441 ASTM F442 CSA B137.6	-	=	ASTM F2769	ASTM F876 CSA B137.5 UL 1821		ASTM F2389 CSA B137.11	-
SOLAR HEATING	PRESSURE / DISTRIBUTION		ASTM F441 ASTM F442 ASTM F2855 ASTM D2846	-	=	ASTM F2623 ASTM F2769	ASTM F876 CSA B137.5	<u>ASTM</u> F1281	ASTM F2389 CSA B137.11	ū

a. This table indicates manufacturing standards for plastic piping materials that are suitable for use in the applications indicated. Such applications support green and sustainable building practices. The system designer or the installer of piping shall verify that the piping chosen for an application complies with local codes and the recommendations of the manufacturer of the piping.

<sup>manufacturer of the piping.
Fittings applicable for the piping shall be as recommended by the manufacturer of the piping.</sup> 

c. Piping systems for fire sprinkler applications shall be listed for the application.

#### Add new standards to Appendix E only as follows:

ASTM	
F1760-01(2011)	Standard Specification for Coextruded Poly(Vinyl Chloride) (PVC) Non-
	Pressure Plastic Pipe Having Reprocessed-Recycled Content
F1901-10	Standard Specification for Polyethylene (PE) Pipe and Fittings for Roof
	<u>Drain Systems</u>
F2158-08	Standard Specification for Residential Central-Vacuum Tube and Fittings
F2306-08	12 inch to 60 inch Annular Corrugated Profile-wall Polyethylene (PE) Pipe and
	Fittings for Gravity Flow Storm Sewer and Subsurface Drainage Applications
F2623-08	Standard Specification for Polyethylene of Raised Temperature (PE-RT) SDR
E0055 40	9 Tubing
F2855-12	Standard Specification for Chlorinated Poly(Vinyl Chloride)/Aluminum/
	Chlorinated Poly(Vinyl Chloride) (CPVC-AL-CPVC) Composite Pressure
	<u>Tubing</u>
AWWA	
900-07	Polyvinyl chloride (PVC) Pressure Pipe and Fabricated Fittings, 4 inch through
900-07	12 inch (100 mm through 300mm), for Water transmission and Distribution
905-10	Polyvinyl chloride (PVC) Pressure Pipe and Fabricated Fittings, 14 inch
000 10	through 48 inch (350mm through 1200mm), for Water transmission and
	Distribution
	<del></del>
NSF	
358-1-2012	Polyethylene Pipe and Fittings for Water-Based Ground-Source "Geothermal"
	Heat Pump Systems
UL	
<u>1821-2011</u>	Standard for Thermoplastic Sprinkler Pipe and Fittings for Fire Protection
	<u>Service</u>

**Reason:** PPFA is recommending that this table to be added as an appendix. The table will assist builders and code officials to properly select and inspect plastic piping used in green and sustainable piping systems that may be encouraged or required due to other codes, standards or rating systems. These systems are often not covered in the model codes, and some guidance would improve the code until all the applications are covered in the code body.

Cost Impact: Will not increase the cost of construction.

**Analysis:** A review of the standards proposed for inclusion in the code, ASTM F1760-01(2011), ASTM F1901-10, F2158-08, F2855-12, F2855-12, AWWA C900-07, C905-10, NSF358--2012 and UL 1821-11 with regard to the ICC criteria for referenced standards (Section 3.6 of CP#28), will be posted on the ICC website on or before April 1, 2014. All other standards proposed for inclusion into the code are already in Chapter 12 of the 2012 IgCC..

GG337-14: APPENDIXE (NEW)-CUDAHY836

#### GG338-14

#### Appendix E (New)

**Proponent:** Stephen Skalko, representing Stephen V. Skalko, PE & Associates, LLC (svskalko@cox.net); Stephen Szoke, Portland Cement Association (sszoke@cement.org); Tim Peng, National Read Mix Association

#### Add new text as follows:

### APPENDIX E ENHANCED BUILDING RESILIENCE

The provisions in this appendix are not mandatory unless specifically referenced in the adopting ordinance. The provisions of this appendix are intended to take precedence over the requirements of the International Building Code in an effort to achieve an enhanced level of resiliency consistent with premise of green building design and construction.

#### SECTION E101 GENERAL

<u>E101.1 Purpose.</u> The purpose of this appendix is to promote enhanced public health, safety and general welfare and to reduce public and private property losses due to hazards and natural disasters associated with fires, flooding, high winds and earthquakes.

### SECTION E102 BUILDING HEIGHTS AND AREA

**E102.1 General.** In order to limit the impact of fires on the *building* the *building* shall comply with Sections E102.1 through E102.3 and the requirements for Chapter 5 General Building Heights and Areas of the *International Building Code*.

E102.2 Building height, number of stories and allowable area. Building height, numbers of stories and allowable area shall be determined in accordance with E102.2.1 through E102.2.4

<u>E102.2.1 Height in feet.</u> The maximum height, in feet, of a building shall not exceed the limits specified in Table E102 (1). Table E102 (1) shall be used in lieu of Table 504.3, ALLOWABLE BUILDING HEIGHT IN FEET ABOVE GRADE PLANE, in the *International Building Code* 

# TABLE E102(1) ALLOWABLE HEIGHT AND BUILDING AREAS<sup>a</sup>

Building height limitations shown in feet above grade plane. Story limitations shown as stories above grade plane. Building area limitations shown in square feet, as determined by the definition of "Area, building," per story

			TYPE OF CONSTRUCTION								
]		Typ	<u>oe I</u>	Type II	Type III	Type IV	Type V				
]		<u>A</u>	<u>B</u>	<u>A</u>	<u>A</u>	<u>HT</u>	<u>A</u>				
<u></u>	HGT (feet)	<u>UL</u>	<u>160</u>	<u>65</u>	<u>65</u>	<u>65</u>	<u>50</u>				
GROUP	STORIES (S) Area (A)										
<u>A-1</u>	<u>S</u> <u>A</u>	<u>UL</u> UL	<u>5</u> UL	<u>3</u> 15,500	<u>3</u> 14,000	<u>3</u> 15,000	<u>2</u> 11,500				
<u>A-2</u>	<u>S</u>	<u>UL</u>	<u>11</u>	<u>3</u>	3	<u>3</u>	2				

<u> </u>			]	TYPE OF COI	NSTRUCTION	<u> </u>	
ļ <u>'</u>		Typ		Type II	Type III	Type IV	Type V
 	HGT	<u>A</u>	<u>B</u>	<u>A</u>	<u>A</u>	<u>HT</u>	<u>A</u>
	(feet)	<u>UL</u>	<u>160</u>	<u>65</u>	<u>65</u>	<u>65</u>	<u>50</u>
GROUP				STORIES (S) Area (A)			·
	<u>A</u>	<u>UL</u>	<u>UL</u>	<u>15,500</u>	14,000	<u>15,000</u>	<u>11,500</u>
<u>A-3</u>	<u>S</u>	UL	11	<u>3</u>	<u>3</u>	<u>3</u>	<u>2</u>
	<u>A</u>	UL	<u>UL</u>	15,500	<u>14,000</u>	15,000	<u>11,500</u>
<u>A-4</u>	<u>S</u>	UL	11	<u>3</u>	<u>3</u>	<u>3</u>	<u>2</u>
	<u>A</u>	UL	<u>UL</u>	15,500	<u>14,000</u>	15,000	<u>11,500</u>
<u>A-5</u>	<u>S</u>	<u>UL</u>	<u>UL</u>	<u>UL</u>	UL	<u>UL</u>	UL
	<u>A</u>	<u>UL</u>	<u>UL</u>	<u>UL</u>	UL	<u>UL</u>	UL
<u>B</u>	<u>S</u>	<u>UL</u>	<u>11</u>	<u>5</u>	<u>5</u>	<u>5</u>	<u>3</u>
	<u>A</u>	<u>UL</u>	<u>UL</u>	37,500	28,500	36,000	18,000
<u>E</u>	SI AI SI AI	<u>UL</u> <u>UL</u>	<u>5</u> <u>UL</u>	<u>3</u> 26,500	<u>3</u> 23,500	<u>3</u> 25,500	<u>1</u> 18,500
<u>F-1</u>	<u>S</u>	UL	11	<u>4</u>	<u>3</u>	<u>4</u>	<u>2</u>
	<u>A</u>	UL	UL	25,000	19,000	33,500	14,000
<u>F-2</u>	<u>S</u>	UL	11	<u>5</u>	<u>4</u>	<u>5</u>	<u>3</u>
	<u>A</u>	UL	UL	37,500	28,500	50,500	21,000
<u>H-1</u>	<u>S</u>	<u>1</u>	<u>1</u>	<u>1</u>	<u>1</u>	<u>1</u>	<u>1</u>
	<u>A</u>	21,000	16,500	11,000	9,500	10,500	7,500
<u>H-2</u> d	<u>S</u>	<u>UL</u>	<u>3</u>	<u>2</u>	<u>2</u>	<u>2</u>	<u>1</u>
	<u>A</u>	21,000	16,500	11,000	9,500	10,500	7,500
<u>H-3</u> d	<u>S</u>	UL	<u>6</u>	<u>4</u>	<u>4</u>	<u>4</u>	<u>2</u>
	<u>A</u>	UL	60,000	26,500	17,500	25,500	10,000
<u>H-4</u>	SI AI SI AI	UL UL	<u>7</u> <u>UL</u>	<u>5</u> 37,500	<u>5</u> 28,500	<u>5</u> 36,000	<u>3</u> 18,000
<u>H-5</u>	<u>S</u>	4	4	<u>3</u>	<u>3</u>	<u>3</u>	<u>3</u>
	<u>A</u>	UL	<u>UL</u>	37,500	28,500	36,000	18,000
<u>l-1</u>	<u>S</u>	UL	<u>9</u>	<u>4</u>	<u>4</u>	<u>4</u>	<u>3</u>
	<u>A</u>	UL	55,000	19,000	16,500	18,000	10,500
<u>l-2</u>	<u>S</u>	UL	<u>4</u>	<u>2</u>	<u>1</u>	<u>1</u>	<u>1</u>
	<u>A</u>	UL	<u>UL</u>	15,000	12,000	12,000	9,500
<u>l-3</u>	<u>S</u>	UL	4	<u>2</u>	<u>2</u>	<u>2</u>	<u>2</u>
	<u>A</u>	UL	UL	15,000	10,500	12,000	7,500
<u>l-4</u>	<u>S</u>	UL	<u>5</u>	<u>3</u>	<u>3</u>	<u>3</u>	<u>1</u>
	<u>A</u>	UL	60,500	26,500	23,500	25,500	18,500
<u>M</u>	<u>S</u>	UL	11	<u>4</u>	<u>4</u>	<u>4</u>	<u>3</u>
	<u>A</u>	UL	UL	21,500	18,500	20,500	14,000
<u>S-1</u>	<u>S</u>	<u>UL</u>	<u>11</u>	<u>4</u>	<u>3</u>	<u>4</u>	<u>3</u>
	<u>A</u>	<u>UL</u>	<u>48,000</u>	<u>26,000</u>	<u>26,000</u>	<u>25,500</u>	<u>14,000</u>
<u>S-2</u> b, c	<u>S</u>	UL	<u>11</u>	<u>5</u>	<u>4</u>	<u>5</u>	<u>4</u>
	<u>A</u>	UL	79,000	39,000	<u>39,000</u>	<u>38,500</u>	<u>21,000</u>
υс	<u>S</u>	UL	<u>5</u>	<u>4</u>	<u>3</u>	<u>4</u>	<u>2</u>
	<u>A</u>	UL	35,500	19,000	14,000	18,000	9,000

For SI: 1 foot = 304.8 mm, 1 square foot = 0.0929 m<sup>2</sup>.

- UL = Unlimited, NP = Not permitted.
- <u>E102.2.1.1 Towers, spires, steeples and other roof structures.</u> Towers, spires, steeples and other roof structures shall be permitted to meet the requirements in Section 504.3, Height in feet, of the *International Building Code*.
- E102.2.2 Number of stories. The maximum number of stories of a building shall not exceed the limits specified in Table E102 (1). Table E102 (1) shall be used in lieu of Table 504.4, ALLOWABLE NUMBER OF STORIES ABOVE GRADE PLANE, in the *International Building Code*
- **E102.2.3 Allowable area factor, A<sub>t</sub>.** The allowable area factor, A<sub>t</sub>, to be used in determining the allowable area of a building in accordance with Section 506.2.1, 506.2.3 or 506.2.4 of the International Building Code shall be as specified in Table E102 (1). For application of Equations 5-1, 5-2 and 5-3 of the International Building Code, the value of NS shall be equal to the allowable area factor, A<sub>t</sub>, from Table E102(1). Table E102(1) shall be used lieu of Table 506.2, ALLOWABLE AREA FACTOR
- (A, = NS, S1, S13R, or SM, as applicable) IN SQUAREFEET, in the International Building Code
- E102.2.4 Specific exceptions to Table E102 (1). See Chapter 4 of the *International Building Code* for specific exceptions to the height, in feet, number of stories and allowable area of buildings determined based on Table E102 (1)
- <u>E102.3 Mixed occupancy and incidental use separations.</u> All buildings containing mixed occupancies and incidental uses shall be provided with fire rated separations in accordance with Sections E102.3.1 and E102.3.2.
- E102.3.1 Mixed occupancy separations. All occupancies except incidental uses in Table E102 (3) shall be separated from each other by fire barriers in accordance with Table E102(2). Table E102 (2) shall be used in lieu of Table 508.4 REQUIRED SEPARATION OF OCCUPANCIES (HOURS) in the International Building Code

### TABLE E102(2) REQUIRED SEPARATION OF OCCUPANCIES (HOURS)

Occupancy	<u>A<sup>d</sup></u>	<u>E</u>	<u>B</u>	Ī	F-2, S-2 <sup>b,c</sup> , U <sup>b</sup>	F-1, S-1, M	<u>H-1</u>	H-2	H-3, H-4, H-5
<u>A</u> ₫	N	2	2	2	<u>1</u>	2	NP	4	3
<u>E</u> ₫		N	2	2	<u>1</u>	2	NP	4	3
<u>B</u>			N	2	<u>1</u>	2	NP	3	2
<u>I</u>				N	2	2	NP	NP	<u>NP</u>
F-2, S-2 <sup>b,c</sup> , U <sup>c</sup>					<u>N</u>	2	NP	4	<u>3</u> <sup>a</sup>
F-1, S-1, M					=	<u>N</u>	<u>NP</u>	<u>3</u>	<u>2</u> <sup>a</sup>
<u>H-1</u>					=	=	<u>N</u>	<u>NP</u>	<u>NP</u>
<u>H-2</u>					=	=		<u>N</u>	<u>1</u>
H-3, H-4, H-5					=	_		=	<u>N</u>

- N = No separation requirement.
- NP = Not permitted.
- a. See Section 420 of the International Building Code.
- b. Areas used only for private or pleasure vehicles shall be allowed to reduce separation by 1 hour.
- See Section 406.3.4 of the International Building Code.
- d. Except as required in Section E104.7.1, E104.7.2, E104.9.1 and E 104.9.2, separation is not required between occupancies of the same classification.

<u>E102.3.2 Separation of incidental uses.</u> Incidental accessory occupancies shall be separated from the remainder of the *building* by fire barriers with a fire resistance rating in accordance with

# TABLE E102(3) INCIDENTAL USES

ROOM OR AREA	SEPARATION AND/OR PROTECTION
Furnace room where any piece of equipment is over 400,000 Btu per hour input	1 hour
Rooms with boilers where the largest piece of equipment is over 15 psi and 10 horsepower	<u>1 hour</u>
Refrigerant machinery rooms	<u>1 hour</u>
Hydrogen cut-off rooms, not classified as Group H	1-hour in Group B, F, M, S and U occupancies. 2-hours in Group A, E, I and R occupancies.
<u>Incinerator rooms</u>	2 hour and provide automatic sprinkler system
Paint shops, not classified as Group H, located in	2 hours and provide automatic fire-extinguishing
occupancies other than Group F	<u>system</u>
In Group E occupancies, laboratories and vocational shops not classified as Group H	<u>1 hour</u>
In Group I-2 occupancies, laboratories not classified as Group H	1 hour and provide automatic sprinkler system
In ambulatory care facilities, laboratories not classified as Group H	1 hour or provide automatic sprinkler system
In Group I-2 laundry rooms over 100 square feet	<u>1 hour</u>
Group I-3 cells and Group I-2 patient rooms equipped with padded surfaces	<u>1 hour</u>
In Group I-2, physical plant maintenance shops.	<u>1 hour</u>
In ambulatory care facilities or Group I-2 occupancies waste and linen collection rooms with containers that have an aggregate volume of 10 cubic feet or greater	<u>1 hour</u>
In other than ambulatory care facilities and Group I- 2 occupancies, waste and linen collection rooms over 100 square feet	<u>1 hour</u>
In ambulatory care facilities or Group I-2 occupancies, storage rooms greater than 100 square feet	<u>1 hour</u>
Stationary storage battery systems having a liquid electrolyte capacity of more than 50 gallons for flooded lead-acid, nickel cadmium or VRLA, or more than 1000 pounds for lithium-ion and lithium metal polymer used for facility standby power, emergency power or uninterrupted power supplies	1-hour in Group B, F, M, S and U occupancies. 2-hours in Group A, E, I and R occupancies.

# SECTION E103 TYPES OF CONSTRUCTION

E103.1 General. In order to limit the impact of fires on the *building* the *building* shall comply with Section E103.2 and the requirements in Chapter 6, Types of Construction of the *International Building Code*.

E103.2 Fire-resistance rating. Building elements shall have a fire resistance rating not less than that specified in Table E103 (1) and exterior walls shall have a fire resistance rating not less than that specified in Table 602, Fire-Resistance Rating for Exterior Walls Based on Fire Separation Distance of the International Building Code. Table E103 (1) shall be used in lieu of Table 601 FIRE-RESISTANCE RATING REQUIREMENTS FOR BUILDING ELEMENTS (HOURS) in the International Building Code.

## TABLE E103 FIRE-RESISTANCE RATING FOR BUILDING ELEMENTS (HOURS)<sup>2</sup>

BUILDING ELEMENT	TYPE I		TYPE	<u>II</u>	TYPE	Ш	TYPE IV	TYPE	<u>V</u>
	<u>A</u>	<u>B</u>	<u>A</u>	<u>B</u>	<u>A</u>	<u>B</u>	<u>HT</u>	<u>A</u>	<u>B</u>
Primary Structural Frame g,n	<u>3<sup>b</sup></u>	<u>2<sup>b</sup></u>	<u>1</u>	<u>NP</u>	<u>1</u>	<u>NP</u>	<u>HT</u>	<u>1</u>	<u>NP</u>
Bearing Walls									
<u>Exterior<sup>f,g</sup></u>	3 3 <sup>b</sup>	2 2 <sup>b</sup>	<u>1</u>	<u>NP</u>	<u>2</u>	<u>NP</u>	<u>2</u>	<u>1</u>	<u>NP</u>
<u>Interior</u>	<u>3</u> <sup>b</sup>	<u>2</u> <sup>b</sup>	<u>1</u>	<u>NP</u>	<u>1</u>	<u>NP</u>	<u>1/HT</u>	<u>1</u>	<u>NP</u>
nant Separation									
sidential spaces			See S	Section	E104.7	.1 and	E104.9.1		
n-residential spaces							E104.9.2		
Il tenant spaces			<u>See</u>	Section	n 402.4	.2.1 of	the <i>IBC</i>		
Non-bearing Walls and									
<u>Partitions</u>	See Ta	ble 602	of the	<u>IBC</u>					
<u>Exterior</u>									
Non-bearing Walls and							See Section		
<u>Partitions<sup>e</sup></u>	<u>0</u>	<u>0</u>	<u>0</u>	<u>NP</u>	<u>0</u>	<u>NP</u>	602.4.6 of	<u>0</u>	<u>NP</u>
<u>Interior</u>							the IBC		
Floor Construction and	<u>2</u>	<u>2</u>	<u>1</u>	NP	<u>1</u>	NP	<u>HT</u>	<u>1</u>	<u>NP</u>
Secondary Members <sup>h</sup>									
Roof Construction and	1- 1/2 <sup>b</sup>	<u>1<sup>c,d</sup></u>	<u>1<sup>c,d</sup></u>	<u>NP</u>	<u>1<sup>c,d</sup></u>	<u>NP</u>	<u>HT</u>	<u>1<sup>c,d</sup></u>	<u>NP</u>
Secondary Members <sup>h</sup>	<u>1/2<sup>b</sup></u>								

For SI: 1 foot = 304.8 mm.

- NP = Not Permitted.
- <u>a.</u> The requirements in this table take precedence over Table 601, Fire resistance rating for building elements of the International Building Code.
- b. Roof supports: Fire-resistance rating of primary structural frame and bearing walls are permitted to be reduced by 1 hour where supporting a roof only.
- c. Fire protection of structural members hall not be required, including protection of roof framing and decking where every part of the roof construction is 20 feet or more above any floor immediately below. Fire retardant wood members shall be allowed to be used for such unprotected members.
- d. In all occupancies, heavy timber shall be allowed where 1-hour or less fire-resistance rating is required.
- e. Not less than the fire-resistance rating required by other Sections of the International Building Code.
- f. Not less than the fire-resistance rating based on fire separation distance (see Table 602 of the International Building Code)
- g. Not less than the fire-resistance rating as referenced in Section 704.10 of the International Building Code, Exterior structural; elements.
- h See Section 202 of the International Building Code, Definitions.

### SECTION E104 FIRE PROTECTION FEATURES

<u>E104.1 General.</u> In order to limit the impact of fires on the *building* the *building* shall comply with Sections E104.1 through E104.12 and the requirements for Chapter 7 Fire and Smoke Protection Features of the *International Building Code*.

E104.2 Allowable area of openings. The maximum area of unprotected and protected openings permitted in an exterior wall in any story of the building shall not exceed the percentages specified in TableE104 (1). Table E104 (1) shall be used in lieu of Table 705.8 MAXIMUM AREA OF EXTERIOR WALL OPENINGS BASED ON FIRE SEPARATION DISTANCE AND DEGREE OF OPENING PROTECTION in the International Building Code

# TABLE E104(1) MAXIMUM AREA OF EXTERIOR WALL OPENING BASED ON FIRE SEPARATION DISTANCE AND DEGREE OF OPENING PROTECTION<sup>2</sup>

Fire Separation Distance (feet)	Degree of Opening	Allowable Areas <sup>b</sup>
	Protection	
0 to less than 3 <sup>c.d</sup>	Unprotected (UP)	Not Permitted
	Protected (P)	Not Permitted
3 to less than 5 <sup>e</sup>	Unprotected (UP)	Not Permitted
	Protected (P)	<u>15%</u>
5 to less than 10 <sup>g</sup>	Unprotected (UP)	<u>10%</u>
	Protected (P)	<u>25%</u>
t a		
10 to less than 15 <sup>t,g</sup>	Unprotected (UP)	<u>15%</u>
	Protected (P)	45%
17 1 1 2 1 2 1 1 2 1 1 1 1 1 1 1 1 1 1 1	T	1
15 to less than 20 <sup>t,q</sup>	Unprotected (UP)	25%
	Protected (P)	<u>75%</u>
00 to Loca the or Optig	Harrist at at (HD)	450/
20 to less than 25 <sup>t,g</sup>	Unprotected (UP)	45%
	Protected (P)	No Limit
25 to less than 30 <sup>t,q</sup>	Hannatacted (HD)	70%
25 to less than 50	Unprotected (UP)	
	Protected (P)	No Limit
30 or greater	Unprotected (UP)	No Limit
	Protected (P)	Not Required

For SI: 1 foot = 304.8 mm

<u>UP</u> = <u>Unprotected openings in buildings</u>

- P = Openings protected with an opening protective assembly in accordance with section 704.8.2 of the ICC International Building Code
- a. The requirements in this table take precedence over Table 705.8, FMaximum area of exterior wall openings based on fire separation distance and degree of opening protections of the Code.

Values indicated are the percentage of the area of the exterior wall per story.

- c. For the requirements for fire walls of buildings with differing heights see Section 705.6.1 of the ICC International Building Code.
- d. For openings in a fire wall for building son the same lot, see Section 705.8 of the ICC International Building Code.
- The maximum percentage of unprotected and protected openings shall be 25% for Group R-3 occupancies.
- <u>The area of unprotected</u> and protected openings shall not be limited for Group R-3 occupancies with a fire separation distance of 5 feet or greater.
- g. International Building Code Includes buildings accessory to Group R-3.

<u>E104.3 Protected openings.</u> The exception for opening protectives in Section 705.8.2, Protected openings of the *International Building Code*, shall not be permitted.

- <u>E104.4 Vertical separation of openings.</u> Exception 2 that eliminates vertical separation of openings where automatic sprinklers are present in Section 705.8.5, Vertical separation of openings of the *International Building Code*, shall not be permitted.
- <u>E104.5 Parapets.</u> Exceptions 4 and 5 in Section 705.11, Parapet construction of the *International Building Code* that eliminates exterior wall parapets shall not be permitted for Group R-2 occupancies.
- **E104.6 Fire walls.** Fire walls shall meet the requirements of this section.
- <u>E104.6.1Materials.</u> Fire walls for all types of construction shall be of any approved noncombustible material permitted in NFPA 221.
- <u>E104.6.2 Fire-resistance rating.</u> The fire-resistance ratings shall meet or exceed the ratings provided in Table E104 (2). Table E104 (2) shall be used in lieu of Table 706.4 FIRE WALL FIRE-RESISTANCE RATINGS in the *International Building Code*

### TABLE E104(2) FIRE WALL FIRE-RESISTANCE RATINGS

GROUP	FIRE-RESISTANCE RATING (hours)
<u>A, B, E, H-4, I, R-1, R-2, U</u>	<u>3</u>
F-1, H-3 <sup>a</sup> , H-5, M, S-1	<u>3</u>
<u>H-1, H-2</u>	<u>4</u> <sup>a</sup>
<u>F-2, S-2, R-3, R-4</u>	<u>2</u>

- a. For Group H-1, H-2 or H-3 buildings, also see Sections 415.4 and 415.5 of the International Building Code.
- E104.6.3 Horizontal continuity. Exception 3 in Section 706.5, Horizontal continuity of the International Building Code that allows termination of fire walls at the interior surface of noncombustible exterior sheathing where automatic sprinkler systems are present shall not be permitted.
- <u>E104.6.4 Vertical continuity.</u> Exceptions 2 and 4 in Section 706.6, Vertical continuity of the <u>International Building Code</u> that allows termination of fire walls at the underside of roof sheathing or decks shall not be permitted.
- <u>E104.6.5 Openings.</u> Exception 2 in Section 706.8, Openings of the *International Building Code* that allows increased area of openings through fire walls where *automatic sprinkler systems* are present shall not be permitted.
- E104.7 Fire barriers. Fire barriers shall comply with the provisions of this section
- E104.7.1 Separation of dwelling units and sleeping units. The separation between individual dwelling units and sleeping units, and between dwelling units and sleeping units and other spaces in the building shall be fire barrier assemblies or horizontal assemblies with a minimum fire-resistance rating of 2- hour.

- <u>E104.7.2 Separation of tenant spaces.</u> <u>Individual tenant spaces in a building shall be separated by fire barrier assemblies or horizontal assemblies, or both, with a minimum fire-resistance rating of 1-hour and the requirements of Section 508 Mixed Use and Occupancy of the *International Building Code*.</u>
- <u>E104.7.3 [Add Section Title Here]</u> Exception 1 in Section 707.6, Openings of the *International Building Code* that allows openings in a fire barrier to be larger than 156 sq ft where *automatic sprinkler systems* are provided shall not be permitted.
- **E104.8 Fire partitions.** Fire partitions shall comply with the provisions of this section.
- <u>E104.8.1[Add Section Title Here]</u> Fire partitions in Section 708.1, General of the *International Building Code*, shall not be permitted for walls separating dwelling units in the same building.
- **E104.8.2[Add Section Title Here]** Fire partitions in Section 708.1, General of the *International Building Code*, shall not be permitted for walls separating sleeping units in the same building.
- **E104.8.3[Add Section Title Here]** Fire partitions in Section 708.3, Fire-resistance rating of the *International Building Code*, shall not be permitted for corridor walls separating corridors from dwelling units or sleeping units in the same building.
- <u>E104.8.4[Add Section Title Here]</u> Exceptions 1 and 2 in Section 708.3, Fire-resistance rating of the *International Building Code* that allows a reduction in the fire resistance rating of corridors and separations between dwelling units and sleeping units shall not be permitted.
- **E104.8.5[Add Section Title Here]** Exception 6 in Section 708.4, Continuity of the *International Building Code* that allows elimination of fireblocking or draftstopping shall not be permitted.
- <u>E104.9 Horizontal assemblies.</u> Horizontal assemblies shall comply with the requirements of this Section.
- E104.9.1 Separation of dwelling units and sleeping units. The separation between individual dwelling units and sleeping units, and between dwelling units and sleeping units and other spaces in the building shall be fire barrier assemblies or horizontal assemblies with a minimum fire-resistance rating of 2- hour.
- <u>E104.9.2 Separation of tenant spaces.</u> <u>Individual tenant spaces in a building shall be separated by fire barrier assemblies or horizontal assemblies, or both, with a minimum fire-resistance rating of 1-hour and the requirements of Section 508, Mixed Use and Occupancy of the *International Building Code*.</u>
- E104.9.3[Add Section Title Here] The exception in Section 711.2.4.3, Fire-resistance rating of the International Building Code that allows a reduction of the fire-resistance rating of separations between dwelling unit and sleeping unit where automatic sprinkler systems are present shall not be permitted.
- **E104.10** Enclosed elevator lobby. Sprinkler protection or smoke partitions shall not be permitted to substitute for fire partitions in accordance with Section 708 for elevator lobby enclosures in Section 3007. Elevator lobbies of the *International Building Code* where fire partitions are required.
- **E104.11 Opening protectives.** The provisions of this section shall apply to opening protectives.
- **E104.11.1[Add Section Title Here]** The Exception in Section 716.5.5 Doors in interior exit stairways and ramps and exit passageways of the *International Building Code*, that eliminate the maximum transmitted temperature requirements shall not be permitted.

**E104.12 Concealed spaces.** The provisions of this section shall apply to concealed spaces.

E104.12.1 Groups R-1, R-2, R-3 and R-4. Exceptions 1 and 2 in Section 718.3.2, Groups R-1, R-2, R-3 and R-4 of the *International Building Code* that eliminate draftstopping where *automatic sprinkler systems* are present shall not be permitted for Groups R-1, R-2 or R-4 occupancies.

<u>E104.12.2 Other groups.</u> The exception in Section 718.3.3 Other groups of the <u>International Building Code that eliminates draftstopping where automatic sprinkler systems are present shall not be permitted.</u>

#### SECTION E105 INTERIOR FINISHES

<u>E105.1 General.</u> In order to limit the impact of fires on the *building* the *building* shall comply with Sections E105.1 through E105.3 and the requirements for Chapter 8 Interior Finishes of the International Building Code.

<u>E105.2 Interior wall and ceiling finishes.</u> <u>Interior wall and ceiling finishes and conform to the requirements of this section.</u>

E105.2.1Finish by occupancy. Interior wall and ceiling finishes based on occupancy shall conform to the requirements in Table E105(1). Table E105(1) shall be used in lieu of Table 803.9 INTERIOR WALL AND CEILING FINISH REQUIREMENTS BY OCCUPANCY in the International Building Code.

TABLE E105
INTERIOR WALL AND CEILING FINISH REQUIREMENTS BY OCCUPANCY

GROUP	EXIT ENCLOSURES AND EXIT PASSAGEWAYS <sup>2</sup>	CORRIDORS	ROOMS AND ENCLOSED SPACES <sup>b</sup>
A-1, A-2	A	A	<u>B</u>
A-3, A-4, A-5	Ā	A	<u>C</u>
B, E, M, R- 1, R-4	<u>A</u>	<u>B</u>	<u>C</u>
<u>F</u>	<u>B</u>	<u>C</u>	<u>C</u>
<u>H</u>	<u>A</u>	<u>A</u>	<u>B</u>
<u>l-1</u>	<u>A</u>	<u>B</u>	<u>B</u>
<u>l-2, l-3,</u> <u>l-4</u>	<u>A</u>	A	<u>B</u>
R-2	<u>B</u>	<u>B</u>	<u>C</u>
R-3	<u>A</u>	<u>C</u>	<u>C</u>
<u>s</u>	<u>B</u>	<u>B</u>	<u>C</u>
<u>U</u>	No Restrictions		

For SI: 1 inch = 25.4 mm, 1 square inch = 0.0929m2

a. Class C interior finish materials shall be permitted for wainscoting or paneling of not more than 1,000 square feet of applied surface area in the grade lobby where applied directly to a noncombustible base or over furring strips applied to a noncombustible base and fire blocked as required by Section 803.11.1 of the *International Building Code*.

- b. Requirements for rooms and enclosed spaces shall be based upon spaces enclosed by partitions. Where a fire-resistance rating is required for structural elements, the enclosing partitions shall extend from the floor to the ceiling. Partitions that do not comply with this shall be considered enclosing spaces and rooms or spaces on both sides shall be considered as one. In determining the applicability of the requirements for rooms and enclosed spaces, the specific occupancy thereof shall be the governing factor regardless of the group classification of the building or structure.
- <u>E105.2.2 Set-out construction.</u> <u>Exception 1 in Section 803.11.2, Set out construction of the International Building Code for the Class A interior finish materials where automatic sprinkler systems are provided shall not be permitted.</u>
- E105.3 Interior floor finishes. The Exception in Section 804.4.2Minimum critical radiant flux of the International Building Code International Building Code, which eliminates the requirement for minimum critical radiant flux for floor finishes and floor coverings in exit enclosures, exit passageways, and corridors where automatic sprinkler systems are provided shall not be permitted.

#### SECTION E106 FIRE PROTECTION FEATURES

- <u>E106.1 General.</u> In order to limit the impact of fires on the *building* the *building* shall comply with Sections E106.2 through E106.5 and the requirements for Chapter 9 Fire Protection Features of the *International Building Code*
- <u>E106.2 Automatic sprinkler protection.</u> An approved automatic sprinkler systems shall be provided throughout all new buildings in accordance with Section E106.2.1 through E106.2.7.
- **E106.2.1 Group** A. An automatic sprinkler system shall be provided throughout buildings and portions thereof used as Group A occupancies as provided in this section.
- **E106.2.1.1 Group** A-1. An automatic sprinkler system shall be provided for Group A-1 occupancies where one of the following conditions exists:
  - 1. The fire area exceeds 6,000 square feet (557.5m<sup>2</sup>);
  - 2. The fire area has an occupant load of 150 or more;
  - 3. The fire area is located on a floor other than a level of exit discharge serving such occupancies; or
  - 4. The fire area contains a multitheater complex.
- **E106.2.1.2 Group** A-2. An automatic sprinkler system shall be provided for Group A-2 occupancies where one of the following conditions exists:
  - 1. The fire area exceeds 2,500 square feet (232.2m<sup>2</sup>);
  - 2. The fire area has an occupant load of 50 or more; or
  - 3. The fire area is located on a floor other than a level of exit discharge serving such occupancies.
- **E106.2.1.3 Group** A-3. An automatic sprinkler system shall be provided for Group A-3 occupancies where one of the following conditions exists:
  - 1. The fire area exceeds 6,000 square feet (557.5m<sup>2</sup>);
  - 2. The fire area has an occupant load of 150 or more; or
  - 3. The fire area is located on a floor other than a level of exit discharge serving such occupancies.
- <u>E106.2.1.4 Group A-4.</u> An automatic sprinkler system shall be provided for Group A-4 occupancies where one of the following conditions exists:

- 1. The fire area exceeds 6,000 square feet (557.5m<sup>2</sup>);
- 2. The fire area has an occupant load of 150 or more; or
- 3. The fire area is located on a floor other than a level of exit discharge serving such occupancies.

**E106.2.2 Group E.** An automatic sprinkler system shall be provided for Group E occupancies as provided in this section:

- 1. Throughout all Group E fire areas greater than 6,000 square feet (557.5 m2) in area.
- 2. Throughout every portion of educational buildings below the lowest level of exit discharge serving that portion of the building.

**Exception:** An automatic sprinkler system is not required in any area below the lowest level of exit discharge serving that area where every classroom throughout the building has at least one exterior exit door at ground level.

**E106.2.3 Group F-1.** An *automatic sprinkler system* shall be provided throughout all buildings containing a Group F-1 occupancy where one of the following conditions exists:

- 1. A Group F-1 fire area exceeds 6,000 square feet (557.5m<sup>2</sup>);
- 2. A Group F-1 fire area is located more than three stories above grade plane.
- 3. The combined area of all Group F-1 *fire areas* on all floors, including any mezzanines, exceeds 12,000 square feet (1105m<sup>2</sup>).
- 4. A Group F-1 occupancy used for the manufacture of upholstered furniture or mattresses exceeds 2,500 square feet (232 m2).

E106.2.3.1 Woodworking operations. An automatic sprinkler system shall be provided throughout all Group F-1 occupancy fire areas that contain woodworking operations in excess of 2,500 square feet (232 m²) in area which generate finely divided combustible waste or use finely divided combustible materials.

**E106.2.4 Group M.** An automatic sprinkler system shall be provided throughout buildings containing a Group M occupancy where one of the following conditions exists:

- 1. A Group M fire area exceeds 6,000 square feet (557.5m<sup>2</sup>);
- 2. A Group M fire area is located more than three stories above grade plane.
- 3. The combined area of all Group M fire areas on all floors, including any mezzanines, exceeds 12,000 square feet (1105m<sup>2</sup>).
- 4. A Group M occupancy used for the display and sale of upholstered furniture or mattresses exceeds 2,500 square feet (232m ).

<u>E106.2.5 Group S-1.</u> An automatic sprinkler system shall be provided throughout all buildings containing a Group S-1 occupancy where one of the following conditions exists:

- 1. A Group S-1fire area exceeds 6,000 square feet (557.5m);
- 2. A Group S-1fire area is located more than three stories above grade plane.
- 3. The combined area of all Group S-1 fire areas on all floors, including any mezzanines, exceeds 12,000 square feet (1105m<sup>2</sup>).
- 4. A Group S-1 *fire area* used for the storage of commercial trucks or buses where the *fire* area exceeds 2,500 square feet (232m²).
- 5. A Group S-1 occupancy used for the display and sale of upholstered furniture or mattresses exceeds 2,500 square feet (2326m<sup>2</sup>).

<u>E106.2.5.1 Repair garages.</u> An automatic sprinkler system shall be provided throughout all buildings used as repair garages in accordance with Section 406 of the *International Building Code*, as shown:

- 1. <u>Buildings having two or more stories above grade plane, including basements, with a fire</u> area containing a repair garage exceeding 5000 square feet (464 m<sup>2</sup>).
- 2. <u>Buildings no more than one story above grade plane, with a fire area containing a repair garage exceeding 6,000 square feet (557.5m<sup>2</sup>).</u>
- 3. <u>Buildings with repair garages servicing vehicles parked in basements. 4. A Group S-1 fire area used for the repair of commercial trucks or buses where the fire area exceeds 2,500 square feet (232m<sup>2</sup>).</u>
- 4. A Grpi[ S-1 *fire area* usd for the repair of commercial trucks or buses where the fire area exceeds 2500 square feet (232m<sup>2</sup>)

<u>E106.2.5.2 Bulk storage of tires.</u> Buildings and structures where the area for the storage of tires exceeds 10,000 cubic feet (283m<sup>3</sup>) shall be equipped throughout with an automatic sprinkler system in accordance with Section 903.3.1.1 of the *International Building Code*.

E106.2.6 Group S-2 enclosed parking garages. An automatic sprinkler system shall be provided throughout buildings classified as enclosed parking garages in accordance with Section 406.4 Public parking garages of the International Building Code as follows:

- 1. Where the *fire area* of the enclosed parking garage exceeds 6,000 square feet (557.5m<sup>2</sup>); or
- 2. Where the enclosed parking garage is located beneath other groups.

**Exception:** Enclosed parking garages located beneath Group R-3 occupancies.

<u>E106.2.7 Group B.</u> An *automatic sprinkler system* shall be provided throughout buildings containing a <u>Group B occupancy where one of the following conditions exists:</u>

- 1. A Group B fire area exceeds 6,000 square feet (556 m<sup>2</sup>).
- 2. A Group B fire area is located more than three stories above grade plane.
- 3. The combined area of all Group B *fire areas* on all floors, including any mezzanines, exceeds 12,000 square feet (1,115 m<sup>2</sup>).

E106.3 Automatic Sprinkler Systems. Sprinkler systems shall be designed and installed in accordance with Section 903.3.1.1 NFPA 13 sprinkler systems of the *International Building Code*,. Sprinkler systems designed and installed in accordance with Section 903.3.1.2 NFPA 13R sprinkler systems of the *International Building Code* shall not be permitted.

**E106.4 Standpipes.** Standpipes shall comply with the requirements of this Section.

<u>E106.4.1[Add Section Title Here]</u> The exception to Section 905.4.1, Protection of the *International Building Code* that allows elimination of the fire-resistance rated enclosure for laterals where automatic sprinkler systems are provided shall not be permitted.

<u>E106.5Fire Alarm and Detection Systems.</u> Fire alarms and detection systems shall comply with the provisions of this Section.

E106.5.1 Manual pull station. The number of manual pull stations required in Section 907.

Fire alarm and detection systems, of the International Building Code for fire alarm systems shall not be permitted to be reduced or eliminated where automatic sprinkler systems are provided.

### SECTION E107 MEANS OF EGRESS

E107.1 General. In order to limit the impact of fires on the *building* the *building* shall comply with Sections E107.1 through E107.7 and the requirements for Chapter 10 Means of Egress of the *International Building Code*.

E107.2 Means of egress capacity factor. The means of egress capacity factor used for calculating the egress capacity for stairways in Section 1005.3.1 Stairways of the *International Building Code* shall be 0.3 inch (7.6 mm) per occupant with no reduction for automatic sprinkler protection in the building. The means of egress capacity factor used for calculating the egress capacity for other egress components in Section 1005.3.2 Other egress components of the *International Building Code* shall be 0.2 inch (5.1 mm) per occupant with no reduction for automatic sprinkler protection in the building.

<u>E107.3.Accessible means of egress.</u> Accessible means of egress shall comply with the requirements of this Section.

**E107.3.1** Exception 2 of Section 1007.3, Stairways, of the *International Building Code* that reduces in the clear width between handrails shall not be permitted.

<u>E107.3.2[Add Section Title Here]</u> Exception 3 of Section 1007.3, Stairways, of the *International Building Code* that eliminates of areas of refuge shall not be permitted.

<u>E107.3.3[Add Section Title Here]</u> Exception 2 of Section 1007.4, Elevators, of the *International Building Code* that eliminates requirements for elevator access from areas of refuge or horizontal exit shall not be permitted.

<u>E107.4 Stairways.</u> The exception for Section 1007.7.4 Stairways, of the *International Building Code* that reduces in the clear width between handrails shall not be permitted.

E107.5 Exit access. The common path of travel shall comply with the requirements in Table E107 (1). Table E107 (1) shall be used in lieu of Table 1006.2.1 SPACES WITH ONE EXIT OR EXIT ACCESS DOORWAY in the *International Building Code*.

Table E107(1)
Spaces With One Exit or One Exit Access Doorway

Space Will the Exit of One Exit Access Boothay							
	MAXIMUM OCCUPANT LOAD						
OCCUPANCY	OF	OCCUPANT LOAD					
	<u>SPACE</u>	<u>OL &lt; 30</u>	<u>OL &gt; = 30</u>				
<u>A, E, M</u>	<u>49</u>	<u>75</u>	<u>75</u>				
<u>B</u>	<u>49</u>	<u>100</u>	<u>75</u>				
<u>F</u>	<u>49</u>	<u>75</u>	<u>75</u>				
<u>H-1, H-2, H-3</u>	<u>3</u>	<u>25</u>	<u>25</u>				
H-4, H-5, I-1, I-2, I-4, R-1, R-3, R-4	<u>10</u>	<u>75</u>	<u>75</u>				
<u>I-3</u>	<u>10</u>	<u>100</u>	<u>100</u>				
<u>R-2</u>	<u>10</u>	<u>125</u>	<u>125</u>				
<u>R-3</u>	<u>10</u>	<u>125</u>	<u>125</u>				
<u>S</u>	<u>29</u>	<u>100</u>	<u>75</u>				
<u>U</u>	<u>49</u>	<u>100</u>	<u>75</u>				

For SI: 1 foot = 304.8 mm

<u>E107.6 Exits and exit access doorways.</u> Exits and exit access doorways shall comply with the requirements of this Section.

E107.6.1[Add Section Title Here] Exception 1 in Section 1016.2.1, Egress based on occupant load and common path of egress travel, of the *International Building Code* that reduces the number of means of egress shall not be permitted.

<u>E107.6.2[Add Section Title Here]</u> Exception 1 of Section 1007.1.1, Two exits or exit access doorways, of the *International Building Code* that counts scissor stairs as two exits shall not be permitted.

E107.7 Exit access travel distance. Exit access travel distance shall comply with the requirements in Table E107 (2) and this Section. Table E107 (2) shall be used in lieu of Table 1016.2 EXIT ACCESS TRAVEL DISTANCE in the International Building Code.

### Table E107(2) Exit Access Travel Distance

OCCUPANCY	DISTANCE (ft)
<u>A, E, F-1, M, R, S-1</u>	<u>200</u>
<u>l-1, l-2</u>	<u>200</u>
<u>B</u>	<u>200</u>
<u>F-2, S-2, U</u>	<u>300</u>
<u>H-1</u>	<u>75</u>
<u>H-2</u>	<u>100</u>
<u>H-3</u>	<u>150</u>
<u>H-4</u>	<u>175</u>
<u>H-5</u>	<u>200</u>
<u>l-3, l-4</u>	<u>150</u>

a. See the following sections of the *International Building Code* for modifications to exit access travel distance requirements:

E107.7.1[Add Section Title Here] Distance limitations through atrium spaces shall conform to Section 404, Atriums of the *International Building Code*.

**E107.7.2[Add Section Title Here]** Exit access in buildings with one exit shall conform to Section 1006.3.3, Single exits of the *International Building Code* 

**E107.8 Corridors.** Corridors shall comply with the requirements of this Section.

**E107.8.1[Add Section Title Here]** The fire-resistance rating of corridor walls shall be at least 1-hour.

**E107.8.2[Add Section Title Here]** Exception 2 in Section 1019.4, Dead ends, of the *International Building Code* that increases the length of dead-end corridors shall not be permitted.

#### **SECTION E108**

Section 402.8: For the distance limitation in malls.

Section 404.9: For the distance limitation through an *atrium* space.

Section 407.4: For the distance limitation in Group I-2.

Sections 408.6.1 and 408.8.1: For the distance limitations in Group I-3.

Section 411.4: For the distance limitation in special amusement buildings.

Section 1006.2.2.2: For the distance limitation in refrigeration machinery rooms.

Section 1006.2.2.3: For the distance limitation in refrigerated rooms and spaces.

Section 1006.3.3 For buildings with one exit.

Section 1028.7: Increased distance limitation shall only apply to smoke-protected and open-air assembly seating.

Section 3103.4: For temporary structures.

Section 3104.9: Increased distance limitation shall only apply to pedestrian walkways in accordance with Exception No. 2.

#### **EXTERIOR WALLS**

E108. 1 General. Exterior wall coverings shall comply with Sections E108.2 through E108.4 and the requirements for Exterior Walls in Chapter 14 and Plastics in Chapter 26 of the International Building Code.

<u>E108.2Exterior wall covering limitations for reduced damage from fire.</u> Exterior wall coverings shall comply with E108.2.1 and E108.2.2 to reduce damage from fire exposure.

**Exception.** These criteria shall not apply where Sections 1406.2.1 through 1406.2.3 of the *International Building Code* are satisfied.

E108.2.1Vinyl siding and Exterior insulation and finish systems (EIFS). Vinyl siding and Exterior insulation and finish systems (EIFS) shall only be permitted to be installed on exterior walls of buildings with a minimum fire separation distance of 30 feet.

<u>E108.2.2Fire Separation 5 Feet or Less.</u> Combustible exterior wall coverings are not permitted on exterior walls having a fire separation distance or 5 feet (1524 mm) or less.

<u>E108.3Exterior wall covering limitations for reduced damage from hail.</u> <u>Vinyl siding and Exterior insulation and finish systems (EIFS) shall comply with sections E108.3.1 and E108.3.2.</u>

E108.3.1Hail Exposure regions. Hail exposure regions in Figure E108 (1) shall be as follows:

- (a) Moderate One or more hail days with hail diameters greater than 1.5 in (38 mm) in a twenty (20) year period.
- **(b) Severe** One or more hail days with hail diameters greater than 2.0 in (50 mm) in a twenty (20) year period.

E108.3.2 Exterior wall coverings subject to hail exposure. Wall coverings used in regions where hail exposure is Moderate or Severe, as determined in accordance with Section E108.3.1 and Figure E108 (1), shall be tested, classified, and labeled in accordance with UL 2218 or FM 4473.

<u>E108.4 Exterior wall covering limitations for reduced damage from wind.</u> <u>Vinyl siding and Exterior insulation and finish systems (EIFS) shall only be permitted to be installed on exterior walls of buildings located as follows:</u>

- 1. Regardless of the Risk Category, in areas where  $V_{ult}$  as determined in accordance with Figure 1609A does not exceed 115 miles per hour (45 m/s) and the building height is less than or equal to 40 feet (12 192 mm) in Exposure C.
- 2. Regardless of the Risk Category, in areas where  $V_{ult}$  as determined in accordance with Figure 1609A exceeds 115 miles per hour (45 m/s) or the building height is equal to 40 feet (12192 mm) or greater in Exposure C, vinyl siding shall be permitted on exterior walls when tested in accordance with ASTM D5206 using wind speed not less than the wind speed applicable for the building location.

#### SECTION E109 ROOF ASSEMBLIES

- <u>E109.1 General.</u> Roof coverings shall also comply with Sections E109.2 through E109.4 and the requirements for Chapter 15 Roof Assemblies and Rooftop Structures of the *International Building Code*,
- **E109.2 Non-classified roofs.** Non-classified roof coverings in accordance with Section 1505.5 Non-classified roofing of the International Building Code shall not be permitted on buildings.
- E109.3 Roofs in Warm and Dry Climates. Roofs in climate zones 1, 2, 3, 4, 5B (dry), and 6B (dry) of the International Energy Conservation Code (IECC) shall have a Class A roof covering or Class A roof assembly according to ASTM E108 or UL 790. For roof coverings where the profile allows a space between the roof covering and roof decking, the space at the eave ends shall be firestopped to preclude entry of flames or embers.
- E109.4 Roof coverings subject to hail exposure. Roof coverings used in regions where hail exposure is Moderate or Severe, as determined in accordance with Section E109.4.1 and Figure E108 (1), shall be tested, classified, and labeled in accordance with UL 2218 or FM 4473.
- **E109.4.1[Add Section Title Here]** Hail Exposure regions in Figure E108 (1) shall be as follows:
  - (a) Moderate One or more hail days with hail diameters greater than 1.5 in (3 mm) in a twenty (20) year period.
  - (b) Severe One or more hail days with hail diameters greater than 2.0 in (50 mm) in a twenty (20) year period.

#### SECTION E110 STRUCTURAL

- E110.1 General. In order to limit the impact of loads from snow, wind, floods and earthquakes on the building the building shall comply with Sections E110.1 through E110.7 and the requirements for Chapter 4 Special Detailed Requirements Based on Use And Occupancy and Chapter 16 Structural Design of the International Building Code.
- <u>E110.2 Importance factors by risk category.</u> The minimum design loads for buildings shall be based on the Importance Factors in Table E110 (1).

### Table E110(1) Importance Factors by Risk Category

Risk Category from Table 1604.5 in the IBC	Snow Importance Factor, I <sub>s</sub>	<u>lce</u> <u>Importance</u> <u>Factor, I<sub>i</sub></u>	Wind Importance Factor, I <sub>w</sub>	Seismic Importance Factor Ig 0.2 Spectral Response	
				<=0.40 g	>0.40 g
<u>l</u>	<u>0.95</u>	0.95	1.20	1.00	1.20
<u>II</u>	<u>1.20</u>	<u>1.20</u>	1.20	1.00	1.20
<u>III</u>	<u>1.25</u>	<u>1.40</u>	<u>1.15</u>	<u>1.25</u>	<u>1.40</u>
<u>IV</u>	<u>1.30</u>	<u>1.40</u>	<u>1.15</u>	<u>1.50</u>	<u>1.65</u>

<u>E110.3 Snowloads.</u> In order to limit the impact of snow on the *building* the Snow Load Importance Factor, I<sub>S</sub>, shall be determined from Table E110 (1).

<u>E110.4 Wind loads.</u> In order to limit the impact of wind on the *building* the Wind Load Importance Factor, I<sub>W</sub>, shall be determined from Table E110 (1). Component and cladding loads shall be

<u>determined for the design wind speed determined in accordance with Section 1609.1.1 Determination of wind loads of the *International Building Code* and defined assuming <u>terrain Exposure C regardless</u> of the actual local exposure.</u>

**E110.5 Flood loads.** Buildings designed and constructed in flood hazard areas defined in Section 1612.2 Definitions of the *International Building Code* shall comply with the following.

<u>E110.5.1Floors above base flood elevation.</u> Floors required by ASCE 24 to be built above base flood elevations shall have the floor and their lowest horizontal supporting member not less than the higher of the following:

- 1. Design flood elevation,
- 2. Base flood elevation plus 3 feet, or
- 3. Advisory base flood elevation plus 3 feet, or
- 4. 500-year flood, if known

<u>E110.5.2 Flood protective works.</u> Buildings designed and constructed in accordance with ASCE 24 shall not consider levees or floodwalls for providing flood protection during the design flood.

<u>E110.5.3 Protection of mechanical, plumbing and electrical systems.</u> <u>Mechanical, plumbing and electrical systems, including plumbing fixtures and utility connections, shall comply with the following:</u>

1. All components shall be elevated above the design *flood* elevation.

**Exception:** Electrical systems, equipment and components, and heating, ventilating, air conditioning, and plumbing appliances, plumbing fixtures, duct systems and other service equipment shall be permitted to be located below the design flood elevation provided that all elements are designed and installed to prevent water from entering or accumulating within the components and to resist hydrostatic and hydrodynamic loads and stresses, including the effects of buoyancy. Electrical wiring systems shall be permitted to be located below the design flood elevation provided they conform to the provisions of NFPA70.

2. Where break away wall systems are required, vertical runs extending below the lowest habitable floor shall be protected by columns or other structural elements that are not part of any break away wall system and shall not be connected to any break away elements.

E110.6 Earthquake loads. In order to limit the impact of seismic events on the building the Seismic Load Importance Factor, Ie, shall be determined from Table E110 (1). The building shall also comply with Sections E110.6.1 and E110.6.2.

<u>E110.6.1 Near fault sites.</u> <u>Buildings are not permitted on sites where the ground surface has the known potential to rupture at the structure due to ground motion. Determination shall be based on fault zones (areas subject to severe ground dislocations) that have been established and mapped.</u>

E110.6.2 Seismic Design Categories C, D, E and F. Where the seismic design category is determined to be C, D, E or F in accordance with Section 1613.3.5 Determination of seismic design category of the International Building Code, the building shall be designed by a registered design professional.

<u>E110.7 Atmospheric ice loads.</u> In order to limit the impact of atmospheric ice load events on the <u>building</u> the ice- importance factor, I<sub>i</sub>, shall be determined from Table E110 (1).

<u>E110.8 Storm Shelters.</u> <u>Buildings</u> and structures shall be provided with storm shelters conforming to the requirements of Section 423 of the <u>International Building Code</u> where required by <u>Section</u> E110.8.1.

<u>E110.8.1 Storm shelters required.</u> Storm shelters shall be provided for occupants of buildings in accordance with Sections E110.8.1.1, E110.8.1.2 and E110.8.2.3.

#### **Exceptions:**

- 1. Buildings meeting the requirements for shelter design in ICC/NSSA 500.
- 2. Where storm shelters within 1/4-mile of the proposed building are available and have adequate size to accommodate the added occupant load of the proposed building.
- 3. Where the code official determines the *building* size, location or occupant load does not warrant shelters.

E110.8.1.1 Hurricane areas. Buildings in hurricane-prone regions assigned to Group A-3 (community halls, schools and libraries), B (civic administration), E, I-1, I-2, I-3, M, R and buildings assigned to Occupancy Categories III and IV in accordance with Section 1604.5 Risk category of the International Building Code.

E110.8.1.2 Tornado areas. Buildings assigned to Group A-3 (community halls, schools and libraries), B (civic administration), E, I-1, I-2, I-3, M, R and buildings assigned to Occupancy Categories III and IV in accordance with Section 1604.5 Risk category of the International Building Code in areas where the shelter design wind speed for tornadoes of Figure 304.2(1) of ICC/NSSA 500 is 250 mph.

<u>E110.8.1.3 Combined hurricane and tornado shelters.</u> Where combined hurricane and tornado shelters are provided the shelter shall comply with the more stringent requirements of ICC/NSSA-500 for both types of shelters.

<u>E110.9 Wildland.</u> In order to limit the impact of wildland fires on the *building* the *building* shall comply with Sections E110.9.1 through E110.9.3

<u>E110.9.1 Wildland Fires.</u> The provisions of the International Code Council (ICC) <u>International Wildland-Urban Interface Code</u> shall apply to the construction, alteration, movement, repair, maintenance and use of any building, structure or premises within the wildland interface areas in this jurisdiction.

**E110.9.2 Exterior walls.** Exterior wall requirements shall be based on the Fire Hazard Severity specified in Table 502.1 FIRE HAZARD SEVERITY in the International Wildland-Urban Interface Code.

**E110.9.3 Smoke Detection**. An automatic smoke detection system shall be installed throughout buildings located within areas designated by the jurisdiction as being a wild land urban interface area.

#### E111 REFERENCED STANDARDS

American Society of Civil Engineers
Structural Engineers Institute

#### ASCE/SEI

1801 Alexander Bell Drive Reston, VA 20191-4400

24-13 Flood Resistant Design and Construction

ASTM International
100 Barr Harbor Drive
West Conshohocken, PA 19428-2959

#### **ASTM**

E108-11 Standard Test Methods for Fire Tests of Roof
Coverings
D4226-11 Standard Test Methods for Impact Resistance
of Rigid Poly(Vinyl Chloride) (PVC) Building Products
D5206-13 Standard Test Method for Windload Resistance of Rigid
Plastic Siding

Factory Mutual Global Research
Standards Laboratories Department
1301 Atwood Avenue, P.O. Box 7500
Johnston, RI 02919

#### FΜ

FM 4473-11 Specification Test Standard for Impact Resistance
Testing of Rigid Roof Materials by Impacting With
Freezer Ice Balls

International Code Council, Inc. 500 New Jersey Ave, NW 6<sup>th</sup> Floor
Washington, DC 20001

#### **ICC**

#### **NFPA**

National Fire Protection Association

1 Batterymarch Park

Quincy, MA 02269

NFPA 13-13 Standard for the Installation of Sprinkler Systems
Standard for the Installation of Sprinkler Systems in
NFPA 13R-13 Residential Occupancies Up to and Including Four
Stories in Height
NFPA 70-11 National Electrical Code

#### <u>UL</u>

Underwriters Laboratories Inc.
333 Pfingsten Road
Northbrook, IL 60062

<u>UL 790-04</u> <u>Standard Test Methods for Fire Tests of Roof</u> Coverings – with revisions through October 2008

#### <u>UL 2218-10 Impact Resistance of Prepared Roof Covering Materials</u>

**Reason:** This reason statement has the following four segments to explain the reasons for this change: (A) Background on these criteria with regard to the ICC code development process; (B) Substantiation for sustainability through enhanced resilience; (C) Additional life safety benefits for occupants through enhanced resilience and (D) General background information identifying the need for enhanced property protection and functional resilience to strengthen the built environment.

(A)

Similar criteria were submitted as proposed mandatory provisions of the 2012 edition of the International Building Code. Committee members identified these types of criteria as having merit but recommended that they be proposed to the International Building Code. Proposals were submitted as mandatory requirements within the body of the International Building Code and also as an optional appendix. Both approached where disapproved for the International Building Code as not being minimum requirements for general construction. Committee members suggested that these types of criteria be addressed in the International Green Construction Code. Thus these criteria are being presented as an optional appendix to the International Green Construction code.

It is noteworthy that state and local jurisdictions are considering criteria for enhanced resilience in their general building code, superseding the criteria of the I-Codes. For example the State of Georgia, under a U.S. Department of Housing and Urban

Development grant and adopted an optional appendix to their statewide code to permit jurisdictions to adopt and enforce criteria for enhanced resiliency. Many jurisdictions like Lake County Illinois have adopted flood criteria that is more stringent the than the criteria in the I-Codes. As jurisdictions are adopting more stringent criteria for all buildings, criteria for enhanced resilience should be a prerequisite for all green or sustainable buildings to provide acceptable levels of longevity, durability, robustness, improved life safety, ease of adaptability for reuse as well as resistance to disasters. Such provisions will reduce time and resources for disaster response and recovery as well as helping to assure community continuity by better maintaining revenues and places for employment and to house employees.

The sustainability benefits of enhanced resiliency in building design and construction are not limited to the general continuity and welfare of communities but also have a significant role to minimize negative environmental impacts should disasters occur. The U.S. Army Corps of engineers reported that 44 million cubic yard of building materials and contents were disposed of in land following Hurricane Katrina. Most of the materials were not salvageable because they were contaminated. This is the equivalent of laying 21 cubic foot refrigerators end to end twice around the equator. Provisions for enhanced resiliency such as elevating habitable spaces above a specific natural flood elevation can significantly minimize the amount of materials disposed because they are damaged and contaminated. Reports after the tornado strike in Moore, Oklahoma advised that is placed on a single debris pile the pile of debris would have been more than a mile high. More resilient construction would clearly minimize the amount of damage, may not from a direct path of the funnel of an EF5 tornado, but at least for the lower perimeter wind forces and flying debris.

(B)

The following are reports of dollar loss to property from wind, cold weather and fire disasters.

- The American Society of Civil Engineers reported in *Normalized Hurricane Damage in the United States*, 1900 2005, National Hazard Review, ASCE 2008, that property damage from hurricanes was 81 billion dollars in 2005.
- The National Weather Service reports that U.S. property damage due to winter storms and ice exceeded 1.5 billion dollars in 2009.
- Fire Losses in the United States During 2009 by the National Fire Protection Association, August 2010 shows that property loss due to structure fires in buildings other than one and two family dwellings was approximately 4.5 billion dollars.

Increasing the stringency of the design criteria of buildings for hazards such as wind, snow or fire results in more robust buildings. Such requirements reduce the amount of energy and resources required for repair, removal, disposal and replacement of building components and systems damaged from these disasters. A further benefit is a reduction in the amount of damaged building materials and content entering landfills.

While there has not been a proportionate increase in either frequency of events (which have remained relatively constant) construction put in place (which has maintained an upward trend of trend of 10% per decade or 40% over last four decades) or demographics (population growth even in the fastest growing regions has 10% per decade or 40% over the same time period) property losses due to natural disasters, adjusted to 2010 dollars, have increased by over a staggering 3500%, see Figure 1. Losses from fire, adjusted to 2010 dollars, have increased by 85% per fire, see Figure 2.

Figure 1 Increase in Property Losses Due to Natural Disasters, excluding Flood

Flood losses not collected by private insurance companies



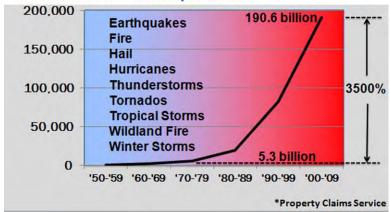
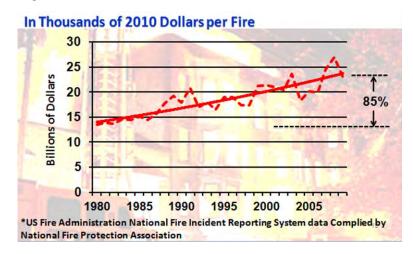


Figure 2 Increase in Fire Losses Per Structure Fire



These specific requirements help reduce commonly occurring property losses. Flooding:



#### Hurricanes:



Source: U.S. Navy photo by Chief Petty Officer Johnny Bivera Katrina Aftermath Seismic Events:

SourceFederal Emergency Management Agency



Earthquake damage to personal property.





#### Source - Institute for Business and Home Safety

In many instances roof collapse due to snow loads not only results in damage to roof and building contents below but may also remove lateral support, allowing walls to collapse.





Source: Federal Emergency Management Agency, photograph taken by Lara Shane of FEMA.

Homes and businesses that are not designed and constructed to provide an appropriate level of resilience are at greater risk in high wind exposures.

#### Tornadoes:



Source: Oklahoma Department of Emergency Management

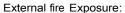
Storm shelters and safe rooms really work

#### Structure Fires:



Source: Northeast Fire Safety Construction Advisory Council

Fire containment achieved with compartmentation minimizes damage due to fire, smoke and water used for suppression.





Source: Brick Institute of America Region 9.

Siding on a building nearly 100 feet away from a burning building needs to be replaced.





Source: Federal Emergency Management Agency



### Topography, vegetative fuels and drought contribute to the potential for devastating wildfires

Wind Damage - Attachment

Source - Portland Cement Association - photo by Steve Skalko

#### Damage to siding and sheathing as a result of high winds

Wind Damage - System Failure



Source - Institute for Business & Home Safety

Wind damage to lightweight exterior wall covering.

Hail impact: Horizontal Surfaces



Source: National Oceanic and Atmospheric Administration, National Weather Service.

# Roof shingles need to be removed, disposed and replaced due to hail damage Hail Impact: Vertical Surfaces



Source National Oceanic and Atmospheric Administration, National Weather Service

Siding needs to be removed, disposed and replaced due to hail damage.

#### Rodentproofing:



Source: Image provided with permission from Alternative Building Services: www.altbuildingservices.com.

Building elements in need of repair due to rodent damage. Undetected damage can compromise the integrity of the building thermal envelope and moisture protection.

Further benefits are enhanced security and occupant comfort; potentially less demand on community resources required for emergency response; and allowing facilities to be more readily adapted for re-use if there is a change of occupancy in the future.

(C)

The 1987 landmark report "America Burning" (Report of the National Commission on Fire Prevention and Control) recommended the increased use of automatic sprinkler systems, and the sprinkler trade-off concept as a financial incentive to encourage the installation of sprinklers in buildings to enhance life safety to the benefit of the building occupants. Automatic fire sprinklers designed for the intended fire load that are installed correctly and maintained to operate with adequate water supply are undoubtedly have contributed significantly to reduced loss of life and reduced property damage. However, for the last two decades hundreds of sprinkler trade-offs have been incorporated into model building codes such as the International Building Code that drastically reduce built-in fire protection when sprinklers are present. The result is considerably less fire safety layers in a building and significant reliance only on the sprinkler system for occupant safety.

There is increasing concern about the reduction or complete elimination of fire rated assemblies based on reliance of automatic sprinklers. To address this concern this proposal removes many of the sprinkler trade-offs in order to encourage increase fire safety and resilience of buildings through a combination of fire resistant construction and sprinklers protection.

Too, natural disasters such earthquakes, hurricanes and floods disrupt water supplies and power to buildings adversely affecting the life safety systems such as sprinkler protection and fire alarm systems. These events also damage gas mains serving buildings resulting in gas leaks and increased fire incidents. Without the fire safety layers of sprinklers and fire alarms, the building will not be able to withstand as big of a fire and will fail sooner, putting occupants and especially firefighters at great risk. This proposal encourages enhanced resilience to these natural disasters to reduce fire safety risk to the occupants.

It has been widely accepted that when buildings are constructed with an appropriate combination of active and passive fire protection using the concept of fire safety layering, they are more resilient and better able to ensure continuity of operations, improved sustainability, increased durability, increased adaptability for reuse, increased resistance to disasters, and improved life safety for occupants and firefighters.

(D)

Minimum building requirements whether through energy codes, plumbing codes, mechanical codes, zoning codes, or basic building codes, do not encourage truly sustainable buildings. The proposal attempts to integrate the concepts of the *Whole Building Design Guide* (WBDG) into the International Building Code as a non-mandatory Appendix. This allows adopting jurisdictions the option of incorporating code requirements into the building code to improve the resilience of the built environment without the need to add another code to the community requirements.

The WBDG, developed in partnership between the National Institute of Building Sciences (NIBS) and the Sustainable Building Industries Council (SBIC), has as its key concepts: accessible, aesthetics, cost-effective, <u>functional/operational</u>, historic preservation, productive, <u>secure/safe</u>, and sustainable.

There are numerous references about the economic, societal, and environmental benefits that result when enhanced functional resilience for <u>resource minimization</u> are integrated into building design and construction. Six examples demonstrating the importance and supporting the concepts are:

### Natural Hazard Mitigation Saves: An Independent Study to Assess the Future Savings from Mitigation Activities

National Institute of Building Sciences Multi-Hazard Mitigation Council - 2005

One of the findings in this report is "The analysis of the statistically representative sample of FEMA grants awarded during the study period indicates that a dollar spent on disaster mitigation saves society an average of \$4." The programs studied often addressed issues and strategies other than enhanced disaster resistance of buildings and other structures. However, more disaster-resistant buildings enhance life safety; reduce costs and environmental impacts associated with repair, removal, disposal, and replacement; and reduce the time and resources required for community recovery.

#### 2. Five Years Later - Are we better prepared?

Institute for Business and Home Safety - 2010

This IBHS report states: "When Hurricane Katrina made landfall on Aug. 29, 2005, it caused an estimated \$41.1 billion in insured losses across six states, and took an incalculable economic and social toll on many communities. Five years later, the recovery continues and some residents in the most severely affected states of Alabama, Louisiana and Mississippi are still struggling. There is no question that no one wants a repeat performance of this devastating event that left at least 1,300 people dead. Yet, the steps taken to improve the quality of the building stock, whether through rebuilding or new construction, call into question the commitment of some key stakeholders to ensuring that past mistakes are not repeated." This report indicates that there is a need to implement provisions to make buildings more disaster-resistant. Clearly this suggests that functional resilience should at least be integrated into the design and construction of sustainable buildings.

#### 3. National Weather Service Office of Climate, Water and Weather Services

National Oceanic and Atmospheric Administration (NOAA) - 2010

Data provided on the NOAA website [www.weather.gov/os/hazstats.shtml] indicates that the average annual direct property loss due to natural disasters in the United States exceeds of \$35,000,000,000. This does not include indirect costs associated with loss of residences, business closures, and resources expended for emergency response and management. These direct property losses also do not reflect the direct environmental impact due to reconstruction after the disasters. Functional resilience will help alleviate the environmental impact and minimize both direct and indirect losses from natural disasters.

#### 4. Global Climate Change Impacts in the United States

#### U.S. Global Change Research Program (USGCRP)- 2009

The USGCRP includes the departments of Agriculture, Commerce, Defense, Energy, Health and Human Services, Interior, State and Transportation; National Aeronautic and Space Administration; Environmental Protection Agency, USA International Development, National Science Foundation and Smithsonian Institution

The report identifies that: "Climate changes are underway in the United States and are projected to grow. Climate-related changes are already observed in the United States and its coastal waters. These include increases in heavy downpours, rising temperature and sea level, rapidly retreating glaciers, thawing permafrost, lengthening growing seasons, lengthening ice-free seasons in the ocean and on lakes and rivers, earlier snowmelt, and alterations in river flows. These changes are projected to grow." The report further identifies that the: "Threats to human health will increase. Health impacts of climate change are related to heat stress, waterborne diseases, poor air quality, extreme weather events, and diseases transmitted by insects and rodents. Robust public health infrastructure can reduce the potential for negative impacts." Key messages in the report on societal impacts include:

- City residents and city infrastructure have unique vulnerabilities to climate change. "
- Climate change affects communities through changes in climate- sensitive resources that occur both locally and at great distances."
- Insurance is one of the industries particularly vulnerable to increasing extreme weather events such as severe storms, but it can also help society manage the risks."

Sustainable building design and construction cannot be about protecting the natural environment without consideration of the projected growth in severe weather. Minimum codes primarily based on past natural events

are not appropriate for truly sustainable buildings. Buildings expected to have long term positive impacts on the environment must be protected from these extreme changes in the natural environment. The provisions for improved property protections are necessary to reduce the amount of energy and resources associated with repair, removal, disposal, and replacement due to routine maintenance and damage from disasters. Further such provisions reduce the time and resources required for community disaster recovery.

5. Sustainable Stewardship - Historic preservation plays an essential role in fighting climate change,

Traditional Building, National Trust for Historic Preservation - 2008

In the article Richard Moe summarizes the results of a study by the Brookings Institution which projects that by 2030 we will have demolished and replaced 82 billion square feet of our current building stock, or nearly 1/3 of our existing buildings, largely because the vast majority of them weren't designed and built to last any longer. Durability, as a component of functional resilience, can reduce these losses.

#### 6. Opportunities for Integrating Disaster Mitigation and Energy Retrofit Programs

Senate Environment and Public Works Committee Room, Dirksen Senate Office Building, Washington, D.C. - 2010

During this panel discussion a representative of the National Conference of State Historic Preservation Officers noted that more robust buildings erected prior to 1950 tend to be more adaptable for reuse and renovation. Prior to the mid-1950s most local jurisdictions developed their own building code requirements that uniquely addressed the community's needs, issues and concerns. Pre-1950 building codes typically resulted in more durable and robust construction that lasts longer.

The total environmental impact of insulation, high efficiency equipment, components, and appliances, low-flow plumbing fixtures, and other building materials and contents are relatively insignificant when rendered irreparable or contaminated and must be disposed of in landfills after disasters. The US Army Corps of Engineers estimated that after Hurricane Katrina nearly 1.2 billion cubic feet of building materials and contents ended up in landfills. This is analogous to stacking enough refrigerators a fifth of the way to the moon or placing them end to end around the equator of the Earth twice.

Cost Impact: Will increase the cost of construction

GG338-14: APPENDIX E (NEW)-SKALKO909

#### GG339-14

#### Appendix R (New)

**Proponent:** Tien Peng, National Ready Mixed Concrete Association, representing National Ready Mixed Concrete (tpeng@nrmca.org); Stephen Szoke, Portland Cement Association, representing Portland Cement Association (sszoke@cement.org)

#### Add new text as follows:

### APPENDIX R RESILIENT DESIGN AND CONSTRUCTION

The provisions in this appendix are not mandatory unless specifically mandated under Section 302 Jurisdictional Requirements. If indicated, the provisions of this appendix are intended to be used in conjunction with the requirements of the International Building Code and requires design strategies that reduce the environmental impact of the building due to repair and retrofit resulting from hazard events including fires, earthquakes, hurricanes, tornadoes, floods, hail, snow and other natural or man-made hazards.

R101.1 Purpose. Improve public safety and disaster resilience by designing the project building to resist hazards above the minimum requirements in the International Building Code including fire, snow, wind, floods, earthquake, hail and other natural or man-made hazards to reduce the environmental impacts associated with extracting, processing, transporting and installing materials for repairing, replacing and/or retrofitting a building after a disaster. The requirements for this section shall be performed in accordance with Section R101.2.

R101.2 Requirements. Demonstrate reduced environmental impacts from disaster resilient design for natural and man- made hazards through whole-building life cycle assessment of the project building. To meet the requirement, two building designs shall be completed, a reference building and project building, and life cycle assessment performed on each building. The reference building shall be designed to the minimum requirements of this code and the minimum loads and hazards of the International Building Code and the project building shall be designed to a higher level of loads and hazards. Taking into account the probability of the buildings being subjected to project building loads and hazards over a 75-year life of the buildings, estimate damage to the buildings and the environmental impact of repairing, replacing and retrofitting the buildings and include these impacts in the life cycle assessment.

- 1. The life cycle assessment shall demonstrate that the building project achieves not less than a 5-percent improvement in environmental performance for global warming potential and at least two of the following impact measures, as compared to a reference design of similar usable floor area, function, materials and configuration that meets the minimum requirements of this code and the requirements of the International Building Code.
  - 1.1. Acidification potential.
  - 1.2. Eutrophication potential.
  - 1.3. Ozone depletion potential.
  - 1.4. Smog potential.
  - 1.5. Depletion of non-renewable energy resources.
  - 1.6. Depletion of non-renewable material resources.
  - 1.7. Use of renewable material resource.
  - 1.8. Use of renewable primary energy.
  - 1.9. Consumption of freshwater.
  - 1.10. Hazardous waste.
  - 1.11. Non-hazardous waste.
  - 1.12. Impact(s) and potential impact(s) on biodiversity.

#### 1.13. Toxicity related to human health, the environment or both.

- 2. The reference and project buildings shall utilize the same life cycle assessment tool.
- 3. The life cycle assessment tool shall be approved by the code official.
- 4. Building operational energy shall be included.
- 5. Building process loads shall be permitted to be included.
- 6. Maintenance and replacement schedules and actions for components shall be included in the assessment.
- 7. The full life cycle, from resource extraction to demolition and disposal, including but not limited to, onsite construction, maintenance and replacement, relocation and reconfiguration, and material and product embodied acquisition, process and transportation energy, shall be assessed.
- 8. The complete building envelope, structural elements, inclusive of footings and foundations, and interior walls, floors and ceilings, including interior and exterior finishes, shall be assessed to the extent that data are available for the materials being analyzed in the selected life cycle assessment tool.
- 9. The life cycle assessment shall conform to the requirements of ISO 14044.

Reason: The consequences of natural disasters have become increasingly real, personal and devastating. In 2012, there were 11 natural disasters costing \$1 billion or more in damage, making 2012 the second highest year with billion-dollar disasters[i]. Early season tornadoes, the widespread and intense drought that covered at least 60 percent of the contiguous U.S. and Hurricane Sandy are expected to go down in history as the most costly weather-related disasters in U.S. history. Now, with the world's attention on the Philippines after Typhoon Haiyan, communities must rethink the way we build to meet the challenge of natural or man-made disasters.

Globally, insurers lost at least \$108 billion on disasters in 2011 and \$77 billion in 2012[ii]. Reinsurer Swiss Re Ltd. said that 2011 was the second-worst year in the insurance industry's history. Only 2005, with Hurricane Katrina and other major storms, were more costly [iii]. However, most of the increased disaster losses cannot be attributed to an increased occurrence of hazards but with changes in population migration and wealth. Frequency of major US hurricane landfalls has remained constant in the last 60 years[iv], and the trend of strong to violent tornadoes (F3+) has, in fact, decreased since 1954[v]. So what cause is attributed to the increase in losses? In the last several decades, population in the United States has increased and migrated toward the coasts, concentrating along the earthquake-prone Pacific coast and the hurricane-prone Atlantic and Gulf coasts. Over 60% of the U.S. population lives within 50 miles of one of its coasts (including the Great Lakes)[vi]. At the same time, wealth and the value of their possessions have increased substantially. For example, while California's Los Angeles County accounts for only 2.5% and Florida's Dale County account for only 14% of their respective states land area, yet they contain 30% of their state's property value[vii]. These changes in concentration of population and property values are significant contributors to the increased property losses from natural hazards. Moreover, many elements of our aged infrastructure are highly vulnerable to breakdowns that can be triggered by relatively minor events[viii].

Disasters result not as much from the destructive agent itself but from the way in which communities are (or are not) prepared. Disasters happen when the natural systems are encroached upon by human development. There is no such thing as a natural disaster. The extent of disruption caused by a disaster is greatly influenced by the degree to which society chooses be fortified for the event.

Buildings, when designed to minimum code requirements, are intended to experience controlled damage and provide minimum life safety. Therefore even if the building must be demolished or significantly repaired after a major earthquake, hurricane, tornado, fire or flood, it has met the intent of the code. For projects in high-risk areas, this minimal level of performance results in significant additional material impacts following a major natural or man-made event.

The term 'sustainability' usually describes some aspect of maintaining our resources from the environment to the quality of life, over time. It can also refer to the ability to tolerate—and overcome—degradation of natural environmental services, diminished productivity and reduced quality of life inflicted by human's relationships to the planet and each other.

Critical infrastructures and other essential services have enabled societies to thrive and grow and become increasingly interconnected and interdependent from the local to global levels. As a society, we have placed a great deal of emphasis on recycling rates and carbon footprints. It is ironic that we are surprisingly willing to invest considerable amounts of upfront capital for a building that achieves a modest savings in energy efficiency, yet be we are completely satisfied if the structure meets only the code minimum requirements for seismic or wind load and is significantly damaged during these events.

A sustainable building should be designed to sustain minimal damage due to natural disasters such as hurricanes, tornadoes, earthquakes, flooding and fire. Otherwise, the environmental, economic and societal burden of our built environment could be overwhelming. A building that requires frequent repair and maintenance or complete replacement after disasters would result in unnecessary cost, from both private and public sources, and environmental burdens including the energy, waste and emissions due to disposal, repair and replacement. It doesn't make sense to design a modern building, commercial or residential, to meet the green code requirements that could be easily destroyed as a result of a hurricane, earthquake or other force of nature. That would mean that

all of the green technology and strategies used in the building would go to the landfill. What is the point of installing low flush toilets in a home to conserve water if it ends up in a landfill after a tornado blows through? Therefore, this proposal provides a performance pathway to demonstrate the environmental impact reduction through resilient design and construction. To meet the requirements of this section, the two designs shall be documented in separate life cycle assessment models, and the material quantities of the structural and non-structural materials over the 60-year building life shall be compared. The assessment shall demonstrate a reduction in life cycle impacts over the buildings lifetime including the impacts of repair and replacement.

This section is similar to section 303.1 of this code on Whole Building Life Cycle Assessment except in this case the design is increased over and above the minimum requirements of the IgCC and the IBC such that the project building will resist minimum design loads and other requirements with lower damage than it would otherwise experience during a natural or man-made event.

It is apparent that there needs to be significant shift in how we address natural disasters, moving away from the traditional focus on response and recovery toward emphasis on resiliency, that is, preventive actions to reduce the effects of a natural hazard. The goal of this requirement is to protect the building and its contents in addition to protecting the occupants, resulting in improved performance over the building life reducing environmental, societal and economic burdens of the building.

#### Bibliography:

[i]National Oceanic and Atmospheric Administration (NOAA) National Climate Data Center. 2011. http://www.ncdc.noaa.gov/billions. Accessed October 2013

[iii]Masters, J. 2011. "2011's Billion-Dollar Disasters: Is climate Change to Blame?" Weatherwise, March-April 2012, http://www.weatherwise.org/Archives/Back%20Issues/2012/MarchApril%202012/dollar-dis asters-full.html.

[iii]Swiss Re website. News Release, 27 March 2013, Zurich. http://www.swissre.com/media/news releases/nr 20130327 sigma natcat 2012.html. Accessed October 2013

[iv]Weinkle, J., et. al. July 2012. "Historical Global Tropical Cyclone Landfalls" http://sciencepolicy.colorado.edu/admin/publication files/2012.04.pdf

[V]National Oceanic and Atmospheric Administration (NOAA) National Climate Data Center. 2013. "U.S. Tornado Climatology", http://www.ncdc.noaa.gov/oa/climate/severeweather/tornadoes.html. Updated May 17, 2013

[vii]Congressional Research Service Report (CRSR). 1997. Oceans & Coastal Resources: A Briefing Book, CRSR 97-588 ENR. http://www.cnie.org/NLE/CRSreports/BriefingBooks/Oceans. Accessed November 13, 2012. [viii]Guin, J. and Saxena, V. 2002. "Extreme Losses from Natural Disasters - Earthquakes, Tropical Cyclones and Extratropical Cyclones", Applied Insurance Research Inc. http://www.air-worldwide.com/\_public/NewsData/000208/Extreme\_Losses.pdf

[viii]Masters, J. 2011. "2011's Billion-Dollar Disasters: Is climate Change to Blame?" Weatherwise, March-April 2012, http://www.weatherwise.org/Archives/Back%20Issues/2012/MarchApril%202012/dollar-dis asters-full.html. Accessed October, 2013.

**Cost Impact:** Will increase the cost of construction. WIll have an impact on initial cost in material selection and design. However, will have a positive cost impact resulting from improved performance over the building life.

GG339-14: APPENDIX R (NEW)-PENG958

#### GG340-14

608.6 (New)

THIS CODE CHANGE PROPOSAL IS ON THE AGENDA OF THE IgCC ENERGY/WATER CODE DEVELOPMENT COMMITTEE. SEE THE HEARING ORDER FOR THE IgCC ENERGY/WATER CODE DEVELOMPENT COMMITTEE.

**Proponent:** Jonah Cecil Scheib, Urban Green Council, representing Urban Green Council (cs@urbangreencouncil.org); Jim Edelson, New Building Institute, representing NBI; Ryan Meres (ryan@imt.org)

#### Add new text as follows:

608.6 Construction site lighting. Temporary construction site lighting, including building site lighting, indoor lighting and lighting for temporary walkways, foot bridges, sidewalks and sheds, shall utilize lamps having an efficacy of not less than 60 lumens per watt. Such lighting shall be controlled by one or more master switches, labeled and located near to the primary access to the site, such that the lighting for the entire site can be turned off when not in use. General construction lighting shall be supplied by circuits that are separate from emergency egress lighting circuits.

**Reason:** This proposal would reduce the enormous waste of electricity used for lighting on construction sites. Construction sites often use hundreds of inefficient incandescent bulbs, and leave them on even when daylight is sufficient or the site is closed. This proposal would require construction sites to avoid the use of inefficient lamp types, and to make it easy to turn off the lighting when it is not needed for work.

The luminous efficacy requirement is that of the 2012 IECC for lamps over 40 watts.

#### Bibliography:

NYC Green Codes Task Force, Proposal EE16: Increase Lighting Efficiency on Construction Sites (<u>Proposal</u>) NYC Local Law 51 of 2010 (<u>Law</u>)

NYC Building Code Sections 3307.2.1, 3307.2.1 and 3307.6.5 (Code Reference)

Cost Impact: Will not increase the cost of construction.

GG340-14:409.4 (NEW)-SCHEIB1110